

Disclaimer

The following report(s) provides findings from an FDA-initiated query using Sentinel. While Sentinel queries may be undertaken to assess potential medical product safety risks, they may also be initiated for various other reasons. Some examples include determining a rate or count of an identified health outcome of interest, examining medical product use, exploring the feasibility of future, more detailed analyses within Sentinel, and seeking to better understand Sentinel capabilities.

Data obtained through Sentinel are intended to complement other types of evidence such as preclinical studies, clinical trials, postmarket studies, and adverse event reports, all of which are used by FDA to inform regulatory decisions regarding medical product safety. The information contained in this report is provided as part of FDA's commitment to place knowledge acquired from Sentinel in the public domain as soon as possible. Any public health actions taken by FDA regarding products involved in Sentinel queries will continue to be communicated through existing channels.

FDA wants to emphasize that the fact that FDA has initiated a query involving a medical product and is reporting findings related to that query does not mean that FDA is suggesting health care practitioners should change their prescribing practices for the medical product or that patients taking the medical product should stop using it. Patients who have questions about the use of an identified medical product should contact their health care practitioners.

The following report contains a description of the request, request specifications, and results from the modular program run(s).

If you are using a web page screen reader and are unable to access this document, please contact the Sentinel Operations Center for assistance at info@sentinelsystem.org.



Overview for Request: cder_mpl2p_wp009, Report 2 of 2

Request ID: cder_mpl2p_wp009_nsdp_v01

<u>Request Description</u>: In this request we estimated the association between apixaban compared to warfarin and risk of gastrointestinal bleeding, intracranial hemorrhage, and ischemic stroke in the Sentinel Distributed Database (SDD).

<u>Sentinel Routine Querying Module</u>: Cohort Identification and Descriptive Analysis (CIDA) module, version 5.4.4 with Propensity Score Analysis and additional programming

Data Source: We distributed this request to 8 Data Partners, on January 22, 2019. In this report, analyses were restricted to DP 8 only. The study period included data from December 28, 2012 to June 30, 2018. Please see Appendix A for a list of dates of available data for each Data Partner.

<u>Study Design</u>: We used a retrospective new-user cohort design to estimate the association between apixaban compared to warfarin and risk of gastrointestinal bleeding, intercranial hemorrhage, and ischemic stroke. We further stratified data by analysis type, age, and epidsode gap. Graphs predicting propensity score distrbutions are included in this report.

Exposure and Comparator: The exposure of interest was apixaban. The comparator treatment was warfarin. We defined the exposure and comparator drugs using National Drug Codes (NDCs) recorded in outpatient pharmacy dispensings. Please see Appendix B for a list of generic and brand names of medical products used to define the exposure and comparator drugs.

Outcomes of Interest: The outcomes of interest were gastrointestinal bleeding, intercranial hemmorrhage, and ischemic stroke. We defined gastrointestinal hemorrhage as one International Classification of Diseases, Ninth and Tenth Revisions, Clinical Modification (ICD-9-CM/ICD-10-CM) diagnosis code from "Gastrointestinal Bleeding - List 1"(Appendix C) as primary diagnosis from inpatient encounter OR one ICD-9-CM/ICD-10-CM diagnosis code from "Gastrointestinal Bleeding - List 2" (Appendix C) as primary diagnosis from inpatient encounter AND one ICD-9-CM/ICD-10-CM diagnosis code from "Gastrointestinal Bleeding - List 2" (Appendix C) as primary diagnosis from inpatient encounter and inpatient encounter on the same day. We defined intracranial hemorrhage and ischemic stroke using ICD-9-CM and ICD-10-CM diagnosis codes flagged as a primary diagnosis in an inpatient encounter. We excluded patients from the analysis if they had evidence of the outcome on the day of exposure initiation or in the 183 days preceding exposure initiation. Please see Appendix C for a list of diagnosis codes used to define the outcomes.

Cohort Eligibility Criteria: We required members included in the cohort to be continuously enrolled in health plans with both medical and drug coverage for at least 183 days prior to their first qualifying exposure (index) during which gaps in coverage of up to 45 days were allowed. Index was defined as no use of apixaban, dabigatran, edoxaban, rivaroxaban, or warfarin in the 183 days preceding the day of exposure (index date). We included the following age groups: 21-64, 65-74, 75+ years. We required patients to have evidence of atrial fibrillation in the 183 days preceding and including the index date. We excluded patients from the cohort if they had evidence of dialysis, kidney replacement, deep vein thrombosis, pulmonary embolism, joint replacement, mitral stenosis, valve replacement or valve repair in the 183 days prior to and including the index date. We assessed all exclusion conditions in any care setting, except for dialysis, which was only assessed in outpatient care settings. Additionally, we excluded patients from the analysis if they had evidence of any of the outcomes of interest in the 183 days preceding and including the index date. We defined inclusion and exclusion criteria using NDCs, ICD-9-CM, ICD-10-CM, International Classification of Diseases, Tenth Revision, Procedural Coding System (ICD-10-PCS), and Current Procedural Terminology, Fourth Edition (CPT-4) codes. Please see Appendices C-E for a list of specific codes used to define cohort eligibility.

Follow-up: We determined follow-up time by the length of the exposure episodes and censored upon prespecified criteria met. We defined exposure episode lengths using outpatient pharmacy dispensing days supplied to create a sequence of continuous exposure. We considered exposure episodes continuous if gaps in days supplied were 3 days or shorter. We added an episode extension of 3 days to the end of each exposure episode. We conducted a sensitivity analysis to extend the gap and episode extension to 14 days. Follow-up began on the day after exposure initiation and continued until the first occurrence of any of the following: 1) outcome occurrence; 2) initiation of dabigatran, edoxaban, rivaroxaban, or switch to exposure in comparison; 3) disenrollment; 4) recorded death; 5) end of exposure episode; 6) end of query period; or 7) end of available data. Only the first valid exposure episode that occurred during the study period was included per patient. Please see Appendix D for a list of generic and brand names of medical products used to define exposure incidence and censoring Criteria in this request.



Overview for Request: cder_mpl2p_wp009, Report 2 of 2

Baseline Covariates: Please refer to Appendices F-I for a list of covariates, codes, and evaluation windows used to define covariates.

Effect Estimates: For each comparison, a logistic regression model was fit, separately for each outcome analysis, to estimate the propensity score (PS) of initiating apixaban versus warfarin using the baseline characteristics and potential confounders outlined in Appendix I. The matching ratio for the PS was 1:1 and the matching caliper was 0.05. Patients in the exposed and comparator cohorts were nearest neighbor matched without replacement, meaning that each comparator patient was matched one time, at most, to an exposed patient. To account for transition of the ICD coding system in the United States amid the query period, the study used a mock-sequential design that limits PS estimation and matching within data eras specific to ICD-9-CM (monitoring period 1: from December 28, 2012 to September 30, 2015) and ICD-10-CM (monitoring period 2: from December 28, 2012 to June 30, 2018) respectively. A Cox regression model stratified on individual DP site and matched set was used to estimate the adjusted hazard ratio and 95% confidence intervals.

Please see Appendices H and I for complete specifications of parameters for this request.

<u>Limitations</u>: As with all observational studies, this evaluation was limited in its ability to control for all sources of potential bias. The exposures, outcomes, exclusions, and covariates may have been misclassified due to varying validity of algorithms used to identify them. Race data may not be completely populated at all Data Partners; therefore, data about race may be incomplete. Therefore, data should be interpreted with this limitation in mind.

<u>Notes:</u> Please contact the Sentinel Operations Center (info@sentinelsystem.org) for questions and to provide comments/suggestions for future enhancements to this documentation



	Table of Contents
<u>CIDA Glossary</u>	List of terms and their definitions found in this report pertaining to Sentinel's Cohort Identification and Descriptive Analysis (CIDA) Tool
<u>PS Glossary</u>	List of terms and their definitions found in this report pertaining to Sentinel's Propensity Score Analysis (PSA) Tool
<u>Table 1a</u>	Baseline Characteristics of New Initiators of Apixaban and Warfarin (Unmatched) in the Sentinel Distributed Database (SDD) between December 28, 2012 and September 30, 2015
<u>Table 1b</u>	Baseline Characteristics of New Initiators of Apixaban and Warfarin (Matched) in the Sentinel Distributed Database (SDD) between December 28, 2012 and September 30, 2015, Ratio: 1:1, Caliper: 0.05
<u>Table 1c</u>	Baseline Characteristics of New Initiators of Apixaban and Warfarin (Unmatched) in the Sentinel Distributed Database (SDD) between December 28, 2012 and December 31, 2016
<u>Table 1d</u>	Baseline Characteristics of New Initiators of Apixaban and Warfarin (Matched) in the Sentinel Distributed Database (SDD) between December 28, 2012 and December 31, 2016, Ratio: 1:1, Caliper: 0.05
<u>Table 2</u>	Effect Estimates for Gastrointestinal Hemorrhage in the Sentinel Distributed Database (SDD) between December 28, 2012 and September 30, 2015, by Analysis Type, 3-Day Episode Gap
<u>Table 3</u>	Effect Estimates for Gastrointestinal Hemorrhage in the Sentinel Distributed Database (SDD) between December 28, 2012 and September 30, 2015, by Analysis Type and Age Group, 3-Day Episode Gap
<u>Table 4</u>	Effect Estimates for Intracranial Hemorrhage in the Sentinel Distributed Database (SDD) between December 28, 2012 and September 30, 2015, by Analysis Type, 3-Day Episode Gap
<u>Table 5</u>	Effect Estimates for Intracranial Hemorrhage in the Sentinel Distributed Database (SDD) between December 28, 2012 and September 30, 2015, by Analysis Type and Age Group, 3-Day Episode Gap
<u>Table 6</u>	Effect Estimates for Ischemic Stroke in the Sentinel Distributed Database (SDD) between December 28, 2012 and September 30, 2015, by Analysis Type, 3-Day Episode Gap
<u>Table 7</u>	Effect Estimates for Ischemic Stroke in the Sentinel Distributed Database (SDD) between December 28, 2012 and September 30, 2015, by Analysis Type and Age Group, 3-Day Episode Gap
<u>Table 8</u>	Effect Estimates for Gastrointestinal Hemorrhage in the Sentinel Distributed Database (SDD) between December 28, 2012 and September 30, 2015, by Analysis Type, 14-Day Episode Gap
<u>Table 9</u>	Effect Estimates for Gastrointestinal Hemorrhage in the Sentinel Distributed Database (SDD) between December 28, 2012 and September 30, 2015, by Analysis Type and Age Group, 14-Day Episode Gap
<u> Table 10</u>	Effect Estimates for Intracranial Hemorrhage in the Sentinel Distributed Database (SDD) between December 28, 2012 and September 30, 2015, by Analysis Type, 14-Day Episode Gap
<u>Table 11</u>	Effect Estimates for Intracranial Hemorrhage in the Sentinel Distributed Database (SDD) between December 28, 2012 and September 30, 2015, by Analysis Type and Age Group, 14-Day Episode Gap
<u>Table 12</u>	Effect Estimates for Ischemic Stroke in the Sentinel Distributed Database (SDD) between December 28, 2012 and September 30, 2015, by Analysis Type, 14-Day Episode Gap
<u>Table 13</u>	Effect Estimates for Ischemic Stroke in the Sentinel Distributed Database (SDD) between December 28, 2012 and September 30, 2015, by Analysis Type and Age Group, 14-Day Episode Gap
<u>Figure 1a</u>	Histogram Depicting Propensity Score Distributions of Apixaban and Warfarin Users (Unmatched Cohort) in the Sentinel Distributed Database (SDD) between December 28, 2012 and September 30, 2015



Table of Contents

Figure 1b Histogram Depicting Propensity Score Distributions of Apixaban and Warfarin Users (Matched Cohort, Matched Caliper = 0.05) in the Sentinel Distributed Database (SDD) between December 28, 2012 and September 30, 2015
<u>Figure 2a</u> Histogram Depicting Propensity Score Distributions of Apixaban and Warfarin Users (Unmatched Cohort) in the Sentinel Distributed Database (SDD) between December 28, 2012 and December 31, 2016
Figure 2b Histogram Depicting Propensity Score Distributions of Apixaban and Warfarin Users (Matched Cohort, Matched Caliper = 0.05) in the Sentinel Distributed Database (SDD) between December 28, 2012 and December 31, 2016
Appendix A Dates of Available Data for Each Data Partner (DP) as of Request Distribution Date (January 22, 2019)
Appendix B List of Generic and Brand Names of Medical Products Used to Define Exposures in this Request
Appendix C List of International Classification of Diseases, Ninth and Tenth Revisions, Clinical Modification (ICD-9-CM and ICD- 10-CM) Diagnosis Codes Used to Define Outcomes in this Request
Appendix D List of Generic and Brand Names of Medical Products Used to Define Exposure Incidence and Censoring Criteria in this Request
Appendix E List of International Classification of Diseases, Ninth and Tenth Revisions, Clinical Modification (ICD-9-CM and ICD- 10-CM), International Classification of Diseases, Tenth Revision, Procedural Coding System (ICD-10-PCS), and Current Procedural Terminology, Fourth Edition (CPT-4) Codes Used to Define Inclusion and Exclusion Criteria in this Request
Appendix F List of International Classification of Diseases, Ninth and Tenth Revisions, Clinical Modification (ICD-9-CM and ICD- 10-CM), International Classification of Diseases, Tenth Revision, Procedural Coding System (ICD-10-PCS), Current Procedural Terminology, Fourth Edition (CPT-4), and Healthcare Common Procedure Coding System (HCPCS) Codes Used to Define Covariates in this Request
Appendix G List of Generic Names of Medical Products Used to Define Covariates in this Request
Appendix H Specifications Defining Parameters for this Request
Appendix I Baseline Covariate Groups Evaluated in this Request



Glossary of Terms for Analyses Using Cohort Identification and Descriptive Analysis (CIDA) Tool*

Amount Supplied - number of units (pills, tablets, vials) dispensed. Net amount per NDC per dispensing.

Blackout Period - number of days at the beginning of a treatment episode that events are to be ignored. If an event occurs during the blackout period, the episode is excluded.

Care Setting - type of medical encounter or facility where the exposure, event, or condition code was recorded. Possible care settings include: Inpatient Hospital Stay (IP), Non-Acute Institutional Stay (IS), Emergency Department (ED), Ambulatory Visit (AV), and Other Ambulatory Visit (OA). For laboratory results, possible care settings include: Emergency Department (E), Home (H), Inpatient (I), Outpatient (O), or Unknown or Missing (U). The Care Setting, along with the Principal Diagnosis Indicator (PDX), forms the Care Setting/PDX parameter.

Ambulatory Visit (AV) - includes visits at outpatient clinics, same-day surgeries, urgent care visits, and other same-day ambulatory hospital encounters, but excludes emergency department encounters.

Emergency Department (ED) - includes ED encounters that become inpatient stays (in which case inpatient stays would be a separate encounter). Excludes urgent care visits.

Inpatient Hospital Stay (IP) - includes all inpatient stays, same-day hospital discharges, hospital transfers, and acute hospital care where the discharge is after the admission date.

Non-Acute Institutional Stay (IS) - includes hospice, skilled nursing facility (SNF), rehab center, nursing home, residential, overnight non-hospital dialysis and other non-hospital stays.

Other Ambulatory Visit (OA) - includes other non overnight AV encounters such as hospice visits, home health visits, skilled nursing facility visits, other non-hospital visits, as well as telemedicine, telephone and email consultations.

Charlson/Elixhauser Combined Comorbidity Score - calculated based on comorbidities observed during a requester-defined window around the exposure episode start date (e.g., in the 183 days prior to index).

Cohort Definition (drug/exposure) - indicates how the cohort will be defined: 01: Cohort includes only the first valid treatment episode during the query period; 02: Cohort includes all valid treatment episodes during the query period; 03: Cohort includes all valid treatment episodes during the query period until an event occurs.

Days Supplied - number of days supplied for all dispensings in qualifying treatment episodes.

Eligible Members - number of members eligible for an incident treatment episode (defined by the drug/exposure and event washout periods) with drug and medical coverage during the query period.

Enrollment Gap - number of days allowed between two consecutive enrollment periods without breaking a "continuously enrolled" sequence.

Episodes - treatment episodes; length of episode is determined by days supplied in one dispensing or consecutive dispensings bridged by the episode gap.

Episode Gap - number of days allowed between two (or more) consecutive exposures (dispensings/procedures) to be considered the same treatment episode.

Event Deduplication - specifies how events are counted by the Modular Program (MP) algorithm: 0: Counts all occurrences of a health outcome of interest (HOI) during an exposure episode; 1: de-duplicates occurrences of the same HOI code and code type on the same day; 2: de-duplicates occurrences of the same HOI group on the same day (e.g., de-duplicates at the group level).

Exposure Episode Length - number of days after exposure initiation that is considered "exposed time."

Exposure Extension Period - number of days post treatment period in which the outcomes/events are counted for a treatment episode. Extensions are added after any episode gaps have been bridged.

Lookback Period - number of days wherein a member is required to have evidence of pre-existing condition (diagnosis/procedure/drug dispensing).

Maximum Episode Duration - truncates exposure episodes after a requester-specified number of exposed days. Applied after any gaps are bridged and extension days added to the length of the exposure episode.

Member-Years - sum of all days of enrollment with medical and drug coverage in the query period preceded by an exposure washout period all divided by 365.25.



Minimum Days Supplied - specifies a minimum number of days in length of the days supplied for the episode to be considered. **Minimum Episode Duration** - specifies a minimum number of days in length of the episode for it to be considered. Applied after any gaps are bridged and extension days added to the length of the exposure episode.

Monitoring Period - used to define time periods of interest for both sequential analysis and simple cohort characterization requests.

Principal Diagnosis (PDX) - diagnosis or condition established to be chiefly responsible for admission of the patient to the hospital. 'P' = principal diagnosis, 'S' = secondary diagnosis, 'X' = unspecified diagnosis, '.' = blank. Along with the Care Setting values, forms the Caresetting/PDX parameter.

Query Period - period in which the modular program looks for exposures and outcomes of interest.

Treatment Episode Truncation Indicator - indicates whether the exposure episode will be truncated at the occurrence of a requester-specified code.

Washout Period (drug/exposure) - number of days a user is required to have no evidence of prior exposure (drug dispensing/procedure) and continuous drug and medical coverage prior to an incident treatment episode.

Washout Period (event/outcome) - number of days a user is required to have no evidence of a prior event (procedure/diagnosis) and continuous drug and medical coverage prior to an incident treatment episode.

Years at Risk - number of days supplied plus any episode gaps and exposure extension periods all divided by 365.25.

*all terms may not be used in this report



Glossary of Terms for Analyses Using Propensity Score Analysis (PSA) Tool*

Covariate - requester defined binary variable to include in the propensity score estimation model (e.g., diabetes, heart failure, etc.) during requester-defined lookback period. Requester may also choose to add any of the following categorical, continuous, or count metrics to the propensity score estimation model:

- 1. Age (continuous)
- 2. Sex
- 3. Time period (i.e., monitoring period for sequential analyses)
- 4. Year of exposure
- 5. Comorbidity score
- 6. Medical utilization number of inpatient stays
- 7. Medical utilization number of institutional stays
- 8. Medical utilization number of emergency department visits
- 9. Medical utilization number of outpatient visits
- 10. Health care utilization number of other ambulatory encounters (e.g., telemedicine, email consults)
- 11. Drug utilization number of dispensings
- 12. Drug utilization number of unique generics dispensed
- 13. Drug Utilization number of unique drug classes dispensed

Covariate Evaluation Window - specified number of days relative to index date to evaluate the occurrence of covariates of interest. Note: members are required to have continuous enrollment during the covariate evaluation window, regardless of the value included in the "Continuous enrollment before exposure" field.

Individual Level Data Return - program may return individual-level, de-identified datasets to the Sentinel Operations Center (SOC). While the datasets contain a single row per patient for each specified analysis, patient identifiers such as a patient ID are not included in the output. Individual-level datasets are returned to the SOC, aggregated, and used to calculate effect estimates via Cox (proportional hazards) regression.

Mahalanobis Distance - provides a measure of balance across all variables while accounting for their correlation.

Matching Caliper - maximum allowed difference in propensity scores between treatment and control patients. Requester may select any caliper (e.g., 0.01, 0.025, and 0.05).

Matching Ratio - patients in exposed and comparator groups are nearest neighbor matched by a 1:1 or 1:n (up to 10) matching ratio.

Matched Conditional and Unconditional Analysis - in a conditional matched analysis, a Cox model, stratified by Data Partner site and matched set, is run on the matched population. This can be done for both the both 1:1 and 1:n matched cohorts. In an unconditional analysis, a Cox model, stratified by Data Partner site only, is run on the matched population. This can be done for the 1:1 matched cohort only.

Propensity Score Stratification - option to stratify propensity scores based on requester-defined percentiles in the unmatched population. In a stratified analysis, a Cox model, stratified by Data Partner site, is run on the stratified population. Note that all patients identified in exposure and comparator cohorts are used in the analysis.

PSM Tool - performs effect estimation by comparing exposure propensity-score matched parallel new user cohorts. Propensity score estimation and matching are conducted within each Sentinel Data Partner site via distributed programming code; data are returned to the SOC, aggregated, and used to calculate effect estimates.

Risk-set Level Data Return - alternative to the patient-level data return approach. In this approach, the PSM tool will produce deidentified, risk-set level datasets instead of or in addition to individual-level output. Whereas each observation in the patient-level datasets represents one patient in the cohort, each observation in the risk set dataset represents one event. Risk sets are created at the Data Partner site. returned to the SOC. aggregated. and used to calculate effect estimates via case-centered logistic regression. **Subgroup Analysis** - may be conducted using any requester-defined covariates. Subgroup analyses may be performed in the unmatched and the matched population.

Zero Cell Correction - indicator for whether to screen variables with a zero correction added to each cell in the confounder/outcome 2x2 table. Recommended when the number of exposed outcomes is fewer than 150.



*all terms may not be used in this report



 Table 1a. Baseline Characteristics of New Initiators of Apixaban and Warfarin (Unmatched) in the Sentinel Distributed Database (SDD) between December 28, 2012 and September 30, 2015

		Apixaban		Warfarin		te Balance
					Absolute	Standardized
Characteristic ^{1, 2}	Number	Percent	Number	Percent	Difference	Difference
Patients	78,978	100.0%	227,934	100.0%	-	-
Demographics	Mean	Standard Deviation	Mean	Standard Deviation		
Mean Age (years)†	74.9	7.6	77.2	9.0	-2.293	-0.276
Age (years)*	Number	Percent	Number	Percent		
21-64	4,110	5.2%	14,303	6.3%	-1.071	-0.046
65-74†	36,725	46.5%	76,152	33.4%	13.091	0.270
75+†	38,143	48.3%	137,479	60.3%	-12.020	-0.243
Sex						
Female	37,785	47.8%	112,818	49.5%	-1.653	-0.033
Male	41,193	52.2%	115,116	50.5%	1.653	0.033
Other	-	-	-	-	-	-
Race*						
American Indian or Alaska Native		0.2%	948	0.4%	-0.182	-0.032
Asian	794	1.0%	2,638	1.2%	-0.152	-0.015
Black or African American	3,499	4.4%	12,756	5.6%	-1.166	-0.053
Native Hawaiian or Other Pacific	-	-	-	-	-	-
Islander						
Unknown	2,128	2.7%	5,935	2.6%	0.091	0.006
White	72,372	91.6%	205,657	90.2%	1.409	0.049
Year*						
2012	-	0.0%	844	0.4%	-0.370	-
2013†	8,932	11.3%	96,598	42.4%	-31.070	-0.749
2014	31,217	39.5%	79,523	34.9%	4.638	0.096
2015†	38,829	49.2%	50,969	22.4%	26.803	0.582
Recorded history of:	Mean	Standard Deviation	Mean	Standard Deviation		
Prior combined comorbidity score*+	2.6	2.4	3.4	2.8	-0.765	-0.290
CHA ₂ DS _s VaSc ³ (Continuous)	3.6*†	1.4*†	3.9*†	1.4*†	-0.281*†	-0.202*†
$CHA_2DS_sVaSc^3$ (Categorical)	Number	Percent	Number	Percent		
0-1	3,273	4.1%	8,419	3.7%	0.451	0.023
2†	13,245	16.8%	28,045	12.3%	4.466	0.127
3	22,581	28.6%	55,719	24.4%	4.146	0.094
4	21,305	27.0%	64,410	28.3%	-1.282	-0.029
5	11,827	15.0%	42,466	18.6%	-3.656	-0.098
>= 6†	6,747	8.5%	28,875	12.7%	-4.125	-0.134
	Mean*	Standard Deviation*	Mean*	Standard Deviation*		
HAS-BLED ⁴ (Continuous)	2.5	0.9	2.5	1.0	-0.074*	-0.076*
HAS-BLED ⁴ (Categorical)	Number	Percent	Number	Percent		
0-1	9,206	11.7%	30,079	13.2%	-1.540	-0.047
2	35,163	44.5%	90,385	39.7%	4.869	0.099
3	24,193	30.6%	66,643	29.2%	1.395	0.030
>= 4*†	10,416	13.2%	40,827	17.9%	-4.723	-0.131
Acute myocardial infarction - prior 1-		3.3%	11,248	4.9%	-1.650	-0.083
30 days	2,334	5.570	11,240	T.J/0	1.050	0.005

30 days



 Table 1a. Baseline Characteristics of New Initiators of Apixaban and Warfarin (Unmatched) in the Sentinel Distributed Database

 (SDD) between December 28, 2012 and September 30, 2015

	Α	pixaban	<u>w</u>	/arfarin	Covariate Balance		
	•				Absolute	Standardized	
Recorded history of:	Number	Percent	Number	Percent	Difference	Difference	
Acute myocardial infarction - prior	9,206	11.7%	30,079	13.2%	-0.784	-0.048	
31-183 days							
Cardiac ablation	1,917	2.4%	2,790	1.2%	1.203	0.090	
Cardioversion ⁺	8,438	10.7%	10,622	4.7%	6.024	0.228	
Coronary revascularization	12,882	16.3%	40,707	17.9%	-1.548	-0.041	
Diabetes	27,848	35.3%	89,727	39.4%	-4.105	-0.085	
Falls	2,433	3.1%	10,524	4.6%	-1.537	-0.080	
Fractures	1,071	1.4%	5,503	2.4%	-1.058	-0.078	
Heart failure - hospitalized ⁺	12,187	15.4%	51,142	22.4%	-7.006	-0.180	
Heart failure - outpatient ⁺	15,328	19.4%	59,902	26.3%	-6.872	-0.164	
Hospitalized bleeding ⁺	7,778	9.8%	37,802	16.6%	-6.736	-0.200	
Hyperlipidemia†	59,450	75.3%	159,281	69.9%	5.394	0.121	
Hypertension	69,197	87.6%	197,607	86.7%	0.921	0.028	
Obesity	15,634	19.8%	38,665	17.0%	2.832	0.073	
Other ischemic heart disease	37,389	47.3%	110,626	48.5%	-1.193	-0.024	
Peptic ulcer disease	303	0.4%	1,155	0.5%	-0.123	-0.018	
Renal disease - acute ⁺	6,100	7.7%	30,651	13.4%	-5.724	-0.187	
Renal disease - chronic†	11,221	14.2%	52,796	23.2%	-8.955	-0.231	
Smoking	18,907	23.9%	50,926	22.3%	1.597	0.038	
Stroke - prior 1-30 days	2,713	3.4%	9,547	4.2%	-0.753	-0.039	
Stroke - prior 31-183 days	3,299	4.2%	11,723	5.1%	-0.966	-0.046	
Syncope	7,470	9.5%	18,401	8.1%	1.385	0.049	
Transient ischemic attack	4,222	5.3%	11,442	5.0%	0.326	0.015	
Walker use	-	0.0%	-	0.0%	0.000	-	
History of use:	Number	Percent	Number	Percent			
Angiotensin-converting enzyme	48,612	61.6%	134,835	59.2%	2.396	0.049	
inhibitors and angiotensin receptor							
blockers							
Amiodarone	9,441	12.0%	27,806	12.2%	-0.245	-0.008	
Anti-anginal vasodilators	8,667	11.0%	30,448	13.4%	-2.384	-0.073	
Anticoagulants	7,987	10.1%	29,088	12.8%	-2.649	-0.083	
Antiplatelet agents (non-aspirin)	12,446	15.8%	31,178	13.7%	2.080	0.059	
Aspirin	549	0.7%	1,416	0.6%	0.074	0.009	
Beta blockers	58,561	74.1%	164,985	72.4%	1.766	0.040	
COX-2 inhibitors	1,928	2.4%	4,350	1.9%	0.533	0.037	
Calcium channel blockers	34,167	43.3%	96,078	42.2%	1.110	0.022	
Digoxin†	7,652	9.7%	35,469	15.6%	-5.872	-0.178	
Disopyramide	70	0.1%	148	0.1%	0.024	0.009	
Dronedarone†	3,248	4.1%	3,657	1.6%	2.508	0.151	
Estrogen replacement	1,511	1.9%	2,984	1.3%	0.604	0.048	
Flecainide	3,702	4.7%	4,163	1.8%	2.861	0.162	
H2 antagonists	4,695	5.9%	15,245	6.7%	-0.744	-0.031	



 Table 1a. Baseline Characteristics of New Initiators of Apixaban and Warfarin (Unmatched) in the Sentinel Distributed Database

 (SDD) between December 28, 2012 and September 30, 2015

	Apixaban		Warfarin		Covariate Balance	
History of use:	Number	Percent	Number	Percent	Absolute Difference	Standardized Difference
Insulin	6,853	8.7%	25,349	11.1%	-2.444	-0.082
Loop diuretics ⁺	21,857	27.7%	87,847	38.5%	-10.866	-0.232
Metformin	13,223	16.7%	34,574	15.2%	1.574	0.043
Non-statin lipid lowering agents	8,466	10.7%	22,006	9.7%	1.065	0.035
Other anti-diabetic drugs	5,349	6.8%	13,585	6.0%	0.813	0.033
Potassium-sparing diuretics	7,370	9.3%	25,289	11.1%	-1.763	-0.058
Prescription nonsteroidal anti-	12,256	15.5%	26,410	11.6%	3.932	0.115
inflammatory drugs ⁺						
Propafenone	2,088	2.6%	3,212	1.4%	1.235	0.088
Proton pump inhibitors	24,435	30.9%	67,887	29.8%	1.155	0.025
Statins	48,269	61.1%	133,401	58.5%	2.591	0.053
Sulfonyureas	7,214	9.1%	25,177	11.0%	-1.912	-0.063
Thiazide diuretics	22,677	28.7%	59,222	26.0%	2.731	0.061
Health Service Utilization Intensity:	Mean	Standard Deviation	Mean	Standard Deviation		
Mean number of ambulatory	12.2	8.1	12.5	8.5	-0.292	-0.035
encounters						
Mean number of emergency room	0.4	0.9	0.4	0.9	0.002	0.002
encounters						
Mean number of inpatient hospital	0.5	0.8	0.6	0.9	-0.121	-0.143
encounters†						
Mean number of generics	10.3	5.1	10.4	5.2	-0.059	-0.011

¹Covariates followed by an asterisk * were not included in the propensity score logistic regression model

²Covariates folowed by a dagger ⁺ show a standardized difference greater than 0.1

³CHA₂DS₂-VaSc: Lip, G.Y., Nieuwlaat, R., Pisters, R., Lane, D.A. and Crijns, H.J., 2010. Refining clinical risk stratification for predicting stroke and thromboembolism in atrial fibrillation using a novel risk factor-based approach: the euro heart survey on atrial fibrillation. Chest, 137(2), pp.263-272.

⁴HAS-BLED: Pisters, R., Lane, D.A., Nieuwlaat, R., De Vos, C.B., Crijns, H.J. and Lip, G.Y., 2010. A novel user-friendly score (HAS-BLED) to assess 1year risk of major bleeding in patients with atrial fibrillation: the Euro Heart Survey. Chest, 138(5), pp.1093-1100.



Table 1b. Baseline Characteristics of New Initiators of Apixaban and Warfarin (Matched) in the Sentinel Distributed Database
(SDD) between December 28, 2012 and September 30, 2015, Ratio: 1:1, Caliper: 0.05

		Apixaban		Warfarin	Covariate Balance		
			<u> </u>		Absolute	Standardized	
Characteristic ^{1, 2}	Number	Percent	Number	Percent	Difference	Difference	
Patients	77,373	98.0%	77,373	33.9%	-	-	
Demographics	Mean	Standard Deviation	Mean	Standard Deviation			
Mean Age (years)*	75.0	7.5	74.8	8.9	0.215	0.026	
Age (years)*	Number	Percent	Number	Percent			
21-64†	3,939	5.1%	6,485	8.4%	-3.291	-0.132	
65-74	35,595	46.0%	33,044	42.7%	3.297	0.066	
75+	37,839	48.9%	37,844	48.9%	-0.006	0.000	
Sex	,						
Female	37,106	48.0%	36,962	47.8%	0.186	0.004	
Male	40,267	52.0%	40,411	52.2%	-0.186	-0.004	
Other	-	-	-	-	-	-	
Race*							
American Indian or Alaska Native	180	0.2%	320	0.4%	-0.181	-0.032	
Asian	786	1.0%	877	1.1%	-0.118	-0.011	
Black or African American	3,449	4.5%	4,145	5.4%	-0.900	-0.042	
Native Hawaiian or Other Pacific	-		-,1-15	-	-	-	
Islander							
Unknown	2,084	2.7%	2,095	2.7%	-0.014	-0.001	
White	70,874	91.6%	69,936	90.4%	1.212	0.042	
Year*			,				
2012	-	0.0%	278	0.4%	-0.359	-	
2013†	8,689	11.2%	32,932	42.6%	-31.333	-0.755	
2014†	30,597	39.5%	26,819	34.7%	4.883	0.101	
2015†	38,087	49.2%	17,344	22.4%	26.809	0.582	
Recorded history of:	Mean	Standard Deviation	Mean	Standard Deviation			
Prior combined comorbidity score*†	2.6	2.4	2.8	2.5	-0.146	-0.059	
CHA ₂ DS ₅ VaSc ³ (Continuous)	3.6*	1.4*	3.6*	1.4*	0.000*	0.000*	
CHA ₂ DS ₄ VaSc ³ (Categorical)	Number	Percent	Number	Percent			
0-1	3,203	4.1%	3,306	4.3%	-0.133	-0.007	
2	12,729	16.5%	12,627	16.3%	0.132	0.004	
3	22,036	28.5%	21,920	28.3%	0.150	0.003	
4	21,016	27.2%	21,074	27.2%	-0.075	-0.002	
5	11,704	15.1%	11,702	15.1%	0.003	0.000	
>= 6	6,685	8.6%	6,744	8.7%	-0.076	-0.003	
	Mean*	Standard Deviation*	Mean*	Standard Deviation*			
HAS-BLED ⁴ (Continuous)	2.5	0.9	2.5	0.9	0.001*	0.001*	
HAS-BLED ⁴ (Categorical)	Number	Percent	Number	Percent			
0-1	9,098	11.8%	9,089	11.7%	0.012	0.000	
0-1			34,312	44.3%	0.109	0.002	
	34,396	44.5%					
2	34,396 23 603	44.5% 30.5%					
2 3	23,603	30.5%	23,441	30.3%	0.209	0.005	
2							



 Table 1b. Baseline Characteristics of New Initiators of Apixaban and Warfarin (Matched) in the Sentinel Distributed Database

 (SDD) between December 28, 2012 and September 30, 2015, Ratio: 1:1, Caliper: 0.05

	Α	pixaban		/arfarin		te Balance
					Absolute	Standardized
Recorded history of:	Number	Percent	Number	Percent	Difference	Difference
Acute myocardial infarction - prior	1,825	2.4%	1,960	2.5%	-0.174	-0.011
31-183 days	,		,		-	
Cardiac ablation	1,718	2.2%	1,619	2.1%	0.128	0.009
Cardioversion	7,381	9.5%	7,122	9.2%	0.335	0.011
Coronary revascularization	12,625	16.3%	12,892	16.7%	-0.345	-0.009
Diabetes	27,418	35.4%	27,918	36.1%	-0.646	-0.013
Falls	2,415	3.1%	2,441	3.2%	-0.034	-0.002
Fractures	1,065	1.4%	1,081	1.4%	-0.021	-0.002
Heart failure - hospitalized	12,047	15.6%	12,269	15.9%	-0.287	-0.008
Heart failure - outpatient	15,154	19.6%	15,205	19.7%	-0.066	-0.002
Hospitalized bleeding	7,741	10.0%	7,904	10.2%	-0.211	-0.007
Hyperlipidemia	58,065	75.0%	58,458	75.6%	-0.508	-0.012
Hypertension	67,736	87.5%	67,896	87.8%	-0.207	-0.006
Obesity	15,111	19.5%	15,436	20.0%	-0.420	-0.011
, Other ischemic heart disease	36,587	47.3%	37,124	48.0%	-0.694	-0.014
Peptic ulcer disease	298	0.4%	299	0.4%	-0.001	0.000
Renal disease - acute	6,061	7.8%	6,284	8.1%	-0.288	-0.011
Renal disease - chronic	11,161	14.4%	11,164	14.4%	-0.004	0.000
Smoking	18,325	23.7%	18,651	24.1%	-0.421	-0.010
Stroke - prior 1-30 days	2,694	3.5%	2,770	3.6%	-0.098	-0.005
Stroke - prior 31-183 days	3,268	4.2%	3,320	4.3%	-0.067	-0.003
Syncope	7,215	9.3%	7,296	9.4%	-0.105	-0.004
Transient ischemic attack	4,138	5.3%	4,194	5.4%	-0.072	-0.003
Walker use	-	0.0%	-	0.0%	0.000	-
History of use:	Number	Percent	Number	Percent		
Angiotensin-converting enzyme	47,580	61.5%	47,900	61.9%	-0.414	-0.009
inhibitors and angiotensin receptor	,		·			
blockers						
Amiodarone	9,201	11.9%	9,350	12.1%	-0.193	-0.006
Anti-anginal vasodilators	8,556	11.1%	8,721	11.3%	-0.213	-0.007
Anticoagulants	7,840	10.1%	7,961	10.3%	-0.156	-0.005
Antiplatelet agents (non-aspirin)	12,131	15.7%	12,503	16.2%	-0.481	-0.013
Aspirin	541	0.7%	534	0.7%	0.009	0.001
Beta blockers	57,294	74.0%	57,466	74.3%	-0.222	-0.005
COX-2 inhibitors	1,862	2.4%	1,855	2.4%	0.009	0.001
Calcium channel blockers	33,417	43.2%	33,545	43.4%	-0.165	-0.003
Digoxin	7,606	9.8%	7,596	9.8%	0.013	0.000
Disopyramide	69	0.1%	71	0.1%	-0.003	-0.001
Dronedarone	2,794	3.6%	2,648	3.4%	0.189	0.010
Estrogen replacement	1,439	1.9%	1,438	1.9%	0.001	0.000
Flecainide	3,247	4.2%	3,071	4.0%	0.227	0.011
H2 antagonists	4,629	6.0%	4,701	6.1%	-0.093	-0.004



Table 1b. Baseline Characteristics of New Initiators of Apixaban and Warfarin (Matched) in the Sentinel Distributed Database
(SDD) between December 28, 2012 and September 30, 2015, Ratio: 1:1, Caliper: 0.05

		Apixaban		Warfarin		te Balance
History of use:	Number	Percent	Number	Percent	Absolute Difference	Standardized Difference
Insulin	6,776	8.8%	6,960	9.0%	-0.238	-0.008
Loop diuretics	21,676	28.0%	21,700	28.0%	-0.031	-0.001
Metformin	12,934	16.7%	13,288	17.2%	-0.458	-0.012
Non-statin lipid lowering agents	8,249	10.7%	8,342	10.8%	-0.120	-0.004
Other anti-diabetic drugs	5,198	6.7%	5,358	6.9%	-0.207	-0.008
Potassium-sparing diuretics	7,264	9.4%	7,337	9.5%	-0.094	-0.003
Prescription nonsteroidal anti-	11,828	15.3%	11,907	15.4%	-0.102	-0.003
inflammatory drugs	,		,			
Propafenone	1,901	2.5%	1,901	2.5%	0.000	0.000
Proton pump inhibitors	23,855	30.8%	23,892	30.9%	-0.048	-0.001
Statins	47,259	61.1%	47,529	61.4%	-0.349	-0.007
Sulfonyureas	7,136	9.2%	7,345	9.5%	-0.270	-0.009
Thiazide diuretics	22,138	28.6%	22,266	28.8%	-0.165	-0.004
Health Service Utilization Intensity:	Mean	Standard Deviation	Mean	Standard Deviation		
Mean number of ambulatory	12.2	8.2	12.2	8.1	-0.005	-0.001
encounters						
Mean number of emergency room	0.4	0.9	0.4	0.9	-0.008	-0.008
encounters						
Mean number of inpatient hospital	0.5	0.8	0.5	0.8	-0.010	-0.013
encounters						
Mean number of generics	10.3	5.1	10.4	5.1	-0.081	-0.016

¹Covariates followed by an asterisk * were not included in the propensity score logistic regression model

²Covariates folowed by a dagger ⁺ show a standardized difference greater than 0.1

³CHA₂DS₂-VaSc: Lip, G.Y., Nieuwlaat, R., Pisters, R., Lane, D.A. and Crijns, H.J., 2010. Refining clinical risk stratification for predicting stroke and thromboembolism in atrial fibrillation using a novel risk factor-based approach: the euro heart survey on atrial fibrillation. Chest, 137(2), pp.263-272.

⁴HAS-BLED: Pisters, R., Lane, D.A., Nieuwlaat, R., De Vos, C.B., Crijns, H.J. and Lip, G.Y., 2010. A novel user-friendly score (HAS-BLED) to assess 1year risk of major bleeding in patients with atrial fibrillation: the Euro Heart Survey. Chest, 138(5), pp.1093-1100.



Table 1c. Baseline Characteristics of New Initiators of Apixaban and Warfarin (Unmatched) in the Sentinel Distributed Database
(SDD) between December 28, 2012 and December 31, 2016

	Apixaban			Warfarin	Covariate Balance		
Characteristic ^{1, 2}	Number	Percent	Number	Percent	Absolute Difference	Standardized Difference	
Patients	167,941	100.0%	295,958	100.0%	-	-	
Demographics	Mean	Standard Deviation	Mean	Standard Deviation			
Mean Age (years)†	74.8	7.6	77.1	9.0	-2.356	-0.283	
Age (years)*	Number	Percent	Number	Percent			
21-64	9,302	5.5%	18,438	6.2%	-0.691	-0.029	
65-74†	78 <i>,</i> 490	46.7%	99,966	33.8%	12.960	0.267	
75+†	80,149	47.7%	177,554	60.0%	-12.268	-0.248	
Sex							
Female	80,177	47.7%	145,210	49.1%	-1.323	-0.026	
Male	87,764	52.3%	150,748	50.9%	1.323	0.026	
Other	-	-	-	-	-	-	
Race*							
American Indian or Alaska Native	443	0.3%	1,262	0.4%	-0.163	-0.028	
Asian	1,682	1.0%	3,360	1.1%	-0.134	-0.013	
Black or African American	7,862	4.7%	16,255	5.5%	-0.811	-0.037	
Native Hawaiian or Other Pacific	-	-	-	-	-	-	
Islander							
Unknown	4,883	2.9%	7,842	2.6%	0.258	0.016	
White	153,071	91.1%	267,239	90.3%	0.849	0.029	
Year*							
2012	-	0.0%	844	0.3%	-0.285	-	
2013†	8,932	5.3%	96,598	32.6%	-27.321	-0.743	
2014†	31,217	18.6%	79,523	26.9%	-8.282	-0.199	
2015†	54,007	32.2%	66,085	22.3%	9.829	0.222	
2016†	73,785	43.9%	52,908	17.9%	26.058	0.588	
2017	-	-	-	-	-	-	
2018	-	-	-	-	-	-	
Recorded history of:	Mean	Standard Deviation	Mean	Standard Deviation			
Prior combined comorbidity score*†	2.9	2.6	3.5	2.9	-0.581	-0.211	
CHA ₂ DS _s VaSc ³ (Continuous)	3.6*†	1.4*†	3.9*†	1.4*†	-0.251*†	-0.178*†	
CHA ₂ DS ₃ VaSc ³ (Categorical)	Number	Percent	Number	Percent			
0-1	7,030	4.2%	10,997	3.7%	0.470	0.024	
2†	28,176	16.8%	36,692	12.4%	4.380	0.124	
- 3	46,478	27.7%	71,835	24.3%	3.403	0.078	
4	44,497	26.5%	83,050	28.1%	-1.566	-0.035	
5	25,845	15.4%	55,319	18.7%	-3.302	-0.088	
-		10.7/0	22,212	20.770	3.302	0.000	



 Table 1c. Baseline Characteristics of New Initiators of Apixaban and Warfarin (Unmatched) in the Sentinel Distributed Database

 (SDD) between December 28, 2012 and December 31, 2016

		Apixaban		Warfarin	Covariate Balance		
Recorded history of:	Mean*	Standard Deviation*	Mean*	Standard Deviation*	Absolute Difference	Standardized Difference	
HAS-BLED ⁴ (Continuous)	2.5	0.9	2.6	1.0	-0.067*	-0.069*	
HAS-BLED ⁴ (Categorical)	Number	Percent	Number	Percent			
0-1	19,923	11.9%	38,797	13.1%	-1.246	-0.038	
2	72,959	43.4%	116,418	39.3%	4.107	0.083	
3	51,604	30.7%	86,660	29.3%	1.446	0.032	
>= 4†	23,455	14.0%	54,083	18.3%	-4.308	-0.117	
Acute myocardial infarction - prior 1-	6,351	3.8%	15,325	5.2%	-1.396	-0.068	
30 days			-				
Acute myocardial infarction - prior	4,414	2.6%	9,631	3.3%	-0.626	-0.037	
31-183 days							
Cardiac ablation	3,756	2.2%	3,411	1.2%	1.084	0.084	
Cardioversion ⁺	16,950	10.1%	13,635	4.6%	5.486	0.211	
Coronary revascularization	27,826	16.6%	53,724	18.2%	-1.584	-0.042	
Diabetes	59,360	35.3%	116,350	39.3%	-3.967	-0.082	
Falls	5,912	3.5%	14,130	4.8%	-1.254	-0.063	
Fractures	2,304	1.4%	7,027	2.4%	-1.002	-0.074	
Heart failure - hospitalized ⁺	27,516	27,516 16.4% 65,558 22.2%		22.2%	-5.767	-0.147	
Heart failure - outpatient ⁺	32,815	19.5%	77,877 26.3%		-6.774	-0.162	
Hospitalized bleeding ⁺	17,662	10.5%	48,804	16.5%	-5.973	-0.175	
Hyperlipidemia	121,523	72.4%	203,791		3.502	0.077	
Hypertension	146,973	87.5%	256,676		0.787	0.024	
Obesity [†]	37,269	22.2%	53,050	17.9%	4.267	0.107	
Other ischemic heart disease	77,518	46.2%	142,649	48.2%	-2.041	-0.041	
Peptic ulcer disease	654	0.4%	1,525	0.5%	-0.126	-0.019	
Renal disease - acute ⁺	15,146	9.0%	41,068	13.9%	-4.858	-0.153	
Renal disease - chronic†	25,937	15.4%	70,544	23.8%	-8.392	-0.212	
Smoking	46,156	27.5%	70,379	23.8%	3.703	0.085	
Stroke - prior 1-30 days	5,994	3.6%	12,455	4.2%	-0.639	-0.033	
Stroke - prior 31-183 days	7,130	4.2%	15,419	5.2%	-0.964	-0.045	
Syncope	16,175	9.6%	23,943	8.1%	1.541	0.054	
Transient ischemic attack	8,557	5.1%	23,543 14,617	4.9%	0.156	0.007	
Walker use	*****	0.0%	*****	0.0%	0.000	0.007	
History of use:	Number		Number		0.000	0.000	
Angiotensin-converting enzyme	102,320	60.9%	174,242		2.052	0.042	
inhibitors and angiotensin receptor	102,520	00.370	177,272	50.570	2.052	0.042	
blockers							
Amiodarone	20,153	12.0%	35,964	12.2%	-0.152	-0.005	
Anti-anginal vasodilators	18,204	10.8%	39,311	13.3%	-2.443	-0.075	
Anticoagulants	17,951	10.7%	38,507	13.0%	-2.322	-0.072	
Antiplatelet agents (non-aspirin)	25,585	15.2%	40,594	13.7%	1.518	0.043	
Aspirin	2 <i>3,</i> 585 999			0.6%	0.033	0.043	
Ashirin			1,664				



 Table 1c. Baseline Characteristics of New Initiators of Apixaban and Warfarin (Unmatched) in the Sentinel Distributed Database

 (SDD) between December 28, 2012 and December 31, 2016

		Apixaban		Warfarin		te Balance
History of use:	Number	Percent	Number	Percent	Absolute Difference	Standardized Difference
COX-2 inhibitors	3,806	2.3%	5,347	1.8%	0.460	0.033
Calcium channel blockers	72,889	43.4%	124,137	41.9%	1.457	0.029
Digoxin†	14,270	8.5%	43,206	14.6%	-6.102	-0.192
Disopyramide	113	0.1%	177	0.1%	0.007	0.003
Dronedarone [†]	5,543	3.3%	4,336	1.5%	1.835	0.121
Estrogen replacement	2,824	1.7%	3,574	1.2%	0.474	0.040
Flecainide [†]	7,569	4.5%	5,550	1.9%	2.632	0.150
H2 antagonists	10,675	6.4%	19,953	6.7%	-0.385	-0.016
Insulin	14,986	8.9%	32,935	11.1%	-2.205	-0.073
Loop diuretics ⁺	46,876	27.9%	114,010	38.5%	-10.61	-0.227
Metformin	28,556	17.0%	45,232	15.3%	1.720	0.047
Non-statin lipid lowering agents	16,618	9.9%	27,444	9.3%	0.622	0.021
Other anti-diabetic drugs	11,576	6.9%	17,744	6.0%	0.897	0.037
Potassium-sparing diuretics	15,593	9.3%	32,769	11.1%	-1.787	-0.059
Prescription nonsteroidal anti- inflammatory drugs ⁺	25,764	15.3%	33,634	11.4%	3.977	0.117
Propafenone	4,013	2.4%	3,982	1.3%	1.044	0.077
Proton pump inhibitors	51,593	30.7%	88,398	29.9%	0.852	0.019
Statins	102,396	61.0%	174,271	58.9%	2.088	0.043
Sulfonyureas	15,014	8.9%	32,119	10.9%	-1.913	-0.064
Thiazide diuretics	47,146	28.1%	75,780	25.6%	2.468	0.056
Health Service Utilization Intensity:	Mean	Standard Deviation	Mean	Standard Deviation		
Mean number of ambulatory encounters	12.2	8.3	12.6	8.6	-0.355	-0.042
Mean number of emergency room encounters	0.4	0.9	0.4	0.9	0.024	0.027
Mean number of inpatient hospital encounters	0.5	0.8	0.6	0.9	-0.085	-0.100
Mean number of generics	10.3	5.1	10.3	5.1	-0.040	-0.008

¹Covariates followed by an asterisk * were not included in the propensity score logistic regression model

²Covariates folowed by a dagger ⁺ show a standardized difference greater than 0.1

³CHA₂DS₂-VaSc: Lip, G.Y., Nieuwlaat, R., Pisters, R., Lane, D.A. and Crijns, H.J., 2010. Refining clinical risk stratification for predicting stroke and thromboembolism in atrial fibrillation using a novel risk factor-based approach: the euro heart survey on atrial fibrillation. Chest, 137(2), pp.263-272.

⁴HAS-BLED: Pisters, R., Lane, D.A., Nieuwlaat, R., De Vos, C.B., Crijns, H.J. and Lip, G.Y., 2010. A novel user-friendly score (HAS-BLED) to assess 1year risk of major bleeding in patients with atrial fibrillation: the Euro Heart Survey. Chest, 138(5), pp.1093-1100.

*****Data are not presented in these cells due to a small sample size or to assure a small cell cannot be recalculated through the cells presented.



Table 1d. Baseline Characteristics of New Initiators of Apixaban and Warfarin (Matched) in the Sentinel Distributed Database
(SDD) between December 28, 2012 and December 31, 2016, Ratio: 1:1, Caliper: 0.05

		Apixaban		Warfarin	Covariate Balance		
				1	Absolute	Standardized	
Characteristic ^{1, 2}	Number	Percent	Number	Percent	Difference	Difference	
Patients	135,458	80.7%	135,458	45.8%	-	-	
Demographics	Mean	Standard Deviation	Mean	Standard Deviation			
Mean Age (years)	75.4	7.6	75.3	8.8	0.033	0.004	
Age (years)*							
21-64†	6,809	5.0%	10,338	7.6%	-2.605	-0.107	
65-74	59,433	43.9%	55,167	40.7%	3.149	0.064	
75+	69,216	51.1%	69,953	51.6%	-0.544	-0.011	
Sex							
Female	65,114	48.1%	64,296	47.5%	0.604	0.012	
Male	70,344	51.9%	71,162	52.5%	-0.604	-0.012	
Other	-	-	-	-	-	-	
Race*							
American Indian or Alaska Native	359	0.3%	580	0.4%	-0.163	-0.028	
Asian	1,371	1.0%	1,492	1.1%	-0.089	-0.009	
Black or African American	6,452	4.8%	7,055	5.2%	-0.445	-0.020	
Native Hawaiian or Other Pacific	-	-	-	-	-	-	
Islander							
Unknown	3,809	2.8%	3,731	2.8%	0.058	0.004	
White	123,467	91.1%	122,600	90.5%	0.640	0.022	
Year*							
2012	-	0.0%	278	0.2%	-0.205	-	
2013†	8,689	6.4%	32,932	24.3%	-17.897	-0.512	
2014	30,597	22.6%	26,819	19.8%	2.789	0.068	
2015†	48,030	35.5%	30,256	22.3%	13.121	0.293	
2016	48,142	35.5%	45,173	33.3%	2.192	0.046	
2017	-	-	-	-	-	-	
2018	-	-	-	-	-	-	
Recorded history of:	Mean	Standard Deviation	Mean	Standard Deviation			
Prior combined comorbidity score*†	3.0	2.7	3.1	2.7	-0.105	-0.039	
CHA ₂ DS _s VaSc ³ (Continuous)	3.7*	1.4*	3.7*	1.4*	0.006*	0.005*	
CHA ₂ DS ₅ VaSc ³ (Categorical)	Number	Percent	Number	Percent			
0-1	5,656	4.2%	5,732	4.2%	-0.056	-0.003	
2	20,857	15.4%	20,838	15.4%	0.014	0.000	
3	36,535	27.0%	36,502	26.9%	0.024	0.001	
4	36,844	27.2%	36,970	27.3%	-0.093	-0.002	
5	21,871	16.1%	21,844	16.1%	0.020	0.001	
	13,695	10.1%	13,572	10.0%		0.003	



 Table 1d. Baseline Characteristics of New Initiators of Apixaban and Warfarin (Matched) in the Sentinel Distributed Database

 (SDD) between December 28, 2012 and December 31, 2016, Ratio: 1:1, Caliper: 0.05

		Apixaban	r	Warfarin	Covariate Balance		
	1		1	1	Absolute	Standardized	
Recorded history of:	Mean*	Standard Deviation*	Mean*	Standard Deviation*	Difference	Difference	
HAS-BLED ⁴ (Continuous)	2.5	1.0	2.5	1.0	-0.003*	-0.003*	
HAS-BLED ⁴ (Categorical)	Number	Percent	Number	Percent			
0-1	16,920	12.5%	16,652	12.3%	0.198	0.006	
2	57,906	42.7%	57,920	42.8%	-0.010	0.000	
3	40,842	30.2%	40,524	29.9%	0.235	0.005	
>= 4	, 19,790	14.6%	20,362	15.0%	-0.422	-0.012	
Acute myocardial infarction - prior 1-		4.1%	5,717	4.2%	-0.132	-0.007	
30 days	-,		- /				
Acute myocardial infarction - prior	3,673	2.7%	3,792	2.8%	-0.088	-0.005	
31-183 days							
Cardiac ablation	2,483	1.8%	2,212	1.6%	0.200	0.015	
Cardioversion	10,519	7.8%	10,039	7.4%	0.354	0.013	
Coronary revascularization	22,988	17.0%	23,370	17.3%	-0.282	-0.007	
Diabetes	49,320	36.4%	49,714	36.7%	-0.291	-0.006	
Falls	5,099	3.8%	5,079	3.7%	0.015	0.001	
Fractures	2,092	1.5%	2,067	1.5%	0.018	0.002	
Heart failure - hospitalized	23,749	17.5%	22,692	16.8%	0.780	0.021	
Heart failure - outpatient	28,554	21.1%	28,597	21.1%	-0.032	-0.001	
Hospitalized bleeding	15,913	11.7%	15,492	11.4%	0.311	0.010	
Hyperlipidemia	97,235	71.8%	96,923	71.6%	0.230	0.005	
Hypertension	118,088	87.2%	118,199		-0.082	-0.002	
Obesity	27,607	20.4%	28,347	20.9%	-0.546	-0.013	
Other ischemic heart disease	63,373	46.8%	63,598	47.0%	-0.166	-0.003	
Peptic ulcer disease	567	0.4%	566	0.4%	0.001	0.000	
Renal disease - acute	13,365	9.9%	13,571	10.0%	-0.152	-0.005	
Renal disease - chronic	23,266	17.2%	23,814	17.6%	-0.405	-0.011	
Smoking	34,742	25.6%	35,620	26.3%	-0.648	-0.011	
Stroke - prior 1-30 days	5,058	3.7%	5,020	3.8%	-0.024	-0.013	
Stroke - prior 31-183 days	6,048	4.5%	6,214	4.6%	-0.024	-0.001	
Syncope	12,360	9.1%	12,157	9.0%	0.123	0.005	
	6,929	5.1%	6,920	5.1%	0.130	0.000	
Transient ischemic attack Walker use	0,929 ****		0,920 ****			-0.002	
History of use:	Number	0.0% Percent		0.0%	-0.001	-0.002	
Angiotensin-converting enzyme	81,953	60.5%	Number 81,914	60.5%	0.029	0.001	
inhibitors and angiotensin receptor	505,10	00.578	01,914	00.370	0.025	0.001	
blockers							
Amiodarone	16,338	12.1%	16,150	11.9%	0.139	0.004	
Anti-anginal vasodilators	15,481	11.4%	15,584	11.5%	-0.076	-0.002	
Anticoagulants	15,223	11.2%	15,239	11.2%	-0.012	0.000	
Antiplatelet agents (non-aspirin)	20,110	14.8%	20,638	15.2%	-0.390	-0.011	
Aspirin	832			755 0.6%		0.007	
Beta blockers	99,589	73.5%	100,023		0.057 -0.320	-0.007	
	59,569	/3.3%	100,023	13.070	-0.520	-0.007	



 Table 1d. Baseline Characteristics of New Initiators of Apixaban and Warfarin (Matched) in the Sentinel Distributed Database

 (SDD) between December 28, 2012 and December 31, 2016, Ratio: 1:1, Caliper: 0.05

		Apixaban		Warfarin	Covariate Balance		
History of use:	Number	Percent	Number	Percent	Absolute Difference	Standardized Difference	
COX-2 inhibitors	2,892	2.1%	2,763	2.0%	0.095	0.007	
Calcium channel blockers	58,099	42.9%	57,721	42.6%	0.279	0.006	
Digoxin	13,345	9.9%	12,684	9.4%	0.488	0.017	
Disopyramide	96	0.1%	93	0.1%	0.002	0.001	
Dronedarone	3,596	2.7%	3,313	2.4%	0.209	0.013	
Estrogen replacement	2,114	1.6%	1,992	1.5%	0.090	0.007	
Flecainide	4,572	3.4%	4,449	3.3%	0.091	0.005	
H2 antagonists	8,609	6.4%	8,557	6.3%	0.038	0.002	
Insulin	12,870	9.5%	12,850	9.5%	0.015	0.001	
Loop diuretics	41,370	30.5%	41,199	30.4%	0.126	0.003	
Metformin	22,446	16.6%	22,801	16.8%	-0.262	-0.007	
Non-statin lipid lowering agents	13,355	9.9%	13,066	9.6%	0.213	0.007	
Other anti-diabetic drugs	8,892	6.6%	9,024	6.7%	-0.097	-0.004	
Potassium-sparing diuretics	13,253	9.8%	13,244	9.8%	0.007	0.000	
Prescription nonsteroidal anti-	19,051	14.1%	18,597	13.7%	0.335	0.01	
inflammatory drugs							
Propafenone	2,735	2.0%	2,644	2.0%	0.067	0.005	
Proton pump inhibitors	41,044	30.3%	41,284	30.5%	-0.177	-0.004	
Statins	81,845	60.4%	82,743	61.1%	-0.663	-0.014	
Sulfonyureas	12,856	9.5%	12,889	9.5%	-0.024	-0.001	
Thiazide diuretics	37,234	27.5%	36,919	27.3%	0.233	0.005	
Health Service Utilization Intensity	: Mean	Standard Deviation	Mean	Standard Deviation			
Mean number of ambulatory	12.3	8.4	12.4	8.3	-0.079	-0.010	
encounters							
Mean number of emergency room	0.4	0.9	0.4	0.9	0.002	0.002	
encounters							
Mean number of inpatient hospital	0.5	0.8	0.5	0.8	0.021	0.026	
encounters	40.5		40.5		0.044		
Mean number of generics	10.3	5.2	10.2	5.1	0.041	0.008	

¹Covariates followed by an asterisk * were not included in the propensity score logistic regression model

²Covariates folowed by a dagger ⁺ show a standardized difference greater than 0.1

³CHA₂DS₂-VaSc: Lip, G.Y., Nieuwlaat, R., Pisters, R., Lane, D.A. and Crijns, H.J., 2010. Refining clinical risk stratification for predicting stroke and thromboembolism in atrial fibrillation using a novel risk factor-based approach: the euro heart survey on atrial fibrillation. Chest, 137(2), pp.263-272.

⁴HAS-BLED: Pisters, R., Lane, D.A., Nieuwlaat, R., De Vos, C.B., Crijns, H.J. and Lip, G.Y., 2010. A novel user-friendly score (HAS-BLED) to assess 1year risk of major bleeding in patients with atrial fibrillation: the Euro Heart Survey. Chest, 138(5), pp.1093-1100.

*****Data are not presented in these cells due to a small sample size or to assure a small cell cannot be recalculated through the cells presented.



Medical Product	Monitoring Period	Number of New Users	Person- Years at Risk	Average Person- Days at Risk	Average Person- Years at Risk	Number of Events	Incidence Rate per 1,000 Person- Years	Incidence Rate Difference per 1,000 Person-Years	Risk per 1,000 New Users	Difference in Risk per 1,000 New Users	Hazard Ratio (95% Confidence Interval)	Wald P-Value
Unmatched Analysi	is (Site-adjusted only)											
Apixaban, 3-day		78,978	23,312.08	107.81	0.30	483	20.72		6.12			
episode gap	December 28, 2012 -							-15.64		-8.94	0.50 (0.45, 0.55)	<0.001
Warfarin, 3-day	September 30, 2015	227,934	94,364.91	151.21	0.41	3,431	36.36	10.04	15.05	0.54	0.50 (0.45, 0.55)	10.001
episode gap												
Apixaban, 3-day		167,941	60,031.54	130.56	0.36	1,135	18.91		6.76			
episode gap	December 28, 2012 -							-14.08		-9.43	0.50 (0.47, 0.54)	<0.001
Warfarin, 3-day	December 31, 2016	295,958	145,276.60	179.29	0.49	4,792	32.99	14.00	16.19	5.45	0.50 (0.47, 0.54)	10.001
episode gap												
1:1 Matched Condi	tional Predefined Anal	ysis; Caliper=	0.05									
Apixaban, 3-day		77,373	12,282.41	57.98	0.16	322	26.22		4.16			
episode gap	December 28, 2012 -							-17.75		-2.82	0.60 (0.52, 0.68)	<0.001
Warfarin, 3-day	September 30, 2015	77,373	12,282.41	57.98	0.16	540	43.97	17.75	6.98	2.02	0.00 (0.32, 0.00)	0.001
episode gap												
Apixaban, 3-day		135,458	24,264.34	65.43	0.18	630	25.96		4.65			
episode gap	December 28, 2012 -							-13.97		-2.50	0.65 (0.59, 0.72)	<0.001
Warfarin, 3-day	December 31, 2016	135,458	24,264.34	65.43	0.18	969	39.94	13.37	7.15	2.50	0.05 (0.55, 0.72)	0.001
episode gap												
1:1 Matched Uncor	nditional Predefined Ar	nalysis; Calipe	r= 0.05									
Apixaban, 3-day		77,373	22,843.26	107.83	0.30	475	20.79		6.14			
episode gap	December 28, 2012 -							-8.96		-6.48	0.61 (0.54, 0.68)	<0.001
Warfarin, 3-day episode gap	September 30, 2015	77,373	32,805.21	154.86	0.42	976	29.75	0.50	12.61	0.40	0.01 (0.04, 0.00)	



Medical Product	Monitoring Period	Number of New Users	Person- Years at Risk	Average Person- Days at Risk	Average Person- Years at Risk	Number of Events	Incidence Rate per 1,000 Person- Years	Incidence Rate Difference per 1,000 Person-Years	Risk per 1,000 New Users	Difference in Risk per 1,000 New Users	Hazard Ratio (95% Confidence Interval)	Wald P-Value
Apixaban, 3-day		135,458	50,878.86	137.19	0.38	964	18.95		7.12			
episode gap Warfarin, 3-day episode gap	December 28, 2012 - December 31, 2016	135,458	61,516.43	165.87	0.45	1,732	28.16	-9.21	12.79	-5.67	0.62 (0.58, 0.68)	<0.001



Medical Product	Monitoring Period	Number of New Users	Person- Years at Risk	Average Person- Days at Risk	Average Person- Years at Risk	Number of Events	Incidence Rate per 1,000 Person- Years	Incidence Rate Difference per 1,000 Person-Years	Risk per 1,000 New Users	Difference in Risk per 1,000 New Users	Hazard Ratio (95% Confidence Interval)	Wald P-Value
Age Group: 21-64 y												
Unmatched Analys	is (Site-adjusted only)											
Apixaban, 3-day		4,110	968.39	86.06	0.24	27	27.88		6.57			
episode gap	December 28, 2012 -							-4.99		-5.74	0.69 (0.46, 1.03)	0.071
Warfarin, 3-day episode gap	September 30, 2015	14,303	5,354.03	136.72	0.37	176	32.87		12.31			
Apixaban, 3-day		9,302	2,605.27	102.30	0.28	52	19.96		5.59			
episode gap Warfarin, 3-day	December 28, 2012 - December 31, 2016	18,438	8,070.42	159.87	0.44	243	30.11	-10.15	13.18	-7.59	0.55 (0.41, 0.75)	<0.001
episode gap	itional Predefined Anal	veis: Calinor-	0.05									
	itional Freuenneu Ana	3,935	517.21	48.01	0.13	15	29.00		3.81			
Apixaban, 3-day episode gap	December 28, 2012 -	3,333	517.21	40.01	0.15	15	25.00		5.01			
Warfarin, 3-day	September 30, 2012	3,935	517.21	48.01	0.13	28	54.14	-25.13	7.12	-3.30	0.54 (0.29, 1.00)	0.051
episode gap		3,555	517.21	10.01	0.15	20	5		/			
Apixaban, 3-day		6,805	1,002.01	53.78	0.15	27	26.95		3.97			
episode gap	December 28, 2012 -	0,000	1,002.01	00110	0.20		20.00		0.07			
Warfarin, 3-day	December 31, 2016	6,805	1,002.01	53.78	0.15	43	42.91	-15.97	6.32	-2.35	0.63 (0.39, 1.02)	0.058
episode gap		- /	,			-	-					
	nditional Predefined A	nalysis; Calipe	er= 0.05									
Apixaban, 3-day		3,935	926.98	86.04	0.24	24	25.89		6.10			
episode gap Warfarin, 3-day episode gap	December 28, 2012 - September 30, 2015	3,935	1,521.77	141.25	0.39	44	28.91	-3.02	11.18	-5.08	0.71 (0.43, 1.18)	0.183



Medical Product	Monitoring Period	Number of New Users	Person- Years at Risk	Average Person- Days at Risk	Average Person- Years at Risk	Number of Events	Incidence Rate per 1,000 Person- Years	Incidence Rate Difference per 1,000 Person-Years	Risk per 1,000 New Users	Difference in Risk per 1,000 New Users	Hazard Ratio (95% Confidence Interval)	Wald P-Value
Apixaban, 3-day episode gap	December 28, 2012 -	6,805	2,016.84	108.25	0.30	41	20.33	-6.63	6.02	-4.85	0.67 (0.46, 0.99)	0.042
Warfarin, 3-day episode gap	December 31, 2016	6,805	2,744.48	147.31	0.40	74	26.96		10.87			
Age Group: 65-74 y	rears is (Site-adjusted only)	_	_	_	_	_	_	_	_	_		_
Apixaban, 3-day		36,725	11,011.39	109.51	0.30	166	15.08		4.52			
episode gap Warfarin, 3-day episode gap	December 28, 2012 - September 30, 2015	76,152	31,714.32	152.11	0.42	982	30.96	-15.89	12.90	-8.38	0.42 (0.36, 0.49)	<0.001
Apixaban, 3-day episode gap	December 28, 2012 -	78,490	28,689.36	133.50	0.37	403	14.05	-13.33	5.13	-8.52	0.45 (0.40, 0.50)	<0.001
Warfarin, 3-day episode gap	December 31, 2016	99,966	49,853.39	182.15	0.50	1,365	27.38	-13.33	13.65	-8.52	0.45 (0.40, 0.50)	<0.001
1:1 Matched Condi	tional Predefined Ana	lysis; Caliper=	0.05									
Apixaban, 3-day episode gap	December 28, 2012 -	33,044	5,300.19	58.59	0.16	99	18.68	10.62	3.00	2.45	0.40.(0.28.0.62)	-0.001
Warfarin, 3-day episode gap	September 30, 2015	33,044	5,300.19	58.59	0.16	203	38.30	-19.62	6.14	-3.15	0.49 (0.38, 0.62)	<0.001
Apixaban, 3-day episode gap	December 28, 2012 -	55,145	10,160.56	67.30	0.18	190	18.70		3.45		/	
Warfarin, 3-day episode gap	December 31, 2016	55,145	10,160.56	67.30	0.18	330	32.48	-13.78	5.98	-2.54	0.58 (0.48, 0.69)	<0.001



Medical Product	Monitoring Period	Number of New Users	Person- Years at Risk	Average Person- Days at Risk	Average Person- Years at Risk	Number of Events	Incidence Rate per 1,000 Person- Years	Incidence Rate Difference per 1,000 Person-Years	Risk per 1,000 New Users	Difference in Risk per 1,000 New Users	Hazard Ratio (95% Confidence Interval)	Wald P-Value
1:1 Matched Unco	nditional Predefined A											
Apixaban, 3-day		33,044	9,929.09	109.75	0.30	146	14.70		4.42			
episode gap	December 28, 2012 -							-9.13		-5.75	0.53 (0.43, 0.64)	<0.001
Warfarin, 3-day	September 30, 2015	33,044	14,098.58	155.84	0.43	336	23.83		10.17			
episode gap												
Apixaban, 3-day		55,145	21,595.92	143.04	0.39	287	13.29		5.20			
episode gap	December 28, 2012 -							-8.61		-5.10	0.56 (0.49, 0.65)	< 0.001
Warfarin, 3-day	December 31, 2016	55,145	25,942.31	171.83	0.47	568	21.89		10.30			
episode gap												
Age Group: 75+ yea								_		_		
	is (Site-adjusted only)		44.000.00	400 50								
Apixaban, 3-day		38,143	11,332.29	108.52	0.30	290	25.59		7.60			
episode gap	December 28, 2012 -	407 470	F7 200 FF	452.22	0.42	2 2 7 2	20.67	-14.08	46 52	-8.93	0.57 (0.51, 0.65)	< 0.001
Warfarin, 3-day	September 30, 2015	137,479	57,296.55	152.22	0.42	2,273	39.67		16.53			
episode gap		00 1 40	20 726 01	120.00	0.20	600	22.00		0.40			
Apixaban, 3-day	December 20, 2012	80,149	28,736.91	130.96	0.36	680	23.66		8.48			
episode gap	December 28, 2012 - December 31, 2016	177,554	07 252 70	179.70	0.49	2 1 0 /	36.45	-12.79	17.93	-9.45	0.57 (0.53, 0.62)	< 0.001
Warfarin, 3-day	December 51, 2010	177,554	87,352.79	179.70	0.49	3,184	30.45		17.93			
episode gap	tional Predefined Ana	lucic, Calinar-	0.05									
	luonal Predelined Ana	37,113	5,937.08	58.43	0.16	197	33.18		5.31			
Apixaban, 3-day	December 29, 2012	57,115	3,337.00	56.45	0.10	197	55.10		5.51			
episode gap	December 28, 2012 - September 30, 2015	37,113	5,937.08	58.43	0.16	297	50.02	-16.84	8.00	-2.69	0.66 (0.55, 0.79)	< 0.001
Warfarin, 3-day	September 50, 2015	37,113	J,JJ,I,OO	J0.4J	0.10	231	50.02		0.00			
episode gap												



Medical Product	Monitoring Period	Number of New Users	Person- Years at Risk	Average Person- Days at Risk	Average Person- Years at Risk	Number of Events	Incidence Rate per 1,000 Person- Years	Incidence Rate Difference per 1,000 Person-Years	Risk per 1,000 New Users	Difference in Risk per 1,000 New Users	Hazard Ratio (95% Confidence Interval)	Wald P-Value
Apixaban, 3-day		68,152	12,098.77	64.84	0.18	396	32.73		5.81			
episode gap Warfarin, 3-day _episode gap	December 28, 2012 - December 31, 2016	68,152	12,098.77	64.84	0.18	569	47.03	-14.30	8.35	-2.54	0.70 (0.61, 0.79)	<0.001
1:1 Matched Uncor	nditional Predefined A	nalysis; Calip	er= 0.05									
Apixaban, 3-day		37,113	11,023.83	108.49	0.30	283	25.67		7.63			
episode gap Warfarin, 3-day episode gap	December 28, 2012 - September 30, 2015	37,113	15,901.77	156.50	0.43	558	35.09	-9.42	15.04	-7.41	0.65 (0.56, 0.75)	<0.001
Apixaban, 3-day		68,152	25,221.42	135.17	0.37	600	23.79		8.80			
episode gap Warfarin, 3-day episode gap	December 28, 2012 - December 31, 2016	68,152	30,532.49	163.63	0.45	1,027	33.64	-9.85	15.07	-6.27	0.66 (0.60, 0.73)	<0.001



Medical Product	Monitoring Period	Number of New Users	Person- Years at Risk	Average Person- Days at Risk	Average Person- Years at Risk	Number of Events	Incidence Rate per 1,000 Person- Years	Incidence Rate Difference per 1,000 Person-Years	Risk per 1,000 New Users	Difference in Risk per 1,000 New Users	Hazard Ratio (95% Confidence Interval)	Wald P-Value
	is (Site-adjusted only)	78,978	23,363.57	108.05	0.30	97	4.15		1.23			
Apixaban, 3-day episode gap Warfarin, 3-day episode gap	December 28, 2012 - September 30, 2015	227,934	95,068.07	152.34	0.30	97	4.15 9.71	-5.56	4.05	-2.82	0.41 (0.34, 0.51)	<0.001
Apixaban, 3-day		167,941	60,180.18	130.88	0.36	269	4.47		1.60			
episode gap Warfarin, 3-day episode gap	December 28, 2012 - December 31, 2016	295,958	146,506.33	180.81	0.50	1,453	9.92	-5.45	4.91	-3.31	0.44 (0.38, 0.50)	<0.001
	tional Predefined Anal	ysis; Caliper=	0.05									
Apixaban, 3-day episode gap	December 28, 2012 -	77,373	12,339.79	58.25	0.16	50	4.05		0.65			
Warfarin, 3-day episode gap	September 30, 2015	77,373	12,339.79	58.25	0.16	102	8.27	-4.21	1.32	-0.67	0.49 (0.35, 0.69)	<0.001
Apixaban, 3-day episode gap	December 28, 2012 -	135,458	24,384.32	65.75	0.18	113	4.63		0.83			
Warfarin, 3-day episode gap	December 31, 2012	135,458	24,384.32	65.75	0.18	214	8.78	-4.14	1.58	-0.75	0.53 (0.42, 0.66)	<0.001
1:1 Matched Uncor	nditional Predefined A	nalysis; Calipe	er= 0.05									
Apixaban, 3-day episode gap	December 28, 2012 -	77,373	22,893.74	108.07	0.30	96	4.19		1.24			
Warfarin, 3-day episode gap	September 30, 2015	77,373	33,006.25	155.81	0.43	263	7.97	-3.77	3.40	-2.16	0.52 (0.41, 0.66)	<0.001
Apixaban, 3-day episode gap	December 28, 2012 -	135,458	51,009.72	137.54	0.38	234	4.59	4.20	1.73	2.20		
Warfarin, 3-day episode gap	December 31, 2016	135,458	61,898.20	166.90	0.46	544	8.79	-4.20	4.02	-2.29	0.52 (0.44, 0.60)	<0.001



Medical Product	Monitoring Period	Number of New Users	Person- Years at Risk	Average Person- Days at Risk	Average Person- Years at Risk	Number of Events	Incidence Rate per 1,000 Person- Years	Incidence Rate Difference per 1,000 Person-Years	Risk per 1,000 New Users	Difference in Risk per 1,000 New Users	Hazard Ratio (95% Confidence Interval)	Wald P-Value
Age Group: 21-64 y												
Unmatched Analys	is (Site-adjusted only)											
Apixaban, 3-day		****	****	****	****	****	3.09		0.73			
episode gap	December 28, 2012 -							-3.03		-1.58	0.48 (0.15, 1.59)	0.231
Warfarin, 3-day	September 30, 2015	14,303	5,392.87	137.72	0.38	33	6.12	0.00	2.31	2.00	0.10 (0.20) 2.00)	0.201
episode gap												
Apixaban, 3-day		****	****	****	****	****	2.68		0.75			
episode gap	December 28, 2012 -							-3.46		-1.96	0.44 (0.20, 0.98)	0.045
Warfarin, 3-day	December 31, 2016	18,438	8,140.93	161.27	0.44	50	6.14		2.71			
episode gap												
1:1 Matched Condi	tional Predefined Anal	<u>, , ,</u>										
Apixaban, 3-day		****	****	****	****	****	3.85		0.51			
episode gap	December 28, 2012 -							-7.69		-1.02	0.33 (0.07, 1.65)	0.178
Warfarin, 3-day	September 30, 2015	****	****	****	****	****	11.54	,,	1.52	1.02	0.00 (0.07) 1.00)	0.170
episode gap												
Apixaban, 3-day		****	****	****	****	****	4.96		0.73			
episode gap	December 28, 2012 -							-1.99		-0.29	0.71 (0.23, 2.25)	0.566
Warfarin, 3-day	December 31, 2016	****	****	****	****	****	6.95	1.55	1.03	0.25	0.71 (0.23, 2.23)	0.500
episode gap												
1:1 Matched Uncor	nditional Predefined A	<u>, , ,</u>										
Apixaban, 3-day		****	****	****	****	****			0.76			
episode gap	December 28, 2012 -						3.23	-3.31		-1.78	0.40 (0.11, 1.48)	0.172
Warfarin, 3-day	September 30, 2015	****	****	****	****	****		5.51	2.54	1.70	0.10 (0.11, 1.40)	0.172
episode gap							6.54					



Medical Product	Monitoring Period	Number of New Users	Person- Years at Risk	Average Person- Days at Risk	Average Person- Years at Risk	Number of Events	Incidence Rate per 1,000 Person- Years	Incidence Rate Difference per 1,000 Person-Years	Risk per 1,000 New Users	Difference in Risk per 1,000 New Users	Hazard Ratio (95% Confidence Interval)	Wald P-Value
Apixaban, 3-day episode gap Warfarin, 3-day episode gap	December 28, 2012 - December 31, 2016	****	****	****	****	****	3.46 5.80	-2.33	1.03 2.35	-1.32	0.59 (0.24, 1.45)	0.252
Age Group: 65-74 y		_	_	_	_	_	_	_	_	_		
Unmatched Analys Apixaban, 3-day episode gap Warfarin, 3-day episode gap Apixaban, 3-day	is (Site-adjusted only) December 28, 2012 - September 30, 2015	***** 76,152 *****	***** 31,920.88 *****	***** 153.10 ****	***** 0.42 ****	***** 229 ****	2.99 7.17 3.06	-4.18	0.90	-2.11	0.41 (0.28, 0.59)	<0.001
episode gap Warfarin, 3-day episode gap	December 28, 2012 - December 31, 2016	99,966	50,223.85	183.51	0.50	363	7.23	-4.17	3.63	-2.51	0.41 (0.32, 0.51)	<0.001
	itional Predefined Anal											
Apixaban, 3-day episode gap Warfarin, 3-day episode gap	December 28, 2012 - September 30, 2015	33,044 33,044	5,323.91 5,323.91	58.85 58.85	0.16 0.16	12 33	2.25 6.20	-3.94	0.36 1.00	-0.64	0.36 (0.19, 0.70)	0.003
Apixaban, 3-day episode gap Warfarin, 3-day episode gap	December 28, 2012 - December 31, 2016	55,145 55,145	10,204.71 10,204.71	67.59 67.59	0.19 0.19	31 70	3.04 6.86	-3.82	0.56 1.27	-0.71	0.44 (0.29, 0.68)	<0.001



Medical Product	Monitoring Period	Number of New Users	Person- Years at Risk	Average Person- Days at Risk	Average Person- Years at Risk	Number of Events	Incidence Rate per 1,000 Person- Years	Incidence Rate Difference per 1,000 Person-Years	Risk per 1,000 New Users	Difference in Risk per 1,000 New Users	Hazard Ratio (95% Confidence Interval)	Wald P-Value
1:1 Matched Unco	nditional Predefined A	nalysis; Calip	er= 0.05									
Apixaban, 3-day		33,044	9 <i>,</i> 946.84	109.95	0.30	29	2.92		0.88			
episode gap	December 28, 2012 -							2.20		1.20		0.005
Warfarin, 3-day	September 30, 2015	33,044	14,163.00	156.55	0.43	75	5.30	-2.38	2.27	-1.39	0.54 (0.35, 0.83)	0.005
episode gap												
Apixaban, 3-day		55,145	21,637.07	143.31	0.39	64	2.96		1.16			
episode gap	December 28, 2012 -							2.02		4.67		0.004
Warfarin, 3-day	December 31, 2016	55,145	26,068.47	172.66	0.47	156	5.98	-3.03	2.83	-1.67	0.48 (0.36, 0.64)	<0.001
episode gap												
Age Group: 75+ yea	ars											
Unmatched Analys	sis (Site-adjusted only)											
Apixaban, 3-day		38,143	11,362.89	108.81	0.30	61	5.37		1.60			
episode gap	December 28, 2012 -											
	September 30, 2012	137,479	57,754.31	153.44	0.42	661	11.45	-6.08	4.81	-3.21	0.45 (0.35, 0.59)	<0.001
Warfarin, 3-day	beptember 56, 2015											
episode gap												
Apixaban, 3-day		80,149	28,827.15	131.37	0.36	174	6.04		2.17			
episode gap	December 28, 2012 -							-5.76		-3.69	0.50 (0.43, 0.59)	<0.001
Warfarin, 3-day	December 31, 2016	177,554	88,141.55	181.32	0.50	1,040	11.80		5.86			
episode gap												
1:1 Matched Condi	itional Predefined Anal											
Apixaban, 3-day		37,113	5,970.95	58.76	0.16	32	5.36		0.86			
episode gap	December 28, 2012 -											
Warfarin, 3-day enisode gan	September 30, 2015	37,113	5,970.95	58.76	0.16	62	10.38	-5.02	1.67	-0.81	0.52 (0.34, 0.79)	0.002

episode gap



Medical Product	Monitoring Period	Number of New Users	Person- Years at Risk	Average Person- Days at Risk	Average Person- Years at Risk	Number of Events	Incidence Rate per 1,000 Person- Years	Incidence Rate Difference per 1,000 Person-Years	Risk per 1,000 New Users	Difference in Risk per 1,000 New Users	Hazard Ratio (95% Confidence Interval)	Wald P-Value
Apixaban, 3-day		68,152	12,179.73	65.28	0.18	70	5.75		1.03			
episode gap Warfarin, 3-day	December 28, 2012 - December 31, 2016	68,152	12,179.73	65.28	0.18	142	11.66	-5.91	2.08	-1.06	0.49 (0.37, 0.66)	<0.001
episode gap												
1:1 Matched Uncor	nditional Predefined A	nalysis; Calip	er= 0.05									
Apixaban, 3-day		37,113	11,053.98	108.79	0.30	61	5.52		1.64			
episode gap Warfarin, 3-day	December 28, 2012 - September 30, 2015	37,113	16,018.90	157.65	0.43	169	10.55	-5.03	4.55	-2.91	0.52 (0.39, 0.71)	<0.001
episode gap Apixaban, 3-day episode gap		68,152	25,305.00	135.62	0.37	156	6.16		2.29			
Warfarin, 3-day episode gap	December 28, 2012 - December 31, 2016	68,152	30,755.08	164.83	0.45	351	11.41	-5.25	5.15	-2.86	0.54 (0.44, 0.65)	<0.001

*****Data are not presented in these cells due to a small sample size or to assure a small cell cannot be recalculated through the cells presented.



Table 6. Effect Estimates for Ischemic Stroke in the Sentinel Distributed Database (SDD) between December 28, 2012 and September 30, 2015, by Analysis Type, 3-Day Episode Gap

Medical Product	Monitoring Period	Number of New Users	Person- Years at Risk	Average Person- Days at Risk	Average Person- Years at Risk	Number of Events	Incidence Rate per 1,000 Person- Years	Incidence Rate Difference per 1,000 Person-Years	Risk per 1,000 New Users	Difference in Risk per 1,000 New Users	Hazard Ratio (95% Confidence Interval)	Wald P-Value
Unmatched Analys	is (Site-adjusted only)											
Apixaban, 3-day		78,978	23,340.70	107.94	0.30	179	7.67		2.27			
episode gap	December 28, 2012 -							-5.56		-3.24	0.52 (0.45, 0.61)	<0.001
Warfarin, 3-day	September 30, 2015	227,934	94,859.10	152.01	0.42	1,255	13.23	5150	5.51	5.2 1	0.02 (0.10) 0.01)	.0.001
episode gap												
Apixaban, 3-day		167,941	60,105.71	130.72	0.36	443	7.37		2.64			
episode gap	December 28, 2012 -							-4.97		-3.45	0.54 (0.49, 0.60)	<0.001
Warfarin, 3-day	December 31, 2016	295,958	146,153.27	180.37	0.49	1,803	12.34		6.09	0110		
episode gap												
1:1 Matched Condi	tional Predefined Ana	lysis; Caliper=										
Apixaban, 3-day		77,373	12,321.33	58.16	0.16				1.50			
episode gap	December 28, 2012 -					116	9.41	-6.33		-1.01	0.60 (0.48, 0.75)	<0.001
Warfarin, 3-day	September 30, 2015	77,373	12,321.33	58.16	0.16			0.00	2.51			
episode gap						194	15.75					
Apixaban, 3-day		135,458	24,338.38	65.63	0.18				1.80			
episode gap	December 28, 2012 -					244	10.03	-5.46		-0.98	0.65 (0.55, 0.76)	<0.001
Warfarin, 3-day	December 31, 2016	135,458	24,338.38	65.63	0.18			0110	2.78	0.00		
episode gap						377	15.49					
1:1 Matched Uncor	nditional Predefined A	1 1										
Apixaban, 3-day		77,373	22,870.65	107.96	0.30	179	7.83		2.31			
episode gap	December 28, 2012 -							-3.35		-2.44	0.64 (0.53, 0.77)	<0.001
Warfarin, 3-day	September 30, 2015	77,373	32,938.93	155.49	0.43	368	11.17	0.00	4.76			0.001
episode gap												



Table 6. Effect Estimates for Ischemic Stroke in the Sentinel Distributed Database (SDD) between December 28, 2012 and September 30, 2015, by Analysis Type, 3-Day Episode Gap

	Monitoring	Number of	Person- Years	Person- Days	Average Person- Years	Number of	Incidence Rate per 1,000 Person-	Incidence Rate Difference per 1,000	Risk per 1,000	Difference in Risk per 1,000	Hazard Ratio (95% Confidence	Wald
Medical Product	Period	New Users	at Risk	at Risk	at Risk	Events	Years	Person-Years		New Users	Interval)	P-Value
Apixaban, 3-day		135,458	50,941.35	137.36	0.38	387	7.60		2.86			
episode gap Warfarin, 3-day episode gap	December 28, 2012 - December 31, 2016	135,458	61,772.47	166.56	0.46	662	10.72	-3.12	4.89	-2.03	0.67 (0.59, 0.75)	<0.001



Medical Product	Monitoring Period	Number of New Users	Person- Years at Risk	Average Person- Days at Risk	Average Person- Years at Risk	Number of Events	Incidence Rate per 1,000 Person- Years	Incidence Rate Difference per 1,000 Person-Years	Risk per 1,000 New Users	Difference in Risk per 1,000 New Users	Hazard Ratio (95% Confidence Interval)	Wald P-Value
Age Group: 21-64 y		_	_	_	_	_	_		_			
Unmatched Analysi	is (Site-adjusted only)											
Apixaban, 3-day		****	****	****	****	****	8.27		1.95			
episode gap	December 28, 2012 -							0.10		-1.13	0.86 (0.40, 1.83)	0.686
Warfarin, 3-day	September 30, 2015	14,303	5,385.93	137.54	0.38	44	8.17	0.20	3.08	1.10	0.00 (0.10) 2.00)	0.000
episode gap												
Apixaban, 3-day		9,302	2,606.28	102.34	0.28	25	9.59		2.69			
episode gap	December 28, 2012 -							1.10		-1.05	0.98 (0.62, 1.56)	0.935
Warfarin, 3-day	December 31, 2016	18,438	8,127.73	161.01	0.44	69	8.49	1.10	3.74	1.05	0.50 (0.02, 1.50)	0.555
episode gap												
1:1 Matched Condi	tional Predefined Analy	ysis; Caliper=	0.05									
Apixaban, 3-day		****	****	****	****	****	13.46		1.78			
episode gap	December 28, 2012 -							11.54		1.52	7.00 (0.86, 56.89)	0.069
Warfarin, 3-day	September 30, 2015	* * * * *	****	****	****	****	1.92	11.54	0.25	1.52	7.00 (0.80, 50.89)	0.009
episode gap												
Apixaban, 3-day		****	****	****	****	****	14.91		2.20			
episode gap	December 28, 2012 -							7.95		1.18	2.14 (0.87, 5.26)	0.096
Warfarin, 3-day	December 31, 2016	****	****	****	****	****	6.96	7.35	1.03	1.10	2.14 (0.87, 5.20)	0.090
episode gap												
1:1 Matched Uncor	nditional Predefined Ar	alysis; Calipe	r= 0.05									
Apixaban, 3-day		****	****	****	****	****	8.64		2.03			
episode gap	December 28, 2012 -							2.75		-0.25	1.28 (0.49, 3.35)	0.622
Warfarin, 3-day	September 30, 2015	****	****	****	****	****	5.88	2.75	2.29	-0.25	1.20 (0.49, 5.55)	0.022
episode gap												



Medical Product	Monitoring Period	Number of New Users	Person- Years at Risk	Average Person- Days at Risk	Average Person- Years at Risk	Number of Events	Incidence Rate per 1,000 Person- Years	Incidence Rate Difference per 1,000 Person-Years	Risk per 1,000 New Users	Difference in Risk per 1,000 New Users	Hazard Ratio (95% Confidence Interval)	Wald P-Value
Apixaban, 3-day episode gap	December 28, 2012 -	6,805	2,016.82	108.25	0.30	23	11.40		3.38		/	
Warfarin, 3-day episode gap	December 31, 2016	6,805	2,758.14	148.04	0.41	23	8.34	3.07	3.38	0.00	1.20 (0.67, 2.14)	0.546
Age Group: 65-74 y	ears											
Unmatched Analys	is (Site-adjusted only)											
Apixaban, 3-day		****	****	****	****	****	5.81		1.74			
episode gap Warfarin, 3-day episode gap	December 28, 2012 - September 30, 2015	76,152	31,856.00	152.79	0.42	302	9.48	-3.67	3.97	-2.22	0.55 (0.42, 0.72)	<0.001
Apixaban, 3-day	December 20, 2012	78,490	28,703.33	133.57	0.37	160	5.57		2.04			
episode gap Warfarin, 3-day episode gap	December 28, 2012 - December 31, 2016	99,966	50,127.65	183.15	0.50	419	8.36	-2.78	4.19	-2.15	0.59 (0.49, 0.71)	<0.001
1:1 Matched Condi	tional Predefined Analy	ysis; Caliper=	0.05									
Apixaban, 3-day episode gap	December 28, 2012 -	33,044	5,314.05	58.74	0.16	40	7.53		1.21		/	
Warfarin, 3-day episode gap	September 30, 2015	33,044	5,314.05	58.74	0.16	68	12.80	-5.27	2.06	-0.85	0.59 (0.40, 0.87)	0.008
Apixaban, 3-day		55,145	10,187.98	67.48	0.18	79	7.75		1.43			
episode gap Warfarin, 3-day episode gap	December 28, 2012 - December 31, 2016	55,145	10,187.98	67.48	0.18	119	11.68	-3.93	2.16	-0.73	0.66 (0.50, 0.88)	0.005



Medical Product	Monitoring Period	Number of New Users	Person- Years at Risk	Average Person- Days at Risk	Average Person- Years at Risk	Number of Events	Incidence Rate per 1,000 Person- Years	Incidence Rate Difference per 1,000 Person-Years	Risk per 1,000 New Users	Difference in Risk per 1,000 New Users	Hazard Ratio (95% Confidence Interval)	Wald P-Value
1:1 Matched Uncon	ditional Predefined Ar	alysis; Calipe	r= 0.05									
Apixaban, 3-day episode gap	December 28, 2012 -	33,044	9,933.03	109.79	0.30	62	6.24	1.00	1.88	1.60		0.021
Warfarin, 3-day episode gap	September 30, 2015	33,044	14,132.09	156.21	0.43	115	8.14	-1.90	3.48	-1.60	0.69 (0.51, 0.95)	0.021
Apixaban, 3-day		55,145	21,601.98	143.08	0.39	121	5.60		2.19			
episode gap Warfarin, 3-day episode gap	December 28, 2012 - December 31, 2016	55,145	26,024.09	172.37	0.47	186	7.15	-1.55	3.37	-1.18	0.73 (0.58, 0.92)	0.008
Age Group: 75+ yea	irs											
	is (Site-adjusted only)											
Apixaban, 3-day		38,143	11,355.87	108.74	0.30	107	9.42		2.81			
episode gap Warfarin, 3-day episode gap	December 28, 2012 - September 30, 2015	137,479	57,617.17	153.08	0.42	909	15.78	-6.35	6.61	-3.81	0.54 (0.44, 0.66)	<0.001
Apixaban, 3-day		80,149	28,796.10	131.23	0.36	258	8.96		3.22			
episode gap Warfarin, 3-day episode gap	December 28, 2012 - December 31, 2016	177,554	87,897.89	180.82	0.50	1,315	14.96	-6.00	7.41	-4.19	0.55 (0.48, 0.63)	<0.001
1:1 Matched Condit	tional Predefined Anal	ysis; Caliper=	0.05									
Apixaban, 3-day episode gap Warfarin, 3-day	12/28/2012- 9/30/2015	37,113 37,113	5,961.46 5,961.46	58.67 58.67	0.16 0.16	69 120	11.57 20.13	-8.55	1.86 3.23	-1.37	0.58 (0.43, 0.77)	<0.001
episode gap												



Medical Product	Monitoring Period	Number of New Users	Person- Years at Risk	Average Person- Days at Risk	Average Person- Years at Risk	Number of Events	Incidence Rate per 1,000 Person- Years	Incidence Rate Difference per 1,000 Person-Years	Risk per 1,000 New Users	Difference in Risk per 1,000 New Users	Hazard Ratio (95% Confidence Interval)	Wald P-Value
Apixaban, 3-day		68,152	12,156.45	65.15	0.18	141	11.60		2.07			
episode gap Warfarin, 3-day episode gap	12/28/2012- 12/31/2016	68,152	12,156.45	65.15	0.18	235	19.33	-7.73	3.45	-1.38	0.60 (0.49, 0.74)	<0.001
1:1 Matched Uncon	nditional Predefined Ar	alysis; Calipe	r= 0.05									
Apixaban, 3-day		37,113	11,047.03	108.72	0.30	106	9.60		2.86			
episode gap Warfarin, 3-day	December 28, 2012 - September 30, 2015	37,113	15,985.39	157.32	0.43	234	14.64	-5.04	6.31	-3.45	0.61 (0.48, 0.76)	<0.001
episode gap Apixaban, 3-day episode gap	December 28, 2012 -	68,152	25,275.95	135.46	0.37	230	9.10	4.00	3.37	2.00		.0.001
Warfarin, 3-day episode gap	December 31, 2016	68,152	30,679.21	164.42	0.45	432	14.08	-4.98	6.34	-2.96	0.61 (0.52, 0.72)	<0.001

*****Data are not presented in these cells due to a small sample size or to assure a small cell cannot be recalculated through the cells presented.



Medical Product	Monitoring Period	Number of New Users	Person- Years at Risk	Average Person- Days at Risk	Average Person- Years at Risk	Number of Events	Incidence Rate per 1,000 Person- Years	Incidence Rate Difference per 1,000 Person-Years	Risk per 1,000 New Users	Difference in Risk per 1,000 New Users	Hazard Ratio (95% Confidence Interval)	Wald P-Value
· · · · · · · · · · · · · · · · · · ·	is (Site-adjusted only)	78,978	34,361.98	158.91	0.44	665	19.35		8.42			
Apixaban, 14-day episode gap Warfarin, 14-day	December 28, 2012 - September 30, 2015	227,934	123,000.74	197.10	0.44	4,255	34.59	-15.24	8.42 18.67	-10.25	0.52 (0.48, 0.56)	<0.001
episode gap												
Apixaban, 14-day		167,941	92,884.30	202.01	0.55	1,592	17.14		9.48			
episode gap Warfarin, 14-day episode gap	December 28, 2012 - December 31, 2016	295,958	191,798.76	236.70	0.65	6,033	31.45	-14.32	20.38	-10.91	0.51 (0.48, 0.54)	<0.001
	tional Predefined Anal	vsis; Caliper=	0.05									
Apixaban, 14-day		77,373	18,447.28	87.08	0.24	436	23.63		5.64			
episode gap Warfarin, 14-day episode gap	December 28, 2012 - September 30, 2015	77,373	18,447.28	87.08	0.24	698	37.84	-14.20	9.02	-3.39	0.62 (0.55, 0.70)	<0.001
Apixaban, 14-day episode gap	December 28, 2012 -	135,458	38,678.53	104.29	0.29	870	22.49		6.42			
Warfarin, 14-day episode gap	December 31, 2016	135,458	38,678.53	104.29	0.29	1,315	34.00	-11.51	9.71	-3.29	0.66 (0.61, 0.72)	<0.001
	ditional Predefined A	nalysis; Calipo	er= 0.05									
Apixaban, 14-day		77,373	33,671.74	158.95	0.44	650	19.30		8.40			
episode gap Warfarin, 14-day episode gap	December 28, 2012 - September 30, 2015	77,373	42,844.74	202.25	0.55	1,220	28.47	-9.17	15.77	-7.37	0.62 (0.57, 0.68)	<0.001
Apixaban, 14-day		135,458	80,259.11	216.41	0.59	1,377	17.16		10.17			
episode gap Warfarin, 14-day episode gap	December 28, 2012 - December 31, 2016	135,458	80,401.49	216.80	0.59	2,175	27.05	-9.89	16.06	-5.89	0.63 (0.59, 0.68)	<0.001



Medical Product	Monitoring Period	Number of New Users	Person- Years at Risk	Average Person- Days at Risk	Average Person- Years at Risk	Number of Events	Incidence Rate per 1,000 Person- Years	Incidence Rate Difference per 1,000 Person-Years	Risk per 1,000 New Users	Difference in Risk per 1,000 New Users	Hazard Ratio (95% Confidence Interval)	Wald P-Value
Age Group: 21-64 ye	ears											
Unmatched Analysis	s (Site-adjusted only)											
Apixaban, 14-day			1,467.62	130.43	0.36	39	26.57		9.49			
episode gap	December 28, 2012 -	4,110						-5.26		-6.03	0.73 (0.52, 1.03)	0.071
Warfarin, 14-day	September 30, 2015		6,974.69	178.11	0.49	222	31.83	5.20	15.52	0.00	0.75 (0.52) 1.05)	0.071
episode gap		14,303										
Apixaban, 14-day			4,159.58	163.33	0.45	78	18.75		8.39			
episode gap	December 28, 2012 -	9,302						-10.09		-8.27	0.59 (0.46, 0.75)	<0.001
Warfarin, 14-day	December 31, 2016		10,645.51	210.88	0.58	307	28.84	10.05	16.65	0.27	0.33 (0.40, 0.73)	\$0.001
episode gap		18,438										
1:1 Matched Condit	ional Predefined Analy	ysis; Caliper=	0.05									
Apixaban, 14-day			786.23	72.98	0.20	24	30.53		6.10			
episode gap	December 28, 2012 -	3,935						-13.99		-2.80	0.69 (0.41, 1.15)	0.155
Warfarin, 14-day	September 30, 2015		786.23	72.98	0.20	35	44.52	15.55	8.89	2.00	0.05 (0.41, 1.15)	0.155
episode gap		3,935										
Apixaban, 14-day			1,620.51	86.98	0.24	39	24.07		5.73			
episode gap	December 28, 2012 -	6,805						-11.11		-2.65	0.68 (0.46, 1.03)	0.068
Warfarin, 14-day	December 31, 2016		1,620.51	86.98	0.24	57	35.17	-11.11	8.38	-2.05	0.00 (0.40, 1.05)	0.000
episode gap		6,805										
1:1 Matched Uncon	ditional Predefined Ar	alysis; Calipe	r= 0.05									
Apixaban, 14-day		3,935	1,398.29	129.79	0.36	35	25.03		8.89			
episode gap	December 28, 2012 -							-3.01		-5.34	0.76 (0.50, 1.16)	0.203
Warfarin, 14-day episode gap	September 30, 2015	3,935	1,997.26	185.39	0.51	56	28.04	-3.01	14.23	-2.24	0.70 (0.50, 1.10)	0.205



Medical Product	Monitoring Period	Number of New Users	Person- Years at Risk	Average Person- Days at Risk	Average Person- Years at Risk	Number of Events	Incidence Rate per 1,000 Person- Years	Incidence Rate Difference per 1,000 Person-Years	Risk per 1,000 New Users	Difference in Risk per 1,000 New Users	Hazard Ratio (95% Confidence Interval)	Wald P-Value
Apixaban, 14-day		6,805	3,288.80	176.52	0.48	60	18.24		8.82			
episode gap	December 28, 2012 -							-8.75		-5.58	0.65 (0.47, 0.89)	0.008
Warfarin, 14-day	December 31, 2016	6,805	3,629.93	194.83	0.53	98			14.40			
episode gap							27.00					
Age Group: 65-74 ye	ears s (Site-adjusted only)	_	_	_	_	_	_	_	_	_		
Apixaban, 14-day	s (Site-adjusted only)	36,725	16,228.04	161.40	0.44	217	13.37		5.91			
episode gap Warfarin, 14-day episode gap	December 28, 2012 - September 30, 2015	76,152	41,427.39	198.70	0.54	1,185	28.60	-15.23	15.56	-9.65	0.43 (0.37, 0.49)	<0.001
Apixaban, 14-day		78,490	44,474.09	206.96	0.57	552	12.41		7.03			
episode gap Warfarin, 14-day episode gap	December 28, 2012 - December 31, 2016	99,966	65,868.98	240.67	0.66	1,696	25.75	-13.34	16.97	-9.93	0.45 (0.41, 0.50)	<0.001
1:1 Matched Condit	ional Predefined Anal											
Apixaban, 14-day episode gap Warfarin, 14-day	December 28, 2012 - September 30, 2015	33,044 33,044	7,982.84 7,982.84	88.24 88.24	0.24 0.24	129 254	16.16 31.82	-15.66	3.90 7.69	-3.78	0.51 (0.41, 0.63)	<0.001
episode gap Apixaban, 14-day episode gap	December 28, 2012 -	55,145	16,431.52	108.83	0.30	264	16.07	-10.59	4.79	-3.16	0.60 (0.52, 0.70)	<0.001
Warfarin, 14-day episode gap	December 31, 2016	55,145	16,431.52	108.83	0.30	438	26.66		7.94		(, , , , , , , , , , , , , , , , , , ,	



Medical Product	Monitoring Period	Number of New Users	Person- Years at Risk	Average Person- Days at Risk	Average Person- Years at Risk	Number of Events	Incidence Rate per 1,000 Person- Years	Incidence Rate Difference per 1,000 Person-Years	Risk per 1,000 New Users	Difference in Risk per 1,000 New Users	Hazard Ratio (95% Confidence Interval)	Wald P-Value
1:1 Matched Uncon	ditional Predefined Ar	nalysis; Calipe	er= 0.05									
Apixaban, 14-day	December 28, 2012 -	33,044	14,651.66	161.95	0.44	193	13.17		5.84			
episode gap Warfarin, 14-day episode gap	September 30, 2012	33,044	18,419.17	203.60	0.56	412	22.37	-9.20	12.47	-6.63	0.53 (0.45, 0.63)	<0.001
Apixaban, 14-day		55,145	34,386.09	227.75	0.62	398	11.57		7.22			
episode gap Warfarin, 14-day episode gap	December 28, 2012 - December 31, 2016	55,145	33,931.18	224.74	0.62	716	21.10	-9.53	12.98	-5.77	0.55 (0.49, 0.62)	<0.001
Age Group: 75+ yea	rs											
Unmatched Analysis	s (Site-adjusted only)											
Apixaban, 14-day		38,143	16,666.32	159.59	0.44	409	24.54		10.72			
episode gap Warfarin, 14-day episode gap	December 28, 2012 - September 30, 2015	137,479	74,598.66	198.19	0.54	2,848	38.18	-13.64	20.72	-9.99	0.60 (0.54, 0.66)	<0.001
Apixaban, 14-day		80,149	44,250.64	201.66	0.55	962	21.74		12.00			
episode gap Warfarin, 14-day episode gap	December 28, 2012 - December 31, 2016	177,554	115,284.27	237.15	0.65	4,030	34.96	-13.22	22.70	-10.69	0.58 (0.54, 0.63)	<0.001
1:1 Matched Condit	ional Predefined Anal	ysis; Caliper=	0.05									
Apixaban, 14-day episode gap Warfarin, 14-day episode gap	December 28, 2012 - September 30, 2015	37,113 37,113	8,917.36 8,917.36	87.76 87.76	0.24 0.24	260 399	29.16 44.74	-15.59	7.01 10.75	-3.75	0.65 (0.56, 0.76)	<0.001



Medical Product	Monitoring Period	Number of New Users	Person- Years at Risk	Average Person- Days at Risk	Average Person- Years at Risk	Number of Events	Incidence Rate per 1,000 Person- Years	Incidence Rate Difference per 1,000 Person-Years	Risk per 1,000 New Users	Difference in Risk per 1,000 New Users	Hazard Ratio (95% Confidence Interval)	Wald P-Value
Apixaban, 14-day		68,152	19,187.62	102.83	0.28	531	27.67		7.79			
episode gap Warfarin, 14-day episode gap	December 28, 2012 - December 31, 2016	68,152	19,187.62	102.83	0.28	787	41.02	-13.34	11.55	-3.76	0.67 (0.60, 0.75)	<0.001
1:1 Matched Uncon	ditional Predefined Ar	nalysis; Calipe	r= 0.05									
Apixaban, 14-day		37,113	16,207.00	159.50	0.44	394	24.31		10.62			
episode gap Warfarin, 14-day episode gap	December 28, 2012 - September 30, 2015	37,113	20,767.59	204.39	0.56	698	33.61	-9.30	18.81	-8.19	0.67 (0.59, 0.76)	<0.001
Apixaban, 14-day		68,152	39,359.91	210.94	0.58	862	21.90		12.65			
episode gap Warfarin, 14-day episode gap	December 28, 2012 - December 31, 2016	68,152	39,874.43	213.70	0.59	1,276	32.00	-10.10	18.72	-6.07	0.68 (0.62, 0.74)	<0.001



Medical Product	Monitoring Period	Number of New Users	Person- Years at Risk	Average Person- Days at Risk	Average Person- Years at Risk	Number of Events	Incidence Rate per 1,000 Person- Years	Incidence Rate Difference per 1,000 Person-Years	Risk per 1,000 New Users	Difference in Risk per 1,000 New Users	Hazard Ratio (95% Confidence Interval)	Wald P-Value
Unmatched Analysis	s (Site-adjusted only)											
Apixaban, 14-day		78,978	34,466.67	159.40	0.44	140	4.06		1.77			
episode gap	December 28, 2012 -							-5.45		-3.40	0.42 (0.35, 0.50)	<0.001
Warfarin, 14-day	September 30, 2015	227,934	123,997.26	198.70	0.54	1,179	9.51	5.45	5.17	5.40	0.42 (0.00, 0.00)	0.001
episode gap												
Apixaban, 14-day		167,941	93,206.08	202.71	0.55	390	4.18		2.32			
episode gap	December 28, 2012 -							-5.53		-4.03	0.42 (0.38, 0.47)	<0.001
Warfarin, 14-day	December 31, 2016	295,958	193,578.87	238.90	0.65	1,881	9.72	5.55	6.36		0.12 (0.00) 0.177	.0.001
episode gap												
1:1 Matched Condit	ional Predefined Analy	/sis; Caliper= (
Apixaban, 14-day		77,373	18,565.43	87.64	0.24	71	3.82		0.92			
episode gap	December 28, 2012 -							-4.42		-1.06	0.46 (0.35, 0.61)	<0.001
Warfarin, 14-day	September 30, 2015	77,373	18,565.43	87.64	0.24	153	8.24		1.98	2.00	0.10 (0.00) 0.02)	
episode gap												
Apixaban, 14-day		135,458	38,969.15	105.08	0.29	167	4.29		1.23			
episode gap	December 28, 2012 -							-4.52		-1.30	0.49 (0.40, 0.59)	<0.001
Warfarin, 14-day	December 31, 2016	135,458	38,969.15	105.08	0.29	343	8.80		2.53	2.00		
episode gap												
1:1 Matched Uncon	ditional Predefined An	alysis; Caliper	= 0.05									
Apixaban, 14-day		77,373	33,774.30	159.44	0.44	139	4.12		1.80			
episode gap	December 28, 2012 -							-3.93		-2.69	0.51 (0.42, 0.62)	<0.001
Warfarin, 14-day	September 30, 2015	77,373	43,135.30	203.63	0.56	347	8.04	0.00	4.48	2.00	0.02 (0.12) 0.02)	
episode gap												



Medical Product	Monitoring Period	Number of New Users	Person- Years at Risk	Average Person- Days at Risk	Average Person- Years at Risk	Number of Events	Incidence Rate per 1,000 Person- Years	Incidence Rate Difference per 1,000 Person-Years	Risk per 1,000 New Users	Difference in Risk per 1,000 New Users	Hazard Ratio (95% Confidence Interval)	Wald P-Value
Apixaban, 14-day		135,458	80,549.34	217.19	0.59	345	4.28		2.55			
episode gap Warfarin, 14-day episode gap	December 28, 2012 - December 31, 2016	135,458	80,976.16	218.34	0.60	707	8.73	-4.45	5.22	-2.67	0.49 (0.43, 0.56)	<0.001



Medical Product	Monitoring Period	Number of New Users	Person- Years at Risk	Average Person- Days at Risk	Average Person- Years at Risk	Number of Events	Incidence Rate per 1,000 Person- Years	Incidence Rate Difference per 1,000 Person-Years	Risk per 1,000 New Users	Difference in Risk per 1,000 New Users	Hazard Ratio (95% Confidence Interval)	Wald P-Value
Age Group: 21-64 ye												
Unmatched Analysi	s (Site-adjusted only)											
Apixaban, 14-day		****	****	****	****	****	4.08		1.46			
episode gap	December 28, 2012 -							-1.33		-1.20	0.70 (0.29, 1.66)	0.418
Warfarin, 14-day	September 30, 2015	14,303	7,027.54	179.46	0.49	38	5.41	1.55	2.66	1.20	0.70 (0.23, 1.00)	0.410
episode gap												
Apixaban, 14-day		9,302	4,169.97	163.74	0.45	11	2.64		1.18			
episode gap	December 28, 2012 -							-3.13		-2.18	0.46 (0.24, 0.87)	0.017
Warfarin, 14-day	December 31, 2016	18,438	10,741.88	212.79	0.58	62	5.77	5.15	3.36	2.10	0.40 (0.24, 0.07)	0.017
episode gap												
1:1 Matched Condit	ional Predefined Analy	ysis; Caliper=										
Apixaban, 14-day		****	****	****	****	****	5.05		1.02			
episode gap	December 28, 2012 -							-5.05		-1.02	0.50 (0.15, 1.66)	0.258
Warfarin, 14-day	September 30, 2015	****	****	****	****	****	10.11	5.05	2.03	1.02	0.50 (0.15, 1.00)	0.250
episode gap												
Apixaban, 14-day		****	****	****	****	****	4.90		1.18			
episode gap	December 28, 2012 -							-1.23		-0.29	0.80 (0.32, 2.03)	0.638
Warfarin, 14-day	December 31, 2016	****	****	****	****	****	6.13	1.25	1.47	0.25	0.00 (0.32, 2.03)	0.050
episode gap												
1:1 Matched Uncon	ditional Predefined Ar	<u> </u>										
Apixaban, 14-day		****	****	****	****	****	4.28		1.52			
episode gap	December 28, 2012 -							-1.69		-1.52	0.61 (0.23, 1.64)	0.327
Warfarin, 14-day	September 30, 2015	****	****	****	****	****	5.97	1.05	3.05	1.52	0.01 (0.20, 1.04)	0.527
episode gap												



Medical Product	Monitoring Period	Number of New Users	Person- Years at Risk	Average Person- Days at Risk	Average Person- Years at Risk	Number of Events	Incidence Rate per 1,000 Person- Years	Incidence Rate Difference per 1,000 Person-Years	Risk per 1,000 New Users	Difference in Risk per 1,000 New Users	Hazard Ratio (95% Confidence Interval)	Wald P-Value
Apixaban, 14-day episode gap Warfarin, 14-day	December 28, 2012 - December 31, 2016	6,805 6,805	3,296.89 3,654.58	176.96 196.15	0.48 0.54	11 20	3.34 5.47	-2.14	1.62 2.94	-1.32	0.60 (0.29, 1.27)	0.183
episode gap Age Group: 65-74 ye	ears s (Site-adjusted only)											
Apixaban, 14-day	s (Site-aujusteu Oliiy)	****	****	****	****	****	2.83		1.25			
episode gap Warfarin, 14-day episode gap	December 28, 2012 - September 30, 2015	76,152	41,725.36	200.13	0.55	281	6.73	-3.91	3.69	-2.44	0.41 (0.30, 0.56)	<0.001
Apixaban, 14-day		78,490	44,584.14	207.47	0.57	129	2.89		1.64			
episode gap Warfarin, 14-day episode gap	December 28, 2012 - December 31, 2016	99,966	66,400.99	242.61	0.66	459	6.91	-4.02	4.59	-2.95	0.41 (0.34, 0.50)	<0.001
	ional Predefined Anal	ysis; Caliper=	0.05									
Apixaban, 14-day episode gap	December 28, 2012 -	33,044	8,023.83	88.69	0.24	19	2.37	-3.61	0.57	-0.88	0.40 (0.23, 0.67)	<0.001
Warfarin, 14-day episode gap	September 30, 2015	33,044	8,023.83	88.69	0.24	48	5.98	-3.01	1.45	-0.88	0.40 (0.23, 0.67)	<0.001
Apixaban, 14-day episode gap	December 28, 2012 -	55,145	16,522.42	109.44	0.30	47	2.84		0.85			
Warfarin, 14-day episode gap	December 31, 2012	55,145	16,522.42	109.44	0.30	107	6.48	-3.63	1.94	-1.09	0.44 (0.31, 0.62)	<0.001



Monitoring Period	Number of New Users	Person- Years at Risk	Average Person- Days at Risk	Average Person- Years at Risk	Number of Events	Incidence Rate per 1,000 Person- Years	Incidence Rate Difference per 1,000 Person-Years	Risk per 1,000 New Users	Difference in Risk per 1,000 New Users	Hazard Ratio (95% Confidence Interval)	Wald P-Value
litional Predefined Ar	alysis; Calipe	er= 0.05									
December 28, 2012 -	33,044	14,682.90	162.30	0.44	42	2.86	-2 /3	1.27	-1 69	0 53 (0 37 0 76)	<0.001
September 30, 2015	33,044	18,515.58	204.66	0.56	98	5.29	2.73	2.97	1.05	0.55 (0.57, 0.70)	0.001
	55,145	34,472.05	228.32	0.63	96	2.78		1.74			
December 28, 2012 - December 31, 2016	55,145	34,119.84	225.99	0.62	208	6.10	-3.31	3.77	-2.03	0.46 (0.36, 0.59)	<0.001
s											
(Site-adjusted only)											
	38,143	16,731.39	160.22	0.44	88	5.26		2.31			
December 28, 2012 - September 30, 2015	137,479	75,244.36	199.91	0.55	860	11.43	-6.17	6.26	-3.95	0.45 (0.36, 0.57)	<0.001
	80,149	44,451.97	202.57	0.55	250	5.62		3.12			
December 28, 2012 - December 31, 2016	177,554	116,436.01	239.52	0.66	1,360	11.68	-6.06	7.66	-4.54	0.48 (0.42, 0.54)	<0.001
onal Predefined Analy	ysis; Caliper=	0.05									
December 28, 2012 - September 30, 2015	37,113 37,113	8,988.45 8,988.45	88.46 88.46	0.24 0.24	49 90	5.45 10.01	-4.56	1.32 2.43	-1.10	0.54 (0.38, 0.77)	<0.001
	Period itional Predefined Ar December 28, 2012 - September 30, 2015 December 28, 2012 - December 31, 2016 S (Site-adjusted only) December 28, 2012 - September 30, 2015 December 28, 2012 - December 31, 2016 December 31, 2016	Period New Users itional Predefined Analysis; Calipe 33,044 December 28, 2012 - 33,044 September 30, 2015 33,044 December 28, 2012 - 55,145 December 28, 2012 - 55,145 December 31, 2016 55,145 September 31, 2016 55,145 September 31, 2016 137,479 September 30, 2015 137,479 Bondard Predefined Analysis; Caliper= 37,113 December 28, 2012 - 37,113	Monitoring Period Number of New Users Years at Risk itional Predefined Analysis; Caliper= 0.05 33,044 14,682.90 December 28, 2012 - September 30, 2015 33,044 18,515.58 September 28, 2012 - December 28, 2012 - December 31, 2016 55,145 34,472.05 September 31, 2016 55,145 34,119.84 S 55,145 16,731.39 December 28, 2012 - December 31, 2016 137,479 75,244.36 S 55,113 116,436.01 S 7	Monitoring Period Number of New Users Person- years at Risk at Risk Person- Days at Risk itional Predefined Analysis; Caliper= 0.05 33,044 14,682.90 162.30 December 28, 2012 - September 30, 2015 33,044 18,515.58 204.66 December 28, 2012 - September 31, 2016 55,145 34,472.05 228.32 December 28, 2012 - December 31, 2016 55,145 34,119.84 225.99 S S S S S Image: S S S S S S S S S S S S S S S S S December 28, 2012 - September 30, 2015 137,479 75,244.36 199.91 December 28, 2012 - December 31, 2016 177,554 116,436.01 239.52 S S S S S S December 31, 2016 177,554 116,436.01 239.52 S S S S S December 31, 2016 37,113 S <td>Monitoring Period Number of New Users Person- at Risk at Risk Person- at Risk at Risk Person- at Risk</td> <td>Person- Period Person- New Users Person- at Risk Person- at Risk Person- at Risk Number of at Risk Number of at Risk Number of at Risk Itional Predefined Analysis; Caliper= 0.05 33,044 14,682.90 162.30 0.44 42 December 28, 2012 - September 30, 2015 33,044 18,515.58 204.66 0.56 98 December 28, 2012 - December 28, 2012 - December 31, 2016 55,145 34,472.05 228.32 0.63 96 September 30, 2015 33,044 18,515.58 204.66 0.56 98 December 28, 2012 - December 31, 2016 55,145 34,119.84 225.99 0.62 208 September 30, 2015 137,479 75,244.36 199.91 0.55 860 December 28, 2012 - September 30, 2015 137,479 75,244.36 199.91 0.55 250 December 28, 2012 - December 31, 2016 177,554 116,436.01 239.52 0.66 1,360 Onal Predefined Analysis; Caliper= US 37,113 8,988.45 88.46 0.24 49</td> <td>Average Person- Period Average Number of New Users Average at Risk at Risk Average Person- at Risk Average Person- at Risk Rate per Person- Person- at Risk Monitoring Period Number of New Users Years at Risk Number of at Risk Number of Person- at Risk Number of Person- Years itional Predefined Analysis; Caliper= 0.05 33,044 14,682.90 162.30 0.44 42 2.86 December 28, 2012 - September 30, 2015 33,044 18,515.58 204.66 0.56 98 5.29 December 28, 2012 - December 31, 2016 55,145 34,472.05 228.32 0.63 96 2.78 Sector 55,145 34,119.84 225.99 0.62 208 6.10 Sector 55,145 16,731.39 160.22 0.44 88 5.26 December 28, 2012 - September 30, 2015 137,479 75,244.36 199.91 0.55 860 11.43 Bochember 31, 2016 177,554 116,436.01 239.52 0.66 1,360 11.68 Obecember 28, 2012 - December 31, 2016 177,554 <</td> <td>Average Monitoring Period Number of New Users Person- ta Risk at Risk Average Person- bays at Risk Average Person- bays at Risk Number of Person- ta Risk Rate per per toper Person- ta Risk Rate Person- per toper Person- Person- Person- Years Rate Difference per 1,000 Rate Difference per 1,000 Bays 44,852.90 162.30 0.44 42 2.86 December 28, 2012 - September 30, 2015 33,044 18,515.58 204.66 0.56 98 5.29 December 28, 2012 - December 31, 2016 55,145 34,472.05 228.32 0.63 96 2.78 December 31, 2016 55,145 34,119.84 225.99 0.62 208 6.10 -3.31 S </td> <td>Monitoring Period Number of New Users Person- at Risk at Risk Average Person- at Risk at Risk Number of Person- Serents Rate person- Person- Person- Person- Person- Person- Person- Person- Person- Serents Rate person- Person-</td> <td>Average Period Number of New Users Person- at Risk at Risk at Risk Number of Person- bays Rate Person- at Risk Rate period Risk per Difference per 1,000 Risk per New Risk per Difference Number of Difference Risk per Difference Number of Difference Risk per Difference Number of Difference Risk per Difference Number of Difference Risk per Difference Risk</td> <td>Average Monitoring Period Average New Users Average Person- 33,044 Average Person- bays Average Person- bays Rate Person- bays Rate Person- Person- Person- Person- Person- Person- Person- Person- Person- Person- Person- Person- Person- Person- Person- Person-Year Rate Difference per 1,000 Difference in Risk per 1,000 Hazard Ratio (95% Confidence New Users 11000 33,044 14,682.90 162.30 0.44 42 2.86 1.27 33,044 14,682.90 162.30 0.44 42 2.86 1.27 December 28,2012- September 30,2015 33,044 18,515.58 204.66 0.56 98 5.29 -2.43 2.97 -1.69 0.53 (0.37, 0.76) December 28,2012- December 31,2016 34,472.05 228.32 0.63 96 2.78 1.74 -2.03 0.46 (0.36, 0.59) Status 38,143 16,731.39 160.22 0.44 88 5.26 2.31 -3.31 3.77 -2.03 0.45 (0.36, 0.57) Status 38,143 16,731.39 160.22 0.45 860 11.43 -6.17 6.26</td>	Monitoring Period Number of New Users Person- at Risk at Risk Person- at Risk at Risk Person- at Risk	Person- Period Person- New Users Person- at Risk Person- at Risk Person- at Risk Number of at Risk Number of at Risk Number of at Risk Itional Predefined Analysis; Caliper= 0.05 33,044 14,682.90 162.30 0.44 42 December 28, 2012 - September 30, 2015 33,044 18,515.58 204.66 0.56 98 December 28, 2012 - December 28, 2012 - December 31, 2016 55,145 34,472.05 228.32 0.63 96 September 30, 2015 33,044 18,515.58 204.66 0.56 98 December 28, 2012 - December 31, 2016 55,145 34,119.84 225.99 0.62 208 September 30, 2015 137,479 75,244.36 199.91 0.55 860 December 28, 2012 - September 30, 2015 137,479 75,244.36 199.91 0.55 250 December 28, 2012 - December 31, 2016 177,554 116,436.01 239.52 0.66 1,360 Onal Predefined Analysis; Caliper= US 37,113 8,988.45 88.46 0.24 49	Average Person- Period Average Number of New Users Average at Risk at Risk Average Person- at Risk Average Person- at Risk Rate per Person- Person- at Risk Monitoring Period Number of New Users Years at Risk Number of at Risk Number of Person- at Risk Number of Person- Years itional Predefined Analysis; Caliper= 0.05 33,044 14,682.90 162.30 0.44 42 2.86 December 28, 2012 - September 30, 2015 33,044 18,515.58 204.66 0.56 98 5.29 December 28, 2012 - December 31, 2016 55,145 34,472.05 228.32 0.63 96 2.78 Sector 55,145 34,119.84 225.99 0.62 208 6.10 Sector 55,145 16,731.39 160.22 0.44 88 5.26 December 28, 2012 - September 30, 2015 137,479 75,244.36 199.91 0.55 860 11.43 Bochember 31, 2016 177,554 116,436.01 239.52 0.66 1,360 11.68 Obecember 28, 2012 - December 31, 2016 177,554 <	Average Monitoring Period Number of New Users Person- ta Risk at Risk Average Person- bays at Risk Average Person- bays at Risk Number of Person- ta Risk Rate per per toper Person- ta Risk Rate Person- per toper Person- Person- Person- Years Rate Difference per 1,000 Rate Difference per 1,000 Bays 44,852.90 162.30 0.44 42 2.86 December 28, 2012 - September 30, 2015 33,044 18,515.58 204.66 0.56 98 5.29 December 28, 2012 - December 31, 2016 55,145 34,472.05 228.32 0.63 96 2.78 December 31, 2016 55,145 34,119.84 225.99 0.62 208 6.10 -3.31 S	Monitoring Period Number of New Users Person- at Risk at Risk Average Person- at Risk at Risk Number of Person- Serents Rate person- Person- Person- Person- Person- Person- Person- Person- Person- Serents Rate person- Person-	Average Period Number of New Users Person- at Risk at Risk at Risk Number of Person- bays Rate Person- at Risk Rate period Risk per Difference per 1,000 Risk per New Risk per Difference Number of Difference Risk per Difference Number of Difference Risk per Difference Number of Difference Risk per Difference Number of Difference Risk per Difference Risk	Average Monitoring Period Average New Users Average Person- 33,044 Average Person- bays Average Person- bays Rate Person- bays Rate Person- Person- Person- Person- Person- Person- Person- Person- Person- Person- Person- Person- Person- Person- Person- Person-Year Rate Difference per 1,000 Difference in Risk per 1,000 Hazard Ratio (95% Confidence New Users 11000 33,044 14,682.90 162.30 0.44 42 2.86 1.27 33,044 14,682.90 162.30 0.44 42 2.86 1.27 December 28,2012- September 30,2015 33,044 18,515.58 204.66 0.56 98 5.29 -2.43 2.97 -1.69 0.53 (0.37, 0.76) December 28,2012- December 31,2016 34,472.05 228.32 0.63 96 2.78 1.74 -2.03 0.46 (0.36, 0.59) Status 38,143 16,731.39 160.22 0.44 88 5.26 2.31 -3.31 3.77 -2.03 0.45 (0.36, 0.57) Status 38,143 16,731.39 160.22 0.45 860 11.43 -6.17 6.26



Medical Product	Monitoring Period	Number of New Users	Person- Years at Risk	Average Person- Days at Risk	Average Person- Years at Risk	Number of Events	Incidence Rate per 1,000 Person- Years	Incidence Rate Difference per 1,000 Person-Years	Risk per 1,000 New Users	Difference in Risk per 1,000 New Users	Hazard Ratio (95% Confidence Interval)	Wald P-Value
Apixaban, 14-day		68,152	19,373.32	103.83	0.28	110	5.68		1.61			
episode gap Warfarin, 14-day episode gap	December 28, 2012 - December 31, 2016	68,152	19,373.32	103.83	0.28	216	11.15	-5.47	3.17	-1.56	0.51 (0.40, 0.64)	<0.001
1:1 Matched Uncon	ditional Predefined Ar	nalysis; Calipe	r= 0.05									
Apixaban, 14-day		37,113	16,270.81	160.13	0.44	88	5.41		2.37			
episode gap Warfarin, 14-day	December 28, 2012 - September 30, 2015	37,113	20,936.01	206.04	0.56	223	10.65	-5.24	6.01	-3.64	0.52 (0.40, 0.66)	<0.001
episode gap Apixaban, 14-day	December 28, 2012	68,152	39,549.24	211.96	0.58	228	5.76		3.35			
episode gap Warfarin, 14-day episode gap	December 28, 2012 - December 31, 2016	68,152	40,213.23	215.52	0.59	450	11.19	-5.43	6.60	-3.26	0.51 (0.44, 0.60)	<0.001

*****Data are not presented in these cells due to a small sample size or to assure a small cell cannot be recalculated through the cells presented.



Medical Product	Monitoring Period	Number of New Users	Person- Years at Risk	Average Person- Days at Risk	Average Person- Years at Risk	Number of Events	Incidence Rate per 1,000 Person- Years	Incidence Rate Difference per 1,000 Person-Years	Risk per 1,000 New Users	Difference in Risk per 1,000 New Users	Hazard Ratio (95% Confidence Interval)	Wald P-Value
	s (Site-adjusted only)	70.070	24 420 00	150.10	0.44	244	7.09		2.00			
Apixaban, 14-day episode gap Warfarin, 14-day episode gap	December 28, 2012 - September 30, 2015	78,978 227,934	34,420.89 123,690.24	159.19 198.21	0.44 0.54	244 1,580	12.77	-5.69	3.09 6.93	-3.84	0.52 (0.46, 0.60)	<0.001
Apixaban, 14-day		167,941	93,052.08	202.38	0.55	634	6.81		3.78			
episode gap Warfarin, 14-day episode gap	December 28, 2012 - December 31, 2016	295,958	193,040.56	238.24	0.65	2,304	11.94	-5.12	7.78	-4.01	0.55 (0.50, 0.60)	<0.001
_	tional Predefined Anal	ysis; Caliper=	0.05									
Apixaban, 14-day		77,373	18,525.87	87.45	0.24	155	8.37		2.00			
episode gap Warfarin, 14-day episode gap	December 28, 2012 - September 30, 2015	77,373	18,525.87	87.45	0.24	262	14.14	-5.78	3.39	-1.38	0.59 (0.49, 0.72)	<0.001
Apixaban, 14-day		135,458	38,869.83	104.81	0.29	333	8.57		2.46			
episode gap Warfarin, 14-day episode gap	December 28, 2012 - December 31, 2016	135,458	38,869.83	104.81	0.29	502	12.91	-4.35	3.71	-1.25	0.66 (0.58, 0.76)	<0.001
1:1 Matched Uncon	ditional Predefined Ar	nalysis; Calipe	er= 0.05									
Apixaban, 14-day episode gap Warfarin, 14-day	December 28, 2012 - September 30, 2015	77,373 77,373	33,728.57 43,041.17	159.22 203.18	0.44 0.56	242 461	7.17 10.71	-3.54	3.13 5.96	-2.83	0.63 (0.54, 0.74)	<0.001
episode gap Apixaban, 14-day	- · ·	135,458	80,406.58	216.81	0.59	554	6.89		4.09			
episode gap Warfarin, 14-day episode gap	December 28, 2012 - December 31, 2016	135,458	80,793.72	217.85	0.60	835	10.33	-3.44	6.16	-2.07	0.67 (0.60, 0.74)	<0.001



Medical Product	Monitoring Period	Number of New Users	Person- Years at Risk	Average Person- Days at Risk	Average Person- Years at Risk	Number of Events	Incidence Rate per 1,000 Person- Years	Incidence Rate Difference per 1,000 Person-Years	Risk per 1,000 New Users	Difference in Risk per 1,000 New Users	Hazard Ratio (95% Confidence Interval)	Wald P-Value
Age Group: 21-64 ye	ears											
Unmatched Analysi	is (Site-adjusted only)											
Apixaban, 14-day		* * * * *	****	****	****	****	6.81		2.43			
episode gap	December 28, 2012 -							-1.02		-1.41	0.76 (0.39, 1.49)	0.427
Warfarin, 14-day	September 30, 2015	14,303	7,019.70	179.26	0.49	55	7.84	-1.02	3.85	-1.41	0.70 (0.55, 1.45)	0.427
episode gap												
Apixaban, 14-day		9,302	4,163.37	163.48	0.45	30	7.21		3.23			
episode gap	December 28, 2012 -							-0.91		-1.49	0.81 (0.53, 1.23)	0.315
Warfarin, 14-day	December 31, 2016	18,438	10,721.59	212.39	0.58	87	8.11	-0.91	4.72	-1.49	0.81 (0.35, 1.25)	0.515
episode gap												
1:1 Matched Condit	tional Predefined Anal	ysis; Caliper=	0.05									
Apixaban, 14-day		* * * * *	****	****	****	****	8.85		1.78			
episode gap	December 28, 2012 -							2.53		0.51	1.40 (0.44, 4.41)	0.566
Warfarin, 14-day	September 30, 2015	* * * * *	****	****	****	****	6.32	2.55	1.27	0.51	1.40 (0.44, 4.41)	0.500
episode gap												
Apixaban, 14-day		6,805	1,627.91	87.38	0.24	16	9.83		2.35			
episode gap	December 28, 2012 -							1.84		0.44	1.23 (0.59, 2.56)	0.578
Warfarin, 14-day	December 31, 2016	6,805	1,627.91	87.38	0.24	13	7.99	1.04	1.91	0.44	1.25 (0.55, 2.50)	0.378
episode gap												
1:1 Matched Uncon	nditional Predefined Ar	nalysis; Calipe	r= 0.05									
Apixaban, 14-day		****	****	****	****	****	6.44		2.29			
episode gap	December 28, 2012 -							1.46		-0.25	1.10 (0.45, 2.73)	0.831
Warfarin, 14-day	September 30, 2015	****	****	****	****	****	4.97	1.40	2.54	-0.25	1.10 (0.45, 2.75)	0.031
episode gap												



Medical Product	Monitoring Period	Number of New Users	Person- Years at Risk	Average Person- Days at Risk	Average Person- Years at Risk	Number of Events	Incidence Rate per 1,000 Person- Years	Incidence Rate Difference per 1,000 Person-Years	Risk per 1,000 New Users	Difference in Risk per 1,000 New Users	Hazard Ratio (95% Confidence Interval)	Wald P-Value
Apixaban, 14-day		6,805	3,290.57	176.62	0.48	26	7.90		3.82			
episode gap Warfarin, 14-day episode gap	December 28, 2012 - December 31, 2016	6,805	3,651.94	196.01	0.54	28	7.67	0.23	4.11	-0.29	0.97 (0.57, 1.66)	0.92
Age Group: 65-74 ye	ears											
Unmatched Analysi	s (Site-adjusted only)											
Apixaban, 14-day		****	****	****	****	****	5.23		2.31			
episode gap Warfarin, 14-day episode gap	December 28, 2012 - September 30, 2015	76,152	41,619.45	199.62	0.55	381	9.15	-3.92	5.00	-2.69	0.54 (0.42, 0.68)	<0.001
Apixaban, 14-day		78,490	44,511.70	207.13	0.57	227	5.10		2.89			
episode gap Warfarin, 14-day episode gap	December 28, 2012 - December 31, 2016	99,966	66,240.37	242.03	0.66	535	8.08	-2.98	5.35	-2.46	0.60 (0.51, 0.70)	<0.001
1:1 Matched Condit	ional Predefined Anal	ysis; Caliper=										
Apixaban, 14-day episode gap	December 28, 2012 -	33,044	8,002.26	88.45	0.24	60	7.50	-3.37	1.82	-0.82	0.69 (0.50, 0.96)	0.027
Warfarin, 14-day episode gap	September 30, 2015	33,044	8,002.26	88.45	0.24	87	10.87		2.63			
Apixaban, 14-day episode gap	December 28, 2012 -	55,145	16,478.00	109.14	0.30	113	6.86	-2.18	2.05	-0.65	0.76 (0.59, 0.97)	0.027
Warfarin, 14-day episode gap	December 31, 2016	55,145	16,478.00	109.14	0.30	149	9.04	-2.10	2.70	-0.05	0.70 (0.35, 0.37)	0.027



Medical Product	Monitoring Period	Number of New Users	Person- Years at Risk	Average Person- Days at Risk	Average Person- Years at Risk	Number of Events	Incidence Rate per 1,000 Person- Years	Incidence Rate Difference per 1,000 Person-Years	Risk per 1,000 New Users	Difference in Risk per 1,000 New Users	Hazard Ratio (95% Confidence Interval)	Wald P-Value
1:1 Matched Uncon	ditional Predefined Ar											
Apixaban, 14-day		33,044	14,659.16	162.03	0.44	82	5.59		2.48			
episode gap	December 28, 2012 -							-2.42		-2.00	0.66 (0.50, 0.86)	0.002
Warfarin, 14-day	September 30, 2015	33,044	18,465.48	204.11	0.56	148	8.01	2.12	4.48	2.00	0.00 (0.00) 0.00)	0.002
episode gap												
Apixaban, 14-day		55,145	34,404.74	227.88	0.62	170	4.94		3.08			
episode gap	December 28, 2012 -							-2.02		-1.21	0.71 (0.59, 0.87)	<0.001
Warfarin, 14-day	December 31, 2016	55,145	34,049.89	225.53	0.62	237	6.96		4.30		0.72 (0.00) 0.07	0.001
episode gap												
Age Group: 75+ yea												
Unmatched Analysis	s (Site-adjusted only)											
Apixaban, 14-day		38,143	16,712.51	160.04	0.44	149	8.92		3.91			
episode gap	December 28, 2012 -							-6.33		-4.41	0.55 (0.47, 0.66)	<0.001
Warfarin, 14-day	September 30, 2015	137,479	75,051.09	199.39	0.55	1,144	15.24		8.32			
episode gap												
Apixaban, 14-day		80,149	44,377.01	202.23	0.55	377	8.50		4.70			
episode gap	December 28, 2012 -							-5.99		-4.77	0.57 (0.51, 0.63)	<0.001
Warfarin, 14-day	December 31, 2016	177,554	116,078.61	238.79	0.65	1,682	14.49		9.47			
episode gap	isual Dradafinad Anal	unia. Caliman-	0.05									
	tional Predefined Anal			00.24	0.24	92	10.26		2.48			
Apixaban, 14-day episode gap	December 28, 2012 -	37,113	8,966.06	88.24	0.24	92	10.26		2.40			
Warfarin, 14-day episode gap	September 30, 2012	37,113	8,966.06	88.24	0.24	169	18.85	-8.59	4.55	-2.07	0.54 (0.42, 0.70)	<0.001



Medical Product	Monitoring Period	Number of New Users	Person- Years at Risk	Average Person- Days at Risk	Average Person- Years at Risk	Number of Events	Incidence Rate per 1,000 Person- Years	Incidence Rate Difference per 1,000 Person-Years	Risk per 1,000 New Users	Difference in Risk per 1,000 New Users	Hazard Ratio (95% Confidence Interval)	Wald P-Value
Apixaban, 14-day		68,152	19,311.70	103.50	0.28	201	10.41		2.95			
episode gap Warfarin, 14-day episode gap	December 28, 2012 - December 31, 2016	68,152	19,311.70	103.50	0.28	332	17.19	-6.78	4.87	-1.92	0.61 (0.51, 0.72)	<0.001
1:1 Matched Uncon	ditional Predefined Ar	nalysis; Calipe	r= 0.05									
Apixaban, 14-day		37,113	16,253.12	159.96	0.44	146	8.98		3.93			
episode gap Warfarin, 14-day episode gap	December 28, 2012 - September 30, 2015	37,113	20,893.34	205.62	0.56	289	13.83	-4.85	7.79	-3.85	0.62 (0.51, 0.76)	<0.001
Apixaban, 14-day		68,152	39,481.39	211.59	0.58	337	8.54		4.94			
episode gap Warfarin, 14-day episode gap	December 28, 2012 - December 31, 2016	68,152	40,106.42	214.94	0.59	543	13.54	-5.00	7.97	-3.02	0.63 (0.55, 0.72)	<0.001

*****Data are not presented in these cells due to a small sample size or to assure a small cell cannot be recalculated through the cells presented.



Figure 1a. Histogram Depicting Propensity Score Distributions of Apixaban and Warfarin Users (Unmatched Cohort) in the Sentinel Distributed Database (SDD) between December 28, 2012 and September 30, 2015

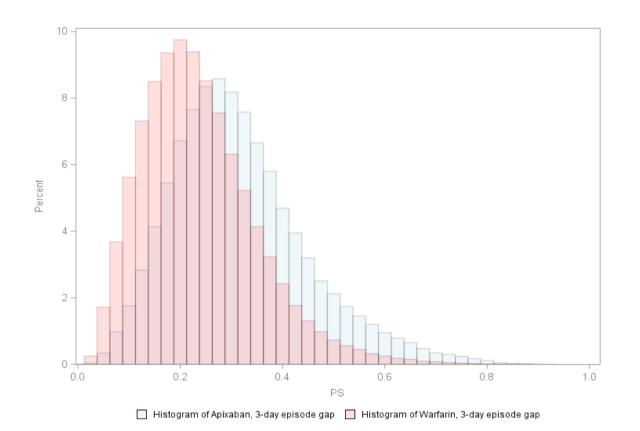
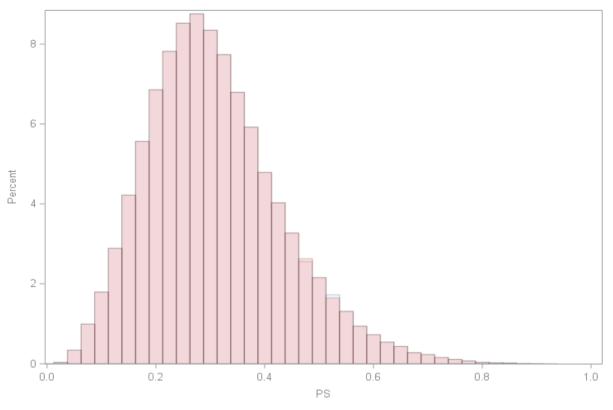




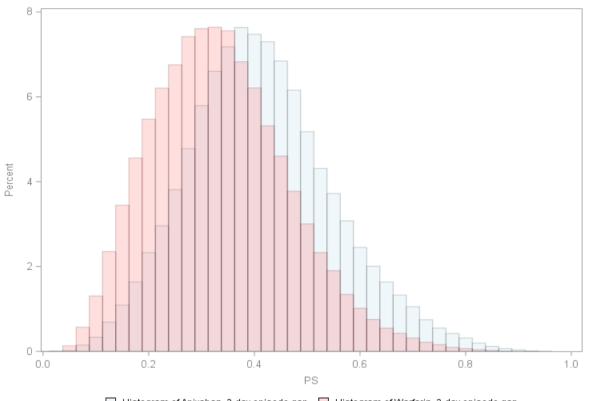
Figure 1b. Histogram Depicting Propensity Score Distributions of Apixaban and Warfarin Users (Matched Cohort, Matched Caliper = 0.05) in the Sentinel Distributed Database (SDD) between December 28, 2012 and September 30, 2015



🔲 Histogram of Apixaban, 3-day episode gap 📒 Histogram of Warfarin, 3-day episode gap



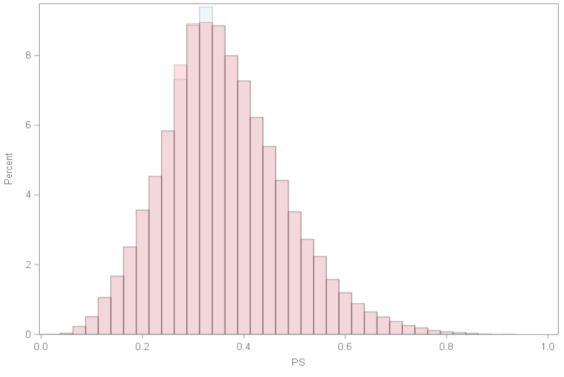
Figure 2a. Histogram Depicting Propensity Score Distributions of Apixaban and Warfarin Users (Unmatched Cohort) in the Sentinel Distributed Database (SDD) between December 28, 2012 and December 31, 2016



🔲 Histogram of Apixaban, 3-day episode gap 📃 Histogram of Warfarin, 3-day episode gap



Figure 2b. Histogram Depicting Propensity Score Distributions of Apixaban and Warfarin Users (Matched Cohort, Matched Caliper = 0.05) in the Sentinel Distributed Database (SDD) between December 28, 2012 and December 31, 2016



🔲 Histogram of Apixaban, 3-day episode gap 📃 Histogram of Warfarin, 3-day episode gap



Appendix A. Dates of Available Data for Each Data Partner (DP) as of Request Distribution Date (January 22, 2019)

DPID	DP Start Date ¹	DP End Date ¹
DP08	12/28/2012	12/31/2016

¹The start and end dates are based on the minimum and maximum dates within each DP. The month with the maximum date must have at least 80% of the number of records in the previous month.



Appendix B. List of Generic and Brand Names of Medical Products Used to Define Exposures in this Request

Generic Name	Brand Name
Apixaban	Eliquis
Warfarin sodium	Warfarin
Warfarin sodium	Jantoven
Warfarin sodium	Coumadin



Appendix C. List of International Classification of Diseases, Ninth and Tenth Revisions, Clinical Modification (ICD-9-CM and ICD-
10-CM) Diagnosis Codes Used to Define Outcomes in this Request

Code	Description	Code Type
	Ischemic Stroke	
433.01	Occlusion and stenosis of basilar artery with cerebral infarction	ICD-9-CM
433.11	Occlusion and stenosis of carotid artery with cerebral infarction	ICD-9-CM
433.21	Occlusion and stenosis of vertebral artery with cerebral infarction	ICD-9-CM
433.31	Occlusion and stenosis of multiple and bilateral precerebral arteries with cerebral infarction	ICD-9-CM
433.81	Occlusion and stenosis of other specified precerebral artery with cerebral infarction	ICD-9-CM
433.91	Occlusion and stenosis of unspecified precerebral artery with cerebral infarction	ICD-9-CM
434.01	Cerebral thrombosis with cerebral infarction	ICD-9-CM
434.11	Cerebral embolism with cerebral infarction	ICD-9-CM
434.91	Unspecified cerebral artery occlusion with cerebral infarction	ICD-9-CM
436	Acute, but ill-defined, cerebrovascular disease	ICD-9-CM
163.22	Cerebral infarction due to unspecified occlusion or stenosis of basilar arteries	ICD-10-CM
163.139	Cerebral infarction due to embolism of unspecified carotid artery	ICD-10-CM
163.239	Cerebral infarction due to unspecified occlusion or stenosis of unspecified carotid arteries	ICD-10-CM
163.019	Cerebral infarction due to thrombosis of unspecified vertebral artery	ICD-10-CM
163.119	Cerebral infarction due to embolism of unspecified vertebral artery	ICD-10-CM
163.219	Cerebral infarction due to unspecified occlusion or stenosis of unspecified vertebral arteries	ICD-10-CM
163.59	Cerebral infarction due to unspecified occlusion or stenosis of other cerebral artery	ICD-10-CM
163.20	Cerebral infarction due to unspecified occlusion or stenosis of unspecified precerebral arteries	ICD-10-CM
163.30	Cerebral infarction due to thrombosis of unspecified cerebral artery	ICD-10-CM
163.40	Cerebral infarction due to embolism of unspecified cerebral artery	ICD-10-CM
163.50	Cerebral infarction due to unspecified occlusion or stenosis of unspecified cerebral artery	ICD-10-CM
167.89	Other cerebrovascular disease	ICD-10-CM
163.00	Cerebral infarction due to thrombosis of unspecified precerebral artery	ICD-10-CM
163.011	Cerebral infarction due to thrombosis of right vertebral artery	ICD-10-CM
163.012	Cerebral infarction due to thrombosis of left vertebral artery	ICD-10-CM
163.013	Cerebral infarction due to thrombosis of bilateral vertebral arteries	ICD-10-CM
163.02	Cerebral infarction due to thrombosis of basilar artery	ICD-10-CM
163.031	Cerebral infarction due to thrombosis of right carotid artery	ICD-10-CM
163.032	Cerebral infarction due to thrombosis of left carotid artery	ICD-10-CM
163.033	Cerebral infarction due to thrombosis of bilateral carotid arteries	ICD-10-CM
163.039	Cerebral infarction due to thrombosis of unspecified carotid artery	ICD-10-CM
163.09	Cerebral infarction due to thrombosis of other precerebral artery	ICD-10-CM
163.10	Cerebral infarction due to embolism of unspecified precerebral artery	ICD-10-CM
163.111	Cerebral infarction due to embolism of right vertebral artery	ICD-10-CM
163.112	Cerebral infarction due to embolism of left vertebral artery	ICD-10-CM
163.113	Cerebral infarction due to embolism of bilateral vertebral arteries	ICD-10-CM
163.12	Cerebral infarction due to embolism of basilar artery	ICD-10-CM
163.131	Cerebral infarction due to embolism of right carotid artery	ICD-10-CM
163.132	Cerebral infarction due to embolism of left carotid artery	ICD-10-CM
163.133	Cerebral infarction due to embolism of bilateral carotid arteries	ICD-10-CM
163.19	Cerebral infarction due to embolism of other precerebral artery	ICD-10-CM
163.211	Cerebral infarction due to unspecified occlusion or stenosis of right vertebral arteries	ICD-10-CM
163.212	Cerebral infarction due to unspecified occlusion or stenosis of left vertebral arteries	ICD-10-CM
163.213	Cerebral infarction due to unspecified occlusion or stenosis of bilateral vertebral arteries	ICD-10-CM
163.231	Cerebral infarction due to unspecified occlusion or stenosis of right carotid arteries	ICD-10-CM
163.232	Cerebral infarction due to unspecified occlusion or stenosis of left carotid arteries	ICD-10-CM
163.233	Cerebral infarction due to unspecified occlusion or stenosis of bilateral carotid arteries	ICD-10-CM
163.29	Cerebral infarction due to unspecified occlusion or stenosis of other precerebral arteries	ICD-10-CM



Code	Description	Code Type
163.311	Cerebral infarction due to thrombosis of right middle cerebral artery	ICD-10-CM
163.312	Cerebral infarction due to thrombosis of left middle cerebral artery	ICD-10-CM
163.313	Cerebral infarction due to thrombosis of bilateral middle cerebral arteries	ICD-10-CM
163.319	Cerebral infarction due to thrombosis of unspecified middle cerebral artery	ICD-10-CM
163.321	Cerebral infarction due to thrombosis of right anterior cerebral artery	ICD-10-CM
163.322	Cerebral infarction due to thrombosis of left anterior cerebral artery	ICD-10-CM
163.323	Cerebral infarction due to thrombosis of bilateral anterior arteries	ICD-10-CM
163.329	Cerebral infarction due to thrombosis of unspecified anterior cerebral artery	ICD-10-CM
163.331	Cerebral infarction due to thrombosis of right posterior cerebral artery	ICD-10-CM
163.332	Cerebral infarction due to thrombosis of left posterior cerebral artery	ICD-10-CM
163.333	Cerebral infarction to thrombosis of bilateral posterior arteries	ICD-10-CM
163.339	Cerebral infarction due to thrombosis of unspecified posterior cerebral artery	ICD-10-CM
163.341	Cerebral infarction due to thrombosis of right cerebellar artery	ICD-10-CM
163.342	Cerebral infarction due to thrombosis of left cerebellar artery	ICD-10-CM
163.343	Cerebral infarction to thrombosis of bilateral cerebellar arteries	ICD-10-CM
163.349	Cerebral infarction due to thrombosis of unspecified cerebellar artery	ICD-10-CM
163.39	Cerebral infarction due to thrombosis of other cerebral artery	ICD-10-CM
163.411	Cerebral infarction due to embolism of right middle cerebral artery	ICD-10-CM
163.412	Cerebral infarction due to embolism of left middle cerebral artery	ICD-10-CM
163.413	Cerebral infarction due to embolism of bilateral middle cerebral arteries	ICD-10-CM
163.419	Cerebral infarction due to embolism of unspecified middle cerebral artery	ICD-10-CM
163.421	Cerebral infarction due to embolism of right anterior cerebral artery	ICD-10-CM
163.422	Cerebral infarction due to embolism of left anterior cerebral artery	ICD-10-CM
163.423	Cerebral infarction due to embolism of bilateral anterior cerebral arteries	ICD-10-CM
163.429	Cerebral infarction due to embolism of unspecified anterior cerebral artery	ICD-10-CM
163.431	Cerebral infarction due to embolism of right posterior cerebral artery	ICD-10-CM
163.432	Cerebral infarction due to embolism of left posterior cerebral artery	ICD-10-CM
163.433	Cerebral infarction due to embolism of bilateral posterior cerebral arteries	ICD-10-CM
163.439	Cerebral infarction due to embolism of unspecified posterior cerebral artery	ICD-10-CM
163.441	Cerebral infarction due to embolism of right cerebellar artery	ICD-10-CM
163.442	Cerebral infarction due to embolism of left cerebellar artery	ICD-10-CM
163.443	Cerebral infarction due to embolism of bilateral cerebellar arteries	ICD-10-CM
163.449	Cerebral infarction due to embolism of unspecified cerebellar artery	ICD-10-CM
163.49	Cerebral infarction due to embolism of other cerebral artery	ICD-10-CM
163.511	Cerebral infarction due to unspecified occlusion or stenosis of right middle cerebral artery	ICD-10-CM
163.512	Cerebral infarction due to unspecified occlusion or stenosis of left middle cerebral artery	ICD-10-CM
163.513	Cerebral infarction due to unspecified occlusion or stenosis of bilateral middle arteries	ICD-10-CM
163.519	Cerebral infarction due to unspecified occlusion or stenosis of unspecified middle cerebral artery	ICD-10-CM
163.521	Cerebral infarction due to unspecified occlusion or stenosis of right anterior cerebral artery	ICD-10-CM
163.522	Cerebral infarction due to unspecified occlusion or stenosis of left anterior cerebral artery	ICD-10-CM
163.523	Cerebral infarction due to unspecified occlusion or stenosis of bilateral anterior arteries	ICD-10-CM
163.529	Cerebral infarction due to unspecified occlusion or stenosis of unspecified anterior cerebral artery	ICD-10-CM
163.531	Cerebral infarction due to unspecified occlusion or stenosis of right posterior cerebral artery	ICD-10-CM
163.532	Cerebral infarction due to unspecified occlusion or stenosis of left posterior cerebral artery	ICD-10-CM
163.533	Cerebral infarction due to unspecified occlusion or stenosis of bilateral posterior arteries	ICD-10-CM
163.539	Cerebral infarction due to unspecified occlusion or stenosis of unspecified posterior cerebral artery	ICD-10-CM
163.541	Cerebral infarction due to unspecified occlusion or stenosis of right cerebellar artery	ICD-10-CM



Code	Description	Code Type
63.542	Cerebral infarction due to unspecified occlusion or stenosis of left cerebellar artery	ICD-10-CM
63.543	Cerebral infarction due to unspecified occlusion or stenosis of bilateral cerebellar arteries	ICD-10-CM
63.549	Cerebral infarction due to unspecified occlusion or stenosis of unspecified cerebellar artery	ICD-10-CM
63.6	Cerebral infarction due to cerebral venous thrombosis, nonpyogenic	ICD-10-CM
63.8	Other cerebral infarction	ICD-10-CM
63.9	Cerebral infarction, unspecified	ICD-10-CM
	Intracranial Hemorrhage	
130	Subarachnoid hemorrhage	ICD-9-CM
131	Intracerebral hemorrhage	ICD-9-CM
132	Other and unspecified intracranial hemorrhage	ICD-9-CM
132.0	Nontraumatic extradural hemorrhage	ICD-9-CM
32.1	Subdural hemorrhage	ICD-9-CM
32.9	Unspecified intracranial hemorrhage	ICD-9-CM
352.0	Subarachnoid hemorrhage following injury without mention of open intracranial wound	ICD-9-CM
352.00	Subarachnoid hemorrhage following injury, without mention of open intracranial wound, unspecified state of consciousness	ICD-9-CM
352.01	Subarachnoid hemorrhage following injury, without mention of open intracranial wound, no loss of consciousness	ICD-9-CM
352.02	Subarachnoid hemorrhage following injury, without mention of open intracranial wound, brief (less than 1 hour) loss of consciousness	ICD-9-CM
352.03	Subarachnoid hemorrhage following injury, without mention of open intracranial wound, moderate (1-24 hours) loss of consciousness	ICD-9-CM
352.04	Subarachnoid hemorrhage following injury, without mention of open intracranial wound, prolonged (more than 24 hours) loss of consciousness and return to pre-existing conscious level	ICD-9-CM
352.05	Subarachnoid hemorrhage following injury, without mention of open intracranial wound, prolonged (more than 24 hours) loss of consciousness, without return to pre-existing conscious level	ICD-9-CM
352.06	Subarachnoid hemorrhage following injury, without mention of open intracranial wound, loss of consciousness of unspecified duration	ICD-9-CM
352.09	Subarachnoid hemorrhage following injury, without mention of open intracranial wound, unspecified concussion	ICD-9-CM
352.2	Subdural hemorrhage following injury without mention of open intracranial wound	ICD-9-CM
352.2 352.20	Subdural hemorrhage following injury, without mention of open intracranial wound, unspecified state of	ICD-9-CM
352.20	consciousness Subdural hemorrhage following injury, without mention of open intracranial wound, unspecified state of Subdural hemorrhage following injury, without mention of open intracranial wound, no loss of	ICD-9-CM
	consciousness	
352.22	Subdural hemorrhage following injury, without mention of open intracranial wound, brief (less than one hour) loss of consciousness	ICD-9-CM
352.23	Subdural hemorrhage following injury, without mention of open intracranial wound, moderate (1-24 hours) loss of consciousness	ICD-9-CM
352.24	Subdural hemorrhage following injury, without mention of open intracranial wound, prolonged (more than 24 hours) loss of consciousness and return to pre-existing conscious level	ICD-9-CM
352.25	Subdural hemorrhage following injury, without mention of open intracranial wound, prolonged (more than 24 hours) loss of consciousness, without return to pre-existing conscious level	ICD-9-CM
352.26	Subdural hemorrhage following injury, without mention of open intracranial wound, loss of consciousness of unspecified duration	ICD-9-CM
352.29	Subdural hemorrhage following injury, without mention of open intracranial wound, unspecified	ICD-9-CM
352.4	concussion Extradural hemorrhage following injury without mention of open intracranial wound	ICD-9-CM



Code	Description	Code Type
852.40	Extradural hemorrhage following injury, without mention of open intracranial wound, unspecified state of	ICD-9-CM
	consciousness	
852.41	Extradural hemorrhage following injury, without mention of open intracranial wound, no loss of	ICD-9-CM
	consciousness	
852.42	Extradural hemorrhage following injury, without mention of open intracranial wound, brief (less than 1	ICD-9-CM
	hour) loss of consciousness	
852.43	Extradural hemorrhage following injury, without mention of open intracranial wound, moderate (1-24	ICD-9-CM
852.44	hours) loss of consciousness Extradural hemorrhage following injury, without mention of open intracranial wound, prolonged (more	ICD-9-CM
052.44	than 24 hours) loss of consciousness and return to pre-existing conscious level	100-9-0101
	than 24 hours i loss of consciousness and return to pre-existing conscious level	
852.45	Extradural hemorrhage following injury, without mention of open intracranial wound, prolonged (more	ICD-9-CM
	than 24 hours) loss of consciousness, without return to pre-existing conscious level	
852.46	Extradural hemorrhage following injury, without mention of open intracranial wound, loss of	ICD-9-CM
	consciousness of unspecified duration	
852.49	Extradural hemorrhage following injury, without mention of open intracranial wound, unspecified	ICD-9-CM
	concussion	
853.0	Other and unspecified intracranial hemorrhage following injury, without mention of open intracranial	ICD-9-CM
853.00	wound Other and unspecified intracranial hemorrhage following injury, without mention of open intracranial	ICD-9-CM
655.00	wound, unspecified state of consciousness	ICD-9-CIVI
853.01	Other and unspecified intracranial hemorrhage following injury, without mention of open intracranial	ICD-9-CM
000101	wound, no loss of consciousness	
853.02	Other and unspecified intracranial hemorrhage following injury, without mention of open intracranial	ICD-9-CM
	wound, brief (less than 1 hour) loss of consciousness	
853.03	Other and unspecified intracranial hemorrhage following injury, without mention of open intracranial	ICD-9-CM
	wound, moderate (1-24 hours) loss of consciousness	
853.04	Other and unspecified intracranial hemorrhage following injury, without mention of open intracranial	ICD-9-CM
	wound, prolonged (more than 24 hours) loss of consciousness and return to preexisting conscious level	
853.05	Other and unspecified intracranial hemorrhage following injury. Without mention of open intracranial	ICD-9-CM
	wound, prolonged (more than 24 hours) loss of consciousness, without return to pre-existing conscious	
	level	
853.06	Other and unspecified intracranial hemorrhage following injury, without mention of open intracranial	ICD-9-CM
952.00	wound, loss of consciousness of unspecified duration	
853.09	Other and unspecified intracranial hemorrhage following injury, without mention of open intracranial wound, unspecified concussion	ICD-9-CM
160.00	Nontraumatic subarachnoid hemorrhage from unspecified carotid siphon and bifurcation	ICD-10-CM
160.01	Nontraumatic subarachnoid hemorrhage from right carotid siphon and bifurcation	ICD-10-CM
160.02	Nontraumatic subarachnoid hemorrhage from left carotid siphon and bifurcation	ICD-10-CM
160.10	Nontraumatic subarachnoid hemorrhage from unspecified middle cerebral artery	ICD-10-CM
160.11	Nontraumatic subarachnoid hemorrhage from right middle cerebral artery	ICD-10-CM
160.12	Nontraumatic subarachnoid hemorrhage from left middle cerebral artery	ICD-10-CM
160.2	Nontraumatic subarachnoid hemorrhage from anterior communicating artery	ICD-10-CM
160.30	Nontraumatic subarachnoid hemorrhage from unspecified posterior communicating artery	ICD-10-CM
160.31	Nontraumatic subarachnoid hemorrhage from right posterior communicating artery	ICD-10-CM
160.32	Nontraumatic subarachnoid hemorrhage from left posterior communicating artery	ICD-10-CM
160.4	Nontraumatic subarachnoid hemorrhage from basilar artery	ICD-10-CM
160.50	Nontraumatic subarachnoid hemorrhage from unspecified vertebral artery	ICD-10-CM



Code	Description	Code Type
160.51	Nontraumatic subarachnoid hemorrhage from right vertebral artery	ICD-10-CM
160.52	Nontraumatic subarachnoid hemorrhage from left vertebral artery	ICD-10-CM
160.6	Nontraumatic subarachnoid hemorrhage from other intracranial arteries	ICD-10-CM
160.7	Nontraumatic subarachnoid hemorrhage from unspecified intracranial artery	ICD-10-CM
160.8	Other nontraumatic subarachnoid hemorrhage	ICD-10-CM
160.9	Nontraumatic subarachnoid hemorrhage, unspecified	ICD-10-CM
161.0	Nontraumatic intracerebral hemorrhage in hemisphere, subcortical	ICD-10-CM
161.1	Nontraumatic intracerebral hemorrhage in hemisphere, cortical	ICD-10-CM
161.2	Nontraumatic intracerebral hemorrhage in hemisphere, unspecified	ICD-10-CM
161.3	Nontraumatic intracerebral hemorrhage in brain stem	ICD-10-CM
161.4	Nontraumatic intracerebral hemorrhage in cerebellum	ICD-10-CM
161.5	Nontraumatic intracerebral hemorrhage, intraventricular	ICD-10-CM
161.6	Nontraumatic intracerebral hemorrhage, multiple localized	ICD-10-CM
161.8	Other nontraumatic intracerebral hemorrhage	ICD-10-CM
161.9	Nontraumatic intracerebral hemorrhage, unspecified	ICD-10-CM
162.00	Nontraumatic subdural hemorrhage, unspecified	ICD-10-CM
162.01	Nontraumatic acute subdural hemorrhage	ICD-10-CM
162.02	Nontraumatic subacute subdural hemorrhage	ICD-10-CM
162.03	Nontraumatic chronic subdural hemorrhage	ICD-10-CM
162.1	Nontraumatic extradural hemorrhage	ICD-10-CM
162.9	Nontraumatic intracranial hemorrhage, unspecified	ICD-10-CM
S06.340A	Traumatic hemorrhage of right cerebrum without loss of consciousness, initial encounter	ICD-10-CM
S06.341A	Traumatic hemorrhage of right cerebrum with loss of consciousness of 30 minutes or less, initial	ICD-10-CM
S06.342A	encounter Traumatic hemorrhage of right cerebrum with loss of consciousness of 31 minutes to 59 minutes, initial	ICD-10-CM
	encounter	
S06.343A	Traumatic hemorrhage of right cerebrum with loss of consciousness of 1 hours to 5 hours 59 minutes, initial encounter	ICD-10-CM
S06.344A	Traumatic hemorrhage of right cerebrum with loss of consciousness of 6 hours to 24 hours, initial	ICD-10-CM
	encounter	
S06.345A	Traumatic hemorrhage of right cerebrum with loss of consciousness greater than 24 hours with return to pre-existing conscious level, initial encounter	ICD-10-CM
S06.346A	Traumatic hemorrhage of right cerebrum with loss of consciousness greater than 24 hours without return	ICD-10-CM
	to pre-existing conscious level with patient surviving, initial encounter	
S06.347A	Traumatic hemorrhage of right cerebrum with loss of consciousness of any duration with death due to	ICD-10-CM
	brain injury prior to regaining consciousness, initial encounter	
S06.348A	Traumatic hemorrhage of right cerebrum with loss of consciousness of any duration with death due to	ICD-10-CM
	other cause prior to regaining consciousness, initial encounter	
S06.349A	Traumatic hemorrhage of right cerebrum with loss of consciousness of unspecified duration, initial encounter	ICD-10-CM
S06.350A	Traumatic hemorrhage of left cerebrum without loss of consciousness, initial encounter	ICD-10-CM
S06.351A	Traumatic hemorrhage of left cerebrum with loss of consciousness of 30 minutes or less, initial encounter	ICD-10-CM
S06.352A	Traumatic hemorrhage of left cerebrum with loss of consciousness of 31 minutes to 59 minutes, initial	ICD-10-CM
	encounter	
S06.353A	Traumatic hemorrhage of left cerebrum with loss of consciousness of 1 hours to 5 hours 59 minutes, initial	ICD-10-CM
	encounter	
S06.354A	Traumatic hemorrhage of left cerebrum with loss of consciousness of 6 hours to 24 hours, initial	ICD-10-CM
	encounter	



Code	Description	Code Type
S06.355A	Traumatic hemorrhage of left cerebrum with loss of consciousness greater than 24 hours with return to	ICD-10-CM
	pre-existing conscious level, initial encounter	
S06.356A	Traumatic hemorrhage of left cerebrum with loss of consciousness greater than 24 hours without return	ICD-10-CM
	to pre-existing conscious level with patient surviving, initial encounter	
S06.357A	Traumatic hemorrhage of left cerebrum with loss of consciousness of any duration with death due to	ICD-10-CM
	brain injury prior to regaining consciousness, initial encounter	
S06.358A	Traumatic hemorrhage of left cerebrum with loss of consciousness of any duration with death due to	ICD-10-CM
	other cause prior to regaining consciousness, initial encounter	
S06.359A	Traumatic hemorrhage of left cerebrum with loss of consciousness of unspecified duration, initial	ICD-10-CM
	encounter	
S06.360A	Traumatic hemorrhage of cerebrum, unspecified, without loss of consciousness, initial encounter	ICD-10-CM
S06.361A	Traumatic hemorrhage of cerebrum, unspecified, with loss of consciousness of 30 minutes or less, initial	ICD-10-CM
	encounter	
S06.362A	Traumatic hemorrhage of cerebrum, unspecified, with loss of consciousness of 31 minutes to 59 minutes,	ICD-10-CM
	initial encounter	
S06.363A	Traumatic hemorrhage of cerebrum, unspecified, with loss of consciousness of 1 hours to 5 hours 59	ICD-10-CM
	minutes, initial encounter	
S06.364A	Traumatic hemorrhage of cerebrum, unspecified, with loss of consciousness of 6 hours to 24 hours, initial	ICD-10-CM
	encounter	
S06.365A	Traumatic hemorrhage of cerebrum, unspecified, with loss of consciousness greater than 24 hours with	ICD-10-CM
	return to pre-existing conscious level, initial encounter	
S06.366A	Traumatic hemorrhage of cerebrum, unspecified, with loss of consciousness greater than 24 hours	ICD-10-CM
	without return to pre-existing conscious level with patient surviving, initial encounter	
S06.367A	Traumatic hemorrhage of cerebrum, unspecified, with loss of consciousness of any duration with death	ICD-10-CM
	due to brain injury prior to regaining consciousness, initial encounter	
S06.368A	Traumatic hemorrhage of cerebrum, unspecified, with loss of consciousness of any duration with death	ICD-10-CM
	due to other cause prior to regaining consciousness, initial encounter	
S06.369A	Traumatic hemorrhage of cerebrum, unspecified, with loss of consciousness of unspecified duration, initial	ICD-10-CM
	encounter	
S06.4X0A	Epidural hemorrhage without loss of consciousness, initial encounter	ICD-10-CM
S06.4X1A	Epidural hemorrhage with loss of consciousness of 30 minutes or less, initial encounter	ICD-10-CM
S06.4X2A	Epidural hemorrhage with loss of consciousness of 31 minutes to 59 minutes, initial encounter	ICD-10-CM
S06.4X3A	Epidural hemorrhage with loss of consciousness of 1 hour to 5 hours 59 minutes, initial encounter	ICD-10-CM
S06.4X4A	Epidural hemorrhage with loss of consciousness of 6 hours to 24 hours, initial encounter	ICD-10-CM
S06.4X5A	Epidural hemorrhage with loss of consciousness greater than 24 hours with return to pre-existing	ICD-10-CM
S06.4X6A	Epidural hemorrhage with loss of consciousness greater than 24 hours without return to pre-existing	ICD-10-CM
	conscious level with patient surviving, initial encounter	
S06.4X7A	Epidural hemorrhage with loss of consciousness of any duration with death due to brain injury prior to	ICD-10-CM
	regaining consciousness, initial encounter	
S06.4X8A	Epidural hemorrhage with loss of consciousness of any duration with death due to other causes prior to	ICD-10-CM
	regaining consciousness, initial encounter	
S06.4X9A	Epidural hemorrhage with loss of consciousness of unspecified duration, initial encounter	ICD-10-CM
S06.5X0A	Traumatic subdural hemorrhage without loss of consciousness, initial encounter	ICD-10-CM
300.370A		

S06.5X2A Traumatic subdural hemorrhage with loss of consciousness of 31 minutes to 59 minutes, initial encounter ICD-10-CM



Code	Description	Code Type
S06.5X3A	Traumatic subdural hemorrhage with loss of consciousness of 1 hour to 5 hours 59 minutes, initial	ICD-10-CM
	encounter	
S06.5X4A	Traumatic subdural hemorrhage with loss of consciousness of 6 hours to 24 hours, initial encounter	ICD-10-CM
S06.5X5A	Traumatic subdural hemorrhage with loss of consciousness greater than 24 hours with return to pre-	ICD-10-CM
	existing conscious level, initial encounter	
S06.5X6A	Traumatic subdural hemorrhage with loss of consciousness greater than 24 hours without return to pre-	ICD-10-CM
	existing conscious level with patient surviving, initial encounter	
S06.5X7A	Traumatic subdural hemorrhage with loss of consciousness of any duration with death due to brain injury	ICD-10-CM
	before regaining consciousness, initial encounter	
S06.5X8A	Traumatic subdural hemorrhage with loss of consciousness of any duration with death due to other cause	ICD-10-CM
	before regaining consciousness, initial encounter	
S06.5X9A	Traumatic subdural hemorrhage with loss of consciousness of unspecified duration, initial encounter	ICD-10-CM
S06.6X0A	Traumatic subarachnoid hemorrhage without loss of consciousness, initial encounter	ICD-10-CM
S06.6X1A	Traumatic subarachnoid hemorrhage with loss of consciousness of 30 minutes or less, initial encounter	ICD-10-CM
S06.6X2A	Traumatic subarachnoid hemorrhage with loss of consciousness of 31 minutes to 59 minutes, initial	ICD-10-CM
	encounter	
S06.6X3A	Traumatic subarachnoid hemorrhage with loss of consciousness of 1 hour to 5 hours 59 minutes, initial	ICD-10-CM
	encounter	
S06.6X4A	Traumatic subarachnoid hemorrhage with loss of consciousness of 6 hours to 24 hours, initial encounter	ICD-10-CM
S06.6X5A	Traumatic subarachnoid hemorrhage with loss of consciousness greater than 24 hours with return to pre- existing conscious level, initial encounter	ICD-10-CM
S06.6X6A	Traumatic subarachnoid hemorrhage with loss of consciousness greater than 24 hours without return to	ICD-10-CM
	pre-existing conscious level with patient surviving, initial encounter	
S06.6X7A	Traumatic subarachnoid hemorrhage with loss of consciousness of any duration with death due to brain	ICD-10-CM
	injury prior to regaining consciousness, initial encounter	
S06.6X8A	Traumatic subarachnoid hemorrhage with loss of consciousness of any duration with death due to other	ICD-10-CM
	cause prior to regaining consciousness, initial encounter	
S06.6X9A	Traumatic subarachnoid hemorrhage with loss of consciousness of unspecified duration, initial encounter	ICD-10-CM



Code	Description	Code Type
	Gastrointestinal Bleeding - List 1	
455.2	Internal hemorrhoids with other complication	ICD-9-CM
455.5	External hemorrhoids with other complication	ICD-9-CM
455.8	Unspecified hemorrhoids with other complication	ICD-9-CM
456.0	Esophageal varices with bleeding	ICD-9-CM
456.20	Esophageal varices with bleeding in diseases classified elsewhere	ICD-9-CM
459.0	Unspecified hemorrhage	ICD-9-CM
530.7	Gastroesophageal laceration-hemorrhage syndrome	ICD-9-CM
530.82	Esophageal hemorrhage	ICD-9-CM
531.00	Acute gastric ulcer with hemorrhage, without mention of obstruction	ICD-9-CM
531.01	Acute gastric ulcer with hemorrhage and obstruction	ICD-9-CM
531.20	Acute gastric ulcer with hemorrhage and perforation, without mention of obstruction	ICD-9-CM
531.21	Acute gastric ulcer with hemorrhage, perforation, and obstruction	ICD-9-CM
531.40	Chronic or unspecified gastric ulcer with hemorrhage, without mention of obstruction	ICD-9-CM
531.41	Chronic or unspecified gastric ulcer with hemorrhage and obstruction	ICD-9-CM
531.60	Chronic or unspecified gastric ulcer with hemorrhage and perforation	ICD-9-CM
531.61	Chronic or unspecified gastric ulcer with hemorrhage, perforation, and obstruction	ICD-9-CM
532.00	Acute duodenal ulcer with hemorrhage, without mention of obstruction	ICD-9-CM
532.01	Acute duodenal ulcer with hemorrhage and obstruction	ICD-9-CM
532.20	Acute duodenal ulcer with hemorrhage and perforation, without mention of obstruction	ICD-9-CM
532.21	Acute duodenal ulcer with hemorrhage, perforation, and obstruction	ICD-9-CM
532.40	Duodenal ulcer, chronic or unspecified, with hemorrhage, without mention of obstruction	ICD-9-CM
532.41	Chronic or unspecified duodenal ulcer with hemorrhage and obstruction	ICD-9-CM
532.60	Chronic or unspecified duodenal ulcer with hemorrhage and perforation, without mention of obstruction	ICD-9-CM
532.61	Chronic or unspecified duodenal ulcer with hemorrhage, perforation, and obstruction	ICD-9-CM
533.00	Acute peptic ulcer, unspecified site, with hemorrhage, without mention of obstruction	ICD-9-CM
533.01	Acute peptic ulcer, unspecified site, with hemorrhage and obstruction	ICD-9-CM
533.20	Acute peptic ulcer, unspecified site, with hemorrhage and perforation, without mention of obstruction	ICD-9-CM
533.21	Acute peptic ulcer, unspecified site, with hemorrhage, perforation, and obstruction	ICD-9-CM
533.40	Chronic or unspecified peptic ulcer, unspecified site, with hemorrhage, without mention of obstruction	ICD-9-CM
533.41	Chronic or unspecified peptic ulcer, unspecified site, with hemorrhage and obstruction	ICD-9-CM
533.60	of obstruction	ICD-9-CM
533.61	Chronic or unspecified peptic ulcer, unspecified site, with hemorrhage, perforation, and obstruction	ICD-9-CM
534.00	Acute gastrojejunal ulcer with hemorrhage, without mention of obstruction	ICD-9-CM
534.00	Acute gastrojejunal ulcer, with hemorrhage and obstruction	ICD-9-CM
534.20	Acute gastrojejunal ulcer with hemorrhage and perforation, without mention of obstruction	ICD-9-CM
534.20	Acute gastrojejunal ulcer with hemorrhage, perforation, and obstruction	ICD-9-CM
534.40	Chronic or unspecified gastrojejunal ulcer with hemorrhage, without mention of obstruction	ICD-9-CM
534.41	Chronic or unspecified gastrojejunal ulcer, with hemorrhage and obstruction	ICD-9-CM
554.41	Chronic or unspecified gastrojejunal ulcer with hemorrhage and perforation, without mention of	ICD-9-CM
534.60	obstruction	
534.61	Chronic or unspecified gastrojejunal ulcer with hemorrhage, perforation, and obstruction	ICD-9-CM
535.01	Acute gastritis with hemorrhage	ICD-9-CM
535.11	Atrophic gastritis with hemorrhage	ICD-9-CM
535.21	Gastric mucosal hypertrophy with hemorrhage	ICD-9-CM
		ICD-9-CIVI
535.31 535.41 535.51 535.61	Alcoholic gastritis with hemorrhage Other specified gastritis with hemorrhage Unspecified gastritis and gastroduodenitis with hemorrhage Duodenitis with hemorrhage	ICD- ICD- ICD-



Code	Description	Code Type
537.83	Angiodysplasia of stomach and duodenum with hemorrhage	ICD-9-CM
562.02	Diverticulosis of small intestine with hemorrhage	ICD-9-CM
562.03	Diverticulitis of small intestine with hemorrhage	ICD-9-CM
562.12	Diverticulosis of colon with hemorrhage	ICD-9-CM
562.13	Diverticulitis of colon with hemorrhage	ICD-9-CM
568.81	Hemoperitoneum (nontraumatic)	ICD-9-CM
569.3	Hemorrhage of rectum and anus	ICD-9-CM
569.85	Angiodysplasia of intestine with hemorrhage	ICD-9-CM
578.0	Hematemesis	ICD-9-CM
578.1	Blood in stool	ICD-9-CM
578.9	Hemorrhage of gastrointestinal tract, unspecified	ICD-9-CM
185.01	Esophageal varices with bleeding	ICD-10-CM
185.11	Secondary esophageal varices with bleeding	ICD-10-CM
K22.6	Gastro-esophageal laceration-hemorrhage syndrome	ICD-10-CM
K22.8	Other specified diseases of esophagus	ICD-10-CM
K25.0	Acute gastric ulcer with hemorrhage	ICD-10-CM
K25.2	Acute gastric ulcer with both hemorrhage and perforation	ICD-10-CM
K25.4	Chronic or unspecified gastric ulcer with hemorrhage	ICD-10-CM
K25.6	Chronic or unspecified gastric ulcer with both hemorrhage and perforation	ICD-10-CM
K26.0	Acute duodenal ulcer with hemorrhage	ICD-10-CM
K26.2	Acute duodenal ulcer with both hemorrhage and perforation	ICD-10-CM
K26.4	Chronic or unspecified duodenal ulcer with hemorrhage	ICD-10-CM
K26.6	Chronic or unspecified duodenal ulcer with both hemorrhage and perforation	ICD-10-CM
K27.0	Acute peptic ulcer, site unspecified, with hemorrhage	ICD-10-CM
K27.2	Acute peptic ulcer, site unspecified, with both hemorrhage and perforation	ICD-10-CM
K27.4	Chronic or unspecified peptic ulcer, site unspecified, with hemorrhage	ICD-10-CM
K27.6	Chronic or unspecified peptic ulcer, site unspecified, with both hemorrhage and perforation	ICD-10-CM
K28.0	Acute gastrojejunal ulcer with hemorrhage	ICD-10-CM
K28.2	Acute gastrojejunal ulcer with both hemorrhage and perforation	ICD-10-CM
K28.4	Chronic or unspecified gastrojejunal ulcer with hemorrhage	ICD-10-CM
K28.6	Chronic or unspecified gastrojejunal ulcer with both hemorrhage and perforation	ICD-10-CM
K29.01	Acute gastritis with bleeding	ICD-10-CM
K29.21	Alcoholic gastritis with bleeding	ICD-10-CM
K29.31	Chronic superficial gastritis with bleeding	ICD-10-CM
K29.41	Chronic atrophic gastritis with bleeding	ICD-10-CM
K29.51	Unspecified chronic gastritis with bleeding	ICD-10-CM
K29.61	Other gastritis with bleeding	ICD-10-CM
K29.71	Gastritis, unspecified, with bleeding	ICD-10-CM
K29.81	Duodenitis with bleeding	ICD-10-CM
K29.91	Gastroduodenitis, unspecified, with bleeding	ICD-10-CM
K31.811	Angiodysplasia of stomach and duodenum with bleeding	ICD-10-CM
K55.21	Angiodysplasia of colon with hemorrhage	ICD-10-CM
K56.699	Other intestinal obstruction unspecified as to partial versus complete obstruction	ICD-10-CM
K57.01	Diverticulitis of small intestine with perforation and abscess with bleeding	ICD-10-CM
K57.11	Diverticulosis of small intestine without perforation or abscess with bleeding	ICD-10-CM
K57.13	Diverticulitis of small intestine without perforation or abscess with bleeding	ICD-10-CM
K57.21	Diverticulitis of large intestine with perforation and abscess with bleeding	ICD-10-CM
K57.31	Diverticulosis of large intestine without perforation or abscess with bleeding	ICD-10-CM



Code	Description	Code Type
K57.41	Diverticulitis of both small and large intestine with perforation and abscess with bleeding	ICD-10-CM
<57.51	Diverticulosis of both small and large intestine without perforation or abscess with bleeding	ICD-10-CM
(57.53	Diverticulitis of both small and large intestine without perforation or abscess with bleeding	ICD-10-CN
(57.81	Diverticulitis of intestine, part unspecified, with perforation and abscess with bleeding	ICD-10-CN
(57.91	Diverticulosis of intestine, part unspecified, without perforation or abscess with bleeding	ICD-10-CN
(57.93	Diverticulitis of intestine, part unspecified, without perforation or abscess with bleeding	ICD-10-CM
(62.5	Hemorrhage of anus and rectum	ICD-10-CN
(64.0	First degree hemorrhoids	ICD-10-CN
64.1	Second degree hemorrhoids	ICD-10-CN
(64.2	Third degree hemorrhoids	ICD-10-CN
(64.3	Fourth degree hemorrhoids	ICD-10-CN
(64.4	Residual hemorrhoidal skin tags	ICD-10-CN
(64.8	Other hemorrhoids	ICD-10-CN
(66.1	Hemoperitoneum	ICD-10-CN
(92.0	Hematemesis	ICD-10-CN
(92.1	Melena	ICD-10-CN
(92.2	Gastrointestinal hemorrhage, unspecified	ICD-10-CN
R58	Hemorrhage, not elsewhere classified	ICD-10-CN
	Gastrointestinal Bleeding - List 2	
55.0	Internal hemorrhoids without mention of complication	ICD-9-CM
55.1	Internal thrombosed hemorrhoids	ICD-9-CM
55.3	External hemorrhoids without mention of complication	ICD-9-CM
55.4	External thrombosed hemorrhoids	ICD-9-CM
155.6	Unspecified hemorrhoids without mention of complication	ICD-9-CM
155.7	Unspecified thrombosed hemorrhoids	ICD-9-CM
531.1	Acute gastric ulcer with perforation	ICD-9-CM
531.3	Acute gastric ulcer without mention of hemorrhage or perforation	ICD-9-CM
531.5	Chronic or unspecified gastric ulcer with perforation	ICD-9-CM
531.7	Chronic gastric ulcer without mention of hemorrhage or perforation	ICD-9-CM
531.9	Gastric ulcer, unspecified as acute or chronic, without mention of hemorrhage or perforation	ICD-9-CM
532.1	Acute duodenal ulcer with perforation	ICD-9-CM
532.3	Acute duodenal ulcer without mention of hemorrhage or perforation	ICD-9-CM
532.5	Chronic or unspecified duodenal ulcer with perforation	ICD-9-CM
532.7	Chronic duodenal ulcer without mention of hemorrhage or perforation	ICD-9-CM
532.9	Duodenal ulcer, unspecified as acute or chronic, without mention of hemorrhage or perforation	ICD-9-CM
533.1	Acute peptic ulcer, unspecified site, with perforation	ICD-9-CM
33.3	Acute peptic ulcer, unspecified site, without mention of hemorrhage and perforation	ICD-9-CM
33.5	Chronic or unspecified peptic ulcer, unspecified site, with perforation	ICD-9-CM
533.7	Chronic peptic ulcer, unspecified site, without mention of hemorrhage or perforation	ICD-9-CM
	Peptic ulcer, unspecified site, unspecified as acute or chronic, without mention of hemorrhage or	ICD-9-CM
533.9	perforation	
534.1	Acute gastrojejunal ulcer with perforation	ICD-9-CM
534.3	Acute gastrojejunal ulcer without mention of hemorrhage or perforation	ICD-9-CM
534.5	Chronic or unspecified gastrojejunal ulcer with perforation	ICD-9-CM
534.7	Chronic gastrojejunal ulcer without mention of hemorrhage or perforation	ICD-9-CM
534.9	Gastrojejunal ulcer, unspecified as acute or chronic, without mention of hemorrhage or perforation	ICD-9-CM
35.00	Acute gastritis without mention of hemorrhage	ICD-9-CM
35.10	Atrophic gastritis without mention of hemorrhage	ICD-9-CM



Code	Description	Code Type
535.30	Alcoholic gastritis without mention of hemorrhage	ICD-9-CM
535.40	Other specified gastritis without mention of hemorrhage	ICD-9-CM
535.50	Unspecified gastritis and gastroduodenitis without mention of hemorrhage	ICD-9-CM
535.60	Duodenitis without mention of hemorrhage	ICD-9-CM
562.00	Diverticulosis of small intestine (without mention of hemorrhage)	ICD-9-CM
562.01	Diverticulitis of small intestine (without mention of hemorrhage)	ICD-9-CM
562.10	Diverticulosis of colon (without mention of hemorrhage)	ICD-9-CM
562.11	Diverticulitis of colon (without mention of hemorrhage)	ICD-9-CM
530.1	Esophagitis	ICD-9-CM
K29.00	Acute gastritis without bleeding	ICD-10-CM
K29.20	Alcoholic gastritis without bleeding	ICD-10-CM
K29.30	Chronic superficial gastritis without bleeding	ICD-10-CM
K29.40	Chronic atrophic gastritis without bleeding	ICD-10-CM
K29.50	Unspecified chronic gastritis without bleeding	ICD-10-CM
K29.60	Other gastritis without bleeding	ICD-10-CM
K29.70	Gastritis, unspecified, without bleeding	ICD-10-CM
K29.80	Duodenitis without bleeding	ICD-10-CM
K29.90	Gastroduodenitis, unspecified, without bleeding	ICD-10-CM
K57.00	Diverticulitis of small intestine with perforation and abscess without bleeding	ICD-10-CM
K57.10	Diverticulosis of small intestine without perforation or abscess without bleeding	ICD-10-CM
K57.12	Diverticulitis of small intestine without perforation or abscess without bleeding	ICD-10-CM
K57.20	Diverticulitis of large intestine with perforation and abscess without bleeding	ICD-10-CM
K57.30	Diverticulosis of large intestine without perforation or abscess without bleeding	ICD-10-CM
K57.32	Diverticulitis of large intestine without perforation or abscess without bleeding	ICD-10-CM
K57.40	Diverticulitis of both small and large intestine with perforation and abscess without bleeding	ICD-10-CM
K57.50	Diverticulosis of both small and large intestine without perforation or abscess without bleeding	ICD-10-CM
K57.52	Diverticulitis of both small and large intestine without perforation or abscess without bleeding	ICD-10-CM
K57.80	Diverticulitis of intestine, part unspecified, with perforation and abscess without bleeding	ICD-10-CM
K57.90	Diverticulosis of intestine, part unspecified, without perforation or abscess without bleeding	ICD-10-CM
K57.92	Diverticulitis of intestine, part unspecified, without perforation or abscess without bleeding	ICD-10-CM
K64.0	First degree hemorrhoids	ICD-10-CM
K64.1	Second degree hemorrhoids	ICD-10-CM
K64.2	Third degree hemorrhoids	ICD-10-CM
K64.3	Fourth degree hemorrhoids	ICD-10-CM
K64.4	Residual hemorrhoidal skin tags	ICD-10-CM
K64.5	Perianal venous thrombosis	ICD-10-CM
K64.8	Other hemorrhoids	ICD-10-CM
K64.9	Unspecified hemorrhoids	ICD-10-CM



Appendix D. List of Generic and Brand Names of Medical Products Used to Define Exposure Incidence and Censoring Criteria in this Request

Generic Name	Brand Name
Apixaban	Eliquis
Dabigatran etexilate mesylate	Pradaxa
Edoxaban tosylate	Savaysa
Rivaroxaban	Xarelto
Warfarin sodium	Warfarin
Warfarin sodium	Coumadin
Warfarin sodium	Jantoven



Code	Description	Code Type	Code Category
	Atrial Fibrillation		
427.31	Atrial fibrillation	ICD-9-CM	Diagnosis
427.32	Atrial flutter	ICD-9-CM	Diagnosis
48.0	Paroxysmal atrial fibrillation	ICD-10-CM	Diagnosis
48.1	Persistent atrial fibrillation	ICD-10-CM	Diagnosis
48.2	Chronic atrial fibrillation	ICD-10-CM	Diagnosis
48.3	Typical atrial flutter	ICD-10-CM	Diagnosis
48.4	Atypical atrial flutter	ICD-10-CM	Diagnosis
48.91	Unspecified atrial fibrillation	ICD-10-CM	Diagnosis
48.92	Unspecified atrial flutter	ICD-10-CM	Diagnosis
	Deep Vein Thrombosis		
453.40	Acute venous embolism and thrombosis of deep vessels of lower extremity	ICD-9-CM	Diagnosis
453.4	Acute venous embolism and thrombosis of unspecified deep vessels of lower	ICD-9-CM	Diagnosis
453.41	Acute venous embolism and thrombosis of deep vessels of proximal lower	ICD-9-CM	Diagnosis
453.42	Acute venous embolism and thrombosis of deep vessels of distal lower extremity	ICD-9-CM	Diagnosis
451.1	Phlebitis and thrombophlebitis of deep veins of lower extremities	ICD-9-CM	Diagnosis
451.11	Phlebitis and thrombophlebitis of femoral vein (deep) (superficial)	ICD-9-CM	Diagnosis
151.19	Phlebitis and thrombophlebitis of deep veins of lower extremities, other	ICD-9-CM	Diagnosis
51.2	Phlebitis and thrombophlebitis of lower extremities, unspecified	ICD-9-CM	Diagnosis
151.81	Phlebitis and thrombophlebitis of iliac vein	ICD-9-CM	Diagnosis
151.83	Phlebitis and thrombophlebitis of deep veins of upper extremities	ICD-9-CM	Diagnosis
453.84	Phlebitis and thrombophlebitis of upper extremities, unspecified	ICD-9-CM	Diagnosis
80.10	Phlebitis and thrombophlebitis of unspecified femoral vein	ICD-10-CM	Diagnosis
80.11	Phlebitis and thrombophlebitis of right femoral vein	ICD-10-CM	Diagnosis
80.12	Phlebitis and thrombophlebitis of left femoral vein	ICD-10-CM	Diagnosis
80.13	Phlebitis and thrombophlebitis of femoral vein, bilateral	ICD-10-CM	Diagnosis
80.201	Phlebitis and thrombophlebitis of unspecified deep vessels of right lower extremity	ICD-10-CM	Diagnosis
180.202	Phlebitis and thrombophlebitis of unspecified deep vessels of left lower extremity	ICD-10-CM	Diagnosis
80.203	Phlebitis and thrombophlebitis of unspecified deep vessels of lower extremities,	ICD-10-CM	Diagnosis
80.209	Phlebitis and thrombophlebitis of unspecified deep vessels of unspecified lower	ICD-10-CM	Diagnosis
80.211	Phlebitis and thrombophlebitis of right iliac vein	ICD-10-CM	Diagnosis
80.212	Phlebitis and thrombophlebitis of left iliac vein	ICD-10-CM	Diagnosis
80.213	Phlebitis and thrombophlebitis of iliac vein, bilateral	ICD-10-CM	Diagnosis
80.219	Phlebitis and thrombophlebitis of unspecified iliac vein	ICD-10-CM	Diagnosis
80.221	Phlebitis and thrombophlebitis of right popliteal vein	ICD-10-CM	Diagnosis
80.222	Phlebitis and thrombophlebitis of left popliteal vein	ICD-10-CM	Diagnosis
80.223	Phlebitis and thrombophlebitis of popliteal vein, bilateral	ICD-10-CM	Diagnosis
80.229	Phlebitis and thrombophlebitis of unspecified popliteal vein	ICD-10-CM	Diagnosis
80.231	Phlebitis and thrombophlebitis of right tibial vein	ICD-10-CM	Diagnosis
80.232	Phlebitis and thrombophlebitis of left tibial vein	ICD-10-CM	Diagnosis
80.233	Phlebitis and thrombophlebitis of tibial vein, bilateral	ICD-10-CM	Diagnosis
80.239	Phlebitis and thrombophlebitis of unspecified tibial vein	ICD-10-CM	Diagnosis
80.291	Phlebitis and thrombophlebitis of other deep vessels of right lower extremity	ICD-10-CM	Diagnosis



Code	Description	Code Type	Code Category
180.292	Phlebitis and thrombophlebitis of other deep vessels of left lower extremity	ICD-10-CM	Diagnosis
180.293	Phlebitis and thrombophlebitis of other deep vessels of lower extremity, bilateral	ICD-10-CM	Diagnosis
180.299	Phlebitis and thrombophlebitis of other deep vessels of unspecified lower extremity	ICD-10-CM	Diagnosis
180.3	Phlebitis and thrombophlebitis of lower extremities, unspecified	ICD-10-CM	Diagnosis
180.8	Phlebitis and thrombophlebitis of other sites	ICD-10-CM	Diagnosis
182.401	Acute embolism and thrombosis of unspecified deep veins of right lower extremity	ICD-10-CM	Diagnosis
182.402	Acute embolism and thrombosis of unspecified deep veins of left lower extremity	ICD-10-CM	Diagnosis
182.403	Acute embolism and thrombosis of unspecified deep veins of lower extremity,	ICD-10-CM	Diagnosis
182.409	Acute embolism and thrombosis of unspecified deep veins of unspecified lower	ICD-10-CM	Diagnosis
182.411	Acute embolism and thrombosis of right femoral vein	ICD-10-CM	Diagnosis
182.412	Acute embolism and thrombosis of left femoral vein	ICD-10-CM	Diagnosis
182.413	Acute embolism and thrombosis of femoral vein, bilateral	ICD-10-CM	Diagnosis
182.419	Acute embolism and thrombosis of unspecified femoral vein	ICD-10-CM	Diagnosis
182.421	Acute embolism and thrombosis of right iliac vein	ICD-10-CM	Diagnosis
182.422	Acute embolism and thrombosis of left iliac vein	ICD-10-CM	Diagnosis
182.423	Acute embolism and thrombosis of iliac vein, bilateral	ICD-10-CM	Diagnosis
182.429	Acute embolism and thrombosis of unspecified iliac vein	ICD-10-CM	Diagnosis
182.431	Acute embolism and thrombosis of right popliteal vein	ICD-10-CM	Diagnosis
182.432	Acute embolism and thrombosis of left popliteal vein	ICD-10-CM	Diagnosis
182.433	Acute embolism and thrombosis of popliteal vein, bilateral	ICD-10-CM	Diagnosis
182.439	Acute embolism and thrombosis of unspecified popliteal vein	ICD-10-CM	Diagnosis
182.441	Acute embolism and thrombosis of right tibial vein	ICD-10-CM	Diagnosis
182.442	Acute embolism and thrombosis of left tibial vein	ICD-10-CM	Diagnosis
182.443	Acute embolism and thrombosis of tibial vein, bilateral	ICD-10-CM	Diagnosis
182.449	Acute embolism and thrombosis of unspecified tibial vein	ICD-10-CM	Diagnosis
182.491	Acute embolism and thrombosis of other specified deep vein of right lower	ICD-10-CM	Diagnosis
182.492	Acute embolism and thrombosis of other specified deep vein of left lower extremity	ICD-10-CM	Diagnosis
182.493	Acute embolism and thrombosis of other specified deep vein of lower extremity,	ICD-10-CM	Diagnosis
182.499	Acute embolism and thrombosis of other specified deep vein of unspecified lower extremity	ICD-10-CM	Diagnosis
182.4Y1	Acute embolism and thrombosis of unspecified deep veins of right proximal lower extremity	ICD-10-CM	Diagnosis
182.4Y2	Acute embolism and thrombosis of unspecified deep veins of left proximal lower	ICD-10-CM	Diagnosis
I82.4Y3	Acute embolism and thrombosis of unspecified deep veins of proximal lower extremity, bilateral	ICD-10-CM	Diagnosis
I82.4Y9	Acute embolism and thrombosis of unspecified deep veins of unspecified proximal lower extremity	ICD-10-CM	Diagnosis
I82.4Z1	Acute embolism and thrombosis of unspecified deep veins of right distal lower	ICD-10-CM	Diagnosis
182.4Z2	Acute embolism and thrombosis of unspecified deep veins of left distal lower	ICD-10-CM	Diagnosis
I82.4Z3	Acute embolism and thrombosis of unspecified deep veins of distal lower extremity, bilateral	ICD-10-CM	Diagnosis
I82.4Z9	Acute embolism and thrombosis of unspecified deep veins of unspecified distal lower extremity	ICD-10-CM	Diagnosis



Code	Description	Code Type	Code Category
I82.A11	Acute embolism and thrombosis of right axillary vein	ICD-10-CM	Diagnosis
I82.A12	Acute embolism and thrombosis of left axillary vein	ICD-10-CM	Diagnosis
I82.A13	Acute embolism and thrombosis of axillary vein, bilateral	ICD-10-CM	Diagnosis
I82.A19	Acute embolism and thrombosis of unspecified axillary vein	ICD-10-CM	Diagnosis
	Dialysis		
792.5	Cloudy (hemodialysis) (peritoneal) dialysis affluent	ICD-9-CM	Diagnosis
V45.1	Renal dialysis status	ICD-9-CM	Diagnosis
V45.11	Renal dialysis status	ICD-9-CM	Diagnosis
V45.12	Noncompliance with renal dialysis	ICD-9-CM	Diagnosis
V56.0	Encounter for extracorporeal dialysis	ICD-9-CM	Diagnosis
V56.1	Fitting and adjustment of extracorporeal dialysis catheter	ICD-9-CM	Diagnosis
V56.2	Fitting and adjustment of peritoneal dialysis catheter	ICD-9-CM	Diagnosis
V56.3	Encounter for adequacy testing for dialysis	ICD-9-CM	Diagnosis
V56.31	Encounter for adequacy testing for hemodialysis	ICD-9-CM	Diagnosis
V56.32	Encounter for adequacy testing for peritoneal dialysis	ICD-9-CM	Diagnosis
V56.8	Encounter other dialysis	ICD-9-CM	Diagnosis
R88.0	Cloudy (hemodialysis) (peritoneal) dialysis effluent	ICD-10-CM	Diagnosis
Z49.01	Encounter for fitting and adjustment of extracorporeal dialysis catheter	ICD-10-CM	Diagnosis
Z49.02	Encounter for fitting and adjustment of peritoneal dialysis catheter	ICD-10-CM	Diagnosis
Z49.31	Encounter for adequacy testing for hemodialysis	ICD-10-CM	Diagnosis
Z49.32	Encounter for adequacy testing for peritoneal dialysis	ICD-10-CM	Diagnosis
Z91.15	Patient's noncompliance with renal dialysis	ICD-10-CM	Diagnosis
Z99.2	Dependence on renal dialysis	ICD-10-CM	Diagnosis
90935	Hemodialysis procedure with single evaluation by a physician or other qualified health care professional	CPT-4	Procedure
90937	Hemodialysis procedure requiring repeated evaluation(s) with or without substantial revision of dialysis prescription	CPT-4	Procedure
90939	Hemodialysis access flow study to determine blood flow in grafts and arteriovenous fistulae by an indicator dilution method, hook-up; transcutaneous measurement and disconnection	CPT-4	Procedure
90940	Hemodialysis access flow study to determine blood flow in grafts and arteriovenous fistulae by an indicator method	CPT-4	Procedure
90941	Hemodialysis, For Acute Renal Failure And Or Intoxication,	CPT-4	Procedure
90942	Hemodialysis, For Acute Renal Failure And Or Intoxication,	CPT-4	Procedure
90943	Hemodialysis, For Acute Renal Failure And Or Intoxication,	CPT-4	Procedure
90944	Hemodialysis, For Acute Renal Failure And Or Intoxication,	CPT-4	Procedure
90945	Dialysis procedure other than hemodialysis (eg, peritoneal dialysis, hemofiltration,	CPT-4	Procedure
50545	or other continuous renal replacement therapies), with single evaluation by a physician or other qualified health care professional		Troccure
90947	Dialysis procedure other than hemodialysis (eg, peritoneal dialysis, hemofiltration, or other continuous renal replacement therapies) requiring repeated evaluations by a physician or other qualified health care professional, with or without	CPT-4	Procedure
90951	substantial revision of dialvsis prescription End-stage renal disease (ESRD) related services monthly, for patients younger than 2 years of age to include monitoring for the adequacy of nutrition, assessment of growth and development, and counseling of parents; with 4 or more face-to-face visits by a physician or other qualified health care professional per month	CPT-4	Procedure



Code	Description	Code Type	Code Category
90952	End-stage renal disease (ESRD) related services monthly, for patients younger than 2 years of age to include monitoring for the adequacy of nutrition, assessment of growth and development, and counseling of parents; with 2-3 face-to-face visits by a physician or other qualified health care professional per month	CPT-4	Procedure
90953	End-stage renal disease (ESRD) related services monthly, for patients younger than 2 years of age to include monitoring for the adequacy of nutrition, assessment of growth and development, and counseling of parents; with 1 face-to-face visit by a physician or other qualified health care professional per month	CPT-4	Procedure
90954	End-stage renal disease (ESRD) related services monthly, for patients 2-11 years of age to include monitoring for the adequacy of nutrition, assessment of growth and development, and counseling of parents; with 4 or more face-to-face visits by a physician or other qualified health care professional per month	CPT-4	Procedure
90955	End-stage renal disease (ESRD) related services monthly, for patients 2-11 years of age to include monitoring for the adequacy of nutrition, assessment of growth and development, and counseling of parents; with 2-3 face-to-face visits by a physician or other qualified health care professional per month	CPT-4	Procedure
90956	End-stage renal disease (ESRD) related services monthly, for patients 2-11 years of age to include monitoring for the adequacy of nutrition, assessment of growth and development, and counseling of parents; with 1 face-to-face visit by a physician or other qualified health care professional per month	CPT-4	Procedure
90957	End-stage renal disease (ESRD) related services monthly, for patients 12-19 years of age to include monitoring for the adequacy of nutrition, assessment of growth and development, and counseling of parents; with 4 or more face-to-face visits by a physician or other qualified health care professional per month	CPT-4	Procedure
90958	End-stage renal disease (ESRD) related services monthly, for patients 12-19 years of age to include monitoring for the adequacy of nutrition, assessment of growth and development, and counseling of parents; with 2-3 face-to-face visits by a physician or other qualified health care professional per month	CPT-4	Procedure
90959	End-stage renal disease (ESRD) related services monthly, for patients 12-19 years of age to include monitoring for the adequacy of nutrition, assessment of growth and development, and counseling of parents; with 1 face-to-face visit by a physician or other qualified health care professional per month	CPT-4	Procedure
90960	End-stage renal disease (ESRD) related services monthly, for patients 20 years of age and older; with 4 or more face-to-face visits by a physician or other qualified	CPT-4	Procedure
90961	health care professional per month End-stage renal disease (ESRD) related services monthly, for patients 20 years of age and older; with 2-3 face-to-face visits by a physician or other qualified health care professional per month	CPT-4	Procedure



Code	Description	Code Type	Code Category
90962	End-stage renal disease (ESRD) related services monthly, for patients 20 years of	CPT-4	Procedure
	age and older; with 1 face-to-face visit by a physician or other qualified health care		
	professional per month		
90963	End-stage renal disease (ESRD) related services for home dialysis per full month, for	CPT-4	Procedure
	patients younger than 2 years of age to include monitoring for the adequacy of		
	nutrition, assessment of growth and development, and counseling of parents		
90964	End-stage renal disease (ESRD) related services for home dialysis per full month, for	CPT-4	Procedure
	patients 2-11 years of age to include monitoring for the adequacy of nutrition,		
	assessment of growth and development, and counseling of parents		
90965	End-stage renal disease (ESRD) related services for home dialysis per full month, for	CPT-4	Procedure
	patients 12-19 years of age to include monitoring for the adequacy of nutrition,		
	assessment of growth and development, and counseling of parents		
90966	End-stage renal disease (ESRD) related services for home dialysis per full month, for	CPT-4	Procedure
	patients 20 years of age and older		
90967	End-stage renal disease (ESRD) related services for dialysis less than a full month of	CPT-4	Procedure
	service, per day; for patients younger than 2 years of age	007.4	
90968	End-stage renal disease (ESRD) related services for dialysis less than a full month of	CPT-4	Procedure
00000	service, per day; for patients 2-11 years of age		Dueseduus
90969	End-stage renal disease (ESRD) related services for dialysis less than a full month of	CPT-4	Procedure
90970	service, per day; for patients 12-19 years of age End-stage renal disease (ESRD) related services for dialysis less than a full month of		Procedure
90970	service, per day; for patients 20 years of age and older	CPT-4	Procedure
90976	Peritoneal Dialysis For End-stage Renal Disease (esrd),	CPT-4	Procedure
90977	Peritoneal Dialysis For End-stage Renal Disease (esrd),	CPT-4	Procedure
90978	Peritoneal Dialysis For End-stage Renal Disease (esrd),	CPT-4	Procedure
90979	Peritoneal Dialysis For End-stage Renal Disease (esrd),	CPT-4	Procedure
90982	Peritoneal Dialysis For End-stage Renal Disease (esrd),	CPT-4	Procedure
90983	Peritoneal Dialysis For End-stage Renal Disease (esrd),	CPT-4	Procedure
90984	Peritoneal Dialysis For End-stage Renal Disease (esrd),	CPT-4	Procedure
90985	Peritoneal Dialysis For End-stage Renal Disease (esrd),	CPT-4	Procedure
90988	Supervision Of Hemodialysis In Hospital Or Other Facility (excluding Home Dialysis),	CPT-4	Procedure
	On Monthly Basis		
90989	Dialysis training, patient, including helper where applicable, any mode, completed	CPT-4	Procedure
90990	Hemodialysis Training And/or Counseling	CPT-4	Procedure
90991	Home Hemodialysis Care, Outpatient, For Those Services Either Provided By The	CPT-4	Procedure
	Physician Primarily Responsible		
90992	Peritoneal Dialysis Training And/or Counseling	CPT-4	Procedure
90993	Dialysis training, patient, including helper where applicable, any mode, course not	CPT-4	Procedure
	completed, per training session		
90994	Supervision Of Chronic Ambulatory Peritoneal Dialysis (capd), Home Or Out-patient (monthly)	CPT-4	Procedure
90995	End Stage Renal Disease (esrd) Related Services, Per Full Month	CPT-4	Procedure
90996	Continuous Arteriovenous Hemofiltration (cavh) (per Day)	CPT-4	Procedure
	Hemoperfusion (eg, with activated charcoal or resin)	CPT-4	Procedure



Code	Description	Code Type	Code Category
90998	End Stage Renal Disease (esrd) Related Services (less Than Full Month), Per Day	CPT-4	Procedure
0999	Unlisted dialysis procedure, inpatient or outpatient	CPT-4	Procedure
0000	Joint Replacement		
43.6	Joint replaced by other means	ICD-9-CM	Diagnosis
43.60	Unspecified joint replacement	ICD-9-CM	Diagnosis
43.61	Shoulder joint replacement	ICD-9-CM	Diagnosis
/43.62	Elbow joint replacement	ICD-9-CM	Diagnosis
43.63	Wrist joint replacement	ICD-9-CM	Diagnosis
/43.64	Hip joint replacement	ICD-9-CM	Diagnosis
/43.65	Knee joint replacement	ICD-9-CM	Diagnosis
/43.66	Ankle joint replacement	ICD-9-CM	Diagnosis
/43.69	Other joint replacement	ICD-9-CM	Diagnosis
1.5	Joint Replacement Lower Extremity	ICD-9-CM	Procedure
1.51	Total Hip Replacement	ICD-9-CM	Procedure
1.52	Partial Hip Replacement	ICD-9-CM	Procedure
1.53	Revision Of Hip Replacement Nos	ICD-9-CM	Procedure
1.54	Total Knee Replacement	ICD-9-CM	Procedure
1.55	Revision Of Knee Replacement Nos	ICD-9-CM	Procedure
1.55	Total Ankle Replacement	ICD-9-CM	Procedure
1.50	Replacement Of Joint Of Foot&Toe	ICD-9-CM	Procedure
1.59	Rev Joint Replcmt Lower Extrem Nec	ICD-9-CM	Procedure
1.35 1.8	Arthroplasty&Repair Shoulder&Elbow	ICD-9-CM	Procedure
31.8 31.8	Other Total Shoulder Replacement	ICD-9-CM	Procedure
1.81	Partial Shoulder Replacement	ICD-9-CM	Procedure
1.81	Repair Recurrent Disloc Shoulder	ICD-9-CM	Procedure
1.82 1.83	Other Repair Of Shoulder	ICD-9-CM	Procedure
1.85 1.84	Total Elbow Replacement	ICD-9-CM	Procedure
1.84 1.85	Other Repair Of Elbow	ICD-9-CM	Procedure
4363	Replace Elbow Joint	CPT-4	Procedure
27130	Total Hip Arthroplasty	CPT-4 CPT-4	Procedure
7130	Total Hip Arthroplasty	CPT-4 CPT-4	Procedure
.7132	Revise Hip Joint Replacement	CPT-4 CPT-4	Procedure
27134		CPT-4 CPT-4	Procedure
	Revise Hip Joint Replacement	CPT-4 CPT-4	
7138	Revise Hip Joint Replacement		Procedure
7447	Total Knee Arthroplasty	CPT-4	Procedure
96.60	Presence of unspecified orthopedic joint implant	ICD-10-CM	Diagnosis
96.611	Presence of right artificial shoulder joint	ICD-10-CM	Diagnosis
96.612	Presence of left artificial shoulder joint	ICD-10-CM	Diagnosis
96.619	Presence of unspecified artificial shoulder joint	ICD-10-CM	Diagnosis
96.621	Presence of right artificial elbow joint	ICD-10-CM	Diagnosis
96.622	Presence of left artificial elbow joint	ICD-10-CM	Diagnosis
96.629	Presence of unspecified artificial elbow joint	ICD-10-CM	Diagnosis
96.631	Presence of right artificial wrist joint	ICD-10-CM	Diagnosis
96.632	Presence of left artificial wrist joint	ICD-10-CM	Diagnosis
96.639	Presence of unspecified artificial wrist joint	ICD-10-CM	Diagnosis
96.641	Presence of right artificial hip joint	ICD-10-CM	Diagnosis
96.642	Presence of left artificial hip joint	ICD-10-CM	Diagnosis



Code	Description	Code Type	Code Category
Z96.643	Presence of artificial hip joint, bilateral	ICD-10-CM	Diagnosis
Z96.649	Presence of unspecified artificial hip joint	ICD-10-CM	Diagnosis
Z96.651	Presence of right artificial knee joint	ICD-10-CM	Diagnosis
Z96.652	Presence of left artificial knee joint	ICD-10-CM	Diagnosis
Z96.653	Presence of artificial knee joint, bilateral	ICD-10-CM	Diagnosis
Z96.659	Presence of unspecified artificial knee joint	ICD-10-CM	Diagnosis
Z96.661	Presence of right artificial ankle joint	ICD-10-CM	Diagnosis
Z96.662	Presence of left artificial ankle joint	ICD-10-CM	Diagnosis
Z96.669	Presence of unspecified artificial ankle joint	ICD-10-CM	Diagnosis
Z96.691	Finger-joint replacement of right hand	ICD-10-CM	Diagnosis
Z96.692	Finger-joint replacement of left hand	ICD-10-CM	Diagnosis
Z96.693	Finger-joint replacement, bilateral	ICD-10-CM	Diagnosis
Z96.698	Presence of other orthopedic joint implants	ICD-10-CM	Diagnosis
Z96.7	Presence of other bone and tendon implants	ICD-10-CM	Diagnosis
ORQE0ZZ	Repair Right Sternoclavicular Joint, Open Approach	ICD-10-PCS	Procedure
ORQE3ZZ	Repair Right Sternoclavicular Joint, Percutaneous Approach	ICD-10-PCS	Procedure
ORQE4ZZ	Repair Right Sternoclavicular Joint, Percutaneous Endoscopic Approach	ICD-10-PCS	Procedure
ORQEXZZ	Repair Right Sternoclavicular Joint, External Approach	ICD-10-PCS	Procedure
ORQF0ZZ	Repair Left Sternoclavicular Joint, Open Approach	ICD-10-PCS	Procedure
ORQF3ZZ	Repair Left Sternoclavicular Joint, Percutaneous Approach	ICD-10-PCS	Procedure
ORQF4ZZ	Repair Left Sternoclavicular Joint, Percutaneous Endoscopic Approach	ICD-10-PCS	Procedure
ORQFXZZ	Repair Left Sternoclavicular Joint, External Approach	ICD-10-PCS	Procedure
ORQGOZZ	Repair Right Acromioclavicular Joint, Open Approach	ICD-10-PCS	Procedure
ORQG3ZZ	Repair Right Acromioclavicular Joint, Percutaneous Approach	ICD-10-PCS	Procedure
0RQG4ZZ	Repair Right Acromioclavicular Joint, Percutaneous Endoscopic Approach	ICD-10-PCS	Procedure
ORQGXZZ	Repair Right Acromioclavicular Joint, External Approach	ICD-10-PCS	Procedure
ORQHOZZ	Repair Left Acromioclavicular Joint, Open Approach	ICD-10-PCS	Procedure
ORQH3ZZ	Repair Left Acromioclavicular Joint, Percutaneous Approach	ICD-10-PCS	Procedure
ORQH4ZZ	Repair Left Acromioclavicular Joint, Percutaneous Approach	ICD-10-PCS	Procedure
ORQHXZZ	Repair Left Acromioclavicular Joint, External Approach	ICD-10-PCS	Procedure
ORQJOZZ	Repair Right Shoulder Joint, Open Approach	ICD-10-PCS	Procedure
ORQJ3ZZ	Repair Right Shoulder Joint, Percutaneous Approach	ICD-10-PCS	Procedure
ORQJ4ZZ	Repair Right Shoulder Joint, Percutaneous Endoscopic Approach	ICD-10-PCS	Procedure
ORQJXZZ	Repair Right Shoulder Joint, External Approach	ICD-10-PCS	Procedure
ORQKOZZ	Repair Left Shoulder Joint, Open Approach	ICD-10-PCS	Procedure
ORQK3ZZ	Repair Left Shoulder Joint, Percutaneous Approach	ICD-10-PCS	Procedure
ORQK4ZZ	Repair Left Shoulder Joint, Percutaneous Endoscopic Approach	ICD-10-PCS	Procedure
ORQK4ZZ	Repair Left Shoulder Joint, External Approach	ICD-10-PCS	Procedure
	Repair Right Elbow Joint, Open Approach		Procedure
ORQL0ZZ		ICD-10-PCS	Procedure
ORQL3ZZ	Repair Right Elbow Joint, Percutaneous Approach Repair Right Elbow Joint, Percutaneous Endoscopic Approach	ICD-10-PCS	Procedure
ORQL4ZZ		ICD-10-PCS	
ORQLXZZ	Repair Right Elbow Joint, External Approach	ICD-10-PCS	Procedure
ORQMOZZ	Repair Left Elbow Joint, Open Approach	ICD-10-PCS	Procedure
ORQM3ZZ	Repair Left Elbow Joint, Percutaneous Approach	ICD-10-PCS	Procedure
ORQM4ZZ	Repair Left Elbow Joint, Percutaneous Endoscopic Approach	ICD-10-PCS	Procedure
ORQMXZZ	Repair Left Elbow Joint, External Approach	ICD-10-PCS	Procedure
ORRE07Z	Replacement of Right Sternoclavicular Joint with Autologous Tissue Substitute, Open Approach	ICD-10-PCS	Procedure



Code	Description	Code Type	Code Category
ORREOJZ	Replacement of Right Sternoclavicular Joint with Synthetic Substitute, Open	ICD-10-PCS	Procedure
ORREOKZ	Replacement of Right Sternoclavicular Joint with Nonautologous Tissue Substitute,	ICD-10-PCS	Procedure
0005077	Open Approach		Duranduura
ORRF07Z	Replacement of Left Sternoclavicular Joint with Autologous Tissue Substitute, Open Approach	ICD-10-PCS	Procedure
ORRFOJZ	Replacement of Left Sternoclavicular Joint with Synthetic Substitute, Open	ICD-10-PCS	Procedure
ORRFOKZ	Replacement of Left Sternoclavicular Joint with Nonautologous Tissue Substitute,	ICD-10-PCS	Procedure
	Open Approach		rioccure
ORRG07Z	Replacement of Right Acromioclavicular Joint with Autologous Tissue Substitute,	ICD-10-PCS	Procedure
	Open Approach		Dueseduus
ORRGOJZ	Replacement of Right Acromioclavicular Joint with Synthetic Substitute, Open	ICD-10-PCS	Procedure
ORRGOKZ	Replacement of Right Acromioclavicular Joint with Nonautologous Tissue Substitute, Open Approach	ICD-10-PCS	Procedure
ORRH07Z	Replacement of Left Acromioclavicular Joint with Autologous Tissue Substitute,	ICD-10-PCS	Procedure
511111072	Open Approach		ribeculie
ORRHOJZ	Replacement of Left Acromioclavicular Joint with Synthetic Substitute, Open	ICD-10-PCS	Procedure
ORRHOKZ	Replacement of Left Acromioclavicular Joint with Nonautologous Tissue Substitute,	ICD-10-PCS	Procedure
	Open Approach		
ORRJ07Z	Replacement of Right Shoulder Joint with Autologous Tissue Substitute, Open	ICD-10-PCS	Procedure
ORRJOJ6	Replacement of Right Shoulder Joint with Synthetic Substitute, Humeral Surface,	ICD-10-PCS	Procedure
	Open Approach		
ORRJOJ7	Replacement of Right Shoulder Joint with Synthetic Substitute, Glenoid Surface,	ICD-10-PCS	Procedure
ORRJOJZ	Open Approach Replacement of Right Shoulder Joint with Synthetic Substitute, Open Approach	ICD-10-PCS	Procedure
ORRJOKZ	Replacement of Right Shoulder Joint with Nonautologous Tissue Substitute, Open Approach	ICD-10-PCS	Procedure
ORRK07Z	Replacement of Left Shoulder Joint with Autologous Tissue Substitute, Open	ICD-10-PCS	Procedure
ORRKOJ6	Replacement of Left Shoulder Joint with Synthetic Substitute, Humeral Surface,	ICD-10-PCS	Procedure
	Open Approach		
ORRKOJ7	Replacement of Left Shoulder Joint with Synthetic Substitute, Glenoid Surface,	ICD-10-PCS	Procedure
ORRKOJZ	Open Approach Replacement of Left Shoulder Joint with Synthetic Substitute, Open Approach	ICD-10-PCS	Procedure
ORRKOKZ	Replacement of Left Shoulder Joint with Nonautologous Tissue Substitute, Open	ICD-10-PCS	Procedure
ORRLO7Z	Replacement of Right Elbow Joint with Autologous Tissue Substitute, Open	ICD-10-PCS	Procedure
ORRLOJZ	Replacement of Right Elbow Joint with Synthetic Substitute, Open Approach	ICD-10-PCS	Procedure
ORRLOKZ	Replacement of Right Elbow Joint with Nonautologous Tissue Substitute, Open	ICD-10-PCS	Procedure
ORRM07Z	Replacement of Left Elbow Joint with Autologous Tissue Substitute, Open Approach		Procedure
511111072	Replacement of Left Libow Joint with Autologous fissue Substitute, Open Approach	100-10-1 05	Trocedure
ORRMOJZ	Replacement of Left Elbow Joint with Synthetic Substitute, Open Approach	ICD-10-PCS	Procedure
ORRMOKZ	Replacement of Left Elbow Joint with Nonautologous Tissue Substitute, Open	ICD-10-PCS	Procedure
ORSE04Z	Reposition Right Sternoclavicular Joint with Internal Fixation Device, Open	ICD-10-PCS	Procedure
ORSEOZZ	Reposition Right Sternoclavicular Joint, Open Approach	ICD-10-PCS	Procedure
ORSF04Z	Reposition Left Sternoclavicular Joint with Internal Fixation Device, Open Approach	ICD-10-PCS	Procedure
ORSFOZZ	Reposition Left Sternoclavicular Joint, Open Approach	ICD-10-PCS	Procedure
	,		



Code	Description	Code Type	Code Category
0RSG04Z	Reposition Right Acromioclavicular Joint with Internal Fixation Device, Open	ICD-10-PCS	Procedure
ORSGOZZ	Reposition Right Acromioclavicular Joint, Open Approach	ICD-10-PCS	Procedure
ORSH04Z	Reposition Left Acromioclavicular Joint with Internal Fixation Device, Open	ICD-10-PCS	Procedure
ORSHOZZ	Reposition Left Acromioclavicular Joint, Open Approach	ICD-10-PCS	Procedure
ORSJ04Z	Reposition Right Shoulder Joint with Internal Fixation Device, Open Approach	ICD-10-PCS	Procedure
ORSJOZZ	Reposition Right Shoulder Joint, Open Approach	ICD-10-PCS	Procedure
ORSK04Z	Reposition Left Shoulder Joint with Internal Fixation Device, Open Approach	ICD-10-PCS	Procedure
ORSKOZZ	Reposition Left Shoulder Joint, Open Approach	ICD-10-PCS	Procedure
ORUE07Z	Supplement Right Sternoclavicular Joint with Autologous Tissue Substitute, Open	ICD-10-PCS	Procedure
ORUEOJZ	Supplement Right Sternoclavicular Joint with Synthetic Substitute, Open Approach	ICD-10-PCS	Procedure
ORUEOKZ	Supplement Right Sternoclavicular Joint with Nonautologous Tissue Substitute, Open Approach	ICD-10-PCS	Procedure
ORUE37Z	Supplement Right Sternoclavicular Joint with Autologous Tissue Substitute, Percutaneous Approach	ICD-10-PCS	Procedure
ORUE3JZ	Supplement Right Sternoclavicular Joint with Synthetic Substitute, Percutaneous	ICD-10-PCS	Procedure
ORUE3KZ	Supplement Right Sternoclavicular Joint with Nonautologous Tissue Substitute, Percutaneous Approach	ICD-10-PCS	Procedure
ORUE47Z	Supplement Right Sternoclavicular Joint with Autologous Tissue Substitute, Percutaneous Endoscopic Approach	ICD-10-PCS	Procedure
ORUE4JZ	Supplement Right Sternoclavicular Joint with Synthetic Substitute, Percutaneous Endoscopic Approach	ICD-10-PCS	Procedure
ORUE4KZ	Supplement Right Sternoclavicular Joint with Nonautologous Tissue Substitute, Percutaneous Endoscopic Approach	ICD-10-PCS	Procedure
ORUF07Z	Supplement Left Sternoclavicular Joint with Autologous Tissue Substitute, Open	ICD-10-PCS	Procedure
ORUFOJZ	Supplement Left Sternoclavicular Joint with Synthetic Substitute, Open Approach	ICD-10-PCS	Procedure
ORUFOKZ	Supplement Left Sternoclavicular Joint with Nonautologous Tissue Substitute, Open Approach	ICD-10-PCS	Procedure
ORUF37Z	Supplement Left Sternoclavicular Joint with Autologous Tissue Substitute, Percutaneous Approach	ICD-10-PCS	Procedure
ORUF3JZ	Supplement Left Sternoclavicular Joint with Synthetic Substitute, Percutaneous	ICD-10-PCS	Procedure
0RUF3KZ	Supplement Left Sternoclavicular Joint with Nonautologous Tissue Substitute,	ICD-10-PCS	Procedure
ORUF47Z	Percutaneous Approach Supplement Left Sternoclavicular Joint with Autologous Tissue Substitute, Percutaneous Endoscopic Approach	ICD-10-PCS	Procedure
ORUF4JZ	Supplement Left Sternoclavicular Joint with Synthetic Substitute, Percutaneous Endoscopic Approach	ICD-10-PCS	Procedure
ORUF4KZ	Supplement Left Sternoclavicular Joint with Nonautologous Tissue Substitute, Percutaneous Endoscopic Approach	ICD-10-PCS	Procedure
0RUG07Z	Supplement Right Acromioclavicular Joint with Autologous Tissue Substitute, Open	ICD-10-PCS	Procedure
ORUGOJZ	Supplement Right Acromioclavicular Joint with Synthetic Substitute, Open	ICD-10-PCS	Procedure
ORUGOKZ	Supplement Right Acromioclavicular Joint with Nonautologous Tissue Substitute,	ICD-10-PCS	Procedure
ORUG37Z	Open Approach Supplement Right Acromioclavicular Joint with Autologous Tissue Substitute,	ICD-10-PCS	Procedure
	Percutaneous Approach		



Code	Description	Code Type	Code Category
0RUG3JZ	Supplement Right Acromioclavicular Joint with Synthetic Substitute, Percutaneous	ICD-10-PCS	Procedure
	Approach		
0RUG3KZ	Supplement Right Acromioclavicular Joint with Nonautologous Tissue Substitute,	ICD-10-PCS	Procedure
	Percutaneous Approach		
0RUG47Z	Supplement Right Acromioclavicular Joint with Autologous Tissue Substitute,	ICD-10-PCS	Procedure
	Percutaneous Endoscopic Approach		
0RUG4JZ	Supplement Right Acromioclavicular Joint with Synthetic Substitute, Percutaneous	ICD-10-PCS	Procedure
	Endoscopic Approach		
0RUG4KZ	Supplement Right Acromioclavicular Joint with Nonautologous Tissue Substitute,	ICD-10-PCS	Procedure
	Percutaneous Endoscopic Approach		
ORUH07Z	Supplement Left Acromioclavicular Joint with Autologous Tissue Substitute, Open	ICD-10-PCS	Procedure
	Approach		
ORUHOJZ	Supplement Left Acromioclavicular Joint with Synthetic Substitute, Open Approach	ICD-10-PCS	Procedure
ORUHOKZ	Supplement Left Acromioclavicular Joint with Nonautologous Tissue Substitute,	ICD-10-PCS	Procedure
	Open Approach		Due e e dume
ORUH37Z	Supplement Left Acromioclavicular Joint with Autologous Tissue Substitute,	ICD-10-PCS	Procedure
דובווווחס	Percutaneous Approach	ICD-10-PCS	Procedure
ORUH3JZ ORUH3KZ	Supplement Left Acromioclavicular Joint with Synthetic Substitute, Percutaneous	ICD-10-PCS	Procedure
υκυποκζ	Supplement Left Acromioclavicular Joint with Nonautologous Tissue Substitute,	ICD-10-PC3	Procedure
0RUH47Z	Percutaneous Approach Supplement Left Acromioclavicular Joint with Autologous Tissue Substitute,	ICD-10-PCS	Procedure
011472	Percutaneous Endoscopic Approach	ICD-10-FC3	FIOCEUUIE
0RUH4JZ	Supplement Left Acromioclavicular Joint with Synthetic Substitute, Percutaneous	ICD-10-PCS	Procedure
011011432	Endoscopic Approach		ribleduie
0RUH4KZ	Supplement Left Acromioclavicular Joint with Nonautologous Tissue Substitute,	ICD-10-PCS	Procedure
UNUTIANZ	Percutaneous Endoscopic Approach		ribeculie
ORUJ07Z	Supplement Right Shoulder Joint with Autologous Tissue Substitute, Open	ICD-10-PCS	Procedure
ORUJOJZ	Supplement Right Shoulder Joint with Synthetic Substitute, Open Approach	ICD-10-PCS	Procedure
ORUJOKZ	Supplement Right Shoulder Joint with Nonautologous Tissue Substitute, Open	ICD-10-PCS	Procedure
		ICD-10-PCS	
ORUJ37Z ORUJ3JZ	Supplement Right Shoulder Joint with Autologous Tissue Substitute, Percutaneous		Procedure Procedure
	Supplement Right Shoulder Joint with Synthetic Substitute, Percutaneous Approach		
ORUJ3KZ	Supplement Right Shoulder Joint with Nonautologous Tissue Substitute,	ICD-10-PCS	Procedure
00111477	Percutaneous Approach		Durandura
ORUJ47Z	Supplement Right Shoulder Joint with Autologous Tissue Substitute, Percutaneous	ICD-10-PCS	Procedure
	Endoscopic Approach		Dueseduus
ORUJ4JZ	Supplement Right Shoulder Joint with Synthetic Substitute, Percutaneous	ICD-10-PCS	Procedure
	Endoscopic Approach		Dueseduus
ORUJ4KZ	Supplement Right Shoulder Joint with Nonautologous Tissue Substitute,	ICD-10-PCS	Procedure
	Percutaneous Endoscopic Approach		Dressedure
ORUK07Z	Supplement Left Shoulder Joint with Autologous Tissue Substitute, Open Approach	ICD-10-PCS	Procedure
ORUKOJZ	Supplement Left Shoulder Joint with Synthetic Substitute, Open Approach	ICD-10-PCS	Procedure
ORUKOKZ	Supplement Left Shoulder Joint with Nonautologous Tissue Substitute, Open	ICD-10-PCS	Procedure
ORUK37Z	Supplement Left Shoulder Joint with Autologous Tissue Substitute, Percutaneous	ICD-10-PCS	Procedure
ORUK3JZ	Supplement Left Shoulder Joint with Synthetic Substitute, Percutaneous Approach	ICD-10-PCS	Procedure



Code	Description	Code Type	Code Category
ORUK3KZ	Supplement Left Shoulder Joint with Nonautologous Tissue Substitute,	ICD-10-PCS	Procedure
	Percutaneous Approach		
ORUK47Z	Supplement Left Shoulder Joint with Autologous Tissue Substitute, Percutaneous	ICD-10-PCS	Procedure
	Endoscopic Approach		
ORUK4JZ	Supplement Left Shoulder Joint with Synthetic Substitute, Percutaneous Endoscopic	ICD-10-PCS	Procedure
0011/01/7	Approach		
ORUK4KZ	Supplement Left Shoulder Joint with Nonautologous Tissue Substitute,	ICD-10-PCS	Procedure
	Percutaneous Endoscopic Approach Supplement Right Elbow Joint with Autologous Tissue Substitute, Open Approach		Dracadura
ORUL07Z	Supplement Right Elbow Joint with Autologous Tissue Substitute, Open Approach	ICD-10-PCS	Procedure
ORULOJZ	Supplement Right Elbow Joint with Synthetic Substitute, Open Approach	ICD-10-PCS	Procedure
ORULOKZ	Supplement Right Elbow Joint with Nonautologous Tissue Substitute, Open	ICD-10-PCS	Procedure
ORUL37Z	Supplement Right Elbow Joint with Autologous Tissue Substitute, Percutaneous	ICD-10-PCS	Procedure
ORUL3JZ	Supplement Right Elbow Joint with Synthetic Substitute, Percutaneous Approach	ICD-10-PCS	Procedure
01102352		100 101 00	rioccure
ORUL3KZ	Supplement Right Elbow Joint with Nonautologous Tissue Substitute, Percutaneous	ICD-10-PCS	Procedure
	Approach		
ORUL47Z	Supplement Right Elbow Joint with Autologous Tissue Substitute, Percutaneous	ICD-10-PCS	Procedure
	Endoscopic Approach		
ORUL4JZ	Supplement Right Elbow Joint with Synthetic Substitute, Percutaneous Endoscopic	ICD-10-PCS	Procedure
	Approach		
ORUL4KZ	Supplement Right Elbow Joint with Nonautologous Tissue Substitute, Percutaneous	ICD-10-PCS	Procedure
	Endoscopic Approach		
ORUM07Z	Supplement Left Elbow Joint with Autologous Tissue Substitute, Open Approach	ICD-10-PCS	Procedure
ORUMOJZ	Supplement Left Elbow Joint with Synthetic Substitute, Open Approach	ICD-10-PCS	Procedure
ORUMOKZ	Supplement Left Elbow Joint with Nonautologous Tissue Substitute, Open Approach		Procedure
ORUM37Z	Supplement Left Elbow Joint with Autologous Tissue Substitute, Open Approach	ICD-10-PCS	Procedure
ORUM3JZ	Supplement Left Elbow Joint with Synthetic Substitute, Percutaneous Approach	ICD-10-PCS	Procedure
0110111352	Supplement Left Libow Joint with Synthetic Substitute, Ferentaneous Approach	100 101 00	rioccure
0RUM3KZ	Supplement Left Elbow Joint with Nonautologous Tissue Substitute, Percutaneous	ICD-10-PCS	Procedure
	Approach		
0RUM47Z	Supplement Left Elbow Joint with Autologous Tissue Substitute, Percutaneous	ICD-10-PCS	Procedure
	Endoscopic Approach		
0RUM4JZ	Supplement Left Elbow Joint with Synthetic Substitute, Percutaneous Endoscopic	ICD-10-PCS	Procedure
	Approach		
ORUM4KZ	Supplement Left Elbow Joint with Nonautologous Tissue Substitute, Percutaneous	ICD-10-PCS	Procedure
	Endoscopic Approach		
0SR9019	Replacement of Right Hip Joint with Metal Synthetic Substitute, Cemented, Open	ICD-10-PCS	Procedure
000014	Approach		Duesedure
0SR901A	Replacement of Right Hip Joint with Metal Synthetic Substitute, Uncemented, Open	ICD-10-PCS	Procedure
0SR901Z	Approach Replacement of Right Hip Joint with Metal Synthetic Substitute, Open Approach	ICD-10-PCS	Procedure
USINGUIZ	Replacement of hight hip joint with weld synthetic substitute, Open Approach	10-10-203	FIOLEUUIE
0SR9029	Replacement of Right Hip Joint with Metal on Polyethylene Synthetic Substitute,	ICD-10-PCS	Procedure
	Cemented, Open Approach		
0SR902A	Replacement of Right Hip Joint with Metal on Polyethylene Synthetic Substitute,	ICD-10-PCS	Procedure



Code	Description	Code Type	Code Category
0SR902Z	Replacement of Right Hip Joint with Metal on Polyethylene Synthetic Substitute,	ICD-10-PCS	Procedure
	Open Approach		
0SR9039	Replacement of Right Hip Joint with Ceramic Synthetic Substitute, Cemented, Open	ICD-10-PCS	Procedure
	Approach		
0SR903A	Replacement of Right Hip Joint with Ceramic Synthetic Substitute, Uncemented,	ICD-10-PCS	Procedure
	Open Approach		
0SR903Z	Replacement of Right Hip Joint with Ceramic Synthetic Substitute, Open Approach	ICD-10-PCS	Procedure
0SR9049	Replacement of Right Hip Joint with Ceramic on Polyethylene Synthetic Substitute,	ICD-10-PCS	Procedure
	Cemented, Open Approach		
0SR904A	Replacement of Right Hip Joint with Ceramic on Polyethylene Synthetic Substitute,	ICD-10-PCS	Procedure
	Uncemented, Open Approach		
0SR904Z	Replacement of Right Hip Joint with Ceramic on Polyethylene Synthetic Substitute,	ICD-10-PCS	Procedure
000077	Open Approach		Duranadama
0SR907Z	Replacement of Right Hip Joint with Autologous Tissue Substitute, Open Approach	ICD-10-PCS	Procedure
0SR90J9	Replacement of Right Hip Joint with Synthetic Substitute, Cemented, Open	ICD-10-PCS	Procedure
0313013	Approach	100-10-103	FIOCEDUIE
0SR90JA	Replacement of Right Hip Joint with Synthetic Substitute, Uncemented, Open	ICD-10-PCS	Procedure
	Approach	100-10-1 05	ribleddie
0SR90JZ	Replacement of Right Hip Joint with Synthetic Substitute, Open Approach	ICD-10-PCS	Procedure
OSR90KZ	Replacement of Right Hip Joint with Nonautologous Tissue Substitute, Open	ICD-10-PCS	Procedure
	Approach		
0SRA009	Replacement of Right Hip Joint, Acetabular Surface with Polyethylene Synthetic	ICD-10-PCS	Procedure
	Substitute, Cemented, Open Approach		
0SRA00A	Replacement of Right Hip Joint, Acetabular Surface with Polyethylene Synthetic	ICD-10-PCS	Procedure
	Substitute, Uncemented, Open Approach		
0SRA00Z	Replacement of Right Hip Joint, Acetabular Surface with Polyethylene Synthetic	ICD-10-PCS	Procedure
	Substitute, Open Approach		
OSRA019	Replacement of Right Hip Joint, Acetabular Surface with Metal Synthetic Substitute,	ICD-10-PCS	Procedure
	Cemented, Open Approach		
OSRA01A	Replacement of Right Hip Joint, Acetabular Surface with Metal Synthetic Substitute,	ICD-10-PCS	Procedure
	Uncemented, Open Approach		
0SRA01Z	Replacement of Right Hip Joint, Acetabular Surface with Metal Synthetic Substitute,	ICD-10-PCS	Procedure
	Open Approach		
0SRA039	Replacement of Right Hip Joint, Acetabular Surface with Ceramic Synthetic	ICD-10-PCS	Procedure
	Substitute, Cemented, Open Approach		
OSRA03A	Replacement of Right Hip Joint, Acetabular Surface with Ceramic Synthetic	ICD-10-PCS	Procedure
	Substitute, Uncemented, Open Approach		
0SRA03Z	Replacement of Right Hip Joint, Acetabular Surface with Ceramic Synthetic	ICD-10-PCS	Procedure
	Substitute, Open Approach		
OSRA07Z	Replacement of Right Hip Joint, Acetabular Surface with Autologous Tissue	ICD-10-PCS	Procedure
	Substitute, Open Approach		
OSRA0J9	Replacement of Right Hip Joint, Acetabular Surface with Synthetic Substitute,	ICD-10-PCS	Procedure
	Cemented, Open Approach Deala search of Dialat Line Jaint, Asstalada Surface with Surthatic Substitute		Duese
OSRAOJA	Replacement of Right Hip Joint, Acetabular Surface with Synthetic Substitute,	ICD-10-PCS	Procedure
	Uncemented, Open Approach		



Code	Description	Code Type	Code Category
OSRAOJZ	Replacement of Right Hip Joint, Acetabular Surface with Synthetic Substitute, Open	ICD-10-PCS	Procedure
OSRAOKZ	Approach Replacement of Right Hip Joint, Acetabular Surface with Nonautologous Tissue Substitute, Open Approach	ICD-10-PCS	Procedure
OSRB019	Replacement of Left Hip Joint with Metal Synthetic Substitute, Cemented, Open Approach	ICD-10-PCS	Procedure
OSRB01A	Replacement of Left Hip Joint with Metal Synthetic Substitute, Uncemented, Open Approach	ICD-10-PCS	Procedure
OSRB01Z	Replacement of Left Hip Joint with Metal Synthetic Substitute, Open Approach	ICD-10-PCS	Procedure
OSRB029	Replacement of Left Hip Joint with Metal on Polyethylene Synthetic Substitute, Cemented, Open Approach	ICD-10-PCS	Procedure
0SRB02A	Replacement of Left Hip Joint with Metal on Polyethylene Synthetic Substitute, Uncemented, Open Approach	ICD-10-PCS	Procedure
OSRB02Z	Replacement of Left Hip Joint with Metal on Polyethylene Synthetic Substitute, Open Approach	ICD-10-PCS	Procedure
OSRB039	Replacement of Left Hip Joint with Ceramic Synthetic Substitute, Cemented, Open Approach	ICD-10-PCS	Procedure
OSRB03A	Replacement of Left Hip Joint with Ceramic Synthetic Substitute, Uncemented, Open Approach	ICD-10-PCS	Procedure
OSRB03Z	Replacement of Left Hip Joint with Ceramic Synthetic Substitute, Open Approach	ICD-10-PCS	Procedure
OSRB049	Replacement of Left Hip Joint with Ceramic on Polyethylene Synthetic Substitute, Cemented, Open Approach	ICD-10-PCS	Procedure
0SRB04A	Replacement of Left Hip Joint with Ceramic on Polyethylene Synthetic Substitute, Uncemented, Open Approach	ICD-10-PCS	Procedure
0SRB04Z	Replacement of Left Hip Joint with Ceramic on Polyethylene Synthetic Substitute, Open Approach	ICD-10-PCS	Procedure
OSRB07Z	Replacement of Left Hip Joint with Autologous Tissue Substitute, Open Approach	ICD-10-PCS	Procedure
OSRBOJ9	Replacement of Left Hip Joint with Synthetic Substitute, Cemented, Open Approach	ICD-10-PCS	Procedure
OSRBOJA	Replacement of Left Hip Joint with Synthetic Substitute, Uncemented, Open Approach	ICD-10-PCS	Procedure
OSRBOJZ	Replacement of Left Hip Joint with Synthetic Substitute, Open Approach	ICD-10-PCS	Procedure
OSRBOKZ	Replacement of Left Hip Joint with Nonautologous Tissue Substitute, Open Approach	ICD-10-PCS	Procedure
0SRC07Z	Replacement of Right Knee Joint with Autologous Tissue Substitute, Open Approach	ICD-10-PCS	Procedure
OSRCOJ9	Replacement of Right Knee Joint with Synthetic Substitute, Cemented, Open Approach	ICD-10-PCS	Procedure
OSRCOJA	Replacement of Right Knee Joint with Synthetic Substitute, Uncemented, Open Approach	ICD-10-PCS	Procedure
OSRCOJZ	Replacement of Right Knee Joint with Synthetic Substitute, Open Approach	ICD-10-PCS	Procedure
0SRC0KZ	Replacement of Right Knee Joint with Nonautologous Tissue Substitute, Open Approach	ICD-10-PCS	Procedure
OSRCOL9	Replacement of Right Knee Joint with Unicondylar Synthetic Substitute, Cemented, Open Approach	ICD-10-PCS	Procedure



Code	Description	Code Type	Code Category
OSRCOLA	Replacement of Right Knee Joint with Unicondylar Synthetic Substitute,	ICD-10-PCS	Procedure
	Uncemented, Open Approach		
OSRCOLZ	Replacement of Right Knee Joint with Unicondylar Synthetic Substitute, Open	ICD-10-PCS	Procedure
	Approach		
0SRD07Z	Replacement of Left Knee Joint with Autologous Tissue Substitute, Open Approach	ICD-10-PCS	Procedure
OSRD0J9	Replacement of Left Knee Joint with Synthetic Substitute, Cemented, Open	ICD-10-PCS	Procedure
	Approach		
OSRDOJA	Replacement of Left Knee Joint with Synthetic Substitute, Uncemented, Open	ICD-10-PCS	Procedure
	Approach		
OSRDOJZ	Replacement of Left Knee Joint with Synthetic Substitute, Open Approach	ICD-10-PCS	Procedure
OSRDOKZ	Replacement of Left Knee Joint with Nonautologous Tissue Substitute, Open	ICD-10-PCS	Procedure
	Approach		Due e e duue
OSRDOL9	Replacement of Left Knee Joint with Unicondylar Synthetic Substitute, Cemented,	ICD-10-PCS	Procedure
	Open Approach Bankagment of Loft Knog Joint with Unicondular Synthetic Syntheticute	ICD-10-PCS	Drocoduro
OSRDOLA	Replacement of Left Knee Joint with Unicondylar Synthetic Substitute,	ICD-10-PCS	Procedure
OSRDOLZ	Uncemented, Open Approach Replacement of Left Knee Joint with Unicondylar Synthetic Substitute, Open	ICD-10-PCS	Procedure
USINDULZ	Approach	100-10-103	FIOCEDUIE
OSRE009	Replacement of Left Hip Joint, Acetabular Surface with Polyethylene Synthetic	ICD-10-PCS	Procedure
OSILEOUS	Substitute, Cemented, Open Approach	100 101 00	Troccoure
OSREOOA	Replacement of Left Hip Joint, Acetabular Surface with Polyethylene Synthetic	ICD-10-PCS	Procedure
	Substitute, Uncemented, Open Approach		
OSREOOZ	Replacement of Left Hip Joint, Acetabular Surface with Polyethylene Synthetic	ICD-10-PCS	Procedure
	Substitute, Open Approach		
OSRE019	Replacement of Left Hip Joint, Acetabular Surface with Metal Synthetic Substitute,	ICD-10-PCS	Procedure
	Cemented, Open Approach		
OSRE01A	Replacement of Left Hip Joint, Acetabular Surface with Metal Synthetic Substitute,	ICD-10-PCS	Procedure
	Uncemented, Open Approach		
OSRE01Z	Replacement of Left Hip Joint, Acetabular Surface with Metal Synthetic Substitute,	ICD-10-PCS	Procedure
	Open Approach		
OSRE039	Replacement of Left Hip Joint, Acetabular Surface with Ceramic Synthetic	ICD-10-PCS	Procedure
	Substitute, Cemented, Open Approach		
OSREO3A	Replacement of Left Hip Joint, Acetabular Surface with Ceramic Synthetic	ICD-10-PCS	Procedure
	Substitute, Uncemented, Open Approach		
OSRE03Z	Replacement of Left Hip Joint, Acetabular Surface with Ceramic Synthetic	ICD-10-PCS	Procedure
0005077	Substitute, Open Approach		
OSRE07Z	Replacement of Left Hip Joint, Acetabular Surface with Autologous Tissue	ICD-10-PCS	Procedure
	Substitute, Open Approach Replacement of Left Hip Joint, Acetabular Surface with Synthetic Substitute,		Drocoduro
OSREOJ9	Cemented, Open Approach	ICD-10-PCS	Procedure
	Replacement of Left Hip Joint, Acetabular Surface with Synthetic Substitute,		Procedure
OSREOJA	Uncemented, Open Approach	ICD-10-PCS	FIOLEUUIE
OSREOJZ	Replacement of Left Hip Joint, Acetabular Surface with Synthetic Substitute, Open	ICD-10-PCS	Procedure
ODIVEOJE	Approach	10-10-103	FIOLEGUIE
OSREOKZ	Replacement of Left Hip Joint, Acetabular Surface with Nonautologous Tissue	ICD-10-PCS	Procedure
SUNCONE	Substitute, Open Approach		rioccure



Code	Description	Code Type	Code Category
0SRF07Z	Replacement of Right Ankle Joint with Autologous Tissue Substitute, Open	ICD-10-PCS	Procedure
	Approach		
OSRF0J9	Replacement of Right Ankle Joint with Synthetic Substitute, Cemented, Open	ICD-10-PCS	Procedure
	Approach		
OSRFOJA	Replacement of Right Ankle Joint with Synthetic Substitute, Uncemented, Open	ICD-10-PCS	Procedure
	Approach		
OSRFOJZ	Replacement of Right Ankle Joint with Synthetic Substitute, Open Approach	ICD-10-PCS	Procedure
OSRFOKZ	Replacement of Right Ankle Joint with Nonautologous Tissue Substitute, Open	ICD-10-PCS	Procedure
	Approach		
0SRG07Z	Replacement of Left Ankle Joint with Autologous Tissue Substitute, Open Approach	ICD-10-PCS	Procedure
0SRG0J9	Replacement of Left Ankle Joint with Synthetic Substitute, Cemented, Open	ICD-10-PCS	Procedure
	Approach		
OSRGOJA	Replacement of Left Ankle Joint with Synthetic Substitute, Uncemented, Open	ICD-10-PCS	Procedure
	Approach		
OSRGOJZ	Replacement of Left Ankle Joint with Synthetic Substitute, Open Approach	ICD-10-PCS	Procedure
OSRGOKZ	Replacement of Left Ankle Joint with Nonautologous Tissue Substitute, Open	ICD-10-PCS	Procedure
	Approach		
0SRH07Z	Replacement of Right Tarsal Joint with Autologous Tissue Substitute, Open	ICD-10-PCS	Procedure
	Approach		
OSRHOJZ	Replacement of Right Tarsal Joint with Synthetic Substitute, Open Approach	ICD-10-PCS	Procedure
OSRHOKZ	Replacement of Right Tarsal Joint with Nonautologous Tissue Substitute, Open	ICD-10-PCS	Procedure
	Approach		
0SRJ07Z	Replacement of Left Tarsal Joint with Autologous Tissue Substitute, Open Approach	ICD-10-PCS	Procedure
OSRJOJZ	Replacement of Left Tarsal Joint with Synthetic Substitute, Open Approach	ICD-10-PCS	Procedure
OSRJOKZ	Replacement of Left Tarsal Joint with Nonautologous Tissue Substitute, Open	ICD-10-PCS	Procedure
	Approach		
OSRK07Z	Replacement of Right Metatarsal-Tarsal Joint with Autologous Tissue Substitute,	ICD-10-PCS	Procedure
	Open Approach		
OSRKOJZ	Replacement of Right Metatarsal-Tarsal Joint with Synthetic Substitute, Open	ICD-10-PCS	Procedure
	Approach		
OSRKOKZ	Replacement of Right Metatarsal-Tarsal Joint with Nonautologous Tissue	ICD-10-PCS	Procedure
	Substitute, Open Approach		
0SRL07Z	Replacement of Left Metatarsal-Tarsal Joint with Autologous Tissue Substitute,	ICD-10-PCS	Procedure
	Open Approach		
OSRLOJZ	Replacement of Left Metatarsal-Tarsal Joint with Synthetic Substitute, Open	ICD-10-PCS	Procedure
	Approach		
OSRLOKZ	Replacement of Left Metatarsal-Tarsal Joint with Nonautologous Tissue Substitute,	ICD-10-PCS	Procedure
	Open Approach		
0SRM07Z	Replacement of Right Metatarsal-Phalangeal Joint with Autologous Tissue	ICD-10-PCS	Procedure
	Substitute, Open Approach		
OSRMOJZ	Replacement of Right Metatarsal-Phalangeal Joint with Synthetic Substitute, Open	ICD-10-PCS	Procedure
CONTROL	Approach		rioccuare
OSRMOKZ	Replacement of Right Metatarsal-Phalangeal Joint with Nonautologous Tissue	ICD-10-PCS	Procedure
	Substitute, Open Approach		i i occuric
0SRN07Z	Replacement of Left Metatarsal-Phalangeal Joint with Autologous Tissue Substitute,	ICD-10-PCS	Procedure
5511107 <i>L</i>	Open Approach		i i occuric



OSRNOJZ OSRNOKZ OSRPO7Z	Replacement of Left Metatarsal-Phalangeal Joint with Synthetic Substitute, Open Approach	ICD-10-PCS	Code Category Procedure
	Approach		
	Replacement of Left Metatarsal-Phalangeal Joint with Nonautologous Tissue	ICD-10-PCS	Procedure
0500077	Substitute, Open Approach		
0311-072	Replacement of Right Toe Phalangeal Joint with Autologous Tissue Substitute, Open	ICD-10-PCS	Procedure
	Approach		
OSRPOJZ	Replacement of Right Toe Phalangeal Joint with Synthetic Substitute, Open	ICD-10-PCS	Procedure
	Approach		- ·
OSRPOKZ	Replacement of Right Toe Phalangeal Joint with Nonautologous Tissue Substitute,	ICD-10-PCS	Procedure
0000077	Open Approach		
0SRQ07Z	Replacement of Left Toe Phalangeal Joint with Autologous Tissue Substitute, Open	ICD-10-PCS	Procedure
000017	Approach		Dreedure
OSRQOJZ	Replacement of Left Toe Phalangeal Joint with Synthetic Substitute, Open Approach	ICD-10-PCS	Procedure
OSRQOKZ	Replacement of Left Toe Phalangeal Joint with Nonautologous Tissue Substitute,	ICD-10-PCS	Procedure
USINQUINZ	Open Approach	100-10-103	FIOCEUUIE
0SRR019	Replacement of Right Hip Joint, Femoral Surface with Metal Synthetic Substitute,	ICD-10-PCS	Procedure
00111015	Cemented, Open Approach		rioccuare
0SRR01A	Replacement of Right Hip Joint, Femoral Surface with Metal Synthetic Substitute,	ICD-10-PCS	Procedure
	Uncemented, Open Approach		
0SRR01Z	Replacement of Right Hip Joint, Femoral Surface with Metal Synthetic Substitute,	ICD-10-PCS	Procedure
	Open Approach		
0SRR039	Replacement of Right Hip Joint, Femoral Surface with Ceramic Synthetic Substitute,	ICD-10-PCS	Procedure
	Cemented, Open Approach		
0SRR03A	Replacement of Right Hip Joint, Femoral Surface with Ceramic Synthetic Substitute,	ICD-10-PCS	Procedure
	Uncemented, Open Approach		
OSRR03Z	Replacement of Right Hip Joint, Femoral Surface with Ceramic Synthetic Substitute,	ICD-10-PCS	Procedure
	Open Approach		
OSRR07Z	Replacement of Right Hip Joint, Femoral Surface with Autologous Tissue Substitute,	ICD-10-PCS	Procedure
	Open Approach		
OSRROJ9	Replacement of Right Hip Joint, Femoral Surface with Synthetic Substitute,	ICD-10-PCS	Procedure
	Cemented, Open Approach		Due es du un
OSRROJA	Replacement of Right Hip Joint, Femoral Surface with Synthetic Substitute,	ICD-10-PCS	Procedure
OSRROJZ	Uncemented, Open Approach Replacement of Right Hip Joint, Femoral Surface with Synthetic Substitute, Open	ICD-10-PCS	Drocoduro
USKRUJZ		ICD-10-PC3	Procedure
OSRROKZ	Approach Replacement of Right Hip Joint, Femoral Surface with Nonautologous Tissue	ICD-10-PCS	Procedure
USIMUKZ	Substitute, Open Approach	100-10-1 05	riocedure
0SRS019	Replacement of Left Hip Joint, Femoral Surface with Metal Synthetic Substitute,	ICD-10-PCS	Procedure
001100120	Cemented, Open Approach		
0SRS01A	Replacement of Left Hip Joint, Femoral Surface with Metal Synthetic Substitute,	ICD-10-PCS	Procedure
	Uncemented, Open Approach		-
0SRS01Z	Replacement of Left Hip Joint, Femoral Surface with Metal Synthetic Substitute,	ICD-10-PCS	Procedure
	Open Approach		
0SRS039	Replacement of Left Hip Joint, Femoral Surface with Ceramic Synthetic Substitute,	ICD-10-PCS	Procedure
	Cemented, Open Approach		
0SRS03A	Replacement of Left Hip Joint, Femoral Surface with Ceramic Synthetic Substitute,	ICD-10-PCS	Procedure
	Uncemented, Open Approach		



Code	Description	Code Type	Code Category
0SRS03Z	Replacement of Left Hip Joint, Femoral Surface with Ceramic Synthetic Substitute,	ICD-10-PCS	Procedure
0SRS07Z	Open Approach Replacement of Left Hip Joint, Femoral Surface with Autologous Tissue Substitute,	ICD-10-PCS	Procedure
OSRSOJ9	Open Approach Replacement of Left Hip Joint, Femoral Surface with Synthetic Substitute,	ICD-10-PCS	Procedure
OSRSOJA	Cemented, Open Approach Replacement of Left Hip Joint, Femoral Surface with Synthetic Substitute,	ICD-10-PCS	Procedure
OSRSOJZ	Uncemented, Open Approach Replacement of Left Hip Joint, Femoral Surface with Synthetic Substitute, Open	ICD-10-PCS	Procedure
0SRS0KZ	Approach Replacement of Left Hip Joint, Femoral Surface with Nonautologous Tissue	ICD-10-PCS	Procedure
OSRT07Z	Substitute, Open Approach Replacement of Right Knee Joint, Femoral Surface with Autologous Tissue	ICD-10-PCS	Procedure
OSRTOJ9	Substitute, Open Approach Replacement of Right Knee Joint, Femoral Surface with Synthetic Substitute,	ICD-10-PCS	Procedure
OSRTOJA	Cemented, Open Approach Replacement of Right Knee Joint, Femoral Surface with Synthetic Substitute,	ICD-10-PCS	Procedure
OSRTOJZ	Uncemented, Open Approach Replacement of Right Knee Joint, Femoral Surface with Synthetic Substitute, Open	ICD-10-PCS	Procedure
OSRTOKZ	Approach Replacement of Right Knee Joint, Femoral Surface with Nonautologous Tissue	ICD-10-PCS	Procedure
0SRU07Z	Substitute, Open Approach Replacement of Left Knee Joint, Femoral Surface with Autologous Tissue Substitute,	ICD-10-PCS	Procedure
OSRU0J9	Open Approach Replacement of Left Knee Joint, Femoral Surface with Synthetic Substitute,	ICD-10-PCS	Procedure
OSRUOJA	Cemented, Open Approach Replacement of Left Knee Joint, Femoral Surface with Synthetic Substitute,	ICD-10-PCS	Procedure
OSRUOJZ	Uncemented, Open Approach Replacement of Left Knee Joint, Femoral Surface with Synthetic Substitute, Open Approach	ICD-10-PCS	Procedure
OSRUOKZ	Replacement of Left Knee Joint, Femoral Surface with Nonautologous Tissue Substitute, Open Approach	ICD-10-PCS	Procedure
0SRV07Z	Replacement of Right Knee Joint, Tibial Surface with Autologous Tissue Substitute, Open Approach	ICD-10-PCS	Procedure
OSRV0J9	Replacement of Right Knee Joint, Tibial Surface with Synthetic Substitute, Cemented, Open Approach	ICD-10-PCS	Procedure
OSRVOJA	Replacement of Right Knee Joint, Tibial Surface with Synthetic Substitute, Uncemented, Open Approach	ICD-10-PCS	Procedure
OSRVOJZ	Replacement of Right Knee Joint, Tibial Surface with Synthetic Substitute, Open Approach	ICD-10-PCS	Procedure
0SRV0KZ	Replacement of Right Knee Joint, Tibial Surface with Nonautologous Tissue Substitute, Open Approach	ICD-10-PCS	Procedure
0SRW07Z	Replacement of Left Knee Joint, Tibial Surface with Autologous Tissue Substitute, Open Approach	ICD-10-PCS	Procedure
OSRW0J9	Replacement of Left Knee Joint, Tibial Surface with Synthetic Substitute, Cemented, Open Approach	ICD-10-PCS	Procedure
OSRWOJA	Replacement of Left Knee Joint, Tibial Surface with Synthetic Substitute, Uncemented, Open Approach	ICD-10-PCS	Procedure



Code	Description	Code Type	Code Category
0SRW0JZ	Replacement of Left Knee Joint, Tibial Surface with Synthetic Substitute, Open	ICD-10-PCS	Procedure
	Approach		
OSRWOKZ	Replacement of Left Knee Joint, Tibial Surface with Nonautologous Tissue	ICD-10-PCS	Procedure
	Substitute, Open Approach		
0SW90JZ	Revision of Synthetic Substitute in Right Hip Joint, Open Approach	ICD-10-PCS	Procedure
0SW93JZ	Revision of Synthetic Substitute in Right Hip Joint, Percutaneous Approach	ICD-10-PCS	Procedure
0SW94JZ	Revision of Synthetic Substitute in Right Hip Joint, Percutaneous Endoscopic	ICD-10-PCS	Procedure
	Approach		
0SWA0JZ	Revision of Synthetic Substitute in Right Hip Joint, Acetabular Surface, Open	ICD-10-PCS	Procedure
	Approach		
0SWA3JZ	Revision of Synthetic Substitute in Right Hip Joint, Acetabular Surface,	ICD-10-PCS	Procedure
	Percutaneous Approach		
0SWA4JZ	Revision of Synthetic Substitute in Right Hip Joint, Acetabular Surface,	ICD-10-PCS	Procedure
	Percutaneous Endoscopic Approach		
OSWBOJZ	Revision of Synthetic Substitute in Left Hip Joint, Open Approach	ICD-10-PCS	Procedure
OSWB3JZ	Revision of Synthetic Substitute in Left Hip Joint, Percutaneous Approach	ICD-10-PCS	Procedure
OSWB4JZ	Revision of Synthetic Substitute in Left Hip Joint, Percutaneous Endoscopic	ICD-10-PCS	Procedure
	Approach		
OSWCOJC	Revision of Synthetic Substitute in Right Knee Joint, Patellar Surface, Open	ICD-10-PCS	Procedure
	Approach		
OSWCOJZ	Revision of Synthetic Substitute in Right Knee Joint, Open Approach	ICD-10-PCS	Procedure
OSWC3JC	Revision of Synthetic Substitute in Right Knee Joint, Patellar Surface, Percutaneous	ICD-10-PCS	Procedure
	Approach		
OSWC3JZ	Revision of Synthetic Substitute in Right Knee Joint, Percutaneous Approach	ICD-10-PCS	Procedure
OSWC4JC	Revision of Synthetic Substitute in Right Knee Joint, Patellar Surface, Percutaneous	ICD-10-PCS	Procedure
	Endoscopic Approach		
0SWC4JZ	Revision of Synthetic Substitute in Right Knee Joint, Percutaneous Endoscopic	ICD-10-PCS	Procedure
	Approach		
OSWDOJC	Revision of Synthetic Substitute in Left Knee Joint, Patellar Surface, Open Approach	ICD-10-PCS	Procedure
OSWD0JZ	Revision of Synthetic Substitute in Left Knee Joint, Open Approach	ICD-10-PCS	Procedure
0SWD3JC	Revision of Synthetic Substitute in Left Knee Joint, Patellar Surface, Percutaneous	ICD-10-PCS	Procedure
	Approach		
0SWD3JZ	Revision of Synthetic Substitute in Left Knee Joint, Percutaneous Approach	ICD-10-PCS	Procedure
0SWD4JC	Revision of Synthetic Substitute in Left Knee Joint, Patellar Surface, Percutaneous	ICD-10-PCS	Procedure
	Endoscopic Approach		
0SWD4JZ	Revision of Synthetic Substitute in Left Knee Joint, Percutaneous Endoscopic	ICD-10-PCS	Procedure
	Approach		- ·
OSWEOJZ	Revision of Synthetic Substitute in Left Hip Joint, Acetabular Surface, Open	ICD-10-PCS	Procedure
	Approach		
OSWE3JZ	Revision of Synthetic Substitute in Left Hip Joint, Acetabular Surface, Percutaneous	ICD-10-PCS	Procedure
	Approach		
OSWE4JZ	Revision of Synthetic Substitute in Left Hip Joint, Acetabular Surface, Percutaneous	ICD-10-PCS	Procedure
0014/50-5	Endoscopic Approach		
OSWFOJZ	Revision of Synthetic Substitute in Right Ankle Joint, Open Approach	ICD-10-PCS	Procedure
OSWF3JZ	Revision of Synthetic Substitute in Right Ankle Joint, Percutaneous Approach	ICD-10-PCS	Procedure
OSWF4JZ	Revision of Synthetic Substitute in Right Ankle Joint, Percutaneous Endoscopic	ICD-10-PCS	Procedure
	Approach		



Code	Description	Code Type	Code Category
0SWG0JZ	Revision of Synthetic Substitute in Left Ankle Joint, Open Approach	ICD-10-PCS	Procedure
0SWG3JZ	Revision of Synthetic Substitute in Left Ankle Joint, Percutaneous Approach	ICD-10-PCS	Procedure
0SWG4JZ	Revision of Synthetic Substitute in Left Ankle Joint, Percutaneous Endoscopic	ICD-10-PCS	Procedure
0014/11017	Approach Bauisian of Superhatia Substitute in Dight Targal Jaint, Onan Approach		Dracadura
OSWH0JZ	Revision of Synthetic Substitute in Right Tarsal Joint, Open Approach	ICD-10-PCS	Procedure
0SWH3JZ	Revision of Synthetic Substitute in Right Tarsal Joint, Percutaneous Approach	ICD-10-PCS	Procedure
0SWH4JZ	Revision of Synthetic Substitute in Right Tarsal Joint, Percutaneous Endoscopic Approach	ICD-10-PCS	Procedure
0SWJ0JZ	Revision of Synthetic Substitute in Left Tarsal Joint, Open Approach	ICD-10-PCS	Procedure
0SWJ3JZ	Revision of Synthetic Substitute in Left Tarsal Joint, Percutaneous Approach	ICD-10-PCS	Procedure
0SWJ4JZ	Revision of Synthetic Substitute in Left Tarsal Joint, Percutaneous Endoscopic	ICD-10-PCS	Procedure
OSWKOJZ	Approach Revision of Synthetic Substitute in Right Metatarsal-Tarsal Joint, Open Approach	ICD-10-PCS	Procedure
0SWK3JZ	Revision of Synthetic Substitute in Right Metatarsal-Tarsal Joint, Percutaneous Approach	ICD-10-PCS	Procedure
OSWK4JZ	Revision of Synthetic Substitute in Right Metatarsal-Tarsal Joint, Percutaneous Endoscopic Approach	ICD-10-PCS	Procedure
OSWLOJZ	Revision of Synthetic Substitute in Left Metatarsal-Tarsal Joint, Open Approach	ICD-10-PCS	Procedure
0SWL3JZ	Revision of Synthetic Substitute in Left Metatarsal-Tarsal Joint, Percutaneous Approach	ICD-10-PCS	Procedure
OSWL4JZ	Revision of Synthetic Substitute in Left Metatarsal-Tarsal Joint, Percutaneous Endoscopic Approach	ICD-10-PCS	Procedure
0SWM0JZ	Revision of Synthetic Substitute in Right Metatarsal-Phalangeal Joint, Open Approach	ICD-10-PCS	Procedure
0SWM3JZ	Revision of Synthetic Substitute in Right Metatarsal-Phalangeal Joint, Percutaneous Approach	ICD-10-PCS	Procedure
0SWM4JZ	Revision of Synthetic Substitute in Right Metatarsal-Phalangeal Joint, Percutaneous Endoscopic Approach	ICD-10-PCS	Procedure
OSWNOJZ	Revision of Synthetic Substitute in Left Metatarsal-Phalangeal Joint, Open Approach	ICD-10-PCS	Procedure
0SWN3JZ	Revision of Synthetic Substitute in Left Metatarsal-Phalangeal Joint, Percutaneous Approach	ICD-10-PCS	Procedure
0SWN4JZ	Revision of Synthetic Substitute in Left Metatarsal-Phalangeal Joint, Percutaneous Endoscopic Approach	ICD-10-PCS	Procedure
OSWPOJZ	Revision of Synthetic Substitute in Right Toe Phalangeal Joint, Open Approach	ICD-10-PCS	Procedure
0SWP3JZ	Revision of Synthetic Substitute in Right Toe Phalangeal Joint, Percutaneous Approach	ICD-10-PCS	Procedure
OSWP4JZ	Revision of Synthetic Substitute in Right Toe Phalangeal Joint, Percutaneous Endoscopic Approach	ICD-10-PCS	Procedure
0SWQ0JZ	Revision of Synthetic Substitute in Left Toe Phalangeal Joint, Open Approach	ICD-10-PCS	Procedure
0SWQ3JZ	Revision of Synthetic Substitute in Left Toe Phalangeal Joint, Percutaneous	ICD-10-PCS	Procedure
0SWQ4JZ	Approach Revision of Synthetic Substitute in Left Toe Phalangeal Joint, Percutaneous Endoscopic Approach	ICD-10-PCS	Procedure



Code	Description	Code Type	Code Category
OSWROJZ	Revision of Synthetic Substitute in Right Hip Joint, Femoral Surface, Open Approach		Procedure
0SWR3JZ	Revision of Synthetic Substitute in Right Hip Joint, Femoral Surface, Percutaneous	ICD-10-PCS	Procedure
0SWR4JZ	Approach Revision of Synthetic Substitute in Right Hip Joint, Femoral Surface, Percutaneous Endoscopic Approach	ICD-10-PCS	Procedure
0SWS0JZ	Revision of Synthetic Substitute in Left Hip Joint, Femoral Surface, Open Approach	ICD-10-PCS	Procedure
0SWS3JZ	Revision of Synthetic Substitute in Left Hip Joint, Femoral Surface, Percutaneous Approach	ICD-10-PCS	Procedure
0SWS4JZ	Revision of Synthetic Substitute in Left Hip Joint, Femoral Surface, Percutaneous Endoscopic Approach	ICD-10-PCS	Procedure
0SWT0JZ	Revision of Synthetic Substitute in Right Knee Joint, Femoral Surface, Open Approach	ICD-10-PCS	Procedure
0SWT3JZ	Revision of Synthetic Substitute in Right Knee Joint, Femoral Surface, Percutaneous Approach	ICD-10-PCS	Procedure
0SWT4JZ	Revision of Synthetic Substitute in Right Knee Joint, Femoral Surface, Percutaneous Endoscopic Approach	ICD-10-PCS	Procedure
0SWU0JZ	Revision of Synthetic Substitute in Left Knee Joint, Femoral Surface, Open Approach	ICD-10-PCS	Procedure
0SWU3JZ	Revision of Synthetic Substitute in Left Knee Joint, Femoral Surface, Percutaneous Approach	ICD-10-PCS	Procedure
0SWU4JZ	Revision of Synthetic Substitute in Left Knee Joint, Femoral Surface, Percutaneous Endoscopic Approach	ICD-10-PCS	Procedure
0SWV0JZ	Revision of Synthetic Substitute in Right Knee Joint, Tibial Surface, Open Approach	ICD-10-PCS	Procedure
0SWV3JZ	Revision of Synthetic Substitute in Right Knee Joint, Tibial Surface, Percutaneous Approach	ICD-10-PCS	Procedure
0SWV4JZ	Revision of Synthetic Substitute in Right Knee Joint, Tibial Surface, Percutaneous Endoscopic Approach	ICD-10-PCS	Procedure
0SWW0JZ	Revision of Synthetic Substitute in Left Knee Joint, Tibial Surface, Open Approach	ICD-10-PCS	Procedure
0SWW3JZ	Revision of Synthetic Substitute in Left Knee Joint, Tibial Surface, Percutaneous	ICD-10-PCS	Procedure
0SWW4JZ	Approach Revision of Synthetic Substitute in Left Knee Joint, Tibial Surface, Percutaneous Endoscopic Approach	ICD-10-PCS	Procedure
	Kidney Replacement		
55.6	Transplant of kidney	ICD-9-CM	Diagnosis
55.61	Renal autotransplantation	ICD-9-CM	Diagnosis
55.69	Other kidney transplantation	ICD-9-CM	Diagnosis
996.81	Complications of transplanted kidney	ICD-9-CM	Diagnosis
V42.0	Kidney replaced by transplant	ICD-9-CM	Diagnosis
T86.10	Unspecified complication of kidney transplant	ICD-10-CM	Diagnosis
T86.11	Kidney transplant rejection	ICD-10-CM	Diagnosis
T86.12	Kidney transplant failure	ICD-10-CM	Diagnosis
T86.13	Kidney transplant infection	ICD-10-CM	Diagnosis
T86.19	Other complication of kidney transplant	ICD-10-CM	Diagnosis
Z48.22	Encounter for aftercare following kidney transplant	ICD-10-CM	Diagnosis



Code	Description	Code Type	Code Category
Z94.0	Kidney transplant status	ICD-10-CM	Diagnosis
0TS00ZZ	Reposition Right Kidney, Open Approach	ICD-10-PCS	Procedure
OTS10ZZ	Reposition Left Kidney, Open Approach	ICD-10-PCS	Procedure
0TY00Z0	Transplantation of Right Kidney, Allogeneic, Open Approach	ICD-10-PCS	Procedure
0TY00Z1	Transplantation of Right Kidney, Syngeneic, Open Approach	ICD-10-PCS	Procedure
0TY00Z2	Transplantation of Right Kidney, Zooplastic, Open Approach	ICD-10-PCS	Procedure
0TY10Z0	Transplantation of Left Kidney, Allogeneic, Open Approach	ICD-10-PCS	Procedure
0TY10Z1	Transplantation of Left Kidney, Syngeneic, Open Approach	ICD-10-PCS	Procedure
0TY10Z2	Transplantation of Left Kidney, Zooplastic, Open Approach	ICD-10-PCS	Procedure
	Mitral Stenosis		
394.0	Mitral stenosis	ICD-9-CM	Diagnosis
394.1	Rheumatic mitral insufficiency	ICD-9-CM	Diagnosis
394.2	Mitral stenosis with insufficiency	ICD-9-CM	Diagnosis
396.0	Mitral valve stenosis and aortic valve stenosis	ICD-9-CM	Diagnosis
396.1	Mitral valve stenosis and aortic valve insufficiency	ICD-9-CM	Diagnosis
396.2	Mitral valve insufficiency and aortic valve stenosis	ICD-9-CM	Diagnosis
396.3	Mitral valve insufficiency and aortic valve insufficiency	ICD-9-CM	Diagnosis
746.5	Congenital mitral stenosis	ICD-9-CM	Diagnosis
746.6	Congenital mitral insufficiency	ICD-9-CM	Diagnosis
05.0	Rheumatic mitral stenosis	ICD-10-CM	Diagnosis
05.1	Rheumatic mitral insufficiency	ICD-10-CM	Diagnosis
05.2	Rheumatic mitral stenosis with insufficiency	ICD-10-CM	Diagnosis
08.0	Rheumatic disorders of both mitral and aortic valves	ICD-10-CM	Diagnosis
08.3	Combined rheumatic disorders of mitral, aortic and tricuspid valves	ICD-10-CM	Diagnosis
34.2	Nonrheumatic mitral stenosis	ICD-10-CM	Diagnosis
223.2	Congenital mitral stenosis	ICD-10-CM	Diagnosis
223.3	Congenital mitral insufficiency	ICD-10-CM	Diagnosis
027G04Z	Dilation of Mitral Valve with Drug-eluting Intraluminal Device, Open Approach	ICD-10-PCS	Procedure
027G0DZ	Dilation of Mitral Valve with Intraluminal Device, Open Approach	ICD-10-PCS	Procedure
)27G0ZZ	Dilation of Mitral Valve, Open Approach	ICD-10-PCS	Procedure
2NG0ZZ	Release Mitral Valve, Open Approach	ICD-10-PCS	Procedure
2QG0ZZ	Repair Mitral Valve, Open Approach	ICD-10-PCS	Procedure
2VG0ZZ	Restriction of Mitral Valve, Open Approach	ICD-10-PCS	Procedure
	Pulmonary Embolism		
151	Pulmonary embolism and infarction	ICD-9-CM	Diagnosis
1511	latrogenic pulmonary embolism and infarction	ICD-9-CM	Diagnosis
1512	Septic pulmonary embolism	ICD-9-CM	Diagnosis
1519	Other pulmonary embolism and infarction	ICD-9-CM	Diagnosis
26.01	Septic pulmonary embolism with acute cor pulmonale	ICD-10-CM	Diagnosis
26.09	Other pulmonary embolism with acute cor pulmonale	ICD-10-CM	Diagnosis
26.90	Septic pulmonary embolism without acute cor pulmonale	ICD-10-CM	Diagnosis
26.99	Other pulmonary embolism without acute cor pulmonale	ICD-10-CM	Diagnosis
F80.0XXA	Air embolism following infusion, transfusion and therapeutic injection, initial	ICD-10-CM	Diagnosis
T81.718A	encounter Complication of other artery following a procedure, not elsewhere classified, initial encounter	ICD-10-CM	Diagnosis



Code	Description	Code Type	Code Categor
T81.72XA	Complication of vein following a procedure, not elsewhere classified, initial	ICD-10-CM	Diagnosis
	encounter		
T82.817A	Embolism due to cardiac prosthetic devices, implants and grafts, initial encounter	ICD-10-CM	Diagnosis
T82.818A	Embolism due to vascular prosthetic devices, implants and grafts, initial encounter	ICD-10-CM	Diagnosis
	Valve Repair		
33400	REPAIR OF AORTIC VALVE	CPT-4	Procedure
33401	VALVULOPLASTY OPEN	CPT-4	Procedure
33403	VALVULOPLASTY W/CP BYPASS	CPT-4	Procedure
33420	REVISION OF MITRAL VALVE	CPT-4	Procedure
33422	REVISION OF MITRAL VALVE	CPT-4	Procedure
33425	REPAIR OF MITRAL VALVE	CPT-4	Procedure
33426	REPAIR OF MITRAL VALVE	CPT-4	Procedure
33427	REPAIR OF MITRAL VALVE	CPT-4	Procedure
33463	VALVULOPLASTY TRICUSPID	CPT-4	Procedure
33464	VALVULOPLASTY TRICUSPID	CPT-4	Procedure
33465	REPLACE TRICUSPID VALVE	CPT-4	Procedure
33470	REVISION OF PULMONARY VALVE	CPT-4	Procedure
33471	VALVOTOMY PULMONARY VALVE	CPT-4	Procedure
33472	REVISION OF PULMONARY VALVE	CPT-4	Procedure
33474	REVISION OF PULMONARY VALVE	CPT-4	Procedure
92986	REVISION OF AORTIC VALVE	CPT-4	Procedure
92987	REVISION OF MITRAL VALVE	CPT-4	Procedure
92990	REVISION OF PULMONARY VALVE	CPT-4	Procedure
	Valve Replacement		
V42.2	Heart valve replaced by transplant	ICD-9-CM	Diagnosis
V43.3	Heart valve replaced by other means	ICD-9-CM	Diagnosis
352	Open & Othr Replacement Heart Valve	ICD-9-CM	Procedure
3520	Open & Other Repl Uns Heart Valve	ICD-9-CM	Procedure
3521	Open Oth Repl Aortic Valve Tiss Gft	ICD-9-CM	Procedure
3522	Open & Othr Replacemnt Aortic Valve	ICD-9-CM	Procedure
3523	Opn Oth Repl Mitrl Valve Tiss Graft	ICD-9-CM	Procedure
3524	Open & Other Replcemnt Mitral Valve	ICD-9-CM	Procedure
3525	Open Oth Repl Pulm Valve Tiss Graft	ICD-9-CM	Procedure
3526	Open & Other Repl Pulmonary Valve	ICD-9-CM	Procedure
3527	Open & Oth Repl Tv W/Tissue Graft	ICD-9-CM	Procedure
3528	Open & Other Repl Tricuspd Valve	ICD-9-CM	Procedure
33405	Replacement Of Aortic Valve	CPT-4	Procedure
33406	Replacement Of Aortic Valve	CPT-4	Procedure
33410	Replacement Of Aortic Valve	CPT-4	Procedure
33411	Replacement Of Aortic Valve	CPT-4	Procedure
33412	Replacement Of Aortic Valve	CPT-4	Procedure
33413	Replacement Of Aortic Valve	CPT-4	Procedure
33430	Replacement Of Mitral Valve	CPT-4	Procedure
33465	Replace Tricuspid Valve	CPT-4	Procedure
33475	Replacement Pulmonary Valve	CPT-4	Procedure
33496	Repair Prosth Valve Clot	CPT-4	Procedure



Code	Description	Code Type	Code Category
Z95.2	Presence of prosthetic heart valve	ICD-10-CM	Diagnosis
Z95.3	Presence of xenogenic heart valve	ICD-10-CM	Diagnosis
Z95.4	Presence of other heart-valve replacement	ICD-10-CM	Diagnosis
02RF07Z	Replacement of Aortic Valve with Autologous Tissue Substitute, Open Approach	ICD-10-PCS	Procedure
02RF08Z	Replacement of Aortic Valve with Zooplastic Tissue, Open Approach	ICD-10-PCS	Procedure
02RF0JZ	Replacement of Aortic Valve with Synthetic Substitute, Open Approach	ICD-10-PCS	Procedure
02RF0KZ	Replacement of Aortic Valve with Nonautologous Tissue Substitute, Open Approach	ICD-10-PCS	Procedure
02RF47Z	Replacement of Aortic Valve with Autologous Tissue Substitute, Percutaneous Endoscopic Approach	ICD-10-PCS	Procedure
02RF48Z	Replacement of Aortic Valve with Zooplastic Tissue, Percutaneous Endoscopic	ICD-10-PCS	Procedure
02RF4JZ	Replacement of Aortic Valve with Synthetic Substitute, Percutaneous Endoscopic	ICD-10-PCS	Procedure
02RF4KZ	Replacement of Aortic Valve with Nonautologous Tissue Substitute, Percutaneous Endoscopic Approach	ICD-10-PCS	Procedure
02RG07Z	Replacement of Mitral Valve with Autologous Tissue Substitute, Open Approach	ICD-10-PCS	Procedure
02RG08Z	Replacement of Mitral Valve with Zooplastic Tissue, Open Approach	ICD-10-PCS	Procedure
02RG0JZ	Replacement of Mitral Valve with Synthetic Substitute, Open Approach	ICD-10-PCS	Procedure
02RG0KZ	Replacement of Mitral Valve with Nonautologous Tissue Substitute, Open Approach	ICD-10-PCS	Procedure
02RG37Z	Replacement of Mitral Valve with Autologous Tissue Substitute, Percutaneous	ICD-10-PCS	Procedure
02RG38Z	Replacement of Mitral Valve with Zooplastic Tissue, Percutaneous Approach	ICD-10-PCS	Procedure
02RG3JZ	Replacement of Mitral Valve with Synthetic Substitute, Percutaneous Approach	ICD-10-PCS	Procedure
02RG3KZ	Replacement of Mitral Valve with Nonautologous Tissue Substitute, Percutaneous Approach	ICD-10-PCS	Procedure
02RG47Z	Replacement of Mitral Valve with Autologous Tissue Substitute, Percutaneous Endoscopic Approach	ICD-10-PCS	Procedure
02RG48Z	Replacement of Mitral Valve with Zooplastic Tissue, Percutaneous Endoscopic	ICD-10-PCS	Procedure
02RG4JZ	Replacement of Mitral Valve with Synthetic Substitute, Percutaneous Endoscopic	ICD-10-PCS	Procedure
02RG4KZ	Replacement of Mitral Valve with Nonautologous Tissue Substitute, Percutaneous	ICD-10-PCS	Procedure
021104112	Endoscopic Approach		rioccure
02RH07Z	Replacement of Pulmonary Valve with Autologous Tissue Substitute, Open	ICD-10-PCS	Procedure
02RH08Z	Replacement of Pulmonary Valve with Zooplastic Tissue, Open Approach	ICD-10-PCS	Procedure
02RH0JZ	Replacement of Pulmonary Valve with Synthetic Substitute, Open Approach	ICD-10-PCS	Procedure
02RH0KZ	Replacement of Pulmonary Valve with Nonautologous Tissue Substitute, Open	ICD-10-PCS	Procedure
02RH47Z	Replacement of Pulmonary Valve with Autologous Tissue Substitute, Percutaneous Endoscopic Approach	ICD-10-PCS	Procedure
02RH48Z	Replacement of Pulmonary Valve with Zooplastic Tissue, Percutaneous Endoscopic Approach	ICD-10-PCS	Procedure
02RH4JZ	Replacement of Pulmonary Valve with Synthetic Substitute, Percutaneous Endoscopic Approach	ICD-10-PCS	Procedure
02RH4KZ	Replacement of Pulmonary Valve with Nonautologous Tissue Substitute, Percutaneous Endoscopic Approach	ICD-10-PCS	Procedure
02RJ07Z	Replacement of Tricuspid Valve with Autologous Tissue Substitute, Open Approach	ICD-10-PCS	Procedure
02RJ08Z	Replacement of Tricuspid Valve with Zooplastic Tissue, Open Approach	ICD-10-PCS	Procedure



Code	Description	Code Type	Code Category
02RJ0JZ	Replacement of Tricuspid Valve with Synthetic Substitute, Open Approach	ICD-10-PCS	Procedure
02RJ0KZ	Replacement of Tricuspid Valve with Nonautologous Tissue Substitute, Open	ICD-10-PCS	Procedure
02RJ47Z	Replacement of Tricuspid Valve with Autologous Tissue Substitute, Percutaneous	ICD-10-PCS	Procedure
	Endoscopic Approach		
02RJ48Z	Replacement of Tricuspid Valve with Zooplastic Tissue, Percutaneous Endoscopic	ICD-10-PCS	Procedure
02RJ4JZ	Replacement of Tricuspid Valve with Synthetic Substitute, Percutaneous Endoscopic	ICD-10-PCS	Procedure
	Approach		
02RJ4KZ	Replacement of Tricuspid Valve with Nonautologous Tissue Substitute,	ICD-10-PCS	Procedure
	Percutaneous Endoscopic Approach		
X2RF032	Replacement of Aortic Valve using Zooplastic Tissue, Rapid Deployment Technique,	ICD-10-PCS	Procedure
	Open Approach, New Technology Group 2		
X2RF432	Replacement of Aortic Valve using Zooplastic Tissue, Rapid Deployment Technique,	ICD-10-PCS	Procedure
	Percutaneous Endoscopic Approach, New Technology Group 2		



Code	Description	Code Type	Code Category
	Acute Myocardial Infarction		U
410	Acute myocardial infarction	ICD-9-CM	Diagnosis
410.0	Acute myocardial infarction of anterolateral wall	ICD-9-CM	Diagnosis
410.00	Acute myocardial infarction of anterolateral wall, episode of care unspecified	ICD-9-CM	Diagnosis
410.01	Acute myocardial infarction of anterolateral wall, initial episode of care	ICD-9-CM	Diagnosis
410.02	Acute myocardial infarction of anterolateral wall, subsequent episode of care	ICD-9-CM	Diagnosis
410.1	Acute myocardial infarction of other anterior wall	ICD-9-CM	Diagnosis
410.10	Acute myocardial infarction of other anterior wall, episode of care unspecified	ICD-9-CM	Diagnosis
410.11	Acute myocardial infarction of other anterior wall, initial episode of care	ICD-9-CM	Diagnosis
410.12	Acute myocardial infarction of other anterior wall, subsequent episode of care	ICD-9-CM	Diagnosis
410.2	Acute myocardial infarction of inferolateral wall	ICD-9-CM	Diagnosis
410.20	Acute myocardial infarction of inferolateral wall, episode of care unspecified	ICD-9-CM	Diagnosis
410.21	Acute myocardial infarction of inferolateral wall, initial episode of care	ICD-9-CM	Diagnosis
410.22	Acute myocardial infarction of inferolateral wall, subsequent episode of care	ICD-9-CM	Diagnosis
410.3	Acute myocardial infarction of inferoposterior wall	ICD-9-CM	Diagnosis
410.30	Acute myocardial infarction of inferoposterior wall, episode of care unspecified	ICD-9-CM	Diagnosis
410.31	Acute myocardial infarction of inferoposterior wall, initial episode of care	ICD-9-CM	Diagnosis
410.32	Acute myocardial infarction of inferoposterior wall, subsequent episode of care	ICD-9-CM	Diagnosis
410.4	Acute myocardial infarction of other inferior wall	ICD-9-CM	Diagnosis
410.40	Acute myocardial infarction of other inferior wall, episode of care unspecified	ICD-9-CM	Diagnosis
410.41	Acute myocardial infarction of other inferior wall, initial episode of care	ICD-9-CM	Diagnosis
410.42	Acute myocardial infarction of other inferior wall, subsequent episode of care	ICD-9-CM	Diagnosis
410.5	Acute myocardial infarction of other lateral wall	ICD-9-CM	Diagnosis
410.50	Acute myocardial infarction of other lateral wall, episode of care unspecified	ICD-9-CM	Diagnosis
410.51	Acute myocardial infarction of other lateral wall, initial episode of care	ICD-9-CM	Diagnosis
410.52	Acute myocardial infarction of other lateral wall, subsequent episode of care	ICD-9-CM	Diagnosis
410.6	Acute myocardial infarction, true posterior wall infarction	ICD-9-CM	Diagnosis
410.60	Acute myocardial infarction, true posterior wall infarction, episode of care unspecified	ICD-9-CM	Diagnosis
410.61	Acute myocardial infarction, true posterior wall infarction, initial episode of care	ICD-9-CM	Diagnosis
410.62	Acute myocardial infarction, true posterior wall infarction, subsequent episode of care	ICD-9-CM	Diagnosis
410.7	Acute myocardial infarction, subendocardial infarction	ICD-9-CM	Diagnosis
410.70	Acute myocardial infarction, subendocardial infarction, episode of care unspecified	ICD-9-CM	Diagnosis
410.71	Acute myocardial infarction, subendocardial infarction, initial episode of care	ICD-9-CM	Diagnosis
410.72	Acute myocardial infarction, subendocardial infarction, subsequent episode of care	ICD-9-CM	Diagnosis
410.8	Acute myocardial infarction of other specified sites	ICD-9-CM	Diagnosis
410.80	Acute myocardial infarction of other specified sites, episode of care unspecified	ICD-9-CM	Diagnosis
410.81	Acute myocardial infarction of other specified sites, initial episode of care	ICD-9-CM	Diagnosis
410.82	Acute myocardial infarction of other specified sites, subsequent episode of care	ICD-9-CM	Diagnosis
410.9	Acute myocardial infarction, unspecified site	ICD-9-CM	Diagnosis
410.90	Acute myocardial infarction, unspecified site, episode of care unspecified	ICD-9-CM	Diagnosis
410.91	Acute myocardial infarction, unspecified site, initial episode of care	ICD-9-CM	Diagnosis
410.92	Acute myocardial infarction, unspecified site, subsequent episode of care	ICD-9-CM	Diagnosis
121.01	ST elevation (STEMI) myocardial infarction involving left main coronary artery	ICD-10-CM	Diagnosis
121.02	ST elevation (STEMI) myocardial infarction involving left anterior descending coronary	ICD-10-CM	Diagnosis

artery



Code	Description	Code Type	Code Category
121.09	ST elevation (STEMI) myocardial infarction involving other coronary artery of anterior wall	ICD-10-CM	Diagnosis
121.11	ST elevation (STEMI) myocardial infarction involving right coronary artery	ICD-10-CM	Diagnosis
121.19	ST elevation (STEMI) myocardial infarction involving other coronary artery of inferior wall	ICD-10-CM	Diagnosis
121.21	ST elevation (STEMI) myocardial infarction involving left circumflex coronary artery	ICD-10-CM	Diagnosis
121.29	ST elevation (STEMI) myocardial infarction involving other sites	ICD-10-CM	Diagnosis
121.3	ST elevation (STEMI) myocardial infarction of unspecified site	ICD-10-CM	Diagnosis
121.4	Non-ST elevation (NSTEMI) myocardial infarction	ICD-10-CM	Diagnosis
121.9	Acute myocardial infarction, unspecified	ICD-10-CM	Diagnosis
I21.A1	Myocardial infarction type 2	ICD-10-CM	Diagnosis
I21.A9	Other myocardial infarction type	ICD-10-CM	Diagnosis
122.0	Subsequent ST elevation (STEMI) myocardial infarction of anterior wall	ICD-10-CM	Diagnosis
122.1	Subsequent ST elevation (STEMI) myocardial infarction of inferior wall	ICD-10-CM	Diagnosis
122.2	Subsequent non-ST elevation (NSTEMI) myocardial infarction	ICD-10-CM	Diagnosis
122.8	Subsequent ST elevation (STEMI) myocardial infarction of other sites	ICD-10-CM	Diagnosis
122.9	Subsequent ST elevation (STEMI) myocardial infarction of unspecified site	ICD-10-CM	Diagnosis
-	Acute Renal Disease		
584	Acute kidney failure	ICD-9-CM	Diagnosis
584.5	Acute kidney failure with lesion of tubular necrosis	ICD-9-CM	Diagnosis
584.6	Acute kidney failure with lesion of renal cortical necrosis	ICD-9-CM	Diagnosis
584.7	Acute kidney failure with lesion of medullary [papillary] necrosis	ICD-9-CM	Diagnosis
584.8	Acute kidney failure with other specified pathological lesion in kidney	ICD-9-CM	Diagnosis
584.9	Acute kidney failure, unspecified	ICD-9-CM	Diagnosis
N17.0	Acute kidney failure with tubular necrosis	ICD-10-CM	Diagnosis
N17.1	Acute kidney failure with acute cortical necrosis	ICD-10-CM	Diagnosis
N17.2	Acute kidney failure with medullary necrosis	ICD-10-CM	Diagnosis
N17.8	Other acute kidney failure	ICD-10-CM	Diagnosis
N17.9	Acute kidney failure, unspecified	ICD-10-CM	Diagnosis
1117.15	Anticoagulants	100 10 0111	Diagnosis
C9121	Injection, argatroban, per 5 mg	HCPCS	Procedure
J0583	Injection, bivalirudin, 1 mg	HCPCS	Procedure
J1642	Injection, heparin sodium, (heparin lock flush), per 10 units	HCPCS	Procedure
J1644	Injection, Heparin sodium, per 1000 units	HCPCS	Procedure
J1645	Injection, dalteparin sodium, per 2500 IU	HCPCS	Procedure
J1650	Injection, enoxaparin sodium, 10 mg	HCPCS	Procedure
J1652	Injection, fondaparinux sodium, 0.5 mg	HCPCS	Procedure
J1655	Injection, tinzaparin sodium, 1000 IU	HCPCS	Procedure
J1945	Injection, lepirudin, 50 mg	HCPCS	Procedure
J1J4J	Cardiac Ablation		Trocedure
33250	Operative ablation of supraventricular arrhythmogenic focus or pathway (eg, Wolff-	CPT-4	Procedure
	Parkinson-White, atrioventricular node re-entry), tract(s) and/or focus (foci); without		
	cardiopulmonary bypass		
33251	Operative ablation of supraventricular arrhythmogenic focus or pathway (eg, Wolff-	CPT-4	Procedure
20201	Parkinson-White, atrioventricular node re-entry), tract(s) and/or focus (foci); with	U , , , ,	
	cardiopulmonary bypass		
33254	Operative tissue ablation and reconstruction of atria, limited (eg, modified maze	CPT-4	Procedure
55254			roccure
	procedure)		



Code	Description	Code Type	Code Category
33255	Operative tissue ablation and reconstruction of atria, extensive (eg, maze procedure);	CPT-4	Procedure
	without cardiopulmonary bypass		
33256	Operative tissue ablation and reconstruction of atria, extensive (eg, maze procedure); with	CPT-4	Procedure
33257	cardiopulmonary bypass Operative tissue ablation and reconstruction of atria, performed at the time of other	CPT-4	Procedure
55257	cardiac procedure(s), limited (eg, modified maze procedure) (List separately in addition to		Trocedure
	code for primary procedure)		
33258	Operative tissue ablation and reconstruction of atria, performed at the time of other	CPT-4	Procedure
	cardiac procedure(s), extensive (eg, maze procedure), without cardiopulmonary bypass		
	(List separately in addition to code for primary procedure)		
33259	Operative tissue ablation and reconstruction of atria, performed at the time of other	CPT-4	Procedure
	cardiac procedure(s), extensive (eg, maze procedure), with cardiopulmonary bypass (List		
	separately in addition to code for primary procedure)		
33261	Operative ablation of ventricular arrhythmogenic focus with cardiopulmonary bypass	CPT-4	Procedure
33265	Endoscopy, surgical; operative tissue ablation and reconstruction of atria, limited (eg,	CPT-4	Procedure
	modified maze procedure), without cardiopulmonary bypass		
33266	Endoscopy, surgical; operative tissue ablation and reconstruction of atria, extensive (eg,	CPT-4	Procedure
	maze procedure), without cardiopulmonary bypass		
93650	Intracardiac catheter ablation of atrioventricular node function, atrioventricular	CPT-4	Procedure
	conduction for creation of complete heart block, with or without temporary pacemaker		
93651	placement Intracardiac catheter ablation of arrhythmogenic focus; for treatment of supraventricular	CPT-4	Procedure
93031	tachycardia by ablation of fast or slow atrioventricular pathways, accessory	CF 1-4	FIOLEGUIE
	atrioventricular connections or other atrial foci, singly or in combination		
93652	Intracardiac catheter ablation of arrhythmogenic focus; for treatment of ventricular	CPT-4	Procedure
	tachycardia		
C1732	Catheter, electrophysiology, diagnostic/ablation, 3D or vector mapping	HCPCS	Procedure
C1733	Catheter, electrophysiology, diagnostic/ablation, other than 3D or vector mapping, other	HCPCS	Procedure
	than cool-tip		
C2618	Probe/needle, cryoablation	HCPCS	Procedure
C2630	Catheter, electrophysiology, diagnostic/ablation, other than 3D or vector mapping, cool-	HCPCS	Procedure
37.33	tip Excision or destruction of other lesion or tissue of heart, open approach	ICD-9-CM	Procedure
37.33	Excision or destruction of other lesion or tissue of heart, open approach	ICD-9-CIVI	Procedure
02550ZZ	Destruction of Atrial Septum, Open Approach	ICD-10-PCS	
02553ZZ	Destruction of Atrial Septum, Percutaneous Approach	ICD-10-PCS	
02560ZZ	Destruction of Right Atrium, Open Approach	ICD-10-PCS	
02563ZZ	Destruction of Right Atrium, Percutaneous Approach	ICD-10-PCS	Procedure
02570ZZ	Destruction of Left Atrium, Open Approach	ICD-10-PCS	Procedure
02573ZZ	Destruction of Left Atrium, Percutaneous Approach	ICD-10-PCS	
02580ZZ	Destruction of Conduction Mechanism, Open Approach	ICD-10-PCS	
02583ZZ	Destruction of Conduction Mechanism, Percutaneous Approach	ICD-10-PCS	
02590ZZ	Destruction of Chordae Tendineae, Open Approach	ICD-10-PCS	
02593ZZ	Destruction of Chordae Tendineae, Percutaneous Approach	ICD-10-PCS	
025F0ZZ	Destruction of Aortic Valve, Open Approach	ICD-10-PCS	Procedure



Code	Description	Code Type	Code Category	
025F3ZZ	Destruction of Aortic Valve, Percutaneous Approach	ICD-10-PCS		
025G0ZZ	Destruction of Mitral Valve, Open Approach	ICD-10-PCS	Procedure	
025G3ZZ	Destruction of Mitral Valve, Percutaneous Approach	ICD-10-PCS	Procedure	
025H0ZZ	Destruction of Pulmonary Valve, Open Approach	ICD-10-PCS	Procedure	
025H3ZZ	Destruction of Pulmonary Valve, Percutaneous Approach	ICD-10-PCS	Procedure	
025J0ZZ	Destruction of Tricuspid Valve, Open Approach	ICD-10-PCS	Procedure	
025J3ZZ	Destruction of Tricuspid Valve, Percutaneous Approach	ICD-10-PCS	Procedure	
025K0ZZ	Destruction of Right Ventricle, Open Approach	ICD-10-PCS	Procedure	
025K3ZZ	Destruction of Right Ventricle, Percutaneous Approach	ICD-10-PCS	Procedure	
025L0ZZ	Destruction of Left Ventricle, Open Approach	ICD-10-PCS	Procedure	
025L3ZZ	Destruction of Left Ventricle, Percutaneous Approach	ICD-10-PCS	Procedure	
025M0ZZ	Destruction of Ventricular Septum, Open Approach	ICD-10-PCS	Procedure	
025M3ZZ	Destruction of Ventricular Septum, Percutaneous Approach	ICD-10-PCS	Procedure	
02B50ZZ	Excision of Atrial Septum, Open Approach	ICD-10-PCS	Procedure	
02B53ZZ	Excision of Atrial Septum, Percutaneous Approach	ICD-10-PCS	Procedure	
02B60ZZ	Excision of Right Atrium, Open Approach	ICD-10-PCS	Procedure	
02B63ZZ	Excision of Right Atrium, Percutaneous Approach	ICD-10-PCS	Procedure	
02B70ZZ	Excision of Left Atrium, Open Approach	ICD-10-PCS	Procedure	
02B73ZZ	Excision of Left Atrium, Percutaneous Approach	ICD-10-PCS	Procedure	
02B80ZZ	Excision of Conduction Mechanism, Open Approach	ICD-10-PCS	Procedure	
02B83ZZ	Excision of Conduction Mechanism, Percutaneous Approach	ICD-10-PCS	Procedure	
02B90ZZ	Excision of Chordae Tendineae, Open Approach	ICD-10-PCS	Procedure	
02B93ZZ	Excision of Chordae Tendineae, Percutaneous Approach	ICD-10-PCS	Procedure	
02BF0ZZ	Excision of Aortic Valve, Open Approach	ICD-10-PCS	Procedure	
02BF3ZZ	Excision of Aortic Valve, Percutaneous Approach	ICD-10-PCS	Procedure	
02BG0ZZ	Excision of Mitral Valve, Open Approach	ICD-10-PCS	Procedure	
02BG3ZZ	Excision of Mitral Valve, Percutaneous Approach	ICD-10-PCS	Procedure	
02BH0ZZ	Excision of Pulmonary Valve, Open Approach	ICD-10-PCS	Procedure	
02BH3ZZ	Excision of Pulmonary Valve, Percutaneous Approach	ICD-10-PCS	Procedure	
02BJ0ZZ	Excision of Tricuspid Valve, Open Approach	ICD-10-PCS	Procedure	
02BJ3ZZ	Excision of Tricuspid Valve, Percutaneous Approach	ICD-10-PCS	Procedure	
02BK0ZZ	Excision of Right Ventricle, Open Approach	ICD-10-PCS	Procedure	
02BK3ZZ	Excision of Right Ventricle, Percutaneous Approach	ICD-10-PCS	Procedure	
02BL0ZZ	Excision of Left Ventricle, Open Approach	ICD-10-PCS	Procedure	
02BL3ZZ	Excision of Left Ventricle, Percutaneous Approach	ICD-10-PCS	Procedure	
02BM0ZZ	Excision of Ventricular Septum, Open Approach	ICD-10-PCS	Procedure	
02BM3ZZ	Excision of Ventricular Septum, Percutaneous Approach	ICD-10-PCS	Procedure	
02T80ZZ	Resection of Conduction Mechanism, Open Approach	ICD-10-PCS	Procedure	
02T83ZZ	Resection of Conduction Mechanism, Percutaneous Approach	ICD-10-PCS	Procedure	
Cardioversion				
99.61	Atrial cardioversion	ICD-9-CM	Procedure	
99.62	Other electric countershock of heart	ICD-9-CM	Procedure	
5A2204Z	Restoration of Cardiac Rhythm, Single	ICD-10-PCS	Procedure	
92960	Cardioversion, elective, electrical conversion of arrhythmia; external	CPT-4	Procedure	
92961	Cardioversion, elective, electrical conversion of arrhythmia; internal (separate procedure)	CPT-4	Procedure	

Chronic Renal Disease



Code	Description	Code Type	Code Category
585	Chronic kidney disease (CKD)	ICD-9-CM	Diagnosis
585.1	Chronic kidney disease, Stage I	ICD-9-CM	Diagnosis
585.2	Chronic kidney disease, Stage II (mild)	ICD-9-CM	Diagnosis
585.3	Chronic kidney disease, Stage III (moderate)	ICD-9-CM	Diagnosis
585.4	Chronic kidney disease, Stage IV (severe)	ICD-9-CM	Diagnosis
585.5	Chronic kidney disease, Stage V	ICD-9-CM	Diagnosis
585.6	End stage renal disease	ICD-9-CM	Diagnosis
585.9	Chronic kidney disease, unspecified	ICD-9-CM	Diagnosis
586	Unspecified renal failure	ICD-9-CM	Diagnosis
587	Unspecified renal sclerosis	ICD-9-CM	Diagnosis
N18.1	Chronic kidney disease, stage 1	ICD-10-CM	Diagnosis
N18.2	Chronic kidney disease, stage 2 (mild)	ICD-10-CM	Diagnosis
N18.3	Chronic kidney disease, stage 3 (moderate)	ICD-10-CM	Diagnosis
N18.4	Chronic kidney disease, stage 4 (severe)	ICD-10-CM	Diagnosis
N18.5	Chronic kidney disease, stage 5	ICD-10-CM	Diagnosis
N18.6	End stage renal disease	ICD-10-CM	Diagnosis
N18.9	Chronic kidney disease, unspecified	ICD-10-CM	Diagnosis
N19	Unspecified kidney failure	ICD-10-CM	Diagnosis
N26.1	Atrophy of kidney (terminal)	ICD-10-CM	Diagnosis
N26.9	Renal sclerosis, unspecified	ICD-10-CM	Diagnosis
	Coronary Revascularization		
V45.81	Postprocedural aortocoronary bypass status	ICD-9-CM	Diagnosis
V45.82	Postprocedural percutaneous transluminal coronary angioplasty status	ICD-9-CM	Diagnosis
V45.88	Status post administration of tPA (rtPA) in a different facility within the last 24 hours prior to admission to current facility	ICD-9-CM	Diagnosis
Z92.82	Status post administration of tPA (rtPA) in a different facility within the last 24 hours prior	ICD-10-CM	Diagnosis
	to admission to current facility		
Z95.1	Presence of aortocoronary bypass graft	ICD-10-CM	Diagnosis
Z95.5	Presence of coronary angioplasty implant and graft	ICD-10-CM	Diagnosis
Z98.61	Coronary angioplasty status	ICD-10-CM	Diagnosis
00.66	Percutaneous transluminal coronary angioplasty [PTCA]	ICD-9-CM	Procedure
36.0	Removal of coronary artery obstruction and insertion of stent(s)	ICD-9-CM	Procedure
36.03	Open chest coronary artery angioplasty	ICD-9-CM	Procedure
36.04	Intracoronary artery thrombolytic infusion	ICD-9-CM	Procedure
36.06	Insertion of non-drug-eluting coronary artery stent(s)	ICD-9-CM	Procedure
36.07	Insertion of drug-eluting coronary artery stent(s)	ICD-9-CM	Procedure
36.09	Other removal of coronary artery obstruction	ICD-9-CM	Procedure
36.1	Bypass anastomosis for heart revascularization	ICD-9-CM	Procedure
36.10	Aortocoronary bypass for heart revascularization, not otherwise specified	ICD-9-CM	Procedure
36.11	(Aorto)coronary bypass of one coronary artery	ICD-9-CM	Procedure
36.12	(Aorto)coronary bypass of two coronary arteries	ICD-9-CM	Procedure
36.13	(Aorto)coronary bypass of three coronary arteries	ICD-9-CM	Procedure
36.14	(Aorto)coronary bypass of four or more coronary arteries	ICD-9-CM	Procedure
36.15	Single internal mammary-coronary artery bypass	ICD-9-CM	Procedure
36.16	Double internal mammary-coronary artery bypass	ICD-9-CM	Procedure
36.17	Abdominal-coronary artery bypass	ICD-9-CM	Procedure
36.19	Other bypass anastomosis for heart revascularization	ICD-9-CM	Procedure



Code	Description	Code Type	Code Category
36.2	Heart revascularization by arterial implant	ICD-9-CM	Procedure
36.3	Other heart revascularization	ICD-9-CM	Procedure
36.31	Open chest transmyocardial revascularization	ICD-9-CM	Procedure
36.32	Other transmyocardial revascularization	ICD-9-CM	Procedure
36.33	Endoscopic transmyocardial revascularization	ICD-9-CM	Procedure
36.34	Percutaneous transmyocardial revascularization	ICD-9-CM	Procedure
36.39	Other heart revascularization	ICD-9-CM	Procedure
0210083	Bypass Coronary Artery, One Artery from Coronary Artery with Zooplastic Tissue, Open Approach	ICD-10-PCS	Procedure
0210088	Bypass Coronary Artery, One Artery from Right Internal Mammary with Zooplastic Tissue, Open Approach	ICD-10-PCS	Procedure
0210089	Bypass Coronary Artery, One Artery from Left Internal Mammary with Zooplastic Tissue, Open Approach	ICD-10-PCS	Procedure
021008C	Bypass Coronary Artery, One Artery from Thoracic Artery with Zooplastic Tissue, Open Approach	ICD-10-PCS	Procedure
021008F	Bypass Coronary Artery, One Artery from Abdominal Artery with Zooplastic Tissue, Open Approach	ICD-10-PCS	Procedure
021008W	Bypass Coronary Artery, One Artery from Aorta with Zooplastic Tissue, Open Approach	ICD-10-PCS	Procedure
0210093	Bypass Coronary Artery, One Artery from Coronary Artery with Autologous Venous Tissue, Open Approach	ICD-10-PCS	Procedure
0210098	Bypass Coronary Artery, One Artery from Right Internal Mammary with Autologous Venous Tissue, Open Approach	ICD-10-PCS	Procedure
0210099	Bypass Coronary Artery, One Artery from Left Internal Mammary with Autologous Venous Tissue, Open Approach	ICD-10-PCS	Procedure
021009C	Bypass Coronary Artery, One Artery from Thoracic Artery with Autologous Venous Tissue, Open Approach	ICD-10-PCS	Procedure
021009F	Bypass Coronary Artery, One Artery from Abdominal Artery with Autologous Venous Tissue, Open Approach	ICD-10-PCS	Procedure
021009W	Bypass Coronary Artery, One Artery from Aorta with Autologous Venous Tissue, Open Approach	ICD-10-PCS	Procedure
02100A3	Bypass Coronary Artery, One Artery from Coronary Artery with Autologous Arterial Tissue, Open Approach	ICD-10-PCS	Procedure
02100A8	Bypass Coronary Artery, One Artery from Right Internal Mammary with Autologous Arterial Tissue, Open Approach	ICD-10-PCS	Procedure
02100A9	Bypass Coronary Artery, One Artery from Left Internal Mammary with Autologous Arterial Tissue, Open Approach	ICD-10-PCS	Procedure
02100AC	Bypass Coronary Artery, One Artery from Thoracic Artery with Autologous Arterial Tissue, Open Approach	ICD-10-PCS	Procedure
02100AF	Bypass Coronary Artery, One Artery from Abdominal Artery with Autologous Arterial Tissue, Open Approach	ICD-10-PCS	Procedure
02100AW	Bypass Coronary Artery, One Artery from Aorta with Autologous Arterial Tissue, Open Approach	ICD-10-PCS	Procedure
02100J3	Bypass Coronary Artery, One Artery from Coronary Artery with Synthetic Substitute, Open Approach	ICD-10-PCS	Procedure
02100J8	Bypass Coronary Artery, One Artery from Right Internal Mammary with Synthetic Substitute, Open Approach	ICD-10-PCS	Procedure



Code	Description	Code Type	Code Category
02100J9	Bypass Coronary Artery, One Artery from Left Internal Mammary with Synthetic	ICD-10-PCS	
	Substitute, Open Approach		
02100JC	Bypass Coronary Artery, One Artery from Thoracic Artery with Synthetic Substitute, Open	ICD-10-PCS	Procedure
	Approach		
02100JF	Bypass Coronary Artery, One Artery from Abdominal Artery with Synthetic Substitute,	ICD-10-PCS	Procedure
	Open Approach		
02100JW	Bypass Coronary Artery, One Artery from Aorta with Synthetic Substitute, Open Approach	ICD-10-PCS	Procedure
02400//2			Due e e du une
02100K3	Bypass Coronary Artery, One Artery from Coronary Artery with Nonautologous Tissue	ICD-10-PCS	Procedure
02100/0	Substitute, Open Approach		Dracadura
02100K8	Bypass Coronary Artery, One Artery from Right Internal Mammary with Nonautologous	ICD-10-PCS	Procedure
02100K9	Tissue Substitute, Open Approach Bypass Coronary Artery, One Artery from Left Internal Mammary with Nonautologous	ICD-10-PCS	Drocoduro
02100K9		ICD-10-PC3	Procedure
02100KC	Tissue Substitute, Open Approach Bypass Coronary Artery, One Artery from Thoracic Artery with Nonautologous Tissue	ICD-10-PCS	Procedure
02100NC	Substitute, Open Approach	10-10-203	indeduie
02100KF	Bypass Coronary Artery, One Artery from Abdominal Artery with Nonautologous Tissue	ICD-10-PCS	Procedure
021000	Substitute, Open Approach	100-10-203	FIOCEGUIE
02100KW		ICD-10-PCS	Procedure
0210000	Open Approach	100 101 05	rioccuire
02100Z3	Bypass Coronary Artery, One Artery from Coronary Artery, Open Approach	ICD-10-PCS	Procedure
02100Z8	Bypass Coronary Artery, One Artery from Right Internal Mammary, Open Approach	ICD-10-PCS	
02100Z9	Bypass Coronary Artery, One Artery from Left Internal Mammary, Open Approach	ICD-10-PCS	
02100ZC	Bypass Coronary Artery, One Artery from Thoracic Artery, Open Approach	ICD-10-PCS	
02100ZF	Bypass Coronary Artery, One Artery from Abdominal Artery, Open Approach	ICD-10-PCS	
0210344	Bypass Coronary Artery, One Artery from Coronary Vein with Drug-eluting Intraluminal	ICD-10-PCS	
	Device, Percutaneous Approach		
02103D4	Bypass Coronary Artery, One Artery from Coronary Vein with Intraluminal Device,	ICD-10-PCS	Procedure
	Percutaneous Approach		
0210444	Bypass Coronary Artery, One Artery from Coronary Vein with Drug-eluting Intraluminal	ICD-10-PCS	Procedure
	Device, Percutaneous Endoscopic Approach		
0210483	Bypass Coronary Artery, One Artery from Coronary Artery with Zooplastic Tissue,	ICD-10-PCS	Procedure
	Percutaneous Endoscopic Approach		
0210488	Bypass Coronary Artery, One Artery from Right Internal Mammary with Zooplastic Tissue,	ICD-10-PCS	Procedure
	Percutaneous Endoscopic Approach		
0210489	Bypass Coronary Artery, One Artery from Left Internal Mammary with Zooplastic Tissue,	ICD-10-PCS	Procedure
	Percutaneous Endoscopic Approach		
021048C	Bypass Coronary Artery, One Artery from Thoracic Artery with Zooplastic Tissue,	ICD-10-PCS	Procedure
	Percutaneous Endoscopic Approach		
021048F	Bypass Coronary Artery, One Artery from Abdominal Artery with Zooplastic Tissue,	ICD-10-PCS	Procedure
	Percutaneous Endoscopic Approach		
021048W	Bypass Coronary Artery, One Artery from Aorta with Zooplastic Tissue, Percutaneous	ICD-10-PCS	Procedure
	Endoscopic Approach		
0210493	Bypass Coronary Artery, One Artery from Coronary Artery with Autologous Venous Tissue,	ICD-10-PCS	Procedure
	Percutaneous Endoscopic Approach		
0210498	Bypass Coronary Artery, One Artery from Right Internal Mammary with Autologous	ICD-10-PCS	Procedure
	Venous Tissue, Percutaneous Endoscopic Approach		



Code	Description	Code Type	Code Category
0210499	Bypass Coronary Artery, One Artery from Left Internal Mammary with Autologous Venous		
	Tissue, Percutaneous Endoscopic Approach		
021049C	Bypass Coronary Artery, One Artery from Thoracic Artery with Autologous Venous Tissue,	ICD-10-PCS	Procedure
	Percutaneous Endoscopic Approach		
021049F	Bypass Coronary Artery, One Artery from Abdominal Artery with Autologous Venous	ICD-10-PCS	Procedure
	Tissue, Percutaneous Endoscopic Approach		
021049W	Bypass Coronary Artery, One Artery from Aorta with Autologous Venous Tissue,	ICD-10-PCS	Procedure
	Percutaneous Endoscopic Approach		
02104A3	Bypass Coronary Artery, One Artery from Coronary Artery with Autologous Arterial Tissue,	ICD-10-PCS	Procedure
	Percutaneous Endoscopic Approach		
02104A8	Bypass Coronary Artery, One Artery from Right Internal Mammary with Autologous	ICD-10-PCS	Procedure
	Arterial Tissue, Percutaneous Endoscopic Approach		
02104A9	Bypass Coronary Artery, One Artery from Left Internal Mammary with Autologous Arterial	ICD-10-PCS	Procedure
	Tissue, Percutaneous Endoscopic Approach		- ·
02104AC	Bypass Coronary Artery, One Artery from Thoracic Artery with Autologous Arterial Tissue,	ICD-10-PCS	Procedure
	Percutaneous Endoscopic Approach		
02104AF	Bypass Coronary Artery, One Artery from Abdominal Artery with Autologous Arterial	ICD-10-PCS	Procedure
00404004	Tissue, Percutaneous Endoscopic Approach		
02104AW	Bypass Coronary Artery, One Artery from Aorta with Autologous Arterial Tissue,	ICD-10-PCS	Procedure
0240404	Percutaneous Endoscopic Approach		Descalations
02104D4	Bypass Coronary Artery, One Artery from Coronary Vein with Intraluminal Device,	ICD-10-PCS	Procedure
02104J3	Percutaneous Endoscopic Approach	ICD-10-PCS	Drocoduro
02104J3	Bypass Coronary Artery, One Artery from Coronary Artery with Synthetic Substitute,	ICD-10-PCS	Procedure
02104J8	Percutaneous Endoscopic Approach Bypass Coronary Artery, One Artery from Right Internal Mammary with Synthetic	ICD-10-PCS	Procoduro
02104J0	Substitute, Percutaneous Endoscopic Approach	ICD-10-PC3	FIOCEGUIE
02104J9	Bypass Coronary Artery, One Artery from Left Internal Mammary with Synthetic	ICD-10-PCS	Procedure
0210433	Substitute, Percutaneous Endoscopic Approach	100 101 05	rioccuire
02104JC	Bypass Coronary Artery, One Artery from Thoracic Artery with Synthetic Substitute,	ICD-10-PCS	Procedure
0110.00	Percutaneous Endoscopic Approach		
02104JF	Bypass Coronary Artery, One Artery from Abdominal Artery with Synthetic Substitute,	ICD-10-PCS	Procedure
	Percutaneous Endoscopic Approach		
02104JW	Bypass Coronary Artery, One Artery from Aorta with Synthetic Substitute, Percutaneous	ICD-10-PCS	Procedure
	Endoscopic Approach		
02104K3	Bypass Coronary Artery, One Artery from Coronary Artery with Nonautologous Tissue	ICD-10-PCS	Procedure
	Substitute, Percutaneous Endoscopic Approach		
02104K8	Bypass Coronary Artery, One Artery from Right Internal Mammary with Nonautologous	ICD-10-PCS	Procedure
	Tissue Substitute, Percutaneous Endoscopic Approach		
02104K9	Bypass Coronary Artery, One Artery from Left Internal Mammary with Nonautologous	ICD-10-PCS	Procedure
	Tissue Substitute, Percutaneous Endoscopic Approach		
02104KC	Bypass Coronary Artery, One Artery from Thoracic Artery with Nonautologous Tissue	ICD-10-PCS	Procedure
	Substitute, Percutaneous Endoscopic Approach		
02104KF	Bypass Coronary Artery, One Artery from Abdominal Artery with Nonautologous Tissue	ICD-10-PCS	Procedure
	Substitute, Percutaneous Endoscopic Approach		
02104KW	Bypass Coronary Artery, One Artery from Aorta with Nonautologous Tissue Substitute,	ICD-10-PCS	Procedure
	Percutaneous Endoscopic Approach		



Code	Description	Code Type	Code Category
02104Z3	Bypass Coronary Artery, One Artery from Coronary Artery, Percutaneous Endoscopic	ICD-10-PCS	
	Approach		
02104Z8	Bypass Coronary Artery, One Artery from Right Internal Mammary, Percutaneous	ICD-10-PCS	Procedure
	Endoscopic Approach		
02104Z9	Bypass Coronary Artery, One Artery from Left Internal Mammary, Percutaneous	ICD-10-PCS	Procedure
	Endoscopic Approach		
02104ZC	Bypass Coronary Artery, One Artery from Thoracic Artery, Percutaneous Endoscopic	ICD-10-PCS	Procedure
	Approach		
02104ZF	Bypass Coronary Artery, One Artery from Abdominal Artery, Percutaneous Endoscopic	ICD-10-PCS	Procedure
0244002	Approach		Due e e dune
0211083	Bypass Coronary Artery, Two Arteries from Coronary Artery with Zooplastic Tissue, Open	ICD-10-PCS	Procedure
0211088	Approach Bypass Coronary Artery, Two Arteries from Right Internal Mammary with Zooplastic Tissue,		Procedure
0211000	Open Approach	10-10-203	FIOCEUUIE
0211089	Bypass Coronary Artery, Two Arteries from Left Internal Mammary with Zooplastic Tissue,	ICD-10-PCS	Procedure
0211005	Open Approach	100 10 1 00	1 loccutic
021108C	Bypass Coronary Artery, Two Arteries from Thoracic Artery with Zooplastic Tissue, Open	ICD-10-PCS	Procedure
	Approach		
021108F	Bypass Coronary Artery, Two Arteries from Abdominal Artery with Zooplastic Tissue, Open	ICD-10-PCS	Procedure
	Approach		
021108W	Bypass Coronary Artery, Two Arteries from Aorta with Zooplastic Tissue, Open Approach	ICD-10-PCS	Procedure
0211093	Bypass Coronary Artery, Two Arteries from Coronary Artery with Autologous Venous	ICD-10-PCS	Procedure
	Tissue, Open Approach		
0211098	Bypass Coronary Artery, Two Arteries from Right Internal Mammary with Autologous	ICD-10-PCS	Procedure
	Venous Tissue, Open Approach		
0211099	Bypass Coronary Artery, Two Arteries from Left Internal Mammary with Autologous	ICD-10-PCS	Procedure
0211000	Venous Tissue, Open Approach	ICD-10-PCS	Dracadura
021109C	Bypass Coronary Artery, Two Arteries from Thoracic Artery with Autologous Venous Tissue, Open Approach	ICD-10-PC3	Procedure
021109F	Bypass Coronary Artery, Two Arteries from Abdominal Artery with Autologous Venous	ICD-10-PCS	Procedure
0211051	Tissue, Open Approach	100 101 00	rioccutic
021109W		ICD-10-PCS	Procedure
	Approach		
02110A3		ICD-10-PCS	Procedure
	Tissue, Open Approach		
02110A8	Bypass Coronary Artery, Two Arteries from Right Internal Mammary with Autologous	ICD-10-PCS	Procedure
	Arterial Tissue, Open Approach		
02110A9	Bypass Coronary Artery, Two Arteries from Left Internal Mammary with Autologous	ICD-10-PCS	Procedure
	Arterial Tissue, Open Approach		
02110AC		ICD-10-PCS	Procedure
0214045	Tissue, Open Approach		Due ee duure
02110AF	Bypass Coronary Artery, Two Arteries from Abdominal Artery with Autologous Arterial	ICD-10-PCS	Procedure
021100\\/	Tissue, Open Approach Bypass Coronary Artery, Two Arteries from Aorta with Autologous Arterial Tissue, Open	ICD-10-PCS	Proceduro
UZIIUAW	Approach	10-10-203	FILLEUUIE
	Approach		



Code	Description	Code Type	Code Category
02110J3	Bypass Coronary Artery, Two Arteries from Coronary Artery with Synthetic Substitute,	ICD-10-PCS	
	Open Approach		
02110J8	Bypass Coronary Artery, Two Arteries from Right Internal Mammary with Synthetic	ICD-10-PCS	Procedure
	Substitute, Open Approach		
02110J9	Bypass Coronary Artery, Two Arteries from Left Internal Mammary with Synthetic	ICD-10-PCS	Procedure
	Substitute, Open Approach		
02110JC	Bypass Coronary Artery, Two Arteries from Thoracic Artery with Synthetic Substitute,	ICD-10-PCS	Procedure
	Open Approach		
02110JF	Bypass Coronary Artery, Two Arteries from Abdominal Artery with Synthetic Substitute,	ICD-10-PCS	Procedure
02440044	Open Approach	100 40 000	
02110JW	Bypass Coronary Artery, Two Arteries from Aorta with Synthetic Substitute, Open	ICD-10-PCS	Procedure
02110/2	Approach		Drocoduro
02110K3	Bypass Coronary Artery, Two Arteries from Coronary Artery with Nonautologous Tissue	ICD-10-PCS	Procedure
02110K8	Substitute, Open Approach Bypass Coronary Artery, Two Arteries from Right Internal Mammary with Nonautologous	ICD-10-PCS	Procedure
UZIIUKO	Tissue Substitute, Open Approach	10-10-203	FIOCEDUIE
02110K9	Bypass Coronary Artery, Two Arteries from Left Internal Mammary with Nonautologous	ICD-10-PCS	Procedure
0211000	Tissue Substitute, Open Approach	100 101 00	rioccutic
02110KC	Bypass Coronary Artery, Two Arteries from Thoracic Artery with Nonautologous Tissue	ICD-10-PCS	Procedure
	Substitute, Open Approach		
02110KF	Bypass Coronary Artery, Two Arteries from Abdominal Artery with Nonautologous Tissue	ICD-10-PCS	Procedure
	Substitute, Open Approach		
02110KW	Bypass Coronary Artery, Two Arteries from Aorta with Nonautologous Tissue Substitute,	ICD-10-PCS	Procedure
	Open Approach		
02110Z3	Bypass Coronary Artery, Two Arteries from Coronary Artery, Open Approach	ICD-10-PCS	Procedure
02110Z8	Bypass Coronary Artery, Two Arteries from Right Internal Mammary, Open Approach	ICD-10-PCS	Procedure
02110Z9	Bypass Coronary Artery, Two Arteries from Left Internal Mammary, Open Approach	ICD-10-PCS	
02110ZC	Bypass Coronary Artery, Two Arteries from Thoracic Artery, Open Approach	ICD-10-PCS	
02110ZF	Bypass Coronary Artery, Two Arteries from Abdominal Artery, Open Approach	ICD-10-PCS	
0211344	Bypass Coronary Artery, Two Arteries from Coronary Vein with Drug-eluting Intraluminal	ICD-10-PCS	Procedure
	Device, Percutaneous Approach		.
02113D4	Bypass Coronary Artery, Two Arteries from Coronary Vein with Intraluminal Device,	ICD-10-PCS	Procedure
0211444	Percutaneous Approach		Dreeselune
0211444	Bypass Coronary Artery, Two Arteries from Coronary Vein with Drug-eluting Intraluminal	ICD-10-PCS	Procedure
0211483	Device, Percutaneous Endoscopic Approach Bypass Coronary Artery, Two Arteries from Coronary Artery with Zooplastic Tissue,	ICD-10-PCS	Procedure
0211405	Percutaneous Endoscopic Approach	100-10-103	FIOCEDUIE
0211488	Bypass Coronary Artery, Two Arteries from Right Internal Mammary with Zooplastic Tissue,		Procedure
0211400	Percutaneous Endoscopic Approach	100 101 05	rioccuire
0211489	Bypass Coronary Artery, Two Arteries from Left Internal Mammary with Zooplastic Tissue,	ICD-10-PCS	Procedure
5222.05	Percutaneous Endoscopic Approach		
021148C	Bypass Coronary Artery, Two Arteries from Thoracic Artery with Zooplastic Tissue,	ICD-10-PCS	Procedure
	Percutaneous Endoscopic Approach		
021148F	Bypass Coronary Artery, Two Arteries from Abdominal Artery with Zooplastic Tissue,	ICD-10-PCS	Procedure
	Percutaneous Endoscopic Approach		



Code	Description	Code Type	Code Category
021148W	Bypass Coronary Artery, Two Arteries from Aorta with Zooplastic Tissue, Percutaneous	ICD-10-PCS	
	Endoscopic Approach		
0211493	Bypass Coronary Artery, Two Arteries from Coronary Artery with Autologous Venous	ICD-10-PCS	Procedure
	Tissue, Percutaneous Endoscopic Approach		
0211498	Bypass Coronary Artery, Two Arteries from Right Internal Mammary with Autologous	ICD-10-PCS	Procedure
	Venous Tissue, Percutaneous Endoscopic Approach		
0211499	Bypass Coronary Artery, Two Arteries from Left Internal Mammary with Autologous	ICD-10-PCS	Procedure
	Venous Tissue, Percutaneous Endoscopic Approach		
021149C	Bypass Coronary Artery, Two Arteries from Thoracic Artery with Autologous Venous	ICD-10-PCS	Procedure
0044405	Tissue, Percutaneous Endoscopic Approach		
021149F	Bypass Coronary Artery, Two Arteries from Abdominal Artery with Autologous Venous	ICD-10-PCS	Procedure
02444014	Tissue, Percutaneous Endoscopic Approach		Due es dune
021149W	Bypass Coronary Artery, Two Arteries from Aorta with Autologous Venous Tissue,	ICD-10-PCS	Procedure
02114A3	Percutaneous Endoscopic Approach		Drocoduro
UZ114A3	Bypass Coronary Artery, Two Arteries from Coronary Artery with Autologous Arterial	ICD-10-PCS	Procedure
02114A8	Tissue, Percutaneous Endoscopic Approach Bypass Coronary Artery, Two Arteries from Right Internal Mammary with Autologous	ICD-10-PCS	Brocoduro
02114A0	Arterial Tissue, Percutaneous Endoscopic Approach	10-10-203	FIOCEUUIE
02114A9	Bypass Coronary Artery, Two Arteries from Left Internal Mammary with Autologous	ICD-10-PCS	Procedure
02114AJ	Arterial Tissue, Percutaneous Endoscopic Approach	100-10-1 05	Trocedure
02114AC	Bypass Coronary Artery, Two Arteries from Thoracic Artery with Autologous Arterial	ICD-10-PCS	Procedure
02114/(0	Tissue, Percutaneous Endoscopic Approach	100 10 105	rioccuare
02114AF	Bypass Coronary Artery, Two Arteries from Abdominal Artery with Autologous Arterial	ICD-10-PCS	Procedure
0222.00	Tissue, Percutaneous Endoscopic Approach		
02114AW	Bypass Coronary Artery, Two Arteries from Aorta with Autologous Arterial Tissue,	ICD-10-PCS	Procedure
	Percutaneous Endoscopic Approach		
02114D4	Bypass Coronary Artery, Two Arteries from Coronary Vein with Intraluminal Device,	ICD-10-PCS	Procedure
	Percutaneous Endoscopic Approach		
02114J3	Bypass Coronary Artery, Two Arteries from Coronary Artery with Synthetic Substitute,	ICD-10-PCS	Procedure
	Percutaneous Endoscopic Approach		
02114J8	Bypass Coronary Artery, Two Arteries from Right Internal Mammary with Synthetic	ICD-10-PCS	Procedure
	Substitute, Percutaneous Endoscopic Approach		
02114J9	Bypass Coronary Artery, Two Arteries from Left Internal Mammary with Synthetic	ICD-10-PCS	Procedure
	Substitute, Percutaneous Endoscopic Approach		
02114JC	Bypass Coronary Artery, Two Arteries from Thoracic Artery with Synthetic Substitute,	ICD-10-PCS	Procedure
	Percutaneous Endoscopic Approach		
02114JF	Bypass Coronary Artery, Two Arteries from Abdominal Artery with Synthetic Substitute,	ICD-10-PCS	Procedure
	Percutaneous Endoscopic Approach		
02114JW	Bypass Coronary Artery, Two Arteries from Aorta with Synthetic Substitute, Percutaneous	ICD-10-PCS	Procedure
	Endoscopic Approach		
02114K3	Bypass Coronary Artery, Two Arteries from Coronary Artery with Nonautologous Tissue	ICD-10-PCS	Procedure
021144/0	Substitute, Percutaneous Endoscopic Approach		Due ee duure
02114K8	Bypass Coronary Artery, Two Arteries from Right Internal Mammary with Nonautologous	ICD-10-PCS	Procedure
0211440	Tissue Substitute, Percutaneous Endoscopic Approach		Procoduro
02114K9	Bypass Coronary Artery, Two Arteries from Left Internal Mammary with Nonautologous	ICD-10-PCS	FIOLEUUIE
	Tissue Substitute, Percutaneous Endoscopic Approach		



Code	Description	Code Type	Code Category
02114KC	Bypass Coronary Artery, Two Arteries from Thoracic Artery with Nonautologous Tissue	ICD-10-PCS	
	Substitute, Percutaneous Endoscopic Approach		
02114KF	Bypass Coronary Artery, Two Arteries from Abdominal Artery with Nonautologous Tissue	ICD-10-PCS	Procedure
	Substitute, Percutaneous Endoscopic Approach		
02114KW	Bypass Coronary Artery, Two Arteries from Aorta with Nonautologous Tissue Substitute,	ICD-10-PCS	Procedure
	Percutaneous Endoscopic Approach		
02114Z3	Bypass Coronary Artery, Two Arteries from Coronary Artery, Percutaneous Endoscopic	ICD-10-PCS	Procedure
	Approach		
02114Z8	Bypass Coronary Artery, Two Arteries from Right Internal Mammary, Percutaneous	ICD-10-PCS	Procedure
	Endoscopic Approach		
02114Z9	Bypass Coronary Artery, Two Arteries from Left Internal Mammary, Percutaneous	ICD-10-PCS	Procedure
	Endoscopic Approach		
02114ZC	Bypass Coronary Artery, Two Arteries from Thoracic Artery, Percutaneous Endoscopic	ICD-10-PCS	Procedure
	Approach		
02114ZF	Bypass Coronary Artery, Two Arteries from Abdominal Artery, Percutaneous Endoscopic	ICD-10-PCS	Procedure
	Approach		
0212083	Bypass Coronary Artery, Three Arteries from Coronary Artery with Zooplastic Tissue, Open	ICD-10-PCS	Procedure
	Approach		
0212088	Bypass Coronary Artery, Three Arteries from Right Internal Mammary with Zooplastic	ICD-10-PCS	Procedure
	Tissue, Open Approach		
0212089	Bypass Coronary Artery, Three Arteries from Left Internal Mammary with Zooplastic	ICD-10-PCS	Procedure
	Tissue, Open Approach		
021208C	Bypass Coronary Artery, Three Arteries from Thoracic Artery with Zooplastic Tissue, Open	ICD-10-PCS	Procedure
	Approach		
021208F	Bypass Coronary Artery, Three Arteries from Abdominal Artery with Zooplastic Tissue,	ICD-10-PCS	Procedure
02420014	Open Approach		Due e e dune
021208W	Bypass Coronary Artery, Three Arteries from Aorta with Zooplastic Tissue, Open Approach	ICD-10-PCS	Procedure
0212002	Dunace Coronany Artany, Three Artarias from Coronany Artany with Autologous Vanaus		Drocoduro
0212093	Bypass Coronary Artery, Three Arteries from Coronary Artery with Autologous Venous	ICD-10-PCS	Procedure
0212098	Tissue, Open Approach	ICD-10-PCS	Drocoduro
0212098	Bypass Coronary Artery, Three Arteries from Right Internal Mammary with Autologous	ICD-10-PCS	Procedure
0212099	Venous Tissue, Open Approach Bypass Coronary Artery, Three Arteries from Left Internal Mammary with Autologous	ICD-10-PCS	Brocoduro
0212099		ICD-10-PC3	Procedure
021209C	Venous Tissue, Open Approach Bypass Coronary Artery, Three Arteries from Thoracic Artery with Autologous Venous	ICD-10-PCS	Procedure
0212050	Tissue, Open Approach	100-10-1 05	Trocedure
021209F	Bypass Coronary Artery, Three Arteries from Abdominal Artery with Autologous Venous	ICD-10-PCS	Procedure
0212051	Tissue, Open Approach	100 101 05	Troccure
021209\W	Bypass Coronary Artery, Three Arteries from Aorta with Autologous Venous Tissue, Open	ICD-10-PCS	Procedure
02120510	Approach	100 101 05	Troccure
02120A3	Bypass Coronary Artery, Three Arteries from Coronary Artery with Autologous Arterial	ICD-10-PCS	Procedure
02120/03	Tissue, Open Approach		
02120A8	Bypass Coronary Artery, Three Arteries from Right Internal Mammary with Autologous	ICD-10-PCS	Procedure
02120/10	Arterial Tissue, Open Approach		
02120A9	Bypass Coronary Artery, Three Arteries from Left Internal Mammary with Autologous	ICD-10-PCS	Procedure
	Arterial Tissue, Open Approach		



Code	Description		Code Category
02120AC	Bypass Coronary Artery, Three Arteries from Thoracic Artery with Autologous Arterial	ICD-10-PCS	Procedure
	Tissue, Open Approach		
02120AF	Bypass Coronary Artery, Three Arteries from Abdominal Artery with Autologous Arterial	ICD-10-PCS	Procedure
	Tissue, Open Approach		
02120AW	Bypass Coronary Artery, Three Arteries from Aorta with Autologous Arterial Tissue, Open	ICD-10-PCS	Procedure
	Approach		
02120J3	Bypass Coronary Artery, Three Arteries from Coronary Artery with Synthetic Substitute,	ICD-10-PCS	Procedure
	Open Approach		
02120J8	Bypass Coronary Artery, Three Arteries from Right Internal Mammary with Synthetic	ICD-10-PCS	Procedure
0242010	Substitute, Open Approach		Dueseduus
02120J9	Bypass Coronary Artery, Three Arteries from Left Internal Mammary with Synthetic	ICD-10-PCS	Procedure
0212010	Substitute, Open Approach		Drocoduro
02120JC	Bypass Coronary Artery, Three Arteries from Thoracic Artery with Synthetic Substitute,	ICD-10-PCS	Procedure
02120JF	Open Approach Bypass Coronary Artery, Three Arteries from Abdominal Artery with Synthetic Substitute,	ICD-10-PCS	Procoduro
0212031	Open Approach	100-10-103	FIOCEGUIE
02120JW	Bypass Coronary Artery, Three Arteries from Aorta with Synthetic Substitute, Open	ICD-10-PCS	Procedure
02120300	Approach		Trocedure
02120K3	Bypass Coronary Artery, Three Arteries from Coronary Artery with Nonautologous Tissue	ICD-10-PCS	Procedure
02120103	Substitute, Open Approach	100 101 00	Troccure
02120K8	Bypass Coronary Artery, Three Arteries from Right Internal Mammary with Nonautologous	ICD-10-PCS	Procedure
	Tissue Substitute, Open Approach		
02120K9	Bypass Coronary Artery, Three Arteries from Left Internal Mammary with Nonautologous	ICD-10-PCS	Procedure
	Tissue Substitute, Open Approach		
02120KC	Bypass Coronary Artery, Three Arteries from Thoracic Artery with Nonautologous Tissue	ICD-10-PCS	Procedure
	Substitute, Open Approach		
02120KF	Bypass Coronary Artery, Three Arteries from Abdominal Artery with Nonautologous Tissue	ICD-10-PCS	Procedure
	Substitute, Open Approach		
02120KW	Bypass Coronary Artery, Three Arteries from Aorta with Nonautologous Tissue Substitute,	ICD-10-PCS	Procedure
	Open Approach		
02120Z3	Bypass Coronary Artery, Three Arteries from Coronary Artery, Open Approach	ICD-10-PCS	Procedure
02120Z8	Bypass Coronary Artery, Three Arteries from Right Internal Mammary, Open Approach	ICD-10-PCS	Procedure
02120Z9	Bypass Coronary Artery, Three Arteries from Left Internal Mammary, Open Approach	ICD-10-PCS	Procedure
02120ZC	Bypass Coronary Artery, Three Arteries from Thoracic Artery, Open Approach	ICD-10-PCS	
02120ZF	Bypass Coronary Artery, Three Arteries from Abdominal Artery, Open Approach	ICD-10-PCS	
0212344	Bypass Coronary Artery, Three Arteries from Coronary Vein with Drug-eluting Intraluminal	ICD-10-PCS	Procedure
	Device, Percutaneous Approach		
02123D4	Bypass Coronary Artery, Three Arteries from Coronary Vein with Intraluminal Device,	ICD-10-PCS	Procedure
	Percutaneous Approach		
0212444	Bypass Coronary Artery, Three Arteries from Coronary Vein with Drug-eluting Intraluminal	ICD-10-PCS	Procedure
0212402	Device, Percutaneous Endoscopic Approach		Dreeseduure
0212483	Bypass Coronary Artery, Three Arteries from Coronary Artery with Zooplastic Tissue,	ICD-10-PCS	Proceaure
0212400	Percutaneous Endoscopic Approach		Drocodura
0212488	Bypass Coronary Artery, Three Arteries from Right Internal Mammary with Zooplastic	ICD-10-PCS	Procedure
	Tissue, Percutaneous Endoscopic Approach		



Code	Description	Code Type	Code Category
0212489	Bypass Coronary Artery, Three Arteries from Left Internal Mammary with Zooplastic	ICD-10-PCS	
	Tissue, Percutaneous Endoscopic Approach		
021248C	Bypass Coronary Artery, Three Arteries from Thoracic Artery with Zooplastic Tissue,	ICD-10-PCS	Procedure
	Percutaneous Endoscopic Approach		
021248F	Bypass Coronary Artery, Three Arteries from Abdominal Artery with Zooplastic Tissue,	ICD-10-PCS	Procedure
	Percutaneous Endoscopic Approach		
021248W		ICD-10-PCS	Procedure
	Endoscopic Approach		
0212493	Bypass Coronary Artery, Three Arteries from Coronary Artery with Autologous Venous	ICD-10-PCS	Procedure
0212400	Tissue, Percutaneous Endoscopic Approach		Due es dune
0212498	Bypass Coronary Artery, Three Arteries from Right Internal Mammary with Autologous	ICD-10-PCS	Procedure
0212499	Venous Tissue, Percutaneous Endoscopic Approach	ICD-10-PCS	Drocoduro
0212499	Bypass Coronary Artery, Three Arteries from Left Internal Mammary with Autologous	ICD-10-PC3	Procedure
021249C	Venous Tissue, Percutaneous Endoscopic Approach Bypass Coronary Artery, Three Arteries from Thoracic Artery with Autologous Venous	ICD-10-PCS	Procedure
0212490	Tissue, Percutaneous Endoscopic Approach	100-10-103	FIOCEUUIE
021249F	Bypass Coronary Artery, Three Arteries from Abdominal Artery with Autologous Venous	ICD-10-PCS	Procedure
0222.00	Tissue, Percutaneous Endoscopic Approach		
021249W	Bypass Coronary Artery, Three Arteries from Aorta with Autologous Venous Tissue,	ICD-10-PCS	Procedure
	Percutaneous Endoscopic Approach		
02124A3	Bypass Coronary Artery, Three Arteries from Coronary Artery with Autologous Arterial	ICD-10-PCS	Procedure
	Tissue, Percutaneous Endoscopic Approach		
02124A8	Bypass Coronary Artery, Three Arteries from Right Internal Mammary with Autologous	ICD-10-PCS	Procedure
	Arterial Tissue, Percutaneous Endoscopic Approach		
02124A9	Bypass Coronary Artery, Three Arteries from Left Internal Mammary with Autologous	ICD-10-PCS	Procedure
	Arterial Tissue, Percutaneous Endoscopic Approach		
02124AC	Bypass Coronary Artery, Three Arteries from Thoracic Artery with Autologous Arterial	ICD-10-PCS	Procedure
	Tissue, Percutaneous Endoscopic Approach		
02124AF	Bypass Coronary Artery, Three Arteries from Abdominal Artery with Autologous Arterial	ICD-10-PCS	Procedure
02424414	Tissue, Percutaneous Endoscopic Approach		Due es dune
02124AW	Bypass Coronary Artery, Three Arteries from Aorta with Autologous Arterial Tissue,	ICD-10-PCS	Procedure
02124D4	Percutaneous Endoscopic Approach	ICD-10-PCS	Drocoduro
0212404	Bypass Coronary Artery, Three Arteries from Coronary Vein with Intraluminal Device, Percutaneous Endoscopic Approach	ICD-10-PC3	Procedure
02124J3	Bypass Coronary Artery, Three Arteries from Coronary Artery with Synthetic Substitute,	ICD-10-PCS	Procedure
0212433	Percutaneous Endoscopic Approach	100-10-1 05	Trocedure
02124J8	Bypass Coronary Artery, Three Arteries from Right Internal Mammary with Synthetic	ICD-10-PCS	Procedure
0111.00	Substitute, Percutaneous Endoscopic Approach		
02124J9	Bypass Coronary Artery, Three Arteries from Left Internal Mammary with Synthetic	ICD-10-PCS	Procedure
	Substitute, Percutaneous Endoscopic Approach		
02124JC	Bypass Coronary Artery, Three Arteries from Thoracic Artery with Synthetic Substitute,	ICD-10-PCS	Procedure
	Percutaneous Endoscopic Approach		
02124JF	Bypass Coronary Artery, Three Arteries from Abdominal Artery with Synthetic Substitute,	ICD-10-PCS	Procedure
	Percutaneous Endoscopic Approach		
02124JW	Bypass Coronary Artery, Three Arteries from Aorta with Synthetic Substitute,	ICD-10-PCS	Procedure
	Percutaneous Endoscopic Approach		



Code	Description	Code Type	Code Category
02124K3	Bypass Coronary Artery, Three Arteries from Coronary Artery with Nonautologous Tissue	ICD-10-PCS	
	Substitute, Percutaneous Endoscopic Approach		
02124K8	Bypass Coronary Artery, Three Arteries from Right Internal Mammary with Nonautologous	ICD-10-PCS	Procedure
	Tissue Substitute, Percutaneous Endoscopic Approach		
02124K9	Bypass Coronary Artery, Three Arteries from Left Internal Mammary with Nonautologous	ICD-10-PCS	Procedure
	Tissue Substitute, Percutaneous Endoscopic Approach		
02124KC	Bypass Coronary Artery, Three Arteries from Thoracic Artery with Nonautologous Tissue	ICD-10-PCS	Procedure
	Substitute, Percutaneous Endoscopic Approach		
02124KF	Bypass Coronary Artery, Three Arteries from Abdominal Artery with Nonautologous Tissue	ICD-10-PCS	Procedure
	Substitute, Percutaneous Endoscopic Approach		
02124KW	Bypass Coronary Artery, Three Arteries from Aorta with Nonautologous Tissue Substitute,	ICD-10-PCS	Procedure
	Percutaneous Endoscopic Approach		
02124Z3	Bypass Coronary Artery, Three Arteries from Coronary Artery, Percutaneous Endoscopic	ICD-10-PCS	Procedure
	Approach		
02124Z8	Bypass Coronary Artery, Three Arteries from Right Internal Mammary, Percutaneous	ICD-10-PCS	Procedure
	Endoscopic Approach		
02124Z9	Bypass Coronary Artery, Three Arteries from Left Internal Mammary, Percutaneous	ICD-10-PCS	Procedure
	Endoscopic Approach		
02124ZC	Bypass Coronary Artery, Three Arteries from Thoracic Artery, Percutaneous Endoscopic	ICD-10-PCS	Procedure
	Approach		
02124ZF	Bypass Coronary Artery, Three Arteries from Abdominal Artery, Percutaneous Endoscopic	ICD-10-PCS	Procedure
	Approach		
0213083	Bypass Coronary Artery, Four or More Arteries from Coronary Artery with Zooplastic	ICD-10-PCS	Procedure
	Tissue, Open Approach		
0213088	Bypass Coronary Artery, Four or More Arteries from Right Internal Mammary with	ICD-10-PCS	Procedure
	Zooplastic Tissue, Open Approach		
0213089	Bypass Coronary Artery, Four or More Arteries from Left Internal Mammary with	ICD-10-PCS	Procedure
0040000	Zooplastic Tissue, Open Approach		
021308C	Bypass Coronary Artery, Four or More Arteries from Thoracic Artery with Zooplastic Tissue,	ICD-10-PCS	Procedure
0242005	Open Approach		Due e e du une
021308F	Bypass Coronary Artery, Four or More Arteries from Abdominal Artery with Zooplastic	ICD-10-PCS	Procedure
02120014	Tissue, Open Approach		Dreeselune
021308W	Bypass Coronary Artery, Four or More Arteries from Aorta with Zooplastic Tissue, Open	ICD-10-PCS	Procedure
0212002	Approach Bypass Coronary Artery, Four or More Arteries from Coronary Artery with Autologous	ICD-10-PCS	Drocoduro
0213093		ICD-10-PC3	Procedure
0213098	Venous Tissue, Open Approach Bypass Coronary Artery, Four or More Arteries from Right Internal Mammary with	ICD-10-PCS	Procoduro
0213098	Autologous Venous Tissue, Open Approach	100-10-203	FIOLEGUIE
0213099	Bypass Coronary Artery, Four or More Arteries from Left Internal Mammary with	ICD-10-PCS	Procoduro
0215099		ICD-10-PC3	Procedure
021309C	Autologous Venous Tissue, Open Approach Bypass Coronary Artery, Four or More Arteries from Thoracic Artery with Autologous	ICD-10-PCS	Procoduro
0213090	Venous Tissue, Open Approach	100-10-103	FIOCEGUIE
021309F	Bypass Coronary Artery, Four or More Arteries from Abdominal Artery with Autologous	ICD-10-PCS	Procedure
0213031	Venous Tissue, Open Approach	10-10-102	TIOLEGUIE
021200\\/	Bypass Coronary Artery, Four or More Arteries from Aorta with Autologous Venous Tissue,		Procedure
02130344	Open Approach	100 10-1 03	roccure



Code	Description	Code Type	Code Category
02130A3	Bypass Coronary Artery, Four or More Arteries from Coronary Artery with Autologous	ICD-10-PCS	
	Arterial Tissue, Open Approach		
02130A8	Bypass Coronary Artery, Four or More Arteries from Right Internal Mammary with	ICD-10-PCS	Procedure
	Autologous Arterial Tissue, Open Approach		
02130A9	Bypass Coronary Artery, Four or More Arteries from Left Internal Mammary with	ICD-10-PCS	Procedure
	Autologous Arterial Tissue, Open Approach		
02130AC	Bypass Coronary Artery, Four or More Arteries from Thoracic Artery with Autologous	ICD-10-PCS	Procedure
	Arterial Tissue, Open Approach		
02130AF	Bypass Coronary Artery, Four or More Arteries from Abdominal Artery with Autologous	ICD-10-PCS	Procedure
	Arterial Tissue, Open Approach		
02130AW	Bypass Coronary Artery, Four or More Arteries from Aorta with Autologous Arterial Tissue,	ICD-10-PCS	Procedure
	Open Approach		- ·
02130J3	Bypass Coronary Artery, Four or More Arteries from Coronary Artery with Synthetic	ICD-10-PCS	Procedure
0040010	Substitute, Open Approach	100 40 000	
02130J8	Bypass Coronary Artery, Four or More Arteries from Right Internal Mammary with	ICD-10-PCS	Procedure
0212010	Synthetic Substitute, Open Approach		Dresselves
02130J9	Bypass Coronary Artery, Four or More Arteries from Left Internal Mammary with Synthetic	ICD-10-PCS	Procedure
02130JC	Substitute, Open Approach Bypass Coronary Artery, Four or More Arteries from Thoracic Artery with Synthetic	ICD-10-PCS	Procedure
0213030	Substitute, Open Approach	100-10-103	FIOCEGUIE
02130JF	Bypass Coronary Artery, Four or More Arteries from Abdominal Artery with Synthetic	ICD-10-PCS	Procedure
0213031	Substitute, Open Approach	100 101 05	rioccure
02130JW	Bypass Coronary Artery, Four or More Arteries from Aorta with Synthetic Substitute, Open	ICD-10-PCS	Procedure
	Approach		
02130K3	Bypass Coronary Artery, Four or More Arteries from Coronary Artery with Nonautologous	ICD-10-PCS	Procedure
	Tissue Substitute, Open Approach		
02130K8	Bypass Coronary Artery, Four or More Arteries from Right Internal Mammary with	ICD-10-PCS	Procedure
	Nonautologous Tissue Substitute, Open Approach		
02130K9	Bypass Coronary Artery, Four or More Arteries from Left Internal Mammary with	ICD-10-PCS	Procedure
	Nonautologous Tissue Substitute, Open Approach		
02130KC	Bypass Coronary Artery, Four or More Arteries from Thoracic Artery with Nonautologous	ICD-10-PCS	Procedure
	Tissue Substitute, Open Approach		
02130KF	Bypass Coronary Artery, Four or More Arteries from Abdominal Artery with	ICD-10-PCS	Procedure
	Nonautologous Tissue Substitute, Open Approach		
02130KW	Bypass Coronary Artery, Four or More Arteries from Aorta with Nonautologous Tissue	ICD-10-PCS	Procedure
	Substitute, Open Approach		
02130Z3	Bypass Coronary Artery, Four or More Arteries from Coronary Artery, Open Approach	ICD-10-PCS	Procedure
0212070	Dungen Coursen Autom - Four ou Mous Autorios from Dickt Internal Mousement - Onen		Dresselves
02130Z8	Bypass Coronary Artery, Four or More Arteries from Right Internal Mammary, Open	ICD-10-PCS	Procedure
0212070	Approach Runass Coronany Artony, Four or More Artories from Left Internal Mammary, Open		Drocoduro
02130Z9	Bypass Coronary Artery, Four or More Arteries from Left Internal Mammary, Open	ICD-10-PCS	FIOLEUUIE
02130ZC	Approach Bypass Coronary Artery, Four or More Arteries from Thoracic Artery, Open Approach	ICD-10-PCS	Procedure
0213020	by pass coronary Artery, rour or more Arteries non-moracle Artery, Open Approach	10-10-102	TICEUUIE
02130ZF	Bypass Coronary Artery, Four or More Arteries from Abdominal Artery, Open Approach	ICD-10-PCS	Procedure
0213021	by pass coronary Artery, rour or more Arteries non Abdominar Artery, open Apploach	100 10-1 03	TOCCUTE



Code	Description	Code Type	Code Category
0213344	Bypass Coronary Artery, Four or More Arteries from Coronary Vein with Drug-eluting	ICD-10-PCS	
	Intraluminal Device, Percutaneous Approach		
02133D4	Bypass Coronary Artery, Four or More Arteries from Coronary Vein with Intraluminal	ICD-10-PCS	Procedure
	Device, Percutaneous Approach		
0213444	Bypass Coronary Artery, Four or More Arteries from Coronary Vein with Drug-eluting	ICD-10-PCS	Procedure
	Intraluminal Device, Percutaneous Endoscopic Approach		
0213483	Bypass Coronary Artery, Four or More Arteries from Coronary Artery with Zooplastic	ICD-10-PCS	Procedure
	Tissue, Percutaneous Endoscopic Approach		
0213488	Bypass Coronary Artery, Four or More Arteries from Right Internal Mammary with	ICD-10-PCS	Procedure
	Zooplastic Tissue, Percutaneous Endoscopic Approach		
0213489	Bypass Coronary Artery, Four or More Arteries from Left Internal Mammary with	ICD-10-PCS	Procedure
	Zooplastic Tissue, Percutaneous Endoscopic Approach		
021348C	Bypass Coronary Artery, Four or More Arteries from Thoracic Artery with Zooplastic Tissue,	ICD-10-PCS	Procedure
0242405	Percutaneous Endoscopic Approach		
021348F	Bypass Coronary Artery, Four or More Arteries from Abdominal Artery with Zooplastic	ICD-10-PCS	Procedure
02124014	Tissue, Percutaneous Endoscopic Approach		Dressedure
021348W	Bypass Coronary Artery, Four or More Arteries from Aorta with Zooplastic Tissue,	ICD-10-PCS	Procedure
0213493	Percutaneous Endoscopic Approach Bypass Coronary Artery, Four or More Arteries from Coronary Artery with Autologous	ICD-10-PCS	Procedure
0215495	Venous Tissue, Percutaneous Endoscopic Approach	100-10-203	FIOCEUUIE
0213498	Bypass Coronary Artery, Four or More Arteries from Right Internal Mammary with	ICD-10-PCS	Procedure
0213430	Autologous Venous Tissue, Percutaneous Endoscopic Approach	100 101 05	Troccure
0213499	Bypass Coronary Artery, Four or More Arteries from Left Internal Mammary with	ICD-10-PCS	Procedure
0220.00	Autologous Venous Tissue, Percutaneous Endoscopic Approach		
021349C	Bypass Coronary Artery, Four or More Arteries from Thoracic Artery with Autologous	ICD-10-PCS	Procedure
	Venous Tissue, Percutaneous Endoscopic Approach		
021349F	Bypass Coronary Artery, Four or More Arteries from Abdominal Artery with Autologous	ICD-10-PCS	Procedure
	Venous Tissue, Percutaneous Endoscopic Approach		
021349W	Bypass Coronary Artery, Four or More Arteries from Aorta with Autologous Venous Tissue,	ICD-10-PCS	Procedure
	Percutaneous Endoscopic Approach		
02134A3	Bypass Coronary Artery, Four or More Arteries from Coronary Artery with Autologous	ICD-10-PCS	Procedure
	Arterial Tissue, Percutaneous Endoscopic Approach		
02134A8	Bypass Coronary Artery, Four or More Arteries from Right Internal Mammary with	ICD-10-PCS	Procedure
	Autologous Arterial Tissue, Percutaneous Endoscopic Approach		
02134A9	Bypass Coronary Artery, Four or More Arteries from Left Internal Mammary with	ICD-10-PCS	Procedure
	Autologous Arterial Tissue, Percutaneous Endoscopic Approach		
02134AC	Bypass Coronary Artery, Four or More Arteries from Thoracic Artery with Autologous	ICD-10-PCS	Procedure
	Arterial Tissue, Percutaneous Endoscopic Approach		
02134AF	Bypass Coronary Artery, Four or More Arteries from Abdominal Artery with Autologous	ICD-10-PCS	Procedure
	Arterial Tissue, Percutaneous Endoscopic Approach		
02134AW	Bypass Coronary Artery, Four or More Arteries from Aorta with Autologous Arterial Tissue,	ICD-10-PCS	Procedure
0212404	Percutaneous Endoscopic Approach		Dreesduur
02134D4	Bypass Coronary Artery, Four or More Arteries from Coronary Vein with Intraluminal	ICD-10-PCS	Procedure
0212412	Device, Percutaneous Endoscopic Approach Bypass Coronary Artery, Four or More Arteries from Coronary Artery with Synthetic		Drocoduro
02134J3		ICD-10-PCS	FIOLEUUIE
	Substitute, Percutaneous Endoscopic Approach		



Code	Description	Code Type	Code Category
02134J8	Bypass Coronary Artery, Four or More Arteries from Right Internal Mammary with	ICD-10-PCS	
	Synthetic Substitute, Percutaneous Endoscopic Approach		
02134J9	Bypass Coronary Artery, Four or More Arteries from Left Internal Mammary with Synthetic	ICD-10-PCS	Procedure
	Substitute, Percutaneous Endoscopic Approach		
02134JC	Bypass Coronary Artery, Four or More Arteries from Thoracic Artery with Synthetic	ICD-10-PCS	Procedure
	Substitute, Percutaneous Endoscopic Approach		
02134JF	Bypass Coronary Artery, Four or More Arteries from Abdominal Artery with Synthetic	ICD-10-PCS	Procedure
	Substitute, Percutaneous Endoscopic Approach		
02134JW	Bypass Coronary Artery, Four or More Arteries from Aorta with Synthetic Substitute,	ICD-10-PCS	Procedure
	Percutaneous Endoscopic Approach		
02134K3	Bypass Coronary Artery, Four or More Arteries from Coronary Artery with Nonautologous	ICD-10-PCS	Procedure
	Tissue Substitute, Percutaneous Endoscopic Approach		
02134K8	Bypass Coronary Artery, Four or More Arteries from Right Internal Mammary with	ICD-10-PCS	Procedure
	Nonautologous Tissue Substitute, Percutaneous Endoscopic Approach		
02134K9	Bypass Coronary Artery, Four or More Arteries from Left Internal Mammary with	ICD-10-PCS	Procedure
	Nonautologous Tissue Substitute, Percutaneous Endoscopic Approach		
02134KC	Bypass Coronary Artery, Four or More Arteries from Thoracic Artery with Nonautologous	ICD-10-PCS	Procedure
	Tissue Substitute, Percutaneous Endoscopic Approach		.
02134KF	Bypass Coronary Artery, Four or More Arteries from Abdominal Artery with	ICD-10-PCS	Procedure
02424/04	Nonautologous Tissue Substitute, Percutaneous Endoscopic Approach		
02134KW		ICD-10-PCS	Procedure
0242472	Substitute, Percutaneous Endoscopic Approach		
02134Z3	Bypass Coronary Artery, Four or More Arteries from Coronary Artery, Percutaneous	ICD-10-PCS	Procedure
0212470	Endoscopic Approach		Dreeselune
02134Z8	Bypass Coronary Artery, Four or More Arteries from Right Internal Mammary,	ICD-10-PCS	Procedure
0212470	Percutaneous Endoscopic Approach		Drocoduro
02134Z9	Bypass Coronary Artery, Four or More Arteries from Left Internal Mammary, Percutaneous	ICD-10-PCS	Procedure
0212470	Endoscopic Approach Bypass Coronary Artery, Four or More Arteries from Thoracic Artery, Percutaneous	ICD-10-PCS	Drocoduro
02134ZC	Endoscopic Approach	ICD-10-PC3	Procedure
02134ZF	Bypass Coronary Artery, Four or More Arteries from Abdominal Artery, Percutaneous	ICD-10-PCS	Procedure
0213421	Endoscopic Approach	100-10-103	FIOCEGUIE
021K0Z5	Bypass Right Ventricle to Coronary Circulation, Open Approach	ICD-10-PCS	Procedure
021K0Z5	Bypass Right Ventricle to Right Internal Mammary, Open Approach	ICD-10-PCS	
021K020	Bypass Right Ventricle to Left Internal Mammary, Open Approach	ICD-10-PCS	
021K0ZC	Bypass Right Ventricle to Thoracic Artery, Open Approach	ICD-10-PCS	
021K0ZF	Bypass Right Ventricle to Abdominal Artery, Open Approach	ICD-10-PCS	
021K0ZW	Bypass Right Ventricle to Aorta, Open Approach	ICD-10-PCS	
021K4Z5	Bypass Right Ventricle to Coronary Circulation, Percutaneous Endoscopic Approach	ICD-10-PCS	
0111110			
021K4Z8	Bypass Right Ventricle to Right Internal Mammary, Percutaneous Endoscopic Approach	ICD-10-PCS	Procedure
021K4Z9	Bypass Right Ventricle to Left Internal Mammary, Percutaneous Endoscopic Approach	ICD-10-PCS	Procedure
021K4ZC	Bypass Right Ventricle to Thoracic Artery, Percutaneous Endoscopic Approach	ICD-10-PCS	Procedure
021K4ZF	Bypass Right Ventricle to Abdominal Artery, Percutaneous Endoscopic Approach	ICD-10-PCS	Procedure
021K4ZW	Bypass Right Ventricle to Aorta, Percutaneous Endoscopic Approach	ICD-10-PCS	Procedure



Code	Description	Code Type	ž /
021L08P	Bypass Left Ventricle to Pulmonary Trunk with Zooplastic Tissue, Open Approach	ICD-10-PCS	
021L08Q	Bypass Left Ventricle to Right Pulmonary Artery with Zooplastic Tissue, Open Approach	ICD-10-PCS	Procedure
021L08R	Bypass Left Ventricle to Left Pulmonary Artery with Zooplastic Tissue, Open Approach	ICD-10-PCS	Procedure
0211001	bypass terr ventrier to terr runnonary Artery with 200plastic rissue, open Approach	100 101 05	Troccure
021L09P	Bypass Left Ventricle to Pulmonary Trunk with Autologous Venous Tissue, Open Approach	ICD-10-PCS	Procedure
021L09Q	Bypass Left Ventricle to Right Pulmonary Artery with Autologous Venous Tissue, Open	ICD-10-PCS	Dracadura
021L09Q	Approach	ICD-10-PC3	FIOCEDUIE
021L09R	Bypass Left Ventricle to Left Pulmonary Artery with Autologous Venous Tissue, Open	ICD-10-PCS	Procedure
	Approach		
021L0AP	Bypass Left Ventricle to Pulmonary Trunk with Autologous Arterial Tissue, Open Approach	ICD-10-PCS	Procedure
021L0AQ	Bypass Left Ventricle to Right Pulmonary Artery with Autologous Arterial Tissue, Open	ICD-10-PCS	Procedure
02110/10	Approach	100 101 05	rioccure
021L0AR	Bypass Left Ventricle to Left Pulmonary Artery with Autologous Arterial Tissue, Open	ICD-10-PCS	Procedure
	Approach		
021L0JP	Bypass Left Ventricle to Pulmonary Trunk with Synthetic Substitute, Open Approach	ICD-10-PCS	Procedure
021L0JQ	Bypass Left Ventricle to Right Pulmonary Artery with Synthetic Substitute, Open Approach	ICD-10-PCS	Procedure
0212000		100 10 1 00	ribecuare
021L0JR	Bypass Left Ventricle to Left Pulmonary Artery with Synthetic Substitute, Open Approach	ICD-10-PCS	Procedure
021L0KP	Bypass Left Ventricle to Pulmonary Trunk with Nonautologous Tissue Substitute, Open	ICD-10-PCS	Procedure
021L0KQ	Approach Bypass Left Ventricle to Right Pulmonary Artery with Nonautologous Tissue Substitute,	ICD-10-PCS	Procedure
olitona	Open Approach	100 10 1 00	rioccure
021L0KR	Bypass Left Ventricle to Left Pulmonary Artery with Nonautologous Tissue Substitute,	ICD-10-PCS	Procedure
	Open Approach		
021L0Z5	Bypass Left Ventricle to Coronary Circulation, Open Approach	ICD-10-PCS	Procedure
021L0Z8	Bypass Left Ventricle to Right Internal Mammary, Open Approach	ICD-10-PCS	Procedure
021L0Z9	Bypass Left Ventricle to Left Internal Mammary, Open Approach	ICD-10-PCS	Procedure
021L0ZC	Bypass Left Ventricle to Thoracic Artery, Open Approach	ICD-10-PCS	Procedure
021L0ZF	Bypass Left Ventricle to Abdominal Artery, Open Approach	ICD-10-PCS	Procedure
021L0ZP	Bypass Left Ventricle to Pulmonary Trunk, Open Approach	ICD-10-PCS	
021L0ZQ	Bypass Left Ventricle to Right Pulmonary Artery, Open Approach	ICD-10-PCS	
•			
021L0ZR	Bypass Left Ventricle to Left Pulmonary Artery, Open Approach	ICD-10-PCS	
021L48P	Bypass Left Ventricle to Pulmonary Trunk with Zooplastic Tissue, Percutaneous Endoscopic	ICD-10-PCS	Procedure
021L48Q	Approach Bypass Left Ventricle to Right Pulmonary Artery with Zooplastic Tissue, Percutaneous	ICD-10-PCS	Procedure
0212400	Endoscopic Approach	100 101 05	rioccure
021L48R	Bypass Left Ventricle to Left Pulmonary Artery with Zooplastic Tissue, Percutaneous	ICD-10-PCS	Procedure
	Endoscopic Approach		
021L49P	Bypass Left Ventricle to Pulmonary Trunk with Autologous Venous Tissue, Percutaneous	ICD-10-PCS	Procedure
0211400	Endoscopic Approach Bypass Left Ventricle to Right Bulmonary Artery with Autologous Venous Tissue	ICD_10 DCS	Procedure
021L49Q	Bypass Left Ventricle to Right Pulmonary Artery with Autologous Venous Tissue, Percutaneous Endoscopic Approach	ICD-10-PCS	FIOLEUUIE



Code	Description	Code Type	Code Category
021L49R	Bypass Left Ventricle to Left Pulmonary Artery with Autologous Venous Tissue,	ICD-10-PCS	Procedure
	Percutaneous Endoscopic Approach		
021L4AP	Bypass Left Ventricle to Pulmonary Trunk with Autologous Arterial Tissue, Percutaneous	ICD-10-PCS	Procedure
	Endoscopic Approach		
021L4AQ		ICD-10-PCS	Procedure
	Percutaneous Endoscopic Approach		
021L4AR	Bypass Left Ventricle to Left Pulmonary Artery with Autologous Arterial Tissue,	ICD-10-PCS	Procedure
	Percutaneous Endoscopic Approach		
021L4JP	Bypass Left Ventricle to Pulmonary Trunk with Synthetic Substitute, Percutaneous	ICD-10-PCS	Procedure
0241410	Endoscopic Approach		Due e e du une
021L4JQ	Bypass Left Ventricle to Right Pulmonary Artery with Synthetic Substitute, Percutaneous	ICD-10-PCS	Procedure
0211410	Endoscopic Approach		Dreeselune
021L4JR	Bypass Left Ventricle to Left Pulmonary Artery with Synthetic Substitute, Percutaneous	ICD-10-PCS	Procedure
02114/0	Endoscopic Approach		Dracadura
021L4KP	Bypass Left Ventricle to Pulmonary Trunk with Nonautologous Tissue Substitute,	ICD-10-PCS	Procedure
021L4KQ	Percutaneous Endoscopic Approach Bypass Left Ventricle to Right Pulmonary Artery with Nonautologous Tissue Substitute,	ICD-10-PCS	Procoduro
UZIL4KQ		ICD-10-PC3	Procedure
021L4KR	Percutaneous Endoscopic Approach Bypass Left Ventricle to Left Pulmonary Artery with Nonautologous Tissue Substitute,	ICD-10-PCS	Procedure
UZIL4KN	Percutaneous Endoscopic Approach	100-10-203	FIOLEGUIE
021L4Z5	Bypass Left Ventricle to Coronary Circulation, Percutaneous Endoscopic Approach	ICD-10-PCS	Procedure
021L4Z3	Bypass Left Ventricle to Coronary Circulation, Percutaneous Endoscopic Approach	ICD-10-PCS	
0211420	bypass Left ventricle to hight internationally, refeataneous Endoscopic Approach		Trocedure
021L4Z9	Bypass Left Ventricle to Left Internal Mammary, Percutaneous Endoscopic Approach	ICD-10-PCS	Procedure
021L4ZC	Bypass Left Ventricle to Thoracic Artery, Percutaneous Endoscopic Approach	ICD-10-PCS	Procedure
021L4ZF	Bypass Left Ventricle to Abdominal Artery, Percutaneous Endoscopic Approach	ICD-10-PCS	Procedure
021L4ZP	Bypass Left Ventricle to Pulmonary Trunk, Percutaneous Endoscopic Approach	ICD-10-PCS	Procedure
021L4ZQ	Bypass Left Ventricle to Right Pulmonary Artery, Percutaneous Endoscopic Approach	ICD-10-PCS	Procedure
021L4ZR	Bypass Left Ventricle to Left Pulmonary Artery, Percutaneous Endoscopic Approach	ICD-10-PCS	Procedure
0270046	Dilation of Coronary Artery, One Artery, Bifurcation, with Drug-eluting Intraluminal Device,	ICD-10-PCS	Procedure
	Open Approach		
027004Z	Dilation of Coronary Artery, One Artery with Drug-eluting Intraluminal Device, Open	ICD-10-PCS	Procedure
	Approach		
0270056	Dilation of Coronary Artery, One Artery, Bifurcation, with Two Drug-eluting Intraluminal	ICD-10-PCS	Procedure
	Devices, Open Approach		
027005Z	Dilation of Coronary Artery, One Artery with Two Drug-eluting Intraluminal Devices, Open	ICD-10-PCS	Procedure
	Approach		
0270066	Dilation of Coronary Artery, One Artery, Bifurcation, with Three Drug-eluting Intraluminal	ICD-10-PCS	Procedure
	Devices, Open Approach		
027006Z	Dilation of Coronary Artery, One Artery with Three Drug-eluting Intraluminal Devices,	ICD-10-PCS	Procedure
	Open Approach		_ .
0270076	Dilation of Coronary Artery, One Artery, Bifurcation, with Four or More Drug-eluting	ICD-10-PCS	Procedure
	Intraluminal Devices, Open Approach		
027007Z	Dilation of Coronary Artery, One Artery with Four or More Drug-eluting Intraluminal	ICD-10-PCS	Procedure
	Devices, Open Approach		



Code	Description	Code Type	Code Category
02700D6	Dilation of Coronary Artery, One Artery, Bifurcation, with Intraluminal Device, Open	ICD-10-PCS	Procedure
	Approach		
02700DZ	Dilation of Coronary Artery, One Artery with Intraluminal Device, Open Approach	ICD-10-PCS	
02700E6	Dilation of Coronary Artery, One Artery, Bifurcation, with Two Intraluminal Devices, Open	ICD-10-PCS	Procedure
	Approach		
02700EZ	Dilation of Coronary Artery, One Artery with Two Intraluminal Devices, Open Approach	ICD-10-PCS	Procedure
02700F6	Dilation of Coronary Artery, One Artery, Bifurcation, with Three Intraluminal Devices, Open		Dracadura
02700F0	Approach	100-10-203	FIOCEUUIE
02700FZ	Dilation of Coronary Artery, One Artery with Three Intraluminal Devices, Open Approach	ICD-10-PCS	Procedure
0270012	blation of coronary Artery, one Artery with three intrataninar bevices, open Approach	100 101 05	rioccutic
02700G6	Dilation of Coronary Artery, One Artery, Bifurcation, with Four or More Intraluminal	ICD-10-PCS	Procedure
	Devices, Open Approach		
02700GZ	Dilation of Coronary Artery, One Artery with Four or More Intraluminal Devices, Open	ICD-10-PCS	Procedure
	Approach		
02700T6	Dilation of Coronary Artery, One Artery, Bifurcation, with Radioactive Intraluminal Device,	ICD-10-PCS	Procedure
	Open Approach		
02700TZ	Dilation of Coronary Artery, One Artery with Radioactive Intraluminal Device, Open	ICD-10-PCS	Procedure
	Approach		
02700Z6	Dilation of Coronary Artery, One Artery, Bifurcation, Open Approach	ICD-10-PCS	
02700ZZ	Dilation of Coronary Artery, One Artery, Open Approach	ICD-10-PCS	
0270346	Dilation of Coronary Artery, One Artery, Bifurcation, with Drug-eluting Intraluminal Device,	ICD-10-PCS	Procedure
0270247	Percutaneous Approach		Drocoduro
027034Z	Dilation of Coronary Artery, One Artery with Drug-eluting Intraluminal Device, Percutaneous Approach	ICD-10-PCS	Procedure
0270356	Dilation of Coronary Artery, One Artery, Bifurcation, with Two Drug-eluting Intraluminal	ICD-10-PCS	Procedure
0270550	Devices, Percutaneous Approach	100 101 00	rioccutic
027035Z	Dilation of Coronary Artery, One Artery with Two Drug-eluting Intraluminal Devices,	ICD-10-PCS	Procedure
	Percutaneous Approach		
0270366	Dilation of Coronary Artery, One Artery, Bifurcation, with Three Drug-eluting Intraluminal	ICD-10-PCS	Procedure
	Devices, Percutaneous Approach		
027036Z	Dilation of Coronary Artery, One Artery with Three Drug-eluting Intraluminal Devices,	ICD-10-PCS	Procedure
	Percutaneous Approach		
0270376	Dilation of Coronary Artery, One Artery, Bifurcation, with Four or More Drug-eluting	ICD-10-PCS	Procedure
	Intraluminal Devices, Percutaneous Approach		
027037Z	Dilation of Coronary Artery, One Artery with Four or More Drug-eluting Intraluminal	ICD-10-PCS	Procedure
0270206	Devices, Percutaneous Approach		Due e dune
02703D6	Dilation of Coronary Artery, One Artery, Bifurcation, with Intraluminal Device,	ICD-10-PCS	Procedure
50505	Percutaneous Approach		Dracadura
02703DZ	Dilation of Coronary Artery, One Artery with Intraluminal Device, Percutaneous Approach	ICD-10-PCS	Procedure
02703E6	Dilation of Coronary Artery, One Artery, Bifurcation, with Two Intraluminal Devices,	ICD-10-PCS	Procedure
52,0510	Percutaneous Approach		occurre
02703EZ	Dilation of Coronary Artery, One Artery with Two Intraluminal Devices, Percutaneous	ICD-10-PCS	Procedure
	Approach		
02703F6	Dilation of Coronary Artery, One Artery, Bifurcation, with Three Intraluminal Devices,	ICD-10-PCS	Procedure
	Percutaneous Approach		



Code	Description	Code Type	Code Category
02703FZ	Dilation of Coronary Artery, One Artery with Three Intraluminal Devices, Percutaneous	ICD-10-PCS	
	Approach		
02703G6	Dilation of Coronary Artery, One Artery, Bifurcation, with Four or More Intraluminal	ICD-10-PCS	Procedure
	Devices, Percutaneous Approach		
02703GZ	Dilation of Coronary Artery, One Artery with Four or More Intraluminal Devices,	ICD-10-PCS	Procedure
	Percutaneous Approach		
02703T6	Dilation of Coronary Artery, One Artery, Bifurcation, with Radioactive Intraluminal Device,	ICD-10-PCS	Procedure
	Percutaneous Approach		
02703TZ	Dilation of Coronary Artery, One Artery with Radioactive Intraluminal Device,	ICD-10-PCS	Procedure
	Percutaneous Approach		
02703Z6	Dilation of Coronary Artery, One Artery, Bifurcation, Percutaneous Approach	ICD-10-PCS	
02703ZZ	Dilation of Coronary Artery, One Artery, Percutaneous Approach	ICD-10-PCS	
0270446	Dilation of Coronary Artery, One Artery, Bifurcation, with Drug-eluting Intraluminal Device,	ICD-10-PCS	Procedure
	Percutaneous Endoscopic Approach		
027044Z	Dilation of Coronary Artery, One Artery with Drug-eluting Intraluminal Device,	ICD-10-PCS	Procedure
	Percutaneous Endoscopic Approach		
0270456	Dilation of Coronary Artery, One Artery, Bifurcation, with Two Drug-eluting Intraluminal	ICD-10-PCS	Procedure
	Devices, Percutaneous Endoscopic Approach		
027045Z	Dilation of Coronary Artery, One Artery with Two Drug-eluting Intraluminal Devices,	ICD-10-PCS	Procedure
	Percutaneous Endoscopic Approach		
0270466	Dilation of Coronary Artery, One Artery, Bifurcation, with Three Drug-eluting Intraluminal	ICD-10-PCS	Procedure
	Devices, Percutaneous Endoscopic Approach		
027046Z	Dilation of Coronary Artery, One Artery with Three Drug-eluting Intraluminal Devices,	ICD-10-PCS	Procedure
	Percutaneous Endoscopic Approach		
0270476	Dilation of Coronary Artery, One Artery, Bifurcation, with Four or More Drug-eluting	ICD-10-PCS	Procedure
	Intraluminal Devices, Percutaneous Endoscopic Approach		
027047Z	Dilation of Coronary Artery, One Artery with Four or More Drug-eluting Intraluminal	ICD-10-PCS	Procedure
0270406	Devices, Percutaneous Endoscopic Approach		Due es dune
02704D6	Dilation of Coronary Artery, One Artery, Bifurcation, with Intraluminal Device,	ICD-10-PCS	Procedure
0270407	Percutaneous Endoscopic Approach		Due ee duure
02704DZ	Dilation of Coronary Artery, One Artery with Intraluminal Device, Percutaneous	ICD-10-PCS	Procedure
0270456	Endoscopic Approach		Drocoduro
02704E6	Dilation of Coronary Artery, One Artery, Bifurcation, with Two Intraluminal Devices,	ICD-10-PCS	Procedure
02704EZ	Percutaneous Endoscopic Approach Dilation of Coronary Artery, One Artery with Two Intraluminal Devices, Percutaneous	ICD-10-PCS	Brocoduro
0270462		ICD-10-PC3	FIOCEUUIE
02704F6	Endoscopic Approach Dilation of Coronary Artery, One Artery, Bifurcation, with Three Intraluminal Devices,	ICD-10-PCS	Procedure
0270410	Percutaneous Endoscopic Approach	100-10-203	FIOCEGUIE
02704FZ	Dilation of Coronary Artery, One Artery with Three Intraluminal Devices, Percutaneous	ICD-10-PCS	Procedure
0270412	Endoscopic Approach	100-10-203	FIOCEGUIE
02704G6	Dilation of Coronary Artery, One Artery, Bifurcation, with Four or More Intraluminal	ICD-10-PCS	Procedure
0270400	Devices, Percutaneous Endoscopic Approach	100-10-1 05	Trocedure
02704GZ	Dilation of Coronary Artery, One Artery with Four or More Intraluminal Devices,	ICD-10-PCS	Procedure
5270402	Percutaneous Endoscopic Approach	100 10-1 03	TOCCUTE
02704T6	Dilation of Coronary Artery, One Artery, Bifurcation, with Radioactive Intraluminal Device,	ICD-10-PCS	Procedure
5270410	Percutaneous Endoscopic Approach	100 101 00	occurre



Code	Description	Code Type	Code Category
02704TZ	Dilation of Coronary Artery, One Artery with Radioactive Intraluminal Device,	ICD-10-PCS	Procedure
	Percutaneous Endoscopic Approach		
02704Z6	Dilation of Coronary Artery, One Artery, Bifurcation, Percutaneous Endoscopic Approach	ICD-10-PCS	Procedure
02704ZZ	Dilation of Coronary Artery, One Artery, Percutaneous Endoscopic Approach	ICD-10-PCS	Procedure
0271046	Dilation of Coronary Artery, Two Arteries, Bifurcation, with Drug-eluting Intraluminal	ICD-10-PCS	Procedure
	Device, Open Approach		
027104Z	Dilation of Coronary Artery, Two Arteries with Drug-eluting Intraluminal Device, Open Approach	ICD-10-PCS	Procedure
0271056	Dilation of Coronary Artery, Two Arteries, Bifurcation, with Two Drug-eluting Intraluminal	ICD-10-PCS	Procedure
	Devices, Open Approach		
027105Z	Dilation of Coronary Artery, Two Arteries with Two Drug-eluting Intraluminal Devices,	ICD-10-PCS	Procedure
0271066	Open Approach Dilation of Coronary Artery, Two Arteries, Bifurcation, with Three Drug-eluting Intraluminal		Procedure
0271000	Devices, Open Approach	100-10-1 05	riocedure
027106Z	Dilation of Coronary Artery, Two Arteries with Three Drug-eluting Intraluminal Devices,	ICD-10-PCS	Procedure
	Open Approach		
0271076	Dilation of Coronary Artery, Two Arteries, Bifurcation, with Four or More Drug-eluting	ICD-10-PCS	Procedure
0271077	Intraluminal Devices, Open Approach		Dressedure
027107Z	Dilation of Coronary Artery, Two Arteries with Four or More Drug-eluting Intraluminal Devices, Open Approach	ICD-10-PCS	Procedure
02710D6	Dilation of Coronary Artery, Two Arteries, Bifurcation, with Intraluminal Device, Open	ICD-10-PCS	Procedure
	Approach		
02710DZ	Dilation of Coronary Artery, Two Arteries with Intraluminal Device, Open Approach	ICD-10-PCS	Procedure
02710E6	Dilation of Coronary Artony, Two Artories, Difurcation, with Two Introluminal Devices	ICD-10-PCS	Drocoduro
0271066	Dilation of Coronary Artery, Two Arteries, Bifurcation, with Two Intraluminal Devices, Open Approach	ICD-10-PC3	Procedure
02710EZ	Dilation of Coronary Artery, Two Arteries with Two Intraluminal Devices, Open Approach	ICD-10-PCS	Procedure
02710F6	Dilation of Coronary Artery, Two Arteries, Bifurcation, with Three Intraluminal Devices,	ICD-10-PCS	Procedure
	Open Approach		
02710FZ	Dilation of Coronary Artery, Two Arteries with Three Intraluminal Devices, Open Approach	ICD-10-PCS	Procedure
02710G6	Dilation of Coronary Artery, Two Arteries, Bifurcation, with Four or More Intraluminal	ICD-10-PCS	Procedure
02,1000	Devices, Open Approach	100 10 1 00	1 loccutic
02710GZ	Dilation of Coronary Artery, Two Arteries with Four or More Intraluminal Devices, Open	ICD-10-PCS	Procedure
	Approach		
02710T6	Dilation of Coronary Artery, Two Arteries, Bifurcation, with Radioactive Intraluminal	ICD-10-PCS	Procedure
02710TZ	Device, Open Approach		Dracadura
0271012	Dilation of Coronary Artery, Two Arteries with Radioactive Intraluminal Device, Open Approach	ICD-10-PCS	Procedure
02710Z6	Dilation of Coronary Artery, Two Arteries, Bifurcation, Open Approach	ICD-10-PCS	Procedure
02710ZZ	Dilation of Coronary Artery, Two Arteries, Open Approach	ICD-10-PCS	Procedure
0271346	Dilation of Coronary Artery, Two Arteries, Bifurcation, with Drug-eluting Intraluminal	ICD-10-PCS	Procedure
	Device, Percutaneous Approach		
027134Z	Dilation of Coronary Artery, Two Arteries with Drug-eluting Intraluminal Device,	ICD-10-PCS	Procedure
	Percutaneous Approach		



Code	Description	Code Type	Code Category
0271356	Dilation of Coronary Artery, Two Arteries, Bifurcation, with Two Drug-eluting Intraluminal	ICD-10-PCS	Procedure
	Devices, Percutaneous Approach		
027135Z	Dilation of Coronary Artery, Two Arteries with Two Drug-eluting Intraluminal Devices,	ICD-10-PCS	Procedure
	Percutaneous Approach		
0271366	Dilation of Coronary Artery, Two Arteries, Bifurcation, with Three Drug-eluting Intraluminal	ICD-10-PCS	Procedure
	Devices, Percutaneous Approach		
027136Z	Dilation of Coronary Artery, Two Arteries with Three Drug-eluting Intraluminal Devices,	ICD-10-PCS	Procedure
	Percutaneous Approach		
0271376	Dilation of Coronary Artery, Two Arteries, Bifurcation, with Four or More Drug-eluting	ICD-10-PCS	Procedure
	Intraluminal Devices, Percutaneous Approach		
027137Z	Dilation of Coronary Artery, Two Arteries with Four or More Drug-eluting Intraluminal	ICD-10-PCS	Procedure
	Devices, Percutaneous Approach		
02713D6	Dilation of Coronary Artery, Two Arteries, Bifurcation, with Intraluminal Device,	ICD-10-PCS	Procedure
	Percutaneous Approach		
02713DZ	Dilation of Coronary Artery, Two Arteries with Intraluminal Device, Percutaneous	ICD-10-PCS	Procedure
	Approach		
02713E6	Dilation of Coronary Artery, Two Arteries, Bifurcation, with Two Intraluminal Devices,	ICD-10-PCS	Procedure
	Percutaneous Approach		
02713EZ	Dilation of Coronary Artery, Two Arteries with Two Intraluminal Devices, Percutaneous	ICD-10-PCS	Procedure
	Approach		
02713F6	Dilation of Coronary Artery, Two Arteries, Bifurcation, with Three Intraluminal Devices,	ICD-10-PCS	Procedure
	Percutaneous Approach		
02713FZ	Dilation of Coronary Artery, Two Arteries with Three Intraluminal Devices, Percutaneous	ICD-10-PCS	Procedure
	Approach		
02713G6	Dilation of Coronary Artery, Two Arteries, Bifurcation, with Four or More Intraluminal	ICD-10-PCS	Procedure
	Devices, Percutaneous Approach		
02713GZ	Dilation of Coronary Artery, Two Arteries with Four or More Intraluminal Devices,	ICD-10-PCS	Procedure
0274276	Percutaneous Approach		Due e e dune
02713T6	Dilation of Coronary Artery, Two Arteries, Bifurcation, with Radioactive Intraluminal	ICD-10-PCS	Procedure
0274277	Device, Percutaneous Approach		Due e e dune
02713TZ	Dilation of Coronary Artery, Two Arteries with Radioactive Intraluminal Device,	ICD-10-PCS	Procedure
0271276	Percutaneous Approach		Due ee duure
02713Z6	Dilation of Coronary Artery, Two Arteries, Bifurcation, Percutaneous Approach	ICD-10-PCS	
02713ZZ	Dilation of Coronary Artery, Two Arteries, Percutaneous Approach	ICD-10-PCS	
0271446	Dilation of Coronary Artery, Two Arteries, Bifurcation, with Drug-eluting Intraluminal	ICD-10-PCS	Procedure
0271447	Device, Percutaneous Endoscopic Approach		Drocoduro
027144Z	Dilation of Coronary Artery, Two Arteries with Drug-eluting Intraluminal Device,	ICD-10-PCS	Procedure
0271456	Percutaneous Endoscopic Approach Dilation of Coronary Artery, Two Arteries, Bifurcation, with Two Drug-eluting Intraluminal		Dracadura
0271456		ICD-10-PCS	Procedure
027145Z	Devices, Percutaneous Endoscopic Approach Dilation of Coronary Artery, Two Arteries with Two Drug-eluting Intraluminal Devices,		Drocoduro
0271452		ICD-10-PCS	Procedure
0271166	Percutaneous Endoscopic Approach Dilation of Coronary Artery, Two Arteries, Bifurcation, with Three Drug-eluting Intraluminal	ICD_10 PCC	Procedure
0271466		10-10-202	FIOLEUUIE
0271467	Devices, Percutaneous Endoscopic Approach		Drocoduro
027146Z	Dilation of Coronary Artery, Two Arteries with Three Drug-eluting Intraluminal Devices,	ICD-10-PCS	FIOLEUUIE
	Percutaneous Endoscopic Approach		



Code	Description	Code Type	Code Category
0271476	Dilation of Coronary Artery, Two Arteries, Bifurcation, with Four or More Drug-eluting	ICD-10-PCS	
	Intraluminal Devices, Percutaneous Endoscopic Approach		
027147Z	Dilation of Coronary Artery, Two Arteries with Four or More Drug-eluting Intraluminal	ICD-10-PCS	Procedure
	Devices, Percutaneous Endoscopic Approach		
02714D6	Dilation of Coronary Artery, Two Arteries, Bifurcation, with Intraluminal Device,	ICD-10-PCS	Procedure
	Percutaneous Endoscopic Approach		
02714DZ	Dilation of Coronary Artery, Two Arteries with Intraluminal Device, Percutaneous	ICD-10-PCS	Procedure
	Endoscopic Approach		
02714E6	Dilation of Coronary Artery, Two Arteries, Bifurcation, with Two Intraluminal Devices,	ICD-10-PCS	Procedure
0271457	Percutaneous Endoscopic Approach		Dressedure
02714EZ	Dilation of Coronary Artery, Two Arteries with Two Intraluminal Devices, Percutaneous	ICD-10-PCS	Procedure
02714F6	Endoscopic Approach Dilation of Coronary Artery, Two Arteries, Bifurcation, with Three Intraluminal Devices,	ICD-10-PCS	Procedure
0271410	Percutaneous Endoscopic Approach	100-10-105	FIOCEDUIE
02714FZ	Dilation of Coronary Artery, Two Arteries with Three Intraluminal Devices, Percutaneous	ICD-10-PCS	Procedure
02/11/2	Endoscopic Approach	100 10 1 00	1 loccutic
02714G6	Dilation of Coronary Artery, Two Arteries, Bifurcation, with Four or More Intraluminal	ICD-10-PCS	Procedure
	Devices, Percutaneous Endoscopic Approach		
02714GZ	Dilation of Coronary Artery, Two Arteries with Four or More Intraluminal Devices,	ICD-10-PCS	Procedure
	Percutaneous Endoscopic Approach		
02714T6	Dilation of Coronary Artery, Two Arteries, Bifurcation, with Radioactive Intraluminal	ICD-10-PCS	Procedure
	Device, Percutaneous Endoscopic Approach		
02714TZ	Dilation of Coronary Artery, Two Arteries with Radioactive Intraluminal Device,	ICD-10-PCS	Procedure
	Percutaneous Endoscopic Approach		
02714Z6	Dilation of Coronary Artery, Two Arteries, Bifurcation, Percutaneous Endoscopic Approach	ICD-10-PCS	Procedure
0271477	Dilation of Coronamy Artamy, Two Artarias, Darautanaous, Endoscopis Approach		Dracadura
02714ZZ 0272046	Dilation of Coronary Artery, Two Arteries, Percutaneous Endoscopic Approach Dilation of Coronary Artery, Three Arteries, Bifurcation, with Drug-eluting Intraluminal	ICD-10-PCS ICD-10-PCS	
0272040	Device, Open Approach	10-10-203	FIOCEUUIE
027204Z	Dilation of Coronary Artery, Three Arteries with Drug-eluting Intraluminal Device, Open	ICD-10-PCS	Procedure
0272042	Approach	100 101 05	Troccure
0272056	Dilation of Coronary Artery, Three Arteries, Bifurcation, with Two Drug-eluting Intraluminal	ICD-10-PCS	Procedure
	Devices, Open Approach		
027205Z	Dilation of Coronary Artery, Three Arteries with Two Drug-eluting Intraluminal Devices,	ICD-10-PCS	Procedure
	Open Approach		
0272066	Dilation of Coronary Artery, Three Arteries, Bifurcation, with Three Drug-eluting	ICD-10-PCS	Procedure
	Intraluminal Devices, Open Approach		
027206Z	Dilation of Coronary Artery, Three Arteries with Three Drug-eluting Intraluminal Devices,	ICD-10-PCS	Procedure
	Open Approach		
0272076	Dilation of Coronary Artery, Three Arteries, Bifurcation, with Four or More Drug-eluting	ICD-10-PCS	Procedure
	Intraluminal Devices, Open Approach		
027207Z	Dilation of Coronary Artery, Three Arteries with Four or More Drug-eluting Intraluminal	ICD-10-PCS	Procedure
0272000	Devices, Open Approach		Dreeseduure
02720D6	Dilation of Coronary Artery, Three Arteries, Bifurcation, with Intraluminal Device, Open	ICD-10-PCS	Procedure
<u>حمەر220</u>	Approach Dilation of Coronary Artery, Three Arteries with Intraluminal Device, Open Approach	ICD_10 DCS	Procedure
02720DZ	Dilation of Coronary Artery, Three Arteries with Intraluminal Device, Open Approach	ICD-10-PCS	FIOCEDUIE



Code	Description	Code Type	Code Category
02720E6	Dilation of Coronary Artery, Three Arteries, Bifurcation, with Two Intraluminal Devices,	ICD-10-PCS	
	Open Approach		
02720EZ	Dilation of Coronary Artery, Three Arteries with Two Intraluminal Devices, Open Approach	ICD-10-PCS	Procedure
02720F6	Dilation of Coronary Artery, Three Arteries, Bifurcation, with Three Intraluminal Devices, Open Approach	ICD-10-PCS	Procedure
02720FZ	Dilation of Coronary Artery, Three Arteries with Three Intraluminal Devices, Open Approach	ICD-10-PCS	Procedure
02720G6	Dilation of Coronary Artery, Three Arteries, Bifurcation, with Four or More Intraluminal Devices, Open Approach	ICD-10-PCS	Procedure
02720GZ	Dilation of Coronary Artery, Three Arteries with Four or More Intraluminal Devices, Open Approach	ICD-10-PCS	Procedure
02720T6	Dilation of Coronary Artery, Three Arteries, Bifurcation, with Radioactive Intraluminal Device, Open Approach	ICD-10-PCS	Procedure
02720TZ	Dilation of Coronary Artery, Three Arteries with Radioactive Intraluminal Device, Open Approach	ICD-10-PCS	Procedure
02720Z6	Dilation of Coronary Artery, Three Arteries, Bifurcation, Open Approach	ICD-10-PCS	Procedure
02720ZZ	Dilation of Coronary Artery, Three Arteries, Open Approach	ICD-10-PCS	
0272346	Dilation of Coronary Artery, Three Arteries, Bifurcation, with Drug-eluting Intraluminal	ICD-10-PCS	Procedure
	Device, Percutaneous Approach		
027234Z	Dilation of Coronary Artery, Three Arteries with Drug-eluting Intraluminal Device, Percutaneous Approach	ICD-10-PCS	Procedure
0272356	Dilation of Coronary Artery, Three Arteries, Bifurcation, with Two Drug-eluting Intraluminal Devices, Percutaneous Approach	ICD-10-PCS	Procedure
027235Z	Dilation of Coronary Artery, Three Arteries with Two Drug-eluting Intraluminal Devices, Percutaneous Approach	ICD-10-PCS	Procedure
0272366	Dilation of Coronary Artery, Three Arteries, Bifurcation, with Three Drug-eluting Intraluminal Devices, Percutaneous Approach	ICD-10-PCS	Procedure
027236Z	Dilation of Coronary Artery, Three Arteries with Three Drug-eluting Intraluminal Devices, Percutaneous Approach	ICD-10-PCS	Procedure
0272376	Dilation of Coronary Artery, Three Arteries, Bifurcation, with Four or More Drug-eluting Intraluminal Devices, Percutaneous Approach	ICD-10-PCS	Procedure
027237Z	Dilation of Coronary Artery, Three Arteries with Four or More Drug-eluting Intraluminal Devices, Percutaneous Approach	ICD-10-PCS	Procedure
02723D6	Dilation of Coronary Artery, Three Arteries, Bifurcation, with Intraluminal Device, Percutaneous Approach	ICD-10-PCS	Procedure
02723DZ	Dilation of Coronary Artery, Three Arteries with Intraluminal Device, Percutaneous Approach	ICD-10-PCS	Procedure
02723E6	Dilation of Coronary Artery, Three Arteries, Bifurcation, with Two Intraluminal Devices,	ICD-10-PCS	Procedure
02723EZ	Percutaneous Approach Dilation of Coronary Artery, Three Arteries with Two Intraluminal Devices, Percutaneous	ICD-10-PCS	Procedure
02723F6	Approach Dilation of Coronary Artery, Three Arteries, Bifurcation, with Three Intraluminal Devices,	ICD-10-PCS	Procedure
02723FZ	Percutaneous Approach Dilation of Coronary Artery, Three Arteries with Three Intraluminal Devices, Percutaneous Approach	ICD-10-PCS	Procedure



Code	Description	Code Type	Code Category
02723G6	Dilation of Coronary Artery, Three Arteries, Bifurcation, with Four or More Intraluminal	ICD-10-PCS	
	Devices, Percutaneous Approach		
02723GZ	Dilation of Coronary Artery, Three Arteries with Four or More Intraluminal Devices,	ICD-10-PCS	Procedure
	Percutaneous Approach		
02723T6	Dilation of Coronary Artery, Three Arteries, Bifurcation, with Radioactive Intraluminal	ICD-10-PCS	Procedure
	Device, Percutaneous Approach		
02723TZ	Dilation of Coronary Artery, Three Arteries with Radioactive Intraluminal Device,	ICD-10-PCS	Procedure
	Percutaneous Approach		
02723Z6	Dilation of Coronary Artery, Three Arteries, Bifurcation, Percutaneous Approach	ICD-10-PCS	
02723ZZ	Dilation of Coronary Artery, Three Arteries, Percutaneous Approach	ICD-10-PCS	
0272446	Dilation of Coronary Artery, Three Arteries, Bifurcation, with Drug-eluting Intraluminal	ICD-10-PCS	Procedure
0070447	Device, Percutaneous Endoscopic Approach		
027244Z	Dilation of Coronary Artery, Three Arteries with Drug-eluting Intraluminal Device,	ICD-10-PCS	Procedure
0272450	Percutaneous Endoscopic Approach		Due ee duure
0272456	Dilation of Coronary Artery, Three Arteries, Bifurcation, with Two Drug-eluting Intraluminal	ICD-10-PCS	Procedure
027245Z	Devices, Percutaneous Endoscopic Approach	ICD-10-PCS	Drocoduro
0272452	Dilation of Coronary Artery, Three Arteries with Two Drug-eluting Intraluminal Devices, Percutaneous Endoscopic Approach	ICD-10-PC3	Procedure
0272466	Dilation of Coronary Artery, Three Arteries, Bifurcation, with Three Drug-eluting	ICD-10-PCS	Procedure
0272400	Intraluminal Devices, Percutaneous Endoscopic Approach	100-10-1 05	Tiocedure
027246Z	Dilation of Coronary Artery, Three Arteries with Three Drug-eluting Intraluminal Devices,	ICD-10-PCS	Procedure
01/1/01	Percutaneous Endoscopic Approach		
0272476	Dilation of Coronary Artery, Three Arteries, Bifurcation, with Four or More Drug-eluting	ICD-10-PCS	Procedure
	Intraluminal Devices, Percutaneous Endoscopic Approach		
027247Z	Dilation of Coronary Artery, Three Arteries with Four or More Drug-eluting Intraluminal	ICD-10-PCS	Procedure
	Devices, Percutaneous Endoscopic Approach		
02724D6	Dilation of Coronary Artery, Three Arteries, Bifurcation, with Intraluminal Device,	ICD-10-PCS	Procedure
	Percutaneous Endoscopic Approach		
02724DZ	Dilation of Coronary Artery, Three Arteries with Intraluminal Device, Percutaneous	ICD-10-PCS	Procedure
	Endoscopic Approach		
02724E6	Dilation of Coronary Artery, Three Arteries, Bifurcation, with Two Intraluminal Devices,	ICD-10-PCS	Procedure
	Percutaneous Endoscopic Approach		
02724EZ	Dilation of Coronary Artery, Three Arteries with Two Intraluminal Devices, Percutaneous	ICD-10-PCS	Procedure
	Endoscopic Approach		
02724F6	Dilation of Coronary Artery, Three Arteries, Bifurcation, with Three Intraluminal Devices,	ICD-10-PCS	Procedure
02724FZ	Percutaneous Endoscopic Approach		Dracadura
02724FZ	Dilation of Coronary Artery, Three Arteries with Three Intraluminal Devices, Percutaneous	ICD-10-PCS	Procedure
02724G6	Endoscopic Approach Dilation of Coronary Artery, Three Arteries, Bifurcation, with Four or More Intraluminal	ICD-10-PCS	Procedure
0272400	Devices, Percutaneous Endoscopic Approach	10-10-203	FIOCEUUIE
02724GZ	Dilation of Coronary Artery, Three Arteries with Four or More Intraluminal Devices,	ICD-10-PCS	Procedure
52,2402	Percutaneous Endoscopic Approach		occurre
02724T6	Dilation of Coronary Artery, Three Arteries, Bifurcation, with Radioactive Intraluminal	ICD-10-PCS	Procedure
	Device, Percutaneous Endoscopic Approach		
02724TZ	Dilation of Coronary Artery, Three Arteries with Radioactive Intraluminal Device,	ICD-10-PCS	Procedure
=	Percutaneous Endoscopic Approach		···· -



Code	Description	Code Type	Code Category
02724Z6	Dilation of Coronary Artery, Three Arteries, Bifurcation, Percutaneous Endoscopic	ICD-10-PCS	
	Approach		
02724ZZ	Dilation of Coronary Artery, Three Arteries, Percutaneous Endoscopic Approach	ICD-10-PCS	Procedure
0273046	Dilation of Coronary Artery, Four or More Arteries, Bifurcation, with Drug-eluting	ICD-10-PCS	Procedure
	Intraluminal Device, Open Approach		
027304Z	Dilation of Coronary Artery, Four or More Arteries with Drug-eluting Intraluminal Device,	ICD-10-PCS	Procedure
0070056	Open Approach	100 40 000	
0273056	Dilation of Coronary Artery, Four or More Arteries, Bifurcation, with Two Drug-eluting	ICD-10-PCS	Procedure
027305Z	Intraluminal Devices, Open Approach Dilation of Coronary Artery, Four or More Arteries with Two Drug-eluting Intraluminal	ICD-10-PCS	Procedure
0273032	Devices, Open Approach	100-10-103	FIOCEDUIE
0273066	Dilation of Coronary Artery, Four or More Arteries, Bifurcation, with Three Drug-eluting	ICD-10-PCS	Procedure
	Intraluminal Devices, Open Approach		
027306Z	Dilation of Coronary Artery, Four or More Arteries with Three Drug-eluting Intraluminal	ICD-10-PCS	Procedure
	Devices, Open Approach		
0273076	Dilation of Coronary Artery, Four or More Arteries, Bifurcation, with Four or More Drug-	ICD-10-PCS	Procedure
	eluting Intraluminal Devices, Open Approach		
027307Z	Dilation of Coronary Artery, Four or More Arteries with Four or More Drug-eluting	ICD-10-PCS	Procedure
0272000	Intraluminal Devices, Open Approach	ICD-10-PCS	Due ee duure
02730D6	Dilation of Coronary Artery, Four or More Arteries, Bifurcation, with Intraluminal Device,	ICD-10-PCS	Procedure
02730DZ	Open Approach Dilation of Coronary Artery, Four or More Arteries with Intraluminal Device, Open	ICD-10-PCS	Procedure
02,5002	Approach	100 101 00	Troccure
02730E6	Dilation of Coronary Artery, Four or More Arteries, Bifurcation, with Two Intraluminal	ICD-10-PCS	Procedure
	Devices, Open Approach		
02730EZ	Dilation of Coronary Artery, Four or More Arteries with Two Intraluminal Devices, Open	ICD-10-PCS	Procedure
	Approach		
02730F6	Dilation of Coronary Artery, Four or More Arteries, Bifurcation, with Three Intraluminal	ICD-10-PCS	Procedure
	Devices, Open Approach		
02730FZ	Dilation of Coronary Artery, Four or More Arteries with Three Intraluminal Devices, Open	ICD-10-PCS	Procedure
02730G6	Approach Dilation of Coronary Artery, Four or More Arteries, Bifurcation, with Four or More	ICD-10-PCS	Procoduro
0275000	Intraluminal Devices, Open Approach	10-10-PC3	FIOCEUUIE
02730GZ	Dilation of Coronary Artery, Four or More Arteries with Four or More Intraluminal Devices,	ICD-10-PCS	Procedure
01/0001	Open Approach		
02730T6	Dilation of Coronary Artery, Four or More Arteries, Bifurcation, with Radioactive	ICD-10-PCS	Procedure
	Intraluminal Device, Open Approach		
02730TZ	Dilation of Coronary Artery, Four or More Arteries with Radioactive Intraluminal Device,	ICD-10-PCS	Procedure
	Open Approach		
02730Z6	Dilation of Coronary Artery, Four or More Arteries, Bifurcation, Open Approach	ICD-10-PCS	
02730ZZ	Dilation of Coronary Artery, Four or More Arteries, Open Approach	ICD-10-PCS	
0273346	Dilation of Coronary Artery, Four or More Arteries, Bifurcation, with Drug-eluting	ICD-10-PCS	Procedure
027334Z	Intraluminal Device, Percutaneous Approach Dilation of Coronary Artery, Four or More Arteries with Drug-eluting Intraluminal Device,	ICD-10-PCS	Procedure
02/3342	Percutaneous Approach	10-10-203	indeduie
0273356	Dilation of Coronary Artery, Four or More Arteries, Bifurcation, with Two Drug-eluting	ICD-10-PCS	Procedure
	Intraluminal Devices, Percutaneous Approach		



Code	Description	Code Type	Code Category
027335Z	Dilation of Coronary Artery, Four or More Arteries with Two Drug-eluting Intraluminal	ICD-10-PCS	Procedure
	Devices, Percutaneous Approach		
0273366	Dilation of Coronary Artery, Four or More Arteries, Bifurcation, with Three Drug-eluting	ICD-10-PCS	Procedure
	Intraluminal Devices, Percutaneous Approach		
027336Z	Dilation of Coronary Artery, Four or More Arteries with Three Drug-eluting Intraluminal	ICD-10-PCS	Procedure
	Devices, Percutaneous Approach		
0273376	Dilation of Coronary Artery, Four or More Arteries, Bifurcation, with Four or More Drug-	ICD-10-PCS	Procedure
022027	eluting Intraluminal Devices, Percutaneous Approach		Due e e dune
027337Z	Dilation of Coronary Artery, Four or More Arteries with Four or More Drug-eluting	ICD-10-PCS	Procedure
02733D6	Intraluminal Devices, Percutaneous Approach Dilation of Coronary Artery, Four or More Arteries, Bifurcation, with Intraluminal Device,	ICD-10-PCS	Procedure
02/3500		ICD-10-PC3	Procedure
02733DZ	Percutaneous Approach Dilation of Coronary Artery, Four or More Arteries with Intraluminal Device, Percutaneous		Procedure
0275502	Approach	10-10-203	FIOCEUUIE
02733E6	Dilation of Coronary Artery, Four or More Arteries, Bifurcation, with Two Intraluminal	ICD-10-PCS	Procedure
02/3510	Devices, Percutaneous Approach	100 101 05	Troccure
02733EZ	Dilation of Coronary Artery, Four or More Arteries with Two Intraluminal Devices,	ICD-10-PCS	Procedure
02/0022	Percutaneous Approach	100 10 1 00	1 loccutic
02733F6	Dilation of Coronary Artery, Four or More Arteries, Bifurcation, with Three Intraluminal	ICD-10-PCS	Procedure
	Devices, Percutaneous Approach		
02733FZ	Dilation of Coronary Artery, Four or More Arteries with Three Intraluminal Devices,	ICD-10-PCS	Procedure
	Percutaneous Approach		
02733G6	Dilation of Coronary Artery, Four or More Arteries, Bifurcation, with Four or More	ICD-10-PCS	Procedure
	Intraluminal Devices, Percutaneous Approach		
02733GZ	Dilation of Coronary Artery, Four or More Arteries with Four or More Intraluminal Devices,	ICD-10-PCS	Procedure
	Percutaneous Approach		
02733T6	Dilation of Coronary Artery, Four or More Arteries, Bifurcation, with Radioactive	ICD-10-PCS	Procedure
	Intraluminal Device, Percutaneous Approach		
02733TZ	Dilation of Coronary Artery, Four or More Arteries with Radioactive Intraluminal Device,	ICD-10-PCS	Procedure
	Percutaneous Approach		
02733Z6	Dilation of Coronary Artery, Four or More Arteries, Bifurcation, Percutaneous Approach	ICD-10-PCS	Procedure
0070077		100 40 000	
02733ZZ	Dilation of Coronary Artery, Four or More Arteries, Percutaneous Approach	ICD-10-PCS	
0273446	Dilation of Coronary Artery, Four or More Arteries, Bifurcation, with Drug-eluting	ICD-10-PCS	Procedure
0272447	Intraluminal Device, Percutaneous Endoscopic Approach	ICD-10-PCS	Drocoduro
027344Z	Dilation of Coronary Artery, Four or More Arteries with Drug-eluting Intraluminal Device, Percutaneous Endoscopic Approach	ICD-10-PC3	Procedure
0273456	Dilation of Coronary Artery, Four or More Arteries, Bifurcation, with Two Drug-eluting	ICD-10-PCS	Procedure
0273430	Intraluminal Devices, Percutaneous Endoscopic Approach	100-10-103	FIOCEUUIE
027345Z	Dilation of Coronary Artery, Four or More Arteries with Two Drug-eluting Intraluminal	ICD-10-PCS	Procedure
0273452	Devices, Percutaneous Endoscopic Approach	100 101 05	rioccure
0273466	Dilation of Coronary Artery, Four or More Arteries, Bifurcation, with Three Drug-eluting	ICD-10-PCS	Procedure
02/0100	Intraluminal Devices, Percutaneous Endoscopic Approach		
027346Z	Dilation of Coronary Artery, Four or More Arteries with Three Drug-eluting Intraluminal	ICD-10-PCS	Procedure
	Devices, Percutaneous Endoscopic Approach		-
0273476	Dilation of Coronary Artery, Four or More Arteries, Bifurcation, with Four or More Drug-	ICD-10-PCS	Procedure
	eluting Intraluminal Devices, Percutaneous Endoscopic Approach		



Code	Description	Code Type	Code Category
027347Z	Dilation of Coronary Artery, Four or More Arteries with Four or More Drug-eluting	ICD-10-PCS	
	Intraluminal Devices, Percutaneous Endoscopic Approach		
02734D6	Dilation of Coronary Artery, Four or More Arteries, Bifurcation, with Intraluminal Device,	ICD-10-PCS	Procedure
	Percutaneous Endoscopic Approach		
02734DZ	Dilation of Coronary Artery, Four or More Arteries with Intraluminal Device, Percutaneous	ICD-10-PCS	Procedure
	Endoscopic Approach		
02734E6	Dilation of Coronary Artery, Four or More Arteries, Bifurcation, with Two Intraluminal	ICD-10-PCS	Procedure
	Devices, Percutaneous Endoscopic Approach		
02734EZ	Dilation of Coronary Artery, Four or More Arteries with Two Intraluminal Devices,	ICD-10-PCS	Procedure
	Percutaneous Endoscopic Approach		
02734F6	Dilation of Coronary Artery, Four or More Arteries, Bifurcation, with Three Intraluminal	ICD-10-PCS	Procedure
	Devices, Percutaneous Endoscopic Approach		
02734FZ	Dilation of Coronary Artery, Four or More Arteries with Three Intraluminal Devices,	ICD-10-PCS	Procedure
	Percutaneous Endoscopic Approach		
02734G6	Dilation of Coronary Artery, Four or More Arteries, Bifurcation, with Four or More	ICD-10-PCS	Procedure
	Intraluminal Devices, Percutaneous Endoscopic Approach		
02734GZ	Dilation of Coronary Artery, Four or More Arteries with Four or More Intraluminal Devices,	ICD-10-PCS	Procedure
	Percutaneous Endoscopic Approach		
02734T6	Dilation of Coronary Artery, Four or More Arteries, Bifurcation, with Radioactive	ICD-10-PCS	Procedure
	Intraluminal Device, Percutaneous Endoscopic Approach		
02734TZ	Dilation of Coronary Artery, Four or More Arteries with Radioactive Intraluminal Device,	ICD-10-PCS	Procedure
	Percutaneous Endoscopic Approach		
02734Z6	Dilation of Coronary Artery, Four or More Arteries, Bifurcation, Percutaneous Endoscopic	ICD-10-PCS	Procedure
	Approach		
02734ZZ	Dilation of Coronary Artery, Four or More Arteries, Percutaneous Endoscopic Approach	ICD-10-PCS	Procedure
02C00Z6	Extirpation of Matter from Coronary Artery, One Artery, Bifurcation, Open Approach	ICD-10-PCS	Drocoduro
0200020	Extripation of Matter from Coronary Artery, One Artery, Bildication, Open Approach	ICD-10-PC3	FIOCEUUIE
02C00ZZ	Extirpation of Matter from Coronary Artery, One Artery, Open Approach	ICD-10-PCS	Procedure
02C0022	Extirpation of Matter from Coronary Artery, One Artery, Bifurcation, Percutaneous	ICD-10-PCS	
0200320	Approach	100-10-1 05	Trocedure
02C03ZZ	Extirpation of Matter from Coronary Artery, One Artery, Percutaneous Approach	ICD-10-PCS	Procedure
02C0322	Extirpation of Matter from Coronary Artery, One Artery, Bifurcation, Percutaneous	ICD-10-PCS	
0200420	Endoscopic Approach	101 05	Troccure
02C04ZZ	Extirpation of Matter from Coronary Artery, One Artery, Percutaneous Endoscopic	ICD-10-PCS	Procedure
0200122	Approach		i i occuri c
02C10Z6	Extirpation of Matter from Coronary Artery, Two Arteries, Bifurcation, Open Approach	ICD-10-PCS	Procedure
0201020			1100cddi c
02C10ZZ	Extirpation of Matter from Coronary Artery, Two Arteries, Open Approach	ICD-10-PCS	Procedure
02C13Z6	Extirpation of Matter from Coronary Artery, Two Arteries, Bifurcation, Percutaneous	ICD-10-PCS	
	Approach		
02C13ZZ	Extirpation of Matter from Coronary Artery, Two Arteries, Percutaneous Approach	ICD-10-PCS	Procedure
02C14Z6	Extirpation of Matter from Coronary Artery, Two Arteries, Bifurcation, Percutaneous	ICD-10-PCS	
	Endoscopic Approach		···· -
02C14ZZ	Extirpation of Matter from Coronary Artery, Two Arteries, Percutaneous Endoscopic	ICD-10-PCS	Procedure
	Approach		



Code	Description		Code Category
02C20Z6	Extirpation of Matter from Coronary Artery, Three Arteries, Bifurcation, Open Approach	ICD-10-PCS	Procedure
0202077	Estimation of Matter frame Canonamy Antomy Three Astronomy Open Astronomy		Due ee duur-
02C20ZZ	Extirpation of Matter from Coronary Artery, Three Arteries, Open Approach	ICD-10-PCS	
02C23Z6	Extirpation of Matter from Coronary Artery, Three Arteries, Bifurcation, Percutaneous	ICD-10-PCS	Procedure
02C23ZZ	Approach Extirpation of Matter from Coronary Artery, Three Arteries, Percutaneous Approach	ICD-10-PCS	Drocoduro
0202322	Extripation of Matter from Coronary Artery, Three Artenes, Percutaneous Approach	ICD-10-PCS	Procedure
02C24Z6	Extirpation of Matter from Coronary Artery, Three Arteries, Bifurcation, Percutaneous	ICD-10-PCS	Procedure
0101.10	Endoscopic Approach		
02C24ZZ	Extirpation of Matter from Coronary Artery, Three Arteries, Percutaneous Endoscopic	ICD-10-PCS	Procedure
	Approach		
02C30Z6	Extirpation of Matter from Coronary Artery, Four or More Arteries, Bifurcation, Open	ICD-10-PCS	Procedure
	Approach		
02C30ZZ	Extirpation of Matter from Coronary Artery, Four or More Arteries, Open Approach	ICD-10-PCS	Procedure
02C33Z6	Extirpation of Matter from Coronary Artery, Four or More Arteries, Bifurcation,	ICD-10-PCS	Procedure
	Percutaneous Approach		
02C33ZZ	Extirpation of Matter from Coronary Artery, Four or More Arteries, Percutaneous	ICD-10-PCS	Procedure
	Approach		
02C34Z6	Extirpation of Matter from Coronary Artery, Four or More Arteries, Bifurcation,	ICD-10-PCS	Procedure
	Percutaneous Endoscopic Approach		
02C34ZZ	Extirpation of Matter from Coronary Artery, Four or More Arteries, Percutaneous	ICD-10-PCS	Procedure
0204077	Endoscopic Approach		Due e e du
02QA0ZZ	Repair Heart, Open Approach	ICD-10-PCS	
02QA3ZZ		ICD-10-PCS	
02QA4ZZ		ICD-10-PCS	
02QB0ZZ 02QB3ZZ		ICD-10-PCS ICD-10-PCS	
02QB3ZZ 02QB4ZZ		ICD-10-PCS	
02QB42Z 02QC0ZZ	Repair Right Heart, Percutaneous Endoscopic Approach Repair Left Heart, Open Approach	ICD-10-PCS	
02QC022 02QC3ZZ	Repair Left Heart, Open Approach Repair Left Heart, Percutaneous Approach	ICD-10-PCS	
02QC3ZZ 02QC4ZZ	Repair Left Heart, Percutaneous Endoscopic Approach	ICD-10-PCS	
3E07017	Introduction of Other Thrombolytic into Coronary Artery, Open Approach	ICD-10-PCS	
3E070PZ	Introduction of Platelet Inhibitor into Coronary Artery, Open Approach	ICD-10-PCS	
3E07317	Introduction of Other Thrombolytic into Coronary Artery, Percutaneous Approach	ICD-10-PCS	
3E073PZ	Introduction of Platelet Inhibitor into Coronary Artery, Percutaneous Approach	ICD-10-PCS	Procedure
00566	Anesthesia for direct coronary artery bypass grafting; without pump oxygenator	CPT-4	Procedure
00567	Anesthesia for direct coronary artery bypass grafting; without pump oxygenator	CPT-4	Procedure
33508	Endoscopy, surgical, including video-assisted harvest of vein(s) for coronary artery bypass	CPT-4	Procedure
	procedure (List separately in addition to code for primary procedure)		
	· · · · · · · · · · · · · · · · · · ·		
33510	Coronary artery bypass, vein only; single coronary venous graft	CPT-4	Procedure
33511	Coronary artery bypass, vein only; 2 coronary venous grafts	CPT-4	Procedure
33512	Coronary artery bypass, vein only; 3 coronary venous grafts	CPT-4	Procedure
33513	Coronary artery bypass, vein only; 4 coronary venous grafts	CPT-4	Procedure
33514	Coronary artery bypass, vein only; 5 coronary venous grafts	CPT-4	Procedure
33516	Coronary artery bypass, vein only; 6 or more coronary venous grafts	CPT-4	Procedure



Code	Description	Code Type	Code Category
33517	Coronary artery bypass, using venous graft(s) and arterial graft(s); single vein graft (List	CPT-4	Procedure
	separately in addition to code for primary procedure)		
33518	Coronary artery bypass, using venous graft(s) and arterial graft(s); 2 venous grafts (List	CPT-4	Procedure
	separately in addition to code for primary procedure)		
33519	Coronary artery bypass, using venous graft(s) and arterial graft(s); 3 venous grafts (List	CPT-4	Procedure
	separately in addition to code for primary procedure)		
33521	Coronary artery bypass, using venous graft(s) and arterial graft(s); 4 venous grafts (List	CPT-4	Procedure
	separately in addition to code for primary procedure)		
33522	Coronary artery bypass, using venous graft(s) and arterial graft(s); 5 venous grafts (List	CPT-4	Procedure
	separately in addition to code for primary procedure)		
33523	Coronary artery bypass, using venous graft(s) and arterial graft(s); 6 or more venous grafts	CPT-4	Procedure
	(List separately in addition to code for primary procedure)		
33530	Reoperation, coronary artery bypass procedure or valve procedure, more than 1 month	CPT-4	Procedure
	after original operation (List separately in addition to code for primary procedure)		
33533	Coronary artery bypass, using arterial graft(s); single arterial graft	CPT-4	Procedure
33534	Coronary artery bypass, using arterial graft(s); 2 coronary arterial grafts	CPT-4	Procedure
33535	Coronary artery bypass, using arterial graft(s); 3 coronary arterial grafts	CPT-4	Procedure
33536	Coronary artery bypass, using arterial graft(s); 4 or more coronary arterial grafts	CPT-4	Procedure
33572	Coronary endarterectomy, open, any method, of left anterior descending, circumflex, or	CPT-4	Procedure
00072	right coronary artery performed in conjunction with coronary artery bypass graft		
	procedure, each vessel (List separately in addition to primary procedure)		
	procedure, each vesser leist separatery in addition to primary procedure,		
35500	Harvest of upper extremity vein, 1 segment, for lower extremity or coronary artery bypass	CPT-4	Procedure
	procedure (List separately in addition to code for primary procedure)		
35600	Harvest of upper extremity artery, 1 segment, for coronary artery bypass procedure (List	CPT-4	Procedure
	separately in addition to code for primary procedure)		
92920	Percutaneous transluminal coronary angioplasty; single major coronary artery or branch	CPT-4	Procedure
92921	Percutaneous transluminal coronary angioplasty; each additional branch of a major	CPT-4	Procedure
	coronary artery (List separately in addition to code for primary procedure)		
92924	Percutaneous transluminal coronary atherectomy, with coronary angioplasty when	CPT-4	Procedure
	performed; single major coronary artery or branch		
92925	Percutaneous transluminal coronary atherectomy, with coronary angioplasty when	CPT-4	Procedure
	performed; each additional branch of a major coronary artery (List separately in addition		
	to code for primary procedure)		.
92928	Percutaneous transcatheter placement of intracoronary stent(s), with coronary	CPT-4	Procedure
02020	angioplasty when performed; single major coronary artery or branch	60 7 4	
92929	Percutaneous transcatheter placement of intracoronary stent(s), with coronary	CPT-4	Procedure
	angioplasty when performed; each additional branch of a major coronary artery (List		
	separately in addition to code for primary procedure)		
92933	Percutaneous transluminal coronary atherectomy, with intracoronary stent, with coronary	CP1-4	Procedure
0000	angioplasty when performed; single major coronary artery or branch		
92934	Percutaneous transluminal coronary atherectomy, with intracoronary stent, with coronary	CPT-4	Procedure
	angioplasty when performed; each additional branch of a major coronary artery (List		
	separately in addition to code for primary procedure)		



Code	Description	Code Type	Code Category
92937	Percutaneous transluminal revascularization of or through coronary artery bypass graft	CPT-4	Procedure
	(internal mammary, free arterial, venous), any combination of intracoronary stent,		
	atherectomy and angioplasty, including distal protection when performed; single vessel		
92938	Percutaneous transluminal revascularization of or through coronary artery bypass graft	CPT-4	Procedure
	(internal mammary, free arterial, venous), any combination of intracoronary stent,		
	atherectomy and angioplasty, including distal protection when performed; each additional		
	branch subtended by the bypass graft (List separately in addition to code for primary		
02041	nrocedure)	CDT 4	Dracadura
92941	Percutaneous transluminal revascularization of acute total/subtotal occlusion during acute myocardial infarction, coronary artery or coronary artery bypass graft, any combination of		Procedure
	intracoronary stent, atherectomy and angioplasty, including aspiration thrombectomy		
	when performed, single vessel		
92943	Percutaneous transluminal revascularization of chronic total occlusion, coronary artery,	CPT-4	Procedure
	coronary artery branch, or coronary artery bypass graft, any combination of intracoronary		
	stent, atherectomy and angioplasty; single vessel		
92944	Percutaneous transluminal revascularization of chronic total occlusion, coronary artery,	CPT-4	Procedure
	coronary artery branch, or coronary artery bypass graft, any combination of intracoronary		
	stent, atherectomy and angioplasty; each additional coronary artery, coronary artery		
	branch, or bypass graft (List separately in addition to code for primary procedure)		
92973	Percutaneous transluminal coronary thrombectomy mechanical (List separately in addition	CPT-4	Procedure
	to code for primary procedure)		
92975	Thrombolysis, coronary; by intracoronary infusion, including selective coronary	CPT-4	Procedure
92977	angiography Thrombolysis, coronary; by intravenous infusion	CPT-4	Procedure
92977	Transcatheter placement of an intracoronary stent(s), percutaneous, with or without other	-	Procedure
52500	therapeutic intervention, any method; single vessel		Trocedure
92981	Transcatheter placement of an intracoronary stent(s), percutaneous, with or without other	CPT-4	Procedure
	therapeutic intervention, any method; each additional vessel (List separately in addition to		
	code for primary procedure)		
92982	Percutaneous transluminal coronary balloon angioplasty; single vessel	CPT-4	Procedure
92984	Percutaneous transluminal coronary balloon angioplasty; each additional vessel (List	CPT-4	Procedure
	separately in addition to code for primary procedure)		
92995	Percutaneous transluminal coronary atherectomy, by mechanical or other method, with or	CPT-4	Procedure
92996	without balloon angioplasty; single vessel Percutaneous transluminal coronary atherectomy, by mechanical or other method, with or	CDT 4	Procedure
92990	without balloon angioplasty; each additional vessel (List separately in addition to code for	CP1-4	Procedure
	primary procedure)		
93455	Catheter placement in coronary artery(s) for coronary angiography, including	CPT-4	Procedure
	intraprocedural injection(s) for coronary angiography, imaging supervision and		
	interpretation; with catheter placement(s) in bypass graft(s) (internal mammary, free		
	arterial, venous grafts) including intraprocedural injection(s) for bypass graft angiography		



Code	Description	Code Type	Code Category
93457	Catheter placement in coronary artery(s) for coronary angiography, including intraprocedural injection(s) for coronary angiography, imaging supervision and interpretation; with catheter placement(s) in bypass graft(s) (internal mammary, free arterial, venous grafts) including intraprocedural injection(s) for bypass graft angiography and right heart catheterization	CPT-4	Procedure
93459	Catheter placement in coronary artery(s) for coronary angiography, including intraprocedural injection(s) for coronary angiography, imaging supervision and interpretation; with left heart catheterization including intraprocedural injection(s) for left ventriculography, when performed, catheter placement(s) in bypass graft(s) (internal mammary, free arterial, venous grafts) with bypass graft angiography	CPT-4	Procedure
93461	Catheter placement in coronary artery(s) for coronary angiography, including intraprocedural injection(s) for coronary angiography, imaging supervision and interpretation; with right and left heart catheterization including intraprocedural injection(s) for left ventriculography, when performed, catheter placement(s) in bypass graft(s) (internal mammary, free arterial, venous grafts) with bypass graft angiography	CPT-4	Procedure
93508	Catheter placement in coronary artery(s), arterial coronary conduit(s), and/or venous coronary bypass graft(s) for coronary angiography without concomitant left heart catheterization	CPT-4	Procedure
93540	Injection procedure during cardiac catheterization; for selective opacification of aortocoronary venous bypass grafts, 1 or more coronary arteries	CPT-4	Procedure
93556	Imaging supervision, interpretation and report for injection procedure(s) during cardiac catheterization; pulmonary angiography, aortography, and/or selective coronary angiography including venous bypass grafts and arterial conduits (whether native or used in bypass)	CPT-4	Procedure
93564	Injection procedure during cardiac catheterization including imaging supervision, interpretation, and report; for selective opacification of aortocoronary venous or arterial bypass graft(s) (eg, aortocoronary saphenous vein, free radial artery, or free mammary artery graft) to one or more coronary arteries and in situ arterial conduits (eg, internal mammary), whether native or used for bypass to one or more coronary arteries during congenital heart catheterization, when performed (List separately in addition to code for primary procedure)	CPT-4	Procedure
C9600	Percutaneous transcatheter placement of drug eluting intracoronary stent(s), with coronary angioplasty when performed; single major coronary artery or branch	HCPCS	Procedure
C9601	Percutaneous transcatheter placement of drug-eluting intracoronary stent(s), with coronary angioplasty when performed; each additional branch of a major coronary artery (list separately in addition to code for primary procedure)	HCPCS	Procedure
C9602	Percutaneous transluminal coronary atherectomy, with drug eluting intracoronary stent, with coronary angioplasty when performed; single major coronary artery or branch	HCPCS	Procedure
C9603	Percutaneous transluminal coronary atherectomy, with drug-eluting intracoronary stent, with coronary angioplasty when performed; each additional branch of a major coronary artery (list separately in addition to code for primary procedure)	HCPCS	Procedure



Code	Description	Code Type	Code Category
C9604	Percutaneous transluminal revascularization of or through coronary artery bypass graft (internal mammary, free arterial, venous), any combination of drug-eluting intracoronary stent, atherectomy and angioplasty, including distal protection when performed; single vessel	HCPCS	Procedure
C9605	Percutaneous transluminal revascularization of or through coronary artery bypass graft (internal mammary, free arterial, venous), any combination of drug-eluting intracoronary stent, atherectomy and angioplasty, including distal protection when performed; each additional branch subtended by the bypass graft (list separately in addition to code for	HCPCS	Procedure
C9606	primary procedure) Percutaneous transluminal revascularization of acute total/subtotal occlusion during acute myocardial infarction, coronary artery or coronary artery bypass graft, any combination of drug-eluting intracoronary stent, atherectomy and angioplasty, including aspiration	HCPCS	Procedure
C9607	thrombectomv when performed. single vessel Percutaneous transluminal revascularization of chronic total occlusion, coronary artery, coronary artery branch, or coronary artery bypass graft, any combination of drug-eluting	HCPCS	Procedure
C9608	intracoronary stent, atherectomy and angioplasty; single vessel Percutaneous transluminal revascularization of chronic total occlusion, coronary artery, coronary artery branch, or coronary artery bypass graft, any combination of drug-eluting intracoronary stent, atherectomy and angioplasty; each additional coronary artery, coronary artery branch, or bypass graft (list separately in addition to code for primary procedure)	HCPCS	Procedure
G0290	Transcatheter placement of a drug eluting intracoronary stent(s), percutaneous, with or without other therapeutic intervention, any method; single vessel	HCPCS	Procedure
G0291	Transcatheter placement of a drug eluting intracoronary stent(s), percutaneous, with or without other therapeutic intervention, any method; each additional vessel	HCPCS	Procedure
G8158	Patient documented to have received coronary artery bypass graft with use of internal mammary artery	HCPCS	Procedure
G8159	Patient documented to have received coronary artery bypass graft without use of internal mammary artery	HCPCS	Procedure
G8161	Patient with isolated coronary artery bypass graft documented to have received pre- operative beta-blockade	HCPCS	Procedure
G8162	Patient with isolated coronary artery bypass graft not documented to have received preoperative beta-blockade	HCPCS	Procedure
G8163	Clinician documented that patient with isolated coronary artery bypass graft was not an eligible candidate for pre-operative beta-blockade measure	HCPCS	Procedure
G8164	Patient with isolated coronary artery bypass graft documented to have prolonged intubation	HCPCS	Procedure
G8165	Patient with isolated coronary artery bypass graft not documented to have prolonged intubation	HCPCS	Procedure
G8166	Patient with isolated coronary artery bypass graft documented to have required surgical re exploration	- HCPCS	Procedure
G8167	Patient with isolated coronary artery bypass graft did not require surgical re-exploration	HCPCS	Procedure
G8170	Patient with isolated coronary artery bypass graft documented to have been discharged on aspirin or clopidogrel	HCPCS	Procedure



Code	Description	Code Type	Code Category
G8171	Patient with isolated coronary artery bypass graft not documented to have been	HCPCS	Procedure
	discharged on aspirin or clopidogrel		
G8172	Clinician documented that patient with isolated coronary artery bypass graft was not an	HCPCS	Procedure
	eligible candidate for antiplatelet therapy at discharge measure		
	Diabetes		
250	Diabetes mellitus	ICD-9-CM	Diagnosis
250.0	Diabetes mellitus without mention of complication	ICD-9-CM	Diagnosis
250.00	Diabetes mellitus without mention of complication, type II or unspecified type, not stated as uncontrolled	ICD-9-CM	Diagnosis
250.01	Diabetes mellitus without mention of complication, type I [juvenile type], not stated as uncontrolled	ICD-9-CM	Diagnosis
250.02	Diabetes mellitus without mention of complication, type II or unspecified type, uncontrolled	ICD-9-CM	Diagnosis
250.03	Diabetes mellitus without mention of complication, type I [juvenile type], uncontrolled	ICD-9-CM	Diagnosis
250.1	Diabetes with ketoacidosis	ICD-9-CM	Diagnosis
250.10	Diabetes with ketoacidosis, type II or unspecified type, not stated as uncontrolled	ICD-9-CM	Diagnosis
250.11	Diabetes with ketoacidosis, type I [juvenile type], not stated as uncontrolled	ICD-9-CM	Diagnosis
250.12	Diabetes with ketoacidosis, type II or unspecified type, uncontrolled	ICD-9-CM	Diagnosis
250.13	Diabetes with ketoacidosis, type I [juvenile type], uncontrolled	ICD-9-CM	Diagnosis
250.2	Diabetes with hyperosmolarity	ICD-9-CM	Diagnosis
250.20	Diabetes with hyperosmolarity, type II or unspecified type, not stated as uncontrolled	ICD-9-CM	Diagnosis
250.21	Diabetes with hyperosmolarity, type I [juvenile type], not stated as uncontrolled	ICD-9-CM	Diagnosis
250.22	Diabetes with hyperosmolarity, type II or unspecified type, uncontrolled	ICD-9-CM	Diagnosis
250.23	Diabetes with hyperosmolarity, type I [juvenile type], uncontrolled	ICD-9-CM	Diagnosis
250.3	Diabetes with other coma	ICD-9-CM	Diagnosis
250.30	Diabetes with other coma, type II or unspecified type, not stated as uncontrolled	ICD-9-CM	Diagnosis
250.31	Diabetes with other coma, type I [juvenile type], not stated as uncontrolled	ICD-9-CM	Diagnosis
250.32	Diabetes with other coma, type II or unspecified type, uncontrolled	ICD-9-CM	Diagnosis
250.33	Diabetes with other coma, type I [juvenile type], uncontrolled	ICD-9-CM	Diagnosis
250.4	Diabetes with renal manifestations	ICD-9-CM	Diagnosis
250.40	Diabetes with renal manifestations, type II or unspecified type, not stated as uncontrolled	ICD-9-CM	Diagnosis
250.41	Diabetes with renal manifestations, type I [juvenile type], not stated as uncontrolled	ICD-9-CM	Diagnosis
250.42	Diabetes with renal manifestations, type II or unspecified type, uncontrolled	ICD-9-CM	Diagnosis
250.43	Diabetes with renal manifestations, type I [juvenile type], uncontrolled	ICD-9-CM	Diagnosis
250.5	Diabetes with ophthalmic manifestations	ICD-9-CM	Diagnosis
250.50	Diabetes with ophthalmic manifestations, type II or unspecified type, not stated as uncontrolled	ICD-9-CM	Diagnosis
250.51	Diabetes with ophthalmic manifestations, type I [juvenile type], not stated as uncontrolled	ICD-9-CM	Diagnosis
250.52	Diabetes with ophthalmic manifestations, type II or unspecified type, uncontrolled	ICD-9-CM	Diagnosis
250.53	Diabetes with ophthalmic manifestations, type I [juvenile type], uncontrolled	ICD-9-CM	Diagnosis
250.6	Diabetes with neurological manifestations	ICD-9-CM	Diagnosis



Code	Description	Code Type	Code Category
250.60	Diabetes with neurological manifestations, type II or unspecified type, not stated as	ICD-9-CM	Diagnosis
	uncontrolled		
250.61	Diabetes with neurological manifestations, type I [juvenile type], not stated as	ICD-9-CM	Diagnosis
	uncontrolled		
250.62	Diabetes with neurological manifestations, type II or unspecified type, uncontrolled	ICD-9-CM	Diagnosis
250.63	Diabetes with neurological manifestations, type I [juvenile type], uncontrolled	ICD-9-CM	Diagnosis
250.7	Diabetes with peripheral circulatory disorders	ICD-9-CM	Diagnosis
250.70	Diabetes with peripheral circulatory disorders, type II or unspecified type, not stated as	ICD-9-CM	Diagnosis
250 74	uncontrolled		Diamania
250.71	Diabetes with peripheral circulatory disorders, type I [juvenile type], not stated as	ICD-9-CM	Diagnosis
250 72	uncontrolled		Diamania
250.72	Diabetes with peripheral circulatory disorders, type II or unspecified type, uncontrolled	ICD-9-CM	Diagnosis
250.73	Diabetes with peripheral circulatory disorders, type I [juvenile type], uncontrolled	ICD-9-CM	Diagnosis
250.8	Diabetes with other specified manifestations	ICD-9-CM	Diagnosis
250.80	Diabetes with other specified manifestations, type II or unspecified type, not stated as	ICD-9-CM	Diagnosis
	uncontrolled		
250.81	Diabetes with other specified manifestations, type I [juvenile type], not stated as	ICD-9-CM	Diagnosis
	uncontrolled		0
250.82	Diabetes with other specified manifestations, type II or unspecified type, uncontrolled	ICD-9-CM	Diagnosis
			0
250.83	Diabetes with other specified manifestations, type I [juvenile type], uncontrolled	ICD-9-CM	Diagnosis
250.9	Diabetes with unspecified complication	ICD-9-CM	Diagnosis
250.90	Diabetes with unspecified complication, type II or unspecified type, not stated as	ICD-9-CM	Diagnosis
	uncontrolled		
250.91	Diabetes with unspecified complication, type I [juvenile type], not stated as uncontrolled	ICD-9-CM	Diagnosis
250.02			. .
250.92	Diabetes with unspecified complication, type II or unspecified type, uncontrolled	ICD-9-CM	Diagnosis
250.93	Diabetes with unspecified complication, type I [juvenile type], uncontrolled	ICD-9-CM	Diagnosis
E11.9	Type 2 diabetes mellitus without complications	ICD-10-CM	Diagnosis
E10.9	Type 1 diabetes mellitus without complications	ICD-10-CM	Diagnosis
E11.65	Type 2 diabetes mellitus with hyperglycemia	ICD-10-CM	Diagnosis
E10.65	Type 1 diabetes mellitus with hyperglycemia	ICD-10-CM	Diagnosis
E11.69	Type 2 diabetes mellitus with other specified complication	ICD-10-CM	Diagnosis
E13.10	Other specified diabetes mellitus with ketoacidosis without coma	ICD-10-CM	Diagnosis
E10.10	Type 1 diabetes mellitus with ketoacidosis without coma	ICD-10-CM	Diagnosis
E11.00	Type 2 diabetes mellitus with hyperosmolarity without nonketotic hyperglycemic-	ICD-10-CM	Diagnosis
	hyperosmolar coma (NKHHC)		
E11.01	Type 2 diabetes mellitus with hyperosmolarity with coma	ICD-10-CM	Diagnosis
E10.69	Type 1 diabetes mellitus with other specified complication	ICD-10-CM	Diagnosis
E11.641	Type 2 diabetes mellitus with hypoglycemia with coma	ICD-10-CM	Diagnosis
E10.11	Type 1 diabetes mellitus with ketoacidosis with coma	ICD-10-CM	Diagnosis
E10.641	Type 1 diabetes mellitus with hypoglycemia with coma	ICD-10-CM	Diagnosis
E11.29	Type 2 diabetes mellitus with other diabetic kidney complication	ICD-10-CM	Diagnosis
E10.29	Type 1 diabetes mellitus with other diabetic kidney complication	ICD-10-CM	Diagnosis
E11.21	Type 2 diabetes mellitus with diabetic nephropathy	ICD-10-CM	Diagnosis



Code	Description	Code Type	Code Catagory
E10.21	Type 1 diabetes mellitus with diabetic nephropathy	ICD-10-CM	Code Category Diagnosis
E10.21 E11.311	Type 2 diabetes mellitus with unspecified diabetic retinopathy with macular edema	ICD-10-CM	Diagnosis
	Type 2 diabetes mentus with dispecticed diabetic retinopatity with macular edema		Diagnosis
E11.319	Type 2 diabetes mellitus with unspecified diabetic retinopathy without macular edema	ICD-10-CM	Diagnosis
L11.515	Type 2 diabetes mentas with anspectica diabete retinopatity without indealar eacha		Diagnosis
E11.36	Type 2 diabetes mellitus with diabetic cataract	ICD-10-CM	Diagnosis
E11.39	Type 2 diabetes mellitus with other diabetic ophthalmic complication	ICD-10-CM	Diagnosis
E10.311	Type 1 diabetes mellitus with unspecified diabetic retinopathy with macular edema	ICD-10-CM	Diagnosis
210.011			Blaghosis
E10.319	Type 1 diabetes mellitus with unspecified diabetic retinopathy without macular edema	ICD-10-CM	Diagnosis
E10.36	Type 1 diabetes mellitus with diabetic cataract	ICD-10-CM	Diagnosis
E10.37X1	Type 1 diabetes mellitus with diabetic macular edema, resolved following treatment, right	ICD-10-CM	Diagnosis
	eye		-
E10.37X2	Type 1 diabetes mellitus with diabetic macular edema, resolved following treatment, left	ICD-10-CM	Diagnosis
	eye		
E10.37X3	Type 1 diabetes mellitus with diabetic macular edema, resolved following treatment,	ICD-10-CM	Diagnosis
	bilateral		
E10.37X9	Type 1 diabetes mellitus with diabetic macular edema, resolved following treatment,	ICD-10-CM	Diagnosis
	unspecified eye		
E10.39	Type 1 diabetes mellitus with other diabetic ophthalmic complication	ICD-10-CM	Diagnosis
E11.40	Type 2 diabetes mellitus with diabetic neuropathy, unspecified	ICD-10-CM	Diagnosis
E10.40	Type 1 diabetes mellitus with diabetic neuropathy, unspecified	ICD-10-CM	Diagnosis
E11.51	Type 2 diabetes mellitus with diabetic peripheral angiopathy without gangrene	ICD-10-CM	Diagnosis
E10.51	Type 1 diabetes mellitus with diabetic peripheral angiopathy without gangrene	ICD-10-CM	Diagnosis
E11.618	Type 2 diabetes mellitus with other diabetic arthropathy	ICD-10-CM	Diagnosis
E11.620	Type 2 diabetes mellitus with diabetic dermatitis	ICD-10-CM	Diagnosis
E11.621	Type 2 diabetes mellitus with foot ulcer	ICD-10-CM	Diagnosis
E11.622	Type 2 diabetes mellitus with other skin ulcer	ICD-10-CM	Diagnosis
E11.628	Type 2 diabetes mellitus with other skin complications	ICD-10-CM	Diagnosis
E11.630	Type 2 diabetes mellitus with periodontal disease	ICD-10-CM	Diagnosis
E11.638	Type 2 diabetes mellitus with other oral complications	ICD-10-CM	Diagnosis
E11.649	Type 2 diabetes mellitus with hypoglycemia without coma	ICD-10-CM	Diagnosis
E10.618	Type 1 diabetes mellitus with other diabetic arthropathy	ICD-10-CM	Diagnosis
E10.620	Type 1 diabetes mellitus with diabetic dermatitis	ICD-10-CM	Diagnosis
E10.621	Type 1 diabetes mellitus with foot ulcer	ICD-10-CM	Diagnosis
E10.622	Type 1 diabetes mellitus with other skin ulcer	ICD-10-CM	Diagnosis
E10.628	Type 1 diabetes mellitus with other skin complications	ICD-10-CM	Diagnosis
E10.630	Type 1 diabetes mellitus with periodontal disease	ICD-10-CM	Diagnosis
E10.638	Type 1 diabetes mellitus with other oral complications	ICD-10-CM	Diagnosis
E10.649	Type 1 diabetes mellitus with hypoglycemia without coma	ICD-10-CM	Diagnosis
E11.8	Type 2 diabetes mellitus with unspecified complications	ICD-10-CM	Diagnosis
E10.8	Type 1 diabetes mellitus with unspecified complications	ICD-10-CM	Diagnosis
E13.9	Other specified diabetes mellitus without complications	ICD-10-CM	Diagnosis
E13.00	Other specified diabetes mellitus with hyperosmolarity without nonketotic hyperglycemic-	ICD-10-CM	Diagnosis
	hyperosmolar coma (NKHHC)		
E13.01	Other specified diabetes mellitus with hyperosmolarity with coma	ICD-10-CM	Diagnosis



		_	
Code	Description	Code Type	Code Category
E13.11	Other specified diabetes mellitus with ketoacidosis with coma	ICD-10-CM	Diagnosis
E13.641	Other specified diabetes mellitus with hypoglycemia with coma	ICD-10-CM	Diagnosis
E13.21	Other specified diabetes mellitus with diabetic nephropathy	ICD-10-CM	Diagnosis
E13.22	Other specified diabetes mellitus with diabetic chronic kidney disease	ICD-10-CM	Diagnosis
E13.29	Other specified diabetes mellitus with other diabetic kidney complication	ICD-10-CM	Diagnosis
E11.22	Type 2 diabetes mellitus with diabetic chronic kidney disease	ICD-10-CM	Diagnosis
E10.22	Type 1 diabetes mellitus with diabetic chronic kidney disease	ICD-10-CM	Diagnosis
E11.3211	Type 2 diabetes mellitus with mild nonproliferative diabetic retinopathy with macular edema, right eye	ICD-10-CM	Diagnosis
E11.3212	Type 2 diabetes mellitus with mild nonproliferative diabetic retinopathy with macular edema, left eye	ICD-10-CM	Diagnosis
E11.3213	Type 2 diabetes mellitus with mild nonproliferative diabetic retinopathy with macular edema, bilateral	ICD-10-CM	Diagnosis
E11.3219	Type 2 diabetes mellitus with mild nonproliferative diabetic retinopathy with macular edema, unspecified eye	ICD-10-CM	Diagnosis
E11.3291	Type 2 diabetes mellitus with mild nonproliferative diabetic retinopathy without macular edema, right eye	ICD-10-CM	Diagnosis
E11.3292	Type 2 diabetes mellitus with mild nonproliferative diabetic retinopathy without macular edema, left eye	ICD-10-CM	Diagnosis
E11.3293		ICD-10-CM	Diagnosis
E11.3299	Type 2 diabetes mellitus with mild nonproliferative diabetic retinopathy without macular edema, unspecified eye	ICD-10-CM	Diagnosis
E11.3311	Type 2 diabetes mellitus with moderate nonproliferative diabetic retinopathy with macular edema, right eye	ICD-10-CM	Diagnosis
E11.3312	Type 2 diabetes mellitus with moderate nonproliferative diabetic retinopathy with macular edema, left eye	ICD-10-CM	Diagnosis
E11.3313	Type 2 diabetes mellitus with moderate nonproliferative diabetic retinopathy with macular edema, bilateral	ICD-10-CM	Diagnosis
E11.3319	Type 2 diabetes mellitus with moderate nonproliferative diabetic retinopathy with macular	ICD-10-CM	Diagnosis
E11.3391	edema, unspecified eye Type 2 diabetes mellitus with moderate nonproliferative diabetic retinopathy without	ICD-10-CM	Diagnosis
E11.3392	macular edema, right eye Type 2 diabetes mellitus with moderate nonproliferative diabetic retinopathy without	ICD-10-CM	Diagnosis
E11.3393	macular edema, left eye Type 2 diabetes mellitus with moderate nonproliferative diabetic retinopathy without	ICD-10-CM	Diagnosis
E11.3399	macular edema, bilateral Type 2 diabetes mellitus with moderate nonproliferative diabetic retinopathy without	ICD-10-CM	Diagnosis
E11.3411	macular edema, unspecified eye Type 2 diabetes mellitus with severe nonproliferative diabetic retinopathy with macular	ICD-10-CM	Diagnosis
E11.3412	edema, right eye Type 2 diabetes mellitus with severe nonproliferative diabetic retinopathy with macular	ICD-10-CM	Diagnosis
E11.3413		ICD-10-CM	Diagnosis
E11.3419	edema, bilateral Type 2 diabetes mellitus with severe nonproliferative diabetic retinopathy with macular edema, unspecified eye	ICD-10-CM	Diagnosis



Code	Description	Codo Turo	Codo Cotogony
-	Description Type 2 diabetes mellitus with severe nonproliferative diabetic retinopathy without	Code Type ICD-10-CM	Code Category Diagnosis
L11.34J1	macular edema, right eye		Diagnosis
E11.3492	Type 2 diabetes mellitus with severe nonproliferative diabetic retinopathy without	ICD-10-CM	Diagnosis
	macular edema, left eye		
E11.3493	Type 2 diabetes mellitus with severe nonproliferative diabetic retinopathy without	ICD-10-CM	Diagnosis
	macular edema, bilateral		-
E11.3499	Type 2 diabetes mellitus with severe nonproliferative diabetic retinopathy without	ICD-10-CM	Diagnosis
	macular edema, unspecified eye		
E11.3511	Type 2 diabetes mellitus with proliferative diabetic retinopathy with macular edema, right	ICD-10-CM	Diagnosis
	eye		
E11.3512	Type 2 diabetes mellitus with proliferative diabetic retinopathy with macular edema, left	ICD-10-CM	Diagnosis
	eye		
E11.3513	Type 2 diabetes mellitus with proliferative diabetic retinopathy with macular edema,	ICD-10-CM	Diagnosis
544 2540	bilateral		5
E11.3519	Type 2 diabetes mellitus with proliferative diabetic retinopathy with macular edema,	ICD-10-CM	Diagnosis
E11 2E21	unspecified eye Type 2 diabetes mellitus with proliferative diabetic retinopathy with traction retinal	ICD-10-CM	Diagnosis
L11.3321	detachment involving the macula, right eye		Diagnosis
F11 3522	Type 2 diabetes mellitus with proliferative diabetic retinopathy with traction retinal	ICD-10-CM	Diagnosis
L11.3322	detachment involving the macula, left eye		Diagnosis
E11.3523	Type 2 diabetes mellitus with proliferative diabetic retinopathy with traction retinal	ICD-10-CM	Diagnosis
	detachment involving the macula, bilateral		
E11.3529	Type 2 diabetes mellitus with proliferative diabetic retinopathy with traction retinal	ICD-10-CM	Diagnosis
	detachment involving the macula, unspecified eye		
E11.3531	Type 2 diabetes mellitus with proliferative diabetic retinopathy with traction retinal	ICD-10-CM	Diagnosis
	detachment not involving the macula, right eye		
E11.3532	Type 2 diabetes mellitus with proliferative diabetic retinopathy with traction retinal	ICD-10-CM	Diagnosis
	detachment not involving the macula, left eye		
E11.3533	Type 2 diabetes mellitus with proliferative diabetic retinopathy with traction retinal	ICD-10-CM	Diagnosis
F44 2F20	detachment not involving the macula, bilateral		Diamaria
E11.3539	Type 2 diabetes mellitus with proliferative diabetic retinopathy with traction retinal	ICD-10-CM	Diagnosis
E11 25/1	detachment not involving the macula, unspecified eye Type 2 diabetes mellitus with proliferative diabetic retinopathy with combined traction	ICD-10-CM	Diagnosis
E11.5541	retinal detachment and rhegmatogenous retinal detachment, right eye		Diagnosis
F11 3542	Type 2 diabetes mellitus with proliferative diabetic retinopathy with combined traction	ICD-10-CM	Diagnosis
211.00 12	retinal detachment and rhegmatogenous retinal detachment, left eye		Diagnosis
E11.3543	Type 2 diabetes mellitus with proliferative diabetic retinopathy with combined traction	ICD-10-CM	Diagnosis
	retinal detachment and rhegmatogenous retinal detachment, bilateral		0
E11.3549	Type 2 diabetes mellitus with proliferative diabetic retinopathy with combined traction	ICD-10-CM	Diagnosis
	retinal detachment and rhegmatogenous retinal detachment, unspecified eye		
E11.3551		ICD-10-CM	Diagnosis
E11.3552	Type 2 diabetes mellitus with stable proliferative diabetic retinopathy, left eye	ICD-10-CM	Diagnosis
E11.3553		ICD-10-CM	Diagnosis
E11.3559	Type 2 diabetes mellitus with stable proliferative diabetic retinopathy, unspecified eye	ICD-10-CM	Diagnosis



Code	Description	Code Type	Code Category
	Type 2 diabetes mellitus with proliferative diabetic retinopathy without macular edema,	ICD-10-CM	Diagnosis
	right eye		
E11.3592	Type 2 diabetes mellitus with proliferative diabetic retinopathy without macular edema,	ICD-10-CM	Diagnosis
	left eye		
E11.3593	Type 2 diabetes mellitus with proliferative diabetic retinopathy without macular edema,	ICD-10-CM	Diagnosis
	bilateral		
E11.3599	Type 2 diabetes mellitus with proliferative diabetic retinopathy without macular edema,	ICD-10-CM	Diagnosis
	unspecified eye		
E13.3211	Other specified diabetes mellitus with mild nonproliferative diabetic retinopathy with	ICD-10-CM	Diagnosis
F42 2242	macular edema, right eye		Diamaria
E13.3212	Other specified diabetes mellitus with mild nonproliferative diabetic retinopathy with	ICD-10-CM	Diagnosis
E12 2712	macular edema, left eye Other specified diabetes mellitus with mild nonproliferative diabetic retinopathy with	ICD-10-CM	Diagnosis
L13.3213	macular edema, bilateral		Diagnosis
E13.3219	Other specified diabetes mellitus with mild nonproliferative diabetic retinopathy with	ICD-10-CM	Diagnosis
210.0210	macular edema, unspecified eye		Diagnosis
E13.3291	Other specified diabetes mellitus with mild nonproliferative diabetic retinopathy without	ICD-10-CM	Diagnosis
	macular edema, right eye		0
E13.3292	Other specified diabetes mellitus with mild nonproliferative diabetic retinopathy without	ICD-10-CM	Diagnosis
	macular edema, left eye		
E13.3293	Other specified diabetes mellitus with mild nonproliferative diabetic retinopathy without	ICD-10-CM	Diagnosis
	macular edema, bilateral		
E13.3299	Other specified diabetes mellitus with mild nonproliferative diabetic retinopathy without	ICD-10-CM	Diagnosis
	macular edema, unspecified eye		
E13.3311	Other specified diabetes mellitus with moderate nonproliferative diabetic retinopathy with	ICD-10-CM	Diagnosis
F12 2212	macular edema, right eye		Diagraphia
E13.3312	Other specified diabetes mellitus with moderate nonproliferative diabetic retinopathy with		Diagnosis
F13 3313	macular edema, left eye Other specified diabetes mellitus with moderate nonproliferative diabetic retinopathy with		Diagnosis
L13.3313	macular edema, bilateral		Diagnosis
E13.3319	Other specified diabetes mellitus with moderate nonproliferative diabetic retinopathy with	ICD-10-CM	Diagnosis
	macular edema, unspecified eye		
E13.3391		ICD-10-CM	Diagnosis
	without macular edema, right eye		-
E13.3392	Other specified diabetes mellitus with moderate nonproliferative diabetic retinopathy	ICD-10-CM	Diagnosis
	without macular edema, left eye		
E13.3393		ICD-10-CM	Diagnosis
	without macular edema, bilateral		
E13.3399		ICD-10-CM	Diagnosis
542 2444	without macular edema, unspecified eye		D
E13.3411	Other specified diabetes mellitus with severe nonproliferative diabetic retinopathy with	ICD-10-CM	Diagnosis
E10 0410	macular edema, right eye Other specified diabetes mollitus with severe perpendiferative diabetic retinopathy with		Diagnosia
C13.3412	Other specified diabetes mellitus with severe nonproliferative diabetic retinopathy with macular edema, left eye	ICD-10-CM	Diagnosis
F13 3413	Other specified diabetes mellitus with severe nonproliferative diabetic retinopathy with	ICD-10-CM	Diagnosis
213.3413	macular edema, bilateral		210210313
	macular cacina, bilaterar		



Code	Description	Code Type	Code Category
E13.3419	Other specified diabetes mellitus with severe nonproliferative diabetic retinopathy with	ICD-10-CM	Diagnosis
	macular edema, unspecified eye		
E13.3491	Other specified diabetes mellitus with severe nonproliferative diabetic retinopathy	ICD-10-CM	Diagnosis
	without macular edema, right eye		
E13.3492	Other specified diabetes mellitus with severe nonproliferative diabetic retinopathy	ICD-10-CM	Diagnosis
	without macular edema, left eye		
E13.3493		ICD-10-CM	Diagnosis
	without macular edema, bilateral		
E13.3499	Other specified diabetes mellitus with severe nonproliferative diabetic retinopathy	ICD-10-CM	Diagnosis
	without macular edema, unspecified eye		
E13.3511	Other specified diabetes mellitus with proliferative diabetic retinopathy with macular	ICD-10-CM	Diagnosis
	edema, right eye		<u>.</u>
E13.3512	Other specified diabetes mellitus with proliferative diabetic retinopathy with macular	ICD-10-CM	Diagnosis
F42 2F42	edema, left eye		Diamaria
E13.3513	Other specified diabetes mellitus with proliferative diabetic retinopathy with macular	ICD-10-CM	Diagnosis
E13.3519	edema, bilateral Other specified diabetes mellitus with preliferative diabetic retinenative with macular		Diagnosis
E12.2219		ICD-10-CM	Diagnosis
F12 2521	edema, unspecified eye Other specified diabetes mellitus with proliferative diabetic retinopathy with traction	ICD-10-CM	Diagnosis
L13.3321	retinal detachment involving the macula, right eye		Diagnosis
E13.3522		ICD-10-CM	Diagnosis
210.0022	retinal detachment involving the macula, left eye		Diagnosis
E13.3523	Other specified diabetes mellitus with proliferative diabetic retinopathy with traction	ICD-10-CM	Diagnosis
	retinal detachment involving the macula, bilateral		
E13.3529	Other specified diabetes mellitus with proliferative diabetic retinopathy with traction	ICD-10-CM	Diagnosis
	retinal detachment involving the macula, unspecified eye		0
E13.3531		ICD-10-CM	Diagnosis
	retinal detachment not involving the macula, right eye		
E13.3532		ICD-10-CM	Diagnosis
	retinal detachment not involving the macula, left eye		
E13.3533	Other specified diabetes mellitus with proliferative diabetic retinopathy with traction	ICD-10-CM	Diagnosis
	retinal detachment not involving the macula, bilateral		
E13.3539	Other specified diabetes mellitus with proliferative diabetic retinopathy with traction	ICD-10-CM	Diagnosis
	retinal detachment not involving the macula, unspecified eye		
E13.3541	Other specified diabetes mellitus with proliferative diabetic retinopathy with combined	ICD-10-CM	Diagnosis
	traction retinal detachment and rhegmatogenous retinal detachment, right eye		
E13.3542	Other specified diabetes mellitus with proliferative diabetic retinopathy with combined	ICD-10-CM	Diagnosis
	traction retinal detachment and rhegmatogenous retinal detachment, left eye		
F10 0F40			Diagnasia
E13.3543	Other specified diabetes mellitus with proliferative diabetic retinopathy with combined	ICD-10-CM	Diagnosis
	traction retinal detachment and rhegmatogenous retinal detachment, bilateral		
E13.3549	Other specified diabetes mellitus with proliferative diabetic retinopathy with combined	ICD-10-CM	Diagnosis
613.3349	traction retinal detachment and rhegmatogenous retinal detachment, unspecified eye		DIARHOSIS
	naction retinal detachment and megnatogenous retinal detachment, unspecified eye		



Code	Description	Code Type	Code Category
E13.3551	Other specified diabetes mellitus with stable proliferative diabetic retinopathy, right eye	ICD-10-CM	Diagnosis
E13.3552	Other specified diabetes mellitus with stable proliferative diabetic retinopathy, left eye	ICD-10-CM	Diagnosis
E13.3553	Other specified diabetes mellitus with stable proliferative diabetic retinopathy, bilateral	ICD-10-CM	Diagnosis
E13.3559	Other specified diabetes mellitus with stable proliferative diabetic retinopathy, unspecified eye	ICD-10-CM	Diagnosis
E13.3591		ICD-10-CM	Diagnosis
E13.3592		ICD-10-CM	Diagnosis
E13.3593	Other specified diabetes mellitus with proliferative diabetic retinopathy without macular edema, bilateral	ICD-10-CM	Diagnosis
E13.3599	Other specified diabetes mellitus with proliferative diabetic retinopathy without macular edema, unspecified eye	ICD-10-CM	Diagnosis
E13.311	Other specified diabetes mellitus with unspecified diabetic retinopathy with macular edema	ICD-10-CM	Diagnosis
E13.319	Other specified diabetes mellitus with unspecified diabetic retinopathy without macular edema	ICD-10-CM	Diagnosis
E13.36	Other specified diabetes mellitus with diabetic cataract	ICD-10-CM	Diagnosis
E13.37X1	•	ICD-10-CM	Diagnosis
	treatment, right eye		
E13.37X2		ICD-10-CM	Diagnosis
E13.37X3	Other specified diabetes mellitus with diabetic macular edema, resolved following treatment, bilateral	ICD-10-CM	Diagnosis
E13.37X9	Other specified diabetes mellitus with diabetic macular edema, resolved following treatment, unspecified eye	ICD-10-CM	Diagnosis
E13.39	Other specified diabetes mellitus with other diabetic ophthalmic complication	ICD-10-CM	Diagnosis
E11.37X1	Type 2 diabetes mellitus with diabetic macular edema, resolved following treatment, right		Diagnosis
	eye		-
E11.37X2	Type 2 diabetes mellitus with diabetic macular edema, resolved following treatment, left eye	ICD-10-CM	Diagnosis
E11.37X3	Type 2 diabetes mellitus with diabetic macular edema, resolved following treatment, bilateral	ICD-10-CM	Diagnosis
E11.37X9	Type 2 diabetes mellitus with diabetic macular edema, resolved following treatment, unspecified eye	ICD-10-CM	Diagnosis
E10.3211	Type 1 diabetes mellitus with mild nonproliferative diabetic retinopathy with macular edema, right eye	ICD-10-CM	Diagnosis
E10.3212	Type 1 diabetes mellitus with mild nonproliferative diabetic retinopathy with macular edema, left eye	ICD-10-CM	Diagnosis
E10.3213	Type 1 diabetes mellitus with mild nonproliferative diabetic retinopathy with macular edema, bilateral	ICD-10-CM	Diagnosis
E10.3219	Type 1 diabetes mellitus with mild nonproliferative diabetic retinopathy with macular edema, unspecified eye	ICD-10-CM	Diagnosis



Code	Description	Code Type	Code Category
	Type 1 diabetes mellitus with mild nonproliferative diabetic retinopathy without macular	ICD-10-CM	Diagnosis
	edema, right eye		
E10.3292	Type 1 diabetes mellitus with mild nonproliferative diabetic retinopathy without macular	ICD-10-CM	Diagnosis
	edema, left eye		
E10.3293	Type 1 diabetes mellitus with mild nonproliferative diabetic retinopathy without macular	ICD-10-CM	Diagnosis
	edema, bilateral		
E10.3299	Type 1 diabetes mellitus with mild nonproliferative diabetic retinopathy without macular	ICD-10-CM	Diagnosis
F40 2244	edema, unspecified eye		Diamaria
E10.3311	Type 1 diabetes mellitus with moderate nonproliferative diabetic retinopathy with macular	ICD-10-CIVI	Diagnosis
E10 2212	edema, right eye Type 1 diabetes mellitus with moderate nonproliferative diabetic retinopathy with macular		Diagnosis
L10.5512	edema, left eye		Diagnosis
F10 3313	Type 1 diabetes mellitus with moderate nonproliferative diabetic retinopathy with macular	ICD-10-CM	Diagnosis
210.5515	edema, bilateral		Diagnosis
E10.3319	Type 1 diabetes mellitus with moderate nonproliferative diabetic retinopathy with macular	ICD-10-CM	Diagnosis
	edema, unspecified eye		
E10.3391	Type 1 diabetes mellitus with moderate nonproliferative diabetic retinopathy without	ICD-10-CM	Diagnosis
	macular edema, right eye		
E10.3392	Type 1 diabetes mellitus with moderate nonproliferative diabetic retinopathy without	ICD-10-CM	Diagnosis
	macular edema, left eye		
E10.3393	Type 1 diabetes mellitus with moderate nonproliferative diabetic retinopathy without	ICD-10-CM	Diagnosis
	macular edema, bilateral		
E10.3399	Type 1 diabetes mellitus with moderate nonproliferative diabetic retinopathy without	ICD-10-CM	Diagnosis
F10 2411	macular edema, unspecified eye		Diagraphia
E10.3411	Type 1 diabetes mellitus with severe nonproliferative diabetic retinopathy with macular	ICD-10-CM	Diagnosis
F10 3/12	edema, right eye Type 1 diabetes mellitus with severe nonproliferative diabetic retinopathy with macular	ICD-10-CM	Diagnosis
L10.5412	edema, left eye		Diagnosis
E10.3413	Type 1 diabetes mellitus with severe nonproliferative diabetic retinopathy with macular	ICD-10-CM	Diagnosis
	edema, bilateral		
E10.3419	Type 1 diabetes mellitus with severe nonproliferative diabetic retinopathy with macular	ICD-10-CM	Diagnosis
	edema, unspecified eye		-
E10.3491	Type 1 diabetes mellitus with severe nonproliferative diabetic retinopathy without	ICD-10-CM	Diagnosis
	macular edema, right eye		
E10.3492	Type 1 diabetes mellitus with severe nonproliferative diabetic retinopathy without	ICD-10-CM	Diagnosis
	macular edema, left eye		
E10.3493	Type 1 diabetes mellitus with severe nonproliferative diabetic retinopathy without	ICD-10-CM	Diagnosis
540 2400	macular edema, bilateral		Diamaria
E10.3499	Type 1 diabetes mellitus with severe nonproliferative diabetic retinopathy without	ICD-10-CM	Diagnosis
E10 2E11	macular edema, unspecified eye Type 1 diabetes mellitus with proliferative diabetic retinopathy with macular edema, right		Diagnosis
E10.5511			Diagnosis
F10.3512	eye Type 1 diabetes mellitus with proliferative diabetic retinopathy with macular edema, left	ICD-10-CM	Diagnosis
210.0012	eye		- 105110515
E10.3513	Type 1 diabetes mellitus with proliferative diabetic retinopathy with macular edema,	ICD-10-CM	Diagnosis
-	bilateral		C C



	Description	Code Type	Code Category
	Type 1 diabetes mellitus with proliferative diabetic retinopathy with macular edema,	ICD-10-CM	Diagnosis
	unspecified eye		
	Type 1 diabetes mellitus with proliferative diabetic retinopathy with traction retinal	ICD-10-CM	Diagnosis
	detachment involving the macula, right eye		
	Type 1 diabetes mellitus with proliferative diabetic retinopathy with traction retinal	ICD-10-CM	Diagnosis
	detachment involving the macula, left eye		
	Type 1 diabetes mellitus with proliferative diabetic retinopathy with traction retinal	ICD-10-CM	Diagnosis
	detachment involving the macula, bilateral		
	Type 1 diabetes mellitus with proliferative diabetic retinopathy with traction retinal	ICD-10-CM	Diagnosis
	detachment involving the macula, unspecified eye		
	Type 1 diabetes mellitus with proliferative diabetic retinopathy with traction retinal	ICD-10-CM	Diagnosis
	detachment not involving the macula, right eye		
	Type 1 diabetes mellitus with proliferative diabetic retinopathy with traction retinal	ICD-10-CM	Diagnosis
	detachment not involving the macula, left eye		<u>.</u>
	Type 1 diabetes mellitus with proliferative diabetic retinopathy with traction retinal	ICD-10-CM	Diagnosis
	detachment not involving the macula, bilateral		Diamaria
	Type 1 diabetes mellitus with proliferative diabetic retinopathy with traction retinal	ICD-10-CM	Diagnosis
	detachment not involving the macula, unspecified eye		Diagraphia
	Type 1 diabetes mellitus with proliferative diabetic retinopathy with combined traction	ICD-10-CM	Diagnosis
	retinal detachment and rhegmatogenous retinal detachment, right eye		Diagnosis
	Type 1 diabetes mellitus with proliferative diabetic retinopathy with combined traction	ICD-10-CM	Diagnosis
	retinal detachment and rhegmatogenous retinal detachment, left eye Type 1 diabetes mellitus with proliferative diabetic retinopathy with combined traction	ICD-10-CM	Diagnosis
			Diagnosis
	retinal detachment and rhegmatogenous retinal detachment, bilateral Type 1 diabetes mellitus with proliferative diabetic retinopathy with combined traction	ICD-10-CM	Diagnosis
	retinal detachment and rhegmatogenous retinal detachment, unspecified eye		Diagnosis
	retinal detachment and megnatogenous retinal detachment, dispecified eye		
E10.3551	Type 1 diabetes mellitus with stable proliferative diabetic retinopathy, right eye	ICD-10-CM	Diagnosis
E10.3552	Type 1 diabetes mellitus with stable proliferative diabetic retinopathy, left eye	ICD-10-CM	Diagnosis
E10.3553	Type 1 diabetes mellitus with stable proliferative diabetic retinopathy, bilateral	ICD-10-CM	Diagnosis
E10.3559	Type 1 diabetes mellitus with stable proliferative diabetic retinopathy, unspecified eye	ICD-10-CM	Diagnosis
E10.3591	Type 1 diabetes mellitus with proliferative diabetic retinopathy without macular edema,	ICD-10-CM	Diagnosis
	right eye		
E10.3592	Type 1 diabetes mellitus with proliferative diabetic retinopathy without macular edema,	ICD-10-CM	Diagnosis
	left eye		
E10.3593	Type 1 diabetes mellitus with proliferative diabetic retinopathy without macular edema,	ICD-10-CM	Diagnosis
	bilateral		
E10.3599	Type 1 diabetes mellitus with proliferative diabetic retinopathy without macular edema,	ICD-10-CM	Diagnosis
	unspecified eye		
E13.40	Other specified diabetes mellitus with diabetic neuropathy, unspecified	ICD-10-CM	Diagnosis
	Other specified diabetes mellitus with diabetic mononeuropathy	ICD-10-CM	Diagnosis
	Other specified diabetes mellitus with diabetic polyneuropathy	ICD-10-CM	Diagnosis
	Other specified diabetes mellitus with diabetic autonomic (poly)neuropathy	ICD-10-CM	Diagnosis
	Other specified diabetes mellitus with diabetic amyotrophy	ICD-10-CM	Diagnosis
	Other specified diabetes mellitus with other diabetic neurological complication	ICD-10-CM	Diagnosis
E13.610	Other specified diabetes mellitus with diabetic neuropathic arthropathy	ICD-10-CM	Diagnosis



Code	Description	Code Type	Code Category
E11.41	Type 2 diabetes mellitus with diabetic mononeuropathy	ICD-10-CM	Diagnosis
E11.42	Type 2 diabetes mellitus with diabetic polyneuropathy	ICD-10-CM	Diagnosis
E11.43	Type 2 diabetes mellitus with diabetic autonomic (poly)neuropathy	ICD-10-CM	Diagnosis
E11.44	Type 2 diabetes mellitus with diabetic amyotrophy	ICD-10-CM	Diagnosis
E11.49	Type 2 diabetes mellitus with other diabetic neurological complication	ICD-10-CM	Diagnosis
E11.610	Type 2 diabetes mellitus with diabetic neuropathic arthropathy	ICD-10-CM	Diagnosis
E10.41	Type 1 diabetes mellitus with diabetic mononeuropathy	ICD-10-CM	Diagnosis
E10.42	Type 1 diabetes mellitus with diabetic polyneuropathy	ICD-10-CM	Diagnosis
E10.43	Type 1 diabetes mellitus with diabetic autonomic (poly)neuropathy	ICD-10-CM	Diagnosis
E10.44	Type 1 diabetes mellitus with diabetic amyotrophy	ICD-10-CM	Diagnosis
E10.49	Type 1 diabetes mellitus with other diabetic neurological complication	ICD-10-CM	Diagnosis
E10.610	Type 1 diabetes mellitus with diabetic neuropathic arthropathy	ICD-10-CM	Diagnosis
E13.51	Other specified diabetes mellitus with diabetic peripheral angiopathy without gangrene	ICD-10-CM	Diagnosis
E13.52	Other specified diabetes mellitus with diabetic peripheral angiopathy with gangrene	ICD-10-CM	Diagnosis
E13.59	Other specified diabetes mellitus with other circulatory complications	ICD-10-CM	Diagnosis
E11.52	Type 2 diabetes mellitus with diabetic peripheral angiopathy with gangrene	ICD-10-CM	Diagnosis
E11.59	Type 2 diabetes mellitus with other circulatory complications	ICD-10-CM	Diagnosis
E10.52	Type 1 diabetes mellitus with diabetic peripheral angiopathy with gangrene	ICD-10-CM	Diagnosis
E10.59	Type 1 diabetes mellitus with other circulatory complications	ICD-10-CM	Diagnosis
E13.618	Other specified diabetes mellitus with other diabetic arthropathy	ICD-10-CM	Diagnosis
E13.620	Other specified diabetes mellitus with diabetic dermatitis	ICD-10-CM	Diagnosis
E13.621	Other specified diabetes mellitus with foot ulcer	ICD-10-CM	Diagnosis
E13.622	Other specified diabetes mellitus with other skin ulcer	ICD-10-CM	Diagnosis
E13.628	Other specified diabetes mellitus with other skin complications	ICD-10-CM	Diagnosis
E13.630	Other specified diabetes mellitus with periodontal disease	ICD-10-CM	Diagnosis
E13.638	Other specified diabetes mellitus with other oral complications	ICD-10-CM	Diagnosis
E13.649	Other specified diabetes mellitus with hypoglycemia without coma	ICD-10-CM	Diagnosis
E13.65	Other specified diabetes mellitus with hyperglycemia	ICD-10-CM	Diagnosis
E13.69	Other specified diabetes mellitus with other specified complication	ICD-10-CM	Diagnosis
E13.8	Other specified diabetes mellitus with unspecified complications	ICD-10-CM	Diagnosis
A5500	For diabetics only, fitting (including follow-up), custom preparation and supply of off-the- shelf depth-inlay shoe manufactured to accommodate multidensity insert(s), per shoe	HCPCS	Procedure
A5501	For diabetics only, fitting (including follow-up), custom preparation and supply of shoe	HCPCS	Procedure
AJJOI	molded from cast(s) of patient's foot (custom molded shoe), per shoe	heres	riocedure
A5503	For diabetics only, modification (including fitting) of off-the-shelf depth-inlay shoe or	HCPCS	Procedure
A3303	custom molded shoe with roller or rigid rocker bottom, per shoe	heres	Troccutic
A5504	For diabetics only, modification (including fitting) of off-the-shelf depth-inlay shoe or	HCPCS	Procedure
713304	custom molded shoe with wedge(s), per shoe		Troccure
A5505	For diabetics only, modification (including fitting) of off-the-shelf depth-inlay shoe or	HCPCS	Procedure
10000	custom molded shoe with metatarsal bar, per shoe		Troccure
A5506	For diabetics only, modification (including fitting) of off-the-shelf depth-inlay shoe or	HCPCS	Procedure
,	custom molded shoe with off-set heel(s), per shoe		
A5507	For diabetics only, not otherwise specified modification (including fitting) of off-the-shelf	HCPCS	Procedure
	depth-inlay shoe or custom molded shoe, per shoe		



Code	Description	Code Type	Code Category
A5508	For diabetics only, deluxe feature of off-the-shelf depth-inlay shoe or custom molded	HCPCS	Procedure
A5510	shoe, per shoe For diabetics only, direct formed, compression molded to patient's foot without external heat source, multiple-density insert(s) prefabricated, per shoe	HCPCS	Procedure
A5512	For diabetics only, multiple density insert, direct formed, molded to foot after external heat source of 230 degrees Fahrenheit or higher, total contact with patient's foot, including arch, base layer minimum of 1/4 inch material of shore a 35 durometer or 3/16 inch material of shore a 40 durometer (or higher), prefabricated, each	HCPCS	Procedure
A5513	For diabetics only, multiple density insert, custom molded from model of patient's foot, total contact with patient's foot, including arch, base layer minimum of 3/16 inch material of shore a 35 durometer or higher), includes arch filler and other shaping material, custom fabricated. each	HCPCS	Procedure
G0108	Diabetes outpatient self-management training services, individual, per 30 minutes	HCPCS	Procedure
G0109	Diabetes outpatient self-management training services, group session (2 or more), per 30 minutes	HCPCS	Procedure
G0245	Initial physician evaluation and management of a diabetic patient with diabetic sensory neuropathy resulting in a loss of protective sensation (LOPS) which must include: (1) the diagnosis of LOPS, (2) a patient history, (3) a physical examination that consists of at least the following elements: (a) visual inspection of the forefoot, hindfoot, and toe web spaces, (b) evaluation of a protective sensation, (c) evaluation of foot structure and biomechanics, (d) evaluation of vascular status and skin integrity, and (e) evaluation and recommendation of footwear, and (4) patient education	HCPCS	Procedure
G0246	Follow-up physician evaluation and management of a diabetic patient with diabetic sensory neuropathy resulting in a loss of protective sensation (LOPS) to include at least the following: (1) a patient history, (2) a physical examination that includes: (a) visual inspection of the forefoot, hindfoot, and toe web spaces, (b) evaluation of protective sensation, (c) evaluation of foot structure and biomechanics, (d) evaluation of vascular status and skin integrity, and (e) evaluation and recommendation of footwear, and (3) patient education	HCPCS	Procedure
G0247	Routine foot care by a physician of a diabetic patient with diabetic sensory neuropathy resulting in a loss of protective sensation (LOPS) to include the local care of superficial wounds (i.e., superficial to muscle and fascia) and at least the following, if present: (1) local care of superficial wounds, (2) debridement of corns and calluses, and (3) trimming and debridement of nails	HCPCS	Procedure
G8015	Diabetic patient with most recent hemoglobin A1c level (within the last 6 months) documented as greater than 9%	HCPCS	Procedure
G8016	Diabetic patient with most recent hemoglobin A1c level (within the last 6 months) documented as less than or equal to 9%	HCPCS	Procedure
G8017	Clinician documented that diabetic patient was not eligible candidate for hemoglobin A1c measure	HCPCS	Procedure
G8018	Clinician has not provided care for the diabetic patient for the required time for hemoglobin A1c measure (6 months)	HCPCS	Procedure
G8019	Diabetic patient with most recent low-density lipoprotein (within the last 12 months) documented as greater than or equal to 100 mg/dl	HCPCS	Procedure



Code G8020	Description	Code Type	Code Category
	Diabetic patient with most recent low-density lipoprotein (within the last 12 months)	HCPCS	Procedure
	documented as less than 100 mg/dl		
G8021	Clinician documented that diabetic patient was not eligible candidate for low-density	HCPCS	Procedure
	lipoprotein measure		
G8022	Clinician has not provided care for the diabetic patient for the required time for low-	HCPCS	Procedure
	density lipoprotein measure (12 months)		
G8023	Diabetic patient with most recent blood pressure (within the last 6 months) documented	HCPCS	Procedure
	as equal to or greater than 140 systolic or equal to or greater than 80 mm Hg diastolic		
G8024	Diabetic patient with most recent blood pressure (within the last 6 months) documented	HCPCS	Procedure
	as less than 140 systolic and less than 80 diastolic		
G8025	Clinician documented that the diabetic patient was not eligible candidate for blood	HCPCS	Procedure
	pressure measure		
G8026	Clinician has not provided care for the diabetic patient for the required time for blood	HCPCS	Procedure
C0222	pressure measure (within the last 6 months)		Dresselves
G8332	Clinician has not provided care for the diabetic retinopathy patient for the required time	HCPCS	Procedure
G8333	for macular edema and retinopathy measurement Patient documented to have had findings of macular or fundus exam communicated to the	нсрся	Procedure
00555	physician managing the diabetes care		Troccure
G8334	Documentation of findings of macular or fundus exam not communicated to the physician	HCPCS	Procedure
	managing the patient's ongoing diabetes care		
G8335	Clinician documentation that patient was not an eligible candidate for the findings of their	HCPCS	Procedure
	macular or fundus exam being communicated to the physician managing their diabetes		
	care during the reporting year		
G8336	Clinician has not provided care for the diabetic retinopathy patient for the required time	HCPCS	Procedure
	for physician communication measurement		
G8385	Diabetic patients with no documentation of hemoglobin A1c level (within the last 12	HCPCS	Procedure
G8386	months) Diabetic patients with no documentation of low-density lipoprotein (within the last 12	HCPCS	Procedure
00200	months)	псрез	Procedure
G8390	•	HCPCS	Procedure
00000	12 months)		1 loccure
	Estrogen Replacement		
J0900	Injection, testosterone enanthate and estradiol valerate, up to 1 cc	HCPCS	Procedure
J0970	Injection, estradiol valerate, up to 40 mg	HCPCS	Procedure
J1000	Injection, depo-estradiol cypionate, up to 5 mg	HCPCS	Procedure
J1056	Injection, medroxyprogesterone acetate/estradiol cypionate, 5 mg/25 mg	HCPCS	Procedure
J1060	Injection, testosterone cypionate and estradiol cypionate, up to 1 ml	HCPCS	Procedure Procedure
J1380 J1390	Injection, estradiol valerate, up to 10 mg Injection, estradiol valerate, up to 20 mg	HCPCS HCPCS	Procedure
J1390 J1410	Injection, estradior valerate, up to 20 mg	HCPCS	Procedure
J1435	Injection, estrone, per 1 mg	HCPCS	Procedure
	Falls		
E880	Accidental fall on or from stairs or steps	ICD-9-CM	Diagnosis
E880.0	Accidental fall on or from escalator	ICD-9-CM	Diagnosis
E880.1	Accidental fall on or from sidewalk curb	ICD-9-CM	Diagnosis
E880.9	Accidental fall on or from other stairs or steps	ICD-9-CM	Diagnosis



Code	Description	Code Type	Code Category
E881	Accidental fall on or from ladders or scaffolding	ICD-9-CM	Diagnosis
E881.0	Accidental fall from ladder	ICD-9-CM	Diagnosis
E881.1	Accidental fall from scaffolding	ICD-9-CM	Diagnosis
E882	Accidental fall from or out of building or other structure	ICD-9-CM	Diagnosis
E883	Accidental fall into hole or other opening in surface	ICD-9-CM	Diagnosis
E883.0	Accident from diving or jumping into water (swimming pool)	ICD-9-CM	Diagnosis
E883.1	Accidental fall into well	ICD-9-CM	Diagnosis
E883.2	Accidental fall into storm drain or manhole	ICD-9-CM	Diagnosis
E883.9	Accidental fall into other hole or other opening in surface	ICD-9-CM	Diagnosis
E884	Other accidental fall from one level to another	ICD-9-CM	Diagnosis
E884.0	Accidental fall from playground equipment	ICD-9-CM	Diagnosis
E884.1	Accidental fall from cliff	ICD-9-CM	Diagnosis
E884.2	Accidental fall from chair	ICD-9-CM	Diagnosis
E884.3	Accidental fall from wheelchair	ICD-9-CM	Diagnosis
E884.4	Accidental fall from bed	ICD-9-CM	Diagnosis
E884.5	Accidental fall from other furniture	ICD-9-CM	Diagnosis
E884.6	Accidental fall from commode	ICD-9-CM	Diagnosis
E884.9	Other accidental fall from one level to another	ICD-9-CM	Diagnosis
E885	Accidental fall on same level from slipping, tripping, or stumbling	ICD-9-CM	Diagnosis
E885.0	Fall on same level from (nonmotorized) scooter	ICD-9-CM	Diagnosis
E885.1	Fall from roller skates	ICD-9-CM	Diagnosis
E885.2	Fall from skateboard	ICD-9-CM	Diagnosis
E885.3	Fall from skis	ICD-9-CM	Diagnosis
E885.4	Fall from snowboard	ICD-9-CM	Diagnosis
E885.9	Fall from other slipping, tripping, or stumbling	ICD-9-CM	Diagnosis
E886	Accidental fall on same level from collision, pushing, or shoving, by or with other person	ICD-9-CM	Diagnosis
E886.0	Accidental fall on same level from collision, pushing, or shoving, by or with other person in sports	ICD-9-CM	Diagnosis
E886.9	Other and unspecified accidental falls on same level from collision, pushing, or shoving, by or with other person	ICD-9-CM	Diagnosis
E887	Fracture in accidental fall, cause unspecified	ICD-9-CM	Diagnosis
E888	Other and unspecified accidental fall	ICD-9-CM	Diagnosis
E888.0	Fall resulting in striking against sharp object	ICD-9-CM	Diagnosis
E888.1	Fall resulting in striking against other object	ICD-9-CM	Diagnosis
E888.8	Other fall	ICD-9-CM	Diagnosis
E888.9	Unspecified fall	ICD-9-CM	Diagnosis
E917.6	Strike against or struck accidentally by crowd, by collective fear or panic with subsequent fall	ICD-9-CM	Diagnosis
E917.7	Strike against or struck accidentally by furniture with subsequent fall	ICD-9-CM	Diagnosis
E917.8	Strike against or struck accidentally by other stationary object with subsequent fall	ICD-9-CM	Diagnosis
E917.9	Other accident caused by striking against or being struck accidentally by objects or persons	ICD-9-CM	Diagnosis
E929.3	Late effects of accidental fall	ICD-9-CM	Diagnosis
V00.01XA	Pedestrian on foot injured in collision with roller-skater, initial encounter	ICD-10-CM	Diagnosis
	Pedestrian on foot injured in collision with roller-skater, subsequent encounter	ICD-10-CM	Diagnosis



Code	Description	Code Type	Code Category
V00.02XA	Pedestrian on foot injured in collision with skateboarder, initial encounter	ICD-10-CM	Diagnosis
V00.02XD	Pedestrian on foot injured in collision with skateboarder, subsequent encounter	ICD-10-CM	Diagnosis
V00.09XA	Pedestrian on foot injured in collision with other pedestrian conveyance, initial encounter	ICD-10-CM	Diagnosis
V00.09XD	Pedestrian on foot injured in collision with other pedestrian conveyance, subsequent encounter	ICD-10-CM	Diagnosis
V00.111A	Fall from in-line roller-skates, initial encounter	ICD-10-CM	Diagnosis
	Fall from in-line roller-skates, subsequent encounter	ICD-10-CM	Diagnosis
	Fall from in-line roller-skates, sequela	ICD-10-CM	Diagnosis
	In-line roller-skater colliding with stationary object, initial encounter	ICD-10-CM	Diagnosis
	In-line roller-skater colliding with stationary object, subsequent encounter	ICD-10-CM	Diagnosis
	In-line roller-skater colliding with stationary object, sequela	ICD-10-CM	Diagnosis
	Other in-line roller-skate accident, initial encounter	ICD-10-CM	Diagnosis
	Other in-line roller-skate accident, subsequent encounter	ICD-10-CM	Diagnosis
	Other in-line roller-skate accident, sequela	ICD-10-CM	Diagnosis
	Fall from non-in-line roller-skates, initial encounter	ICD-10-CM	Diagnosis
	Fall from non-in-line roller-skates, subsequent encounter	ICD-10-CM	Diagnosis
	Fall from non-in-line roller-skates, sequela	ICD-10-CM	Diagnosis
	Non-in-line roller-skater colliding with stationary object, initial encounter	ICD-10-CM	Diagnosis
	Non-in-line roller-skater colliding with stationary object, subsequent encounter	ICD-10-CM	Diagnosis
	Non-in-line roller-skater colliding with stationary object, sequela	ICD-10-CM	Diagnosis
	Other non-in-line roller-skating accident, initial encounter	ICD-10-CM	Diagnosis
	Other non-in-line roller-skating accident, subsequent encounter	ICD-10-CM	Diagnosis
	Other non-in-line roller-skating accident, sequela	ICD-10-CM	Diagnosis
	Fall from skateboard, initial encounter	ICD-10-CM	Diagnosis
	Fall from skateboard, subsequent encounter	ICD-10-CM	Diagnosis
	Fall from skateboard, sequela	ICD-10-CM	Diagnosis
	Skateboarder colliding with stationary object, initial encounter	ICD-10-CM	Diagnosis
	Skateboarder colliding with stationary object, subsequent encounter	ICD-10-CM	Diagnosis
	Skateboarder colliding with stationary object, sequela	ICD-10-CM	Diagnosis
V00.138A	Other skateboard accident, initial encounter	ICD-10-CM	Diagnosis
V00.138D	Other skateboard accident, subsequent encounter	ICD-10-CM	Diagnosis
V00.138S	Other skateboard accident, sequela	ICD-10-CM	Diagnosis
V00.141A	Fall from scooter (nonmotorized), initial encounter	ICD-10-CM	Diagnosis
V00.141D	Fall from scooter (nonmotorized), subsequent encounter	ICD-10-CM	Diagnosis
V00.141S	Fall from scooter (nonmotorized), sequela	ICD-10-CM	Diagnosis
V00.142A	Scooter (nonmotorized) colliding with stationary object, initial encounter	ICD-10-CM	Diagnosis
V00.142D	Scooter (nonmotorized) colliding with stationary object, subsequent encounter	ICD-10-CM	Diagnosis
V00.142S	Scooter (nonmotorized) colliding with stationary object, sequela	ICD-10-CM	Diagnosis
V00.148A	Other scooter (nonmotorized) accident, initial encounter	ICD-10-CM	Diagnosis
V00.148D	Other scooter (nonmotorized) accident, subsequent encounter	ICD-10-CM	Diagnosis
V00.148S	Other scooter (nonmotorized) accident, sequela	ICD-10-CM	Diagnosis
V00.151A	Fall from heelies, initial encounter	ICD-10-CM	Diagnosis
V00.151D	Fall from heelies, subsequent encounter	ICD-10-CM	Diagnosis
	Fall from heelies, sequela	ICD-10-CM	Diagnosis
	Heelies colliding with stationary object, initial encounter	ICD-10-CM	Diagnosis
V00.152D	Heelies colliding with stationary object, subsequent encounter	ICD-10-CM	Diagnosis



Codo	Description		Codo Cotogony
Code	Heelies colliding with stationary object, sequela	Code Type ICD-10-CM	Code Category Diagnosis
	Other heelies accident, initial encounter	ICD-10-CM	Diagnosis
	Other heelies accident, initial encounter	ICD-10-CM	Diagnosis
	Other heelies accident, sequela	ICD-10-CM	Diagnosis
	Fall from other rolling-type pedestrian conveyance, initial encounter	ICD-10-CM	Diagnosis
	Fall from other rolling-type pedestrian conveyance, subsequent encounter	ICD-10-CM	Diagnosis
	Fall from other rolling-type pedestrian conveyance, subsequent encounter	ICD-10-CM	Diagnosis
	Pedestrian on other rolling-type pedestrian conveyance colliding with stationary object,	ICD-10-CM	Diagnosis
V00.102A	initial encounter		Diagnosis
V00 182D	Pedestrian on other rolling-type pedestrian conveyance colliding with stationary object,	ICD-10-CM	Diagnosis
V00.102D	subsequent encounter		Diagnosis
V00 1825	Pedestrian on other rolling-type pedestrian conveyance colliding with stationary object,	ICD-10-CM	Diagnosis
100.1025	sequela		Diagnosis
V00 188A	Other accident on other rolling-type pedestrian conveyance, initial encounter	ICD-10-CM	Diagnosis
	Other accident on other rolling-type pedestrian conveyance, subsequent encounter	ICD-10-CM	Diagnosis
100.1000	other deducte on other ronning type pedesthan conveyance, subsequent cheoditier		Diagnosis
V00.188S	Other accident on other rolling-type pedestrian conveyance, sequela	ICD-10-CM	Diagnosis
	Fall from ice-skates, initial encounter	ICD-10-CM	Diagnosis
	Fall from ice-skates, subsequent encounter	ICD-10-CM	Diagnosis
	Fall from ice-skates, sequela	ICD-10-CM	Diagnosis
	Ice-skater colliding with stationary object, initial encounter	ICD-10-CM	Diagnosis
	Ice-skater colliding with stationary object, subsequent encounter	ICD-10-CM	Diagnosis
	Ice-skater colliding with stationary object, sequela	ICD-10-CM	Diagnosis
	Other ice-skates accident, initial encounter	ICD-10-CM	Diagnosis
	Other ice-skates accident, subsequent encounter	ICD-10-CM	Diagnosis
	Other ice-skates accident, sequela	ICD-10-CM	Diagnosis
	Fall from sled, initial encounter	ICD-10-CM	Diagnosis
V00.221D	Fall from sled, subsequent encounter	ICD-10-CM	Diagnosis
V00.221S	Fall from sled, sequela	ICD-10-CM	
V00.222A	Sledder colliding with stationary object, initial encounter	ICD-10-CM	Diagnosis
	Sledder colliding with stationary object, subsequent encounter	ICD-10-CM	Diagnosis
V00.222S	Sledder colliding with stationary object, sequela	ICD-10-CM	Diagnosis
V00.228A	Other sled accident, initial encounter	ICD-10-CM	Diagnosis
V00.228D	Other sled accident, subsequent encounter	ICD-10-CM	Diagnosis
V00.228S	Other sled accident, sequela	ICD-10-CM	Diagnosis
V00.281A	Fall from other gliding-type pedestrian conveyance, initial encounter	ICD-10-CM	Diagnosis
V00.281D	Fall from other gliding-type pedestrian conveyance, subsequent encounter	ICD-10-CM	Diagnosis
V00.281S	Fall from other gliding-type pedestrian conveyance, sequela	ICD-10-CM	Diagnosis
V00.282A	Pedestrian on other gliding-type pedestrian conveyance colliding with stationary object,	ICD-10-CM	Diagnosis
	initial encounter		
V00.282D	Pedestrian on other gliding-type pedestrian conveyance colliding with stationary object,	ICD-10-CM	Diagnosis
	subsequent encounter		
V00.282S	Pedestrian on other gliding-type pedestrian conveyance colliding with stationary object,	ICD-10-CM	Diagnosis
	sequela		
	Other accident on other gliding-type pedestrian conveyance, initial encounter	ICD-10-CM	Diagnosis
V00.288D	Other accident on other gliding-type pedestrian conveyance, subsequent encounter	ICD-10-CM	Diagnosis



Code	Description	Code Type	Code Category
V00.288S	Other accident on other gliding-type pedestrian conveyance, sequela	ICD-10-CM	
V00.311A	Fall from snowboard, initial encounter	ICD-10-CM	Diagnosis
V00.311D	Fall from snowboard, subsequent encounter	ICD-10-CM	Diagnosis
V00.311S	Fall from snowboard, sequela	ICD-10-CM	Diagnosis
V00.312A	Snowboarder colliding with stationary object, initial encounter	ICD-10-CM	Diagnosis
V00.312D	Snowboarder colliding with stationary object, subsequent encounter	ICD-10-CM	Diagnosis
V00.312S	Snowboarder colliding with stationary object, sequela	ICD-10-CM	Diagnosis
V00.318A	Other snowboard accident, initial encounter	ICD-10-CM	Diagnosis
V00.318D	Other snowboard accident, subsequent encounter	ICD-10-CM	Diagnosis
	Other snowboard accident, sequela	ICD-10-CM	Diagnosis
	Fall from snow-skis, initial encounter	ICD-10-CM	Diagnosis
	Fall from snow-skis, subsequent encounter	ICD-10-CM	•
	Fall from snow-skis, sequela	ICD-10-CM	
	Snow-skier colliding with stationary object, initial encounter	ICD-10-CM	0
	Snow-skier colliding with stationary object, subsequent encounter	ICD-10-CM	0
	Snow-skier colliding with stationary object, sequela	ICD-10-CM	0
	Other snow-ski accident, initial encounter	ICD-10-CM	•
	Other snow-ski accident, subsequent encounter	ICD-10-CM	Diagnosis
	Other snow-ski accident, sequela	ICD-10-CM	Diagnosis
	Fall from other flat-bottomed pedestrian conveyance, initial encounter	ICD-10-CM	Diagnosis
	Fall from other flat-bottomed pedestrian conveyance, subsequent encounter	ICD-10-CM	Diagnosis
	Fall from other flat-bottomed pedestrian conveyance, sequela	ICD-10-CM	Diagnosis
V00.382A	Pedestrian on other flat-bottomed pedestrian conveyance colliding with stationary object,	ICD-10-CM	Diagnosis
	initial encounter		Diagnosis
V00.562D	Pedestrian on other flat-bottomed pedestrian conveyance colliding with stationary object, subsequent encounter		Diagnosis
100 3835	Pedestrian on other flat-bottomed pedestrian conveyance colliding with stationary object,		Diagnosis
V00.3823	sequela		Diagnosis
1/00 3880	Other accident on other flat-bottomed pedestrian conveyance, initial encounter	ICD-10-CM	Diagnosis
	Other accident on other flat-bottomed pedestrian conveyance, subsequent encounter	ICD-10-CM	-
V00.300D	other accident on other har bottomed pedestnan conveyance, subsequent encounter		Diagnosis
V00.388S	Other accident on other flat-bottomed pedestrian conveyance, sequela	ICD-10-CM	Diagnosis
	Fall from moving wheelchair (powered), initial encounter	ICD-10-CM	Diagnosis
V00.811D	Fall from moving wheelchair (powered), subsequent encounter	ICD-10-CM	Diagnosis
V00.811S	Fall from moving wheelchair (powered), sequela	ICD-10-CM	Diagnosis
V00.812A	Wheelchair (powered) colliding with stationary object, initial encounter	ICD-10-CM	Diagnosis
V00.812D	Wheelchair (powered) colliding with stationary object, subsequent encounter	ICD-10-CM	Diagnosis
V00.812S	Wheelchair (powered) colliding with stationary object, sequela	ICD-10-CM	Diagnosis
V00.818A	Other accident with wheelchair (powered), initial encounter	ICD-10-CM	Diagnosis
V00.818D	Other accident with wheelchair (powered), subsequent encounter	ICD-10-CM	Diagnosis
V00.818S	Other accident with wheelchair (powered), sequela	ICD-10-CM	Diagnosis
V00.821A	Fall from baby stroller, initial encounter	ICD-10-CM	Diagnosis
V00.821D	Fall from baby stroller, subsequent encounter	ICD-10-CM	Diagnosis
	Fall from baby stroller, sequela	ICD-10-CM	Diagnosis
	Baby stroller colliding with stationary object, initial encounter	ICD-10-CM	Diagnosis
	Baby stroller colliding with stationary object, subsequent encounter	ICD-10-CM	Diagnosis
V00.822S	Baby stroller colliding with stationary object, sequela	ICD-10-CM	Diagnosis



Code	Description	Code Type	Code Category
	Other accident with baby stroller, initial encounter	ICD-10-CM	Diagnosis
V00.828D	Other accident with baby stroller, subsequent encounter	ICD-10-CM	Diagnosis
V00.828S	Other accident with baby stroller, sequela	ICD-10-CM	Diagnosis
V00.831A	Fall from motorized mobility scooter, initial encounter	ICD-10-CM	Diagnosis
V00.831D	Fall from motorized mobility scooter, subsequent encounter	ICD-10-CM	Diagnosis
V00.831S	Fall from motorized mobility scooter, sequela	ICD-10-CM	Diagnosis
V00.832A	Motorized mobility scooter colliding with stationary object, initial encounter	ICD-10-CM	Diagnosis
V00.832D	Motorized mobility scooter colliding with stationary object, subsequent encounter	ICD-10-CM	Diagnosis
V00.832S	Motorized mobility scooter colliding with stationary object, sequela	ICD-10-CM	Diagnosis
V00.838A	Other accident with motorized mobility scooter, initial encounter	ICD-10-CM	Diagnosis
V00.838D	Other accident with motorized mobility scooter, subsequent encounter	ICD-10-CM	Diagnosis
V00.838S	Other accident with motorized mobility scooter, sequela	ICD-10-CM	Diagnosis
V00.891A	Fall from other pedestrian conveyance, initial encounter	ICD-10-CM	Diagnosis
V00.891D	Fall from other pedestrian conveyance, subsequent encounter	ICD-10-CM	Diagnosis
V00.891S	Fall from other pedestrian conveyance, sequela	ICD-10-CM	Diagnosis
	Pedestrian on other pedestrian conveyance colliding with stationary object, initial encounter	ICD-10-CM	Diagnosis
V00.892D	Pedestrian on other pedestrian conveyance colliding with stationary object, subsequent	ICD-10-CM	Diagnosis
V00.892S	encounter Pedestrian on other pedestrian conveyance colliding with stationary object, sequela	ICD-10-CM	Diagnosis
V00.898A	Other accident on other pedestrian conveyance, initial encounter	ICD-10-CM	Diagnosis
V00.898D	Other accident on other pedestrian conveyance, subsequent encounter	ICD-10-CM	Diagnosis
V00.898S	Other accident on other pedestrian conveyance, sequela	ICD-10-CM	Diagnosis
W00.0XXA	Fall on same level due to ice and snow, initial encounter	ICD-10-CM	Diagnosis
W00.0XXD	Fall on same level due to ice and snow, subsequent encounter	ICD-10-CM	Diagnosis
W00.0XXS	Fall on same level due to ice and snow, sequela	ICD-10-CM	Diagnosis
W00.1XXA	Fall from stairs and steps due to ice and snow, initial encounter	ICD-10-CM	Diagnosis
	Fall from stairs and steps due to ice and snow, subsequent encounter	ICD-10-CM	Diagnosis
	Fall from stairs and steps due to ice and snow, sequela	ICD-10-CM	Diagnosis
	Other fall from one level to another due to ice and snow, initial encounter	ICD-10-CM	Diagnosis
	Other fall from one level to another due to ice and snow, subsequent encounter	ICD-10-CM	Diagnosis
	Other fall from one level to another due to ice and snow, sequela	ICD-10-CM	Diagnosis
	Unspecified fall due to ice and snow, initial encounter	ICD-10-CM	Diagnosis
	Unspecified fall due to ice and snow, subsequent encounter	ICD-10-CM	Diagnosis
	Unspecified fall due to ice and snow, sequela	ICD-10-CM	Diagnosis
	Fall on same level from slipping, tripping and stumbling without subsequent striking	ICD-10-CM	Diagnosis
W01.0XXD	against object, initial encounter Fall on same level from slipping, tripping and stumbling without subsequent striking	ICD-10-CM	Diagnosis
	against object, subsequent encounter Fall on same level from slipping, tripping and stumbling without subsequent striking		Diagnosis
	against object, sequela	ICD-10-CM	-
W01.10XA	Fall on same level from slipping, tripping and stumbling with subsequent striking against unspecified object, initial encounter	ICD-10-CM	Diagnosis
W01.10XD	Fall on same level from slipping, tripping and stumbling with subsequent striking against unspecified object, subsequent encounter	ICD-10-CM	Diagnosis



W01.1025 Fall on same level from slipping, tripping and stumbling with subsequent striking against unspecified object, sequels ICD-10-CM Diagnosis W01.110A Fall on same level from slipping, tripping and stumbling with subsequent striking against sharp plass, unital encounter ICD-10-CM Diagnosis W01.110A Fall on same level from slipping, tripping and stumbling with subsequent striking against sharp plass, subsequent encounter ICD-10-CM Diagnosis W01.111A Fall on same level from slipping, tripping and stumbling with subsequent striking against power tool or machine, initial encounter ICD-10-CM Diagnosis W01.1115 Fall on same level from slipping, tripping and stumbling with subsequent striking against power tool or machine, subsequent encounter ICD-10-CM Diagnosis W01.1115 Fall on same level from slipping, tripping and stumbling with subsequent striking against other sharp object, subsequent encounter ICD-10-CM Diagnosis W01.1118 Fall on same level from slipping, tripping and stumbling with subsequent striking against other sharp object, subsequent encounter ICD-10-CM Diagnosis W01.1118 Fall on same level from slipping, tripping and stumbling with subsequent striking against unspecified sharp object, sequela ICD-10-CM Diagnosis W01.1118 Fall on same level from slipping, tripping and stumbling with subsequent striking against unspecified sharp object, sequela ICD-10-CM Diagnosis	Code	Description	Code Type	Code Category
W01.110A Fall on same level from slipping, tripping and stumbling with subsequent striking against sharp glass, initial encounterICD-10-CMDiagnosisW01.110D Fall on same level from slipping, tripping and stumbling with subsequent striking against sharp glass, sequelaICD-10-CMDiagnosisW01.111A Fall on same level from slipping, tripping and stumbling with subsequent striking against power tool or machine, initial encounterICD-10-CMDiagnosisW01.1115 Fall on same level from slipping, tripping and stumbling with subsequent striking against power tool or machine, subsequent encounterICD-10-CMDiagnosisW01.1115 Fall on same level from slipping, tripping and stumbling with subsequent striking against other sharp object, initial encounterICD-10-CMDiagnosisW01.1115 Fall on same level from slipping, tripping and stumbling with subsequent striking against other sharp object, initial encounterICD-10-CMDiagnosisW01.1126 Fall on same level from slipping, tripping and stumbling with subsequent striking against other sharp object, subsequent encounterICD-10-CMDiagnosisW01.1126 Fall on same level from slipping, tripping and stumbling with subsequent striking against other sharp object, sequelaICD-10-CMDiagnosisW01.1126 Fall on same level from slipping, tripping and stumbling with subsequent striking against unspecified sharp object, sequelaICD-10-CMDiagnosisW01.1126 Fall on same level from slipping, tripping and stumbling with subsequent striking against unspecified sharp object, subsequent atmubling with subsequent striking against unspecified sharp object, subsequent encounterICD-10-CMDiagnosisW01.1126 Fall on same l	W01.10XS	Fall on same level from slipping, tripping and stumbling with subsequent striking against		
sharp glass, initial encounterICD-10-CMDiagnosisW01.1105Fall on same level from slipping, tripping and stumbling with subsequent striking against sharp glass, squeaICD-10-CMDiagnosisW01.111AFall on same level from slipping, tripping and stumbling with subsequent striking against power tool or machine, initial encounterICD-10-CMDiagnosisW01.111DFall on same level from slipping, tripping and stumbling with subsequent striking against power tool or machine, subsequent encounterICD-10-CMDiagnosisW01.1115Fall on same level from slipping, tripping and stumbling with subsequent striking against other sharp object, initial encounterICD-10-CMDiagnosisW01.1128Fall on same level from slipping, tripping and stumbling with subsequent striking against other sharp object, initial encounterICD-10-CMDiagnosisW01.1128Fall on same level from slipping, tripping and stumbling with subsequent striking against other sharp object, sequelaICD-10-CMDiagnosisW01.1128Fall on same level from slipping, tripping and stumbling with subsequent striking against unspecified sharp object, sequelaICD-10-CMDiagnosisW01.1129Fall on same level from slipping, tripping and stumbling with subsequent striking against unspecified sharp object, squelaICD-10-CMDiagnosisW01.1129Fall on same level from slipping, tripping and stumbling with subsequent striking against unspecified sharp object, squelaICD-10-CMDiagnosisW01.1139Fall on same level from slipping, tripping and stumbling with subsequent striking against furniture, init				
W01.110D Fall on same level from slipping, tripping and stumbling with subsequent striking against sharp glass, subsequent from slipping, tripping and stumbling with subsequent striking against power tool or machine, initial encounter ICD-10-CM Diagnosis W01.111D Fall on same level from slipping, tripping and stumbling with subsequent striking against power tool or machine, subsequent encounter ICD-10-CM Diagnosis W01.111D Fall on same level from slipping, tripping and stumbling with subsequent striking against power tool or machine, subsequent encounter ICD-10-CM Diagnosis W01.111S Fall on same level from slipping, tripping and stumbling with subsequent striking against other sharp object, initial encounter ICD-10-CM Diagnosis W01.118S Fall on same level from slipping, tripping and stumbling with subsequent striking against other sharp object, subsequent encounter ICD-10-CM Diagnosis W01.118S Fall on same level from slipping, tripping and stumbling with subsequent striking against other sharp object, subsequent encounter ICD-10-CM Diagnosis W01.119A Fall on same level from slipping, tripping and stumbling with subsequent striking against unspecified sharp object, subsequent encounter ICD-10-CM Diagnosis W01.119A Fall on same level from slipping, tripping and stumbling with subsequent striking against unspecified sharp object, subsequent ancounter ICD-10-CM Diagnosis W01.119A Fall on same level from slipping, tripping and stumbling with subsequent striking against unspecified sh	W01.110A		ICD-10-CM	Diagnosis
sharp glass, subsequent encounterICD-10-CMDiagnosisW01.1105Fall on same level from slipping, tripping and stumbling with subsequent striking againstICD-10-CMDiagnosisw01.1111Fall on same level from slipping, tripping and stumbling with subsequent striking againstICD-10-CMDiagnosisw01.1110Fall on same level from slipping, tripping and stumbling with subsequent striking againstICD-10-CMDiagnosisw01.1115Fall on same level from slipping, tripping and stumbling with subsequent striking againstICD-10-CMDiagnosisw01.1118Fall on same level from slipping, tripping and stumbling with subsequent striking againstICD-10-CMDiagnosisw01.1128Fall on same level from slipping, tripping and stumbling with subsequent striking againstICD-10-CMDiagnosisw01.1128Fall on same level from slipping, tripping and stumbling with subsequent striking againstICD-10-CMDiagnosisw01.1128Fall on same level from slipping, tripping and stumbling with subsequent striking againstICD-10-CMDiagnosisw01.1128Fall on same level from slipping, tripping and stumbling with subsequent striking againstICD-10-CMDiagnosisw01.1129Fall on same level from slipping, tripping and stumbling with subsequent striking againstICD-10-CMDiagnosisw01.1129Fall on same level from slipping, tripping and stumbling with subsequent striking againstICD-10-CMDiagnosisw01.1129Fall on same level from slipping, tripping and stumbling with subsequent striking againstICD-10-CMDiagnosisw01.1129Fall o				
W01.1105 Fall on same level from slipping, tripping and stumbling with subsequent striking against power tool or machine, initial encounter ICD-10-CM Diagnosis W01.111A Fall on same level from slipping, tripping and stumbling with subsequent striking against power tool or machine, subsequent encounter ICD-10-CM Diagnosis W01.1115 Fall on same level from slipping, tripping and stumbling with subsequent striking against power tool or machine, subsequent encounter ICD-10-CM Diagnosis W01.1118 Fall on same level from slipping, tripping and stumbling with subsequent striking against other sharp object, initial encounter ICD-10-CM Diagnosis W01.1180 Fall on same level from slipping, tripping and stumbling with subsequent striking against other sharp object, subsequent encounter ICD-10-CM Diagnosis W01.1191 Fall on same level from slipping, tripping and stumbling with subsequent striking against unspecified starp object, subsequent encounter ICD-10-CM Diagnosis W01.1192 Fall on same level from slipping, tripping and stumbling with subsequent striking against unspecified starp object, subsequent encounter ICD-10-CM Diagnosis W01.1192 Fall on same level from slipping, tripping and stumbling with subsequent striking against unspecified starp object, sequela ICD-10-CM Diagnosis W01.1192 Fall on same level from slipping, tripping and stumbling with subsequen	W01.110D		ICD-10-CM	Diagnosis
sharp glass, sequelaICD-10-CMDiagnosisW01.111A Fall on same level from slipping, tripping and stumbling with subsequent striking against power tool or machine, initial encounterICD-10-CMDiagnosisW01.111D Fall on same level from slipping, tripping and stumbling with subsequent striking against power tool or machine, sequelaICD-10-CMDiagnosisW01.111S Fall on same level from slipping, tripping and stumbling with subsequent striking against other sharp object, initial encounterICD-10-CMDiagnosisW01.118D Fall on same level from slipping, tripping and stumbling with subsequent striking against other sharp object, subsequent encounterICD-10-CMDiagnosisW01.118D Fall on same level from slipping, tripping and stumbling with subsequent striking against other sharp object, subsequent encounterICD-10-CMDiagnosisW01.119D Fall on same level from slipping, tripping and stumbling with subsequent striking against unspecified sharp object, subsequent encounterICD-10-CMDiagnosisW01.119D Fall on same level from slipping, tripping and stumbling with subsequent striking against unspecified sharp object, sequelaICD-10-CMDiagnosisW01.190 Fall on same level from slipping, tripping and stumbling with subsequent striking against furniture, initial encounterICD-10-CMDiagnosisW01.190 Fall on same level from slipping, tripping and stumbling with subsequent striking against furniture, subsequent from slipping, tripping and stumbling with subsequent striking against furniture, initial encounterICD-10-CMDiagnosisW01.190 Fall on same level from slipping, tripping and stumbling with subsequent striking against furniture, subsequent fr				
W01.111A Fall on same level from slipping, tripping and stumbling with subsequent striking against power tool or machine, initial encounterICD-10-CMDiagnosisW01.1115 Fall on same level from slipping, tripping and stumbling with subsequent striking against other sharp object, initial encounterICD-10-CMDiagnosisW01.1118 Fall on same level from slipping, tripping and stumbling with subsequent striking against other sharp object, initial encounterICD-10-CMDiagnosisW01.1188 Fall on same level from slipping, tripping and stumbling with subsequent striking against other sharp object, subsequent encounterICD-10-CMDiagnosisW01.1189 Fall on same level from slipping, tripping and stumbling with subsequent striking against other sharp object, subsequent encounterICD-10-CMDiagnosisW01.1190 Fall on same level from slipping, tripping and stumbling with subsequent striking against unspecified sharp object, subsequent encounterICD-10-CMDiagnosisW01.1190 Fall on same level from slipping, tripping and stumbling with subsequent striking against unspecified sharp object, subsequent encounterICD-10-CMDiagnosisW01.1190 Fall on same level from slipping, tripping and stumbling with subsequent striking against furniture, initial encounterICD-10-CMDiagnosisW01.1900 Fall on same level from slipping, tripping and stumbling with subsequent striking against furniture, initial encounterICD-10-CMDiagnosisW01.1900 Fall on same level from slipping, tripping and stumbling with subsequent striking against furniture, subsequent from slipping, tripping and stumbling with subsequent striking against furniture, initial encounterICD-10-CMDiagnosis<	W01.110S		ICD-10-CM	Diagnosis
power tool or machine, initial encounterICD-10-CMDiagnosisW01.111D Fall on same level from slipping, tripping and stumbling with subsequent striking against power tool or machine, subsequent encounterICD-10-CMDiagnosisW01.111S Fall on same level from slipping, tripping and stumbling with subsequent striking against other sharp object, initial encounterICD-10-CMDiagnosisW01.118D Fall on same level from slipping, tripping and stumbling with subsequent striking against other sharp object, subsequent encounterICD-10-CMDiagnosisW01.118D Fall on same level from slipping, tripping and stumbling with subsequent striking against other sharp object, sequelaICD-10-CMDiagnosisW01.119A Fall on same level from slipping, tripping and stumbling with subsequent striking against unspecified sharp object, sequelaICD-10-CMDiagnosisW01.119A Fall on same level from slipping, tripping and stumbling with subsequent striking against unspecified sharp object, sequelaICD-10-CMDiagnosisW01.119D Fall on same level from slipping, tripping and stumbling with subsequent striking against unspecified sharp object, sequelaICD-10-CMDiagnosisW01.190 Fall on same level from slipping, tripping and stumbling with subsequent striking against furniture, initial encounterICD-10-CMDiagnosisW01.190 Fall on same level from slipping, tripping and stumbling with subsequent striking against furniture, subsequent encounterICD-10-CMDiagnosisW01.190 Fall on same level from slipping, tripping and stumbling with subsequent striking against furniture, subsequent encounterICD-10-CMDiagnosisW01.190 Fall on same level from s				
 W01.111D Fall on same level from slipping, tripping and stumbling with subsequent striking against power tool or machine, subsequent encounter W01.113 Fall on same level from slipping, tripping and stumbling with subsequent striking against other sharp object, initial encounter W01.113 Fall on same level from slipping, tripping and stumbling with subsequent striking against other sharp object, subsequent encounter W01.113 Fall on same level from slipping, tripping and stumbling with subsequent striking against other sharp object, subsequent encounter W01.113 Fall on same level from slipping, tripping and stumbling with subsequent striking against other sharp object, subsequent encounter W01.113 Fall on same level from slipping, tripping and stumbling with subsequent striking against unspecified sharp object, subsequent encounter W01.119 Fall on same level from slipping, tripping and stumbling with subsequent striking against unspecified sharp object, subsequent encounter W01.119 Fall on same level from slipping, tripping and stumbling with subsequent striking against unspecified sharp object, sequela W01.119 Fall on same level from slipping, tripping and stumbling with subsequent striking against unspecified sharp object, sequela W01.190 Fall on same level from slipping, tripping and stumbling with subsequent striking against furniture, initial encounter W01.190 Fall on same level from slipping, tripping and stumbling with subsequent striking against furniture, subsequent encounter W01.190 Fall on same level from slipping, tripping and stumbling with subsequent striking against furniture, subsequent encounter W01.190 Fall on same level from slipping, tripping and stumbling with subsequent striking against other object, sequela W01.190 Fall on same level from slipping, tripping and stumbling with subsequent striking against other obj	W01.111A		ICD-10-CM	Diagnosis
power tool or machine, subsequent encounterICD-10-CMDiagnosisW01.111S Fall on same level from slipping, tripping and stumbling with subsequent striking against other sharp object, initial encounterICD-10-CMDiagnosisW01.118D Fall on same level from slipping, tripping and stumbling with subsequent striking against other sharp object, subsequent encounterICD-10-CMDiagnosisW01.118D Fall on same level from slipping, tripping and stumbling with subsequent striking against other sharp object, sequelaICD-10-CMDiagnosisW01.119A Fall on same level from slipping, tripping and stumbling with subsequent striking against unspecified sharp object, initial encounterICD-10-CMDiagnosisW01.119D Fall on same level from slipping, tripping and stumbling with subsequent striking against unspecified sharp object, subsequent encounterICD-10-CMDiagnosisW01.119D Fall on same level from slipping, tripping and stumbling with subsequent striking against unspecified sharp object, subsequent encounterICD-10-CMDiagnosisW01.19D Fall on same level from slipping, tripping and stumbling with subsequent striking against furniture, initial encounterICD-10-CMDiagnosisW01.19D Fall on same level from slipping, tripping and stumbling with subsequent striking against furniture, sequelaICD-10-CMDiagnosisW01.19D Fall on same level from slipping, tripping and stumbling with subsequent striking against furniture, sequelaICD-10-CMDiagnosisW01.19D Fall on same level from slipping, tripping and stumbling with subsequent striking against furniture, sequelaICD-10-CMDiagnosisW01.19DS Fall on same level from slipping, tri				
 W01.1115 Fall on same level from slipping, tripping and stumbling with subsequent striking against other sharp object, initial encounter W01.1185 Fall on same level from slipping, tripping and stumbling with subsequent striking against other sharp object, subsequent encounter W01.1185 Fall on same level from slipping, tripping and stumbling with subsequent striking against other sharp object, subsequent encounter W01.1185 Fall on same level from slipping, tripping and stumbling with subsequent striking against other sharp object, subsequent encounter W01.1196 Fall on same level from slipping, tripping and stumbling with subsequent striking against unspecified sharp object, subsequent encounter W01.1195 Fall on same level from slipping, tripping and stumbling with subsequent striking against unspecified sharp object, subsequent encounter W01.1195 Fall on same level from slipping, tripping and stumbling with subsequent striking against unspecified sharp object, subsequent encounter W01.1195 Fall on same level from slipping, tripping and stumbling with subsequent striking against unspecified sharp object, sequela W01.1900 Fall on same level from slipping, tripping and stumbling with subsequent striking against furniture, initial encounter W01.1905 Fall on same level from slipping, tripping and stumbling with subsequent striking against furniture, sequela W01.1905 Fall on same level from slipping, tripping and stumbling with subsequent striking against other object, initial encounter W01.1905 Fall on same level from slipping, tripping and stumbling with subsequent striking against other object, initial encounter W01.1985 Fall on same level from slipping, tripping and stumbling with subsequent striking against other object, sequela W01.1985 Fall on same level from slipping, tripping and stumbling with subsequent striking against other ob	W01.111D		ICD-10-CM	Diagnosis
power tool or machine, sequelaW01.118A Fall on same level from slipping, tripping and stumbling with subsequent striking against other sharp object, subsequent encounterICD-10-CMDiagnosisW01.118D Fall on same level from slipping, tripping and stumbling with subsequent striking against other sharp object, subsequent encounterICD-10-CMDiagnosisW01.119A Fall on same level from slipping, tripping and stumbling with subsequent striking against unspecified sharp object, subsequent encounterICD-10-CMDiagnosisW01.119A Fall on same level from slipping, tripping and stumbling with subsequent striking against unspecified sharp object, subsequent encounterICD-10-CMDiagnosisW01.119A Fall on same level from slipping, tripping and stumbling with subsequent striking against unspecified sharp object, sequelaICD-10-CMDiagnosisW01.119A Fall on same level from slipping, tripping and stumbling with subsequent striking against furniture, initial encounterICD-10-CMDiagnosisW01.190A Fall on same level from slipping, tripping and stumbling with subsequent striking against furniture, subsequent encounterICD-10-CMDiagnosisW01.190A Fall on same level from slipping, tripping and stumbling with subsequent striking against furniture, subsequent encounterICD-10-CMDiagnosisW01.190S Fall on same level from slipping, tripping and stumbling with subsequent striking against furniture, sequelaICD-10-CMDiagnosisW01.190S Fall on same level from slipping, tripping and stumbling with subsequent striking against other object, subsequent encounterICD-10-CMDiagnosisW01.190S Fall on same level from slipping, tripping and stumbling				
 W01.118A Fall on same level from slipping, tripping and stumbling with subsequent striking against other sharp object, initial encounter W01.118D Fall on same level from slipping, tripping and stumbling with subsequent striking against other sharp object, subsequent encounter W01.118S Fall on same level from slipping, tripping and stumbling with subsequent striking against unspecified sharp object, initial encounter W01.119D Fall on same level from slipping, tripping and stumbling with subsequent striking against unspecified sharp object, subsequent encounter W01.119D Fall on same level from slipping, tripping and stumbling with subsequent striking against unspecified sharp object, subsequent encounter W01.119D Fall on same level from slipping, tripping and stumbling with subsequent striking against unspecified sharp object, sequela W01.119D Fall on same level from slipping, tripping and stumbling with subsequent striking against unspecified sharp object, sequela W01.190A Fall on same level from slipping, tripping and stumbling with subsequent striking against furniture, initial encounter W01.190D Fall on same level from slipping, tripping and stumbling with subsequent striking against furniture, subsequent encounter W01.190D Fall on same level from slipping, tripping and stumbling with subsequent striking against other object, subsequent encounter W01.190F Fall on same level from slipping, tripping and stumbling with subsequent striking against other object, subsequent encounter W01.190F Fall on same level from slipping, tripping and stumbling with subsequent striking against other object, subsequent encounter W01.190F Fall on same level from slipping, tripping and stumbling with subsequent striking against other object, subsequent encounter W01.190F Fall on same level from slipping, tripping and stumbling with subsequent striking	W01.111S		ICD-10-CM	Diagnosis
other sharp object, initial encounterICD-10-CMDiagnosisW01.118D Fall on same level from slipping, tripping and stumbling with subsequent striking againstICD-10-CMDiagnosisW01.118S Fall on same level from slipping, tripping and stumbling with subsequent striking againstICD-10-CMDiagnosisW01.119A Fall on same level from slipping, tripping and stumbling with subsequent striking againstICD-10-CMDiagnosisW01.119D Fall on same level from slipping, tripping and stumbling with subsequent striking againstICD-10-CMDiagnosisW01.119D Fall on same level from slipping, tripping and stumbling with subsequent striking againstICD-10-CMDiagnosisW01.119D Fall on same level from slipping, tripping and stumbling with subsequent striking againstICD-10-CMDiagnosisW01.190A Fall on same level from slipping, tripping and stumbling with subsequent striking againstICD-10-CMDiagnosisW01.190D Fall on same level from slipping, tripping and stumbling with subsequent striking againstICD-10-CMDiagnosisW01.190D Fall on same level from slipping, tripping and stumbling with subsequent striking againstICD-10-CMDiagnosisW01.190S Fall on same level from slipping, tripping and stumbling with subsequent striking againstICD-10-CMDiagnosisW01.198A Fall on same level from slipping, tripping and stumbling with subsequent striking againstICD-10-CMDiagnosisW01.198A Fall on same level from slipping, tripping and stumbling with subsequent striking againstICD-10-CMDiagnosisW01.198B Fall on same level from slipping, tripping and stumbling with subsequent striking againstICD-10-C				
 W01.118D Fall on same level from slipping, tripping and stumbling with subsequent striking against other sharp object, subsequent encounter W01.118S Fall on same level from slipping, tripping and stumbling with subsequent striking against unspecified sharp object, initial encounter W01.119A Fall on same level from slipping, tripping and stumbling with subsequent striking against unspecified sharp object, subsequent encounter W01.119D Fall on same level from slipping, tripping and stumbling with subsequent striking against unspecified sharp object, subsequent encounter W01.119S Fall on same level from slipping, tripping and stumbling with subsequent striking against unspecified sharp object, sequela W01.109 Fall on same level from slipping, tripping and stumbling with subsequent striking against furniture, initial encounter W01.190 Fall on same level from slipping, tripping and stumbling with subsequent striking against furniture, initial encounter W01.190D Fall on same level from slipping, tripping and stumbling with subsequent striking against furniture, subsequent encounter W01.190D Fall on same level from slipping, tripping and stumbling with subsequent striking against furniture, subsequent encounter W01.198A Fall on same level from slipping, tripping and stumbling with subsequent striking against other object, subsequent encounter W01.198D Fall on same level from slipping, tripping and stumbling with subsequent striking against other object, subsequent encounter W01.198A Fall on same level from slipping, tripping and stumbling with subsequent striking against other object, subsequent encounter W01.1985 Fall on same level from slipping, tripping and stumbling with subsequent striking against other object, subsequent encounter W01.1985 Fall on same level from slipping, tripping and stumbling with subsequent striking against other	W01.118A		ICD-10-CM	Diagnosis
other sharp object, subsequent encounterICD-10-CMDiagnosisW01.1185Fall on same level from slipping, tripping and stumbling with subsequent striking against unspecified sharp object, initial encounterICD-10-CMDiagnosisW01.119DFall on same level from slipping, tripping and stumbling with subsequent striking against unspecified sharp object, initial encounterICD-10-CMDiagnosisW01.119DFall on same level from slipping, tripping and stumbling with subsequent striking against unspecified sharp object, sequelaICD-10-CMDiagnosisW01.190Fall on same level from slipping, tripping and stumbling with subsequent striking against furniture, initial encounterICD-10-CMDiagnosisW01.190AFall on same level from slipping, tripping and stumbling with subsequent striking against furniture, initial encounterICD-10-CMDiagnosisW01.190SFall on same level from slipping, tripping and stumbling with subsequent striking against furniture, subsequent encounterICD-10-CMDiagnosisW01.190SFall on same level from slipping, tripping and stumbling with subsequent striking against furniture, sequelaICD-10-CMDiagnosisW01.198DFall on same level from slipping, tripping and stumbling with subsequent striking against other object, subsequent encounterICD-10-CMDiagnosisW01.198DFall on same level from slipping, tripping and stumbling with subsequent striking against other object, subsequent encounterICD-10-CMDiagnosisW01.198DFall on same level from slipping, tripping and stumbling with subsequent striking against other object, subsequent encounterICD-10				
W01.1185Fall on same level from slipping, tripping and stumbling with subsequent striking against other sharp object, sequelaICD-10-CMDiagnosisW01.119AFall on same level from slipping, tripping and stumbling with subsequent striking against unspecified sharp object, subsequent encounterICD-10-CMDiagnosisW01.119DFall on same level from slipping, tripping and stumbling with subsequent striking against unspecified sharp object, subsequent encounterICD-10-CMDiagnosisW01.190Fall on same level from slipping, tripping and stumbling with subsequent striking against furniture, initial encounterICD-10-CMDiagnosisW01.190AFall on same level from slipping, tripping and stumbling with subsequent striking against furniture, subsequent encounterICD-10-CMDiagnosisW01.1905Fall on same level from slipping, tripping and stumbling with subsequent striking against furniture, subsequent encounterICD-10-CMDiagnosisW01.1905Fall on same level from slipping, tripping and stumbling with subsequent striking against other object, initial encounterICD-10-CMDiagnosisW01.198DFall on same level from slipping, tripping and stumbling with subsequent striking against other object, subsequent encounterICD-10-CMDiagnosisW01.198DFall on same level from slipping, tripping and stumbling with subsequent striking against other object, subsequent encounterICD-10-CMDiagnosisW01.198DFall on same level from slipping, tripping and stumbling with subsequent striking against other object, subsequent encounterICD-10-CMDiagnosisW01.198DFall on same level due	W01.118D		ICD-10-CM	Diagnosis
other sharp object, sequelaICD-10-CMDiagnosisW01.119A Fall on same level from slipping, tripping and stumbling with subsequent striking against unspecified sharp object, subsequent encounterICD-10-CMDiagnosisW01.119D Fall on same level from slipping, tripping and stumbling with subsequent striking against unspecified sharp object, subsequent encounterICD-10-CMDiagnosisW01.119S Fall on same level from slipping, tripping and stumbling with subsequent striking against unspecified sharp object, sequelaICD-10-CMDiagnosisW01.19OA Fall on same level from slipping, tripping and stumbling with subsequent striking against furniture, initial encounterICD-10-CMDiagnosisW01.190D Fall on same level from slipping, tripping and stumbling with subsequent striking against furniture, subsequent encounterICD-10-CMDiagnosisW01.190S Fall on same level from slipping, tripping and stumbling with subsequent striking against other object, initial encounterICD-10-CMDiagnosisW01.198A Fall on same level from slipping, tripping and stumbling with subsequent striking against other object, subsequent encounterICD-10-CMDiagnosisW01.198D Fall on same level from slipping, tripping and stumbling with subsequent striking against other object, subsequent encounterICD-10-CMDiagnosisW01.198D Fall on same level from slipping, tripping and stumbling with subsequent striking against other object, subsequent encounterICD-10-CMDiagnosisW01.198D Fall on same level from slipping, tripping and stumbling with subsequent striking against other object, subsequent encounterICD-10-CMDiagnosisW03.198D Fall on same level				
W01.119AFall on same level from slipping, tripping and stumbling with subsequent striking against unspecified sharp object, initial encounterICD-10-CMDiagnosisW01.119DFall on same level from slipping, tripping and stumbling with subsequent striking against unspecified sharp object, sequelaICD-10-CMDiagnosisW01.190AFall on same level from slipping, tripping and stumbling with subsequent striking against furniture, initial encounterICD-10-CMDiagnosisW01.190AFall on same level from slipping, tripping and stumbling with subsequent striking against furniture, subsequent encounterICD-10-CMDiagnosisW01.190FFall on same level from slipping, tripping and stumbling with subsequent striking against furniture, subsequent encounterICD-10-CMDiagnosisW01.190FFall on same level from slipping, tripping and stumbling with subsequent striking against furniture, subsequent encounterICD-10-CMDiagnosisW01.190FFall on same level from slipping, tripping and stumbling with subsequent striking against other object, subsequent encounterICD-10-CMDiagnosisW01.198FFall on same level from slipping, tripping and stumbling with subsequent striking against other object, subsequent encounterICD-10-CMDiagnosisW01.198FFall on same level from slipping, tripping and stumbling with subsequent striking against other object, subsequent encounterICD-10-CMDiagnosisW01.198FFall on same level due to collision with another person, subsequent striking against other object, sequelaICD-10-CMDiagnosisW03.XXXSOther fall on same level due to collision with a	W01.118S		ICD-10-CM	Diagnosis
unspecified sharp object, initial encounter W01.119D Fall on same level from slipping, tripping and stumbling with subsequent striking against unspecified sharp object, sequela W01.190A Fall on same level from slipping, tripping and stumbling with subsequent striking against furniture, initial encounter W01.190D Fall on same level from slipping, tripping and stumbling with subsequent striking against furniture, initial encounter W01.190D Fall on same level from slipping, tripping and stumbling with subsequent striking against furniture, initial encounter W01.190D Fall on same level from slipping, tripping and stumbling with subsequent striking against furniture, subsequent encounter W01.190D Fall on same level from slipping, tripping and stumbling with subsequent striking against furniture, sequela W01.190D Fall on same level from slipping, tripping and stumbling with subsequent striking against furniture, sequela W01.198A Fall on same level from slipping, tripping and stumbling with subsequent striking against other object, initial encounter W01.198D Fall on same level from slipping, tripping and stumbling with subsequent striking against other object, subsequent encounter W01.198D Fall on same level from slipping, tripping and stumbling with subsequent striking against other object, subsequent encounter W01.198D Fall on same level from slipping, tripping and stumbling with subsequent striking against other object, subsequent encounter W03.XXXA Other fall on same level due to collision with another person, initial encounter W03.XXXD Other fall on same level due to collision with another person, sequela W03.XXXA D other fall on same level due to collision with another person, sequela W04.XXXA Fall while being carried or supported by other persons, subsequent encounter W04.XXXX Fall while being carried or supported by other persons, subsequent encounter W05.0XXA Fall from non-moving wheelchair, initial encounter W05.0XXA Fall from non-moving wheelchair, initial encounter W05.0XXA Fa				
W01.119DFall on same level from slipping, tripping and stumbling with subsequent striking against unspecified sharp object, subsequent encounterICD-10-CMDiagnosisW01.119SFall on same level from slipping, tripping and stumbling with subsequent striking against furniture, initial encounterICD-10-CMDiagnosisW01.190DFall on same level from slipping, tripping and stumbling with subsequent striking against furniture, initial encounterICD-10-CMDiagnosisW01.190DFall on same level from slipping, tripping and stumbling with subsequent striking against furniture, subsequent encounterICD-10-CMDiagnosisW01.190SFall on same level from slipping, tripping and stumbling with subsequent striking against furniture, subsequent encounterICD-10-CMDiagnosisW01.198AFall on same level from slipping, tripping and stumbling with subsequent striking against other object, initial encounterICD-10-CMDiagnosisW01.198DFall on same level from slipping, tripping and stumbling with subsequent striking against other object, subsequent encounterICD-10-CMDiagnosisW01.198DFall on same level from slipping, tripping and stumbling with subsequent striking against other object, sequelaICD-10-CMDiagnosisW01.198DFall on same level from slipping, tripping and stumbling with subsequent striking against other object, sequelaICD-10-CMDiagnosisW01.198DFall on same level due to collision with another person, subsequent encounterICD-10-CMDiagnosisW03.XXXAOther fall on same level due to collision with another person, sequelaICD-10-CMDiagnosis <td>W01.119A</td> <td></td> <td>ICD-10-CM</td> <td>Diagnosis</td>	W01.119A		ICD-10-CM	Diagnosis
unspecified sharp object, subsequent encounter W01.119S Fall on same level from slipping, tripping and stumbling with subsequent striking against unspecified sharp object, sequela W01.190A Fall on same level from slipping, tripping and stumbling with subsequent striking against furniture, initial encounter W01.190D Fall on same level from slipping, tripping and stumbling with subsequent striking against furniture, subsequent encounter W01.190S Fall on same level from slipping, tripping and stumbling with subsequent striking against furniture, subsequent encounter W01.190S Fall on same level from slipping, tripping and stumbling with subsequent striking against furniture, sequela W01.198A Fall on same level from slipping, tripping and stumbling with subsequent striking against other object, initial encounter W01.198D Fall on same level from slipping, tripping and stumbling with subsequent striking against other object, subsequent encounter W01.198D Fall on same level from slipping, tripping and stumbling with subsequent striking against other object, subsequent encounter W01.198D Fall on same level from slipping, tripping and stumbling with subsequent striking against other object, subsequent encounter W01.198D Fall on same level from slipping, tripping and stumbling with subsequent striking against other object, sequela W03.XXXA Other fall on same level due to collision with another person, initial encounter W03.XXXA Other fall on same level due to collision with another person, subsequent encounter W03.XXXS Other fall on same level due to collision with another person, sequela W04.XXXA Fall while being carried or supported by other persons, subsequent encounter W04.XXXA Fall while being carried or supported by other persons, subsequent encounter W05.0XXA Fall from non-moving wheelchair, initial encounter				
W01.119SFall on same level from slipping, tripping and stumbling with subsequent striking against unspecified sharp object, sequelaICD-10-CMDiagnosisW01.190AFall on same level from slipping, tripping and stumbling with subsequent striking against furniture, initial encounterICD-10-CMDiagnosisW01.190DFall on same level from slipping, tripping and stumbling with subsequent striking against furniture, subsequent encounterICD-10-CMDiagnosisW01.190SFall on same level from slipping, tripping and stumbling with subsequent striking against furniture, sequelaICD-10-CMDiagnosisW01.198AFall on same level from slipping, tripping and stumbling with subsequent striking against other object, initial encounterICD-10-CMDiagnosisW01.198DFall on same level from slipping, tripping and stumbling with subsequent striking against other object, subsequent encounterICD-10-CMDiagnosisW01.1985Fall on same level from slipping, tripping and stumbling with subsequent striking against other object, subsequent encounterICD-10-CMDiagnosisW01.1985Fall on same level from slipping, tripping and stumbling with subsequent striking against other object, sequelaICD-10-CMDiagnosisW03.XXXAOther fall on same level due to collision with another person, subsequent encounterICD-10-CMDiagnosisW03.XXXDOther fall on same level due to collision with another person, subsequent encounterICD-10-CMDiagnosisW03.XXXAOther fall on same level due to collision with another person, subsequent encounterICD-10-CMDiagnosis <tr<tr>W04.XXXA<t< td=""><td>W01.119D</td><td></td><td>ICD-10-CM</td><td>Diagnosis</td></t<></tr<tr>	W01.119D		ICD-10-CM	Diagnosis
 unspecified sharp object, sequela W01.190A Fall on same level from slipping, tripping and stumbling with subsequent striking against furniture, initial encounter W01.190D Fall on same level from slipping, tripping and stumbling with subsequent striking against furniture, subsequent encounter W01.190S Fall on same level from slipping, tripping and stumbling with subsequent striking against furniture, sequela W01.190S Fall on same level from slipping, tripping and stumbling with subsequent striking against other object, initial encounter W01.198A Fall on same level from slipping, tripping and stumbling with subsequent striking against other object, initial encounter W01.198D Fall on same level from slipping, tripping and stumbling with subsequent striking against other object, subsequent encounter W01.198D Fall on same level from slipping, tripping and stumbling with subsequent striking against other object, subsequent encounter W01.198S Fall on same level from slipping, tripping and stumbling with subsequent striking against other object, sequela W03.XXXA Other fall on same level due to collision with another person, initial encounter W03.XXXS Other fall on same level due to collision with another person, sequela W03.XXXA Fall while being carried or supported by other persons, initial encounter W04.XXXA Fall while being carried or supported by other persons, subsequent encounter W04.XXXA Fall while being carried or supported by other persons, subsequent encounter W04.XXXA Fall while being carried or supported by other persons, subsequent encounter W04.XXXA Fall while being carried or supported by other persons, subsequent encounter W04.XXXA Fall while being carried or supported by other persons, subsequent encounter W04.XXXA Fall while being carried or supported by other persons, su				
W01.190A Fall on same level from slipping, tripping and stumbling with subsequent striking against furniture, initial encounterICD-10-CMDiagnosisW01.190D Fall on same level from slipping, tripping and stumbling with subsequent striking against furniture, subsequent encounterICD-10-CMDiagnosisW01.190S Fall on same level from slipping, tripping and stumbling with subsequent striking against furniture, sequelaICD-10-CMDiagnosisW01.198A Fall on same level from slipping, tripping and stumbling with subsequent striking against other object, initial encounterICD-10-CMDiagnosisW01.198D Fall on same level from slipping, tripping and stumbling with subsequent striking against other object, subsequent encounterICD-10-CMDiagnosisW01.198D Fall on same level from slipping, tripping and stumbling with subsequent striking against other object, subsequent encounterICD-10-CMDiagnosisW01.198S Fall on same level from slipping, tripping and stumbling with subsequent striking against other object, sequelaICD-10-CMDiagnosisW03.XXXA Other fall on same level due to collision with another person, initial encounterICD-10-CMDiagnosisW03.XXXS Other fall on same level due to collision with another person, sequelaICD-10-CMDiagnosisW04.XXXA Fall while being carried or supported by other persons, subsequent encounterICD-10-CMDiagnosisW04.XXXS Fall while being carried or supported by other persons, subsequent encounterICD-10-CMDiagnosisW04.XXXA Fall while being carried or supported by other persons, subsequent encounterICD-10-CMDiagnosisW04.XXXA Fall while being carried or supp	W01.119S		ICD-10-CM	Diagnosis
furniture, initial encounterICD-10-CMDiagnosisW01.190DFall on same level from slipping, tripping and stumbling with subsequent striking against furniture, subsequent encounterICD-10-CMDiagnosisW01.190SFall on same level from slipping, tripping and stumbling with subsequent striking against other object, initial encounterICD-10-CMDiagnosisW01.198AFall on same level from slipping, tripping and stumbling with subsequent striking against other object, initial encounterICD-10-CMDiagnosisW01.198DFall on same level from slipping, tripping and stumbling with subsequent striking against other object, subsequent encounterICD-10-CMDiagnosisW01.198DFall on same level from slipping, tripping and stumbling with subsequent striking against other object, subsequent encounterICD-10-CMDiagnosisW01.198SFall on same level from slipping, tripping and stumbling with subsequent striking against other object, sequelaICD-10-CMDiagnosisW03.XXXAOther fall on same level due to collision with another person, initial encounterICD-10-CMDiagnosisW03.XXXSOther fall on same level due to collision with another person, sequelaICD-10-CMDiagnosisW04.XXXAFall while being carried or supported by other persons, initial encounterICD-10-CMDiagnosisW04.XXXSFall while being carried or supported by other persons, subsequent encounterICD-10-CMDiagnosisW04.XXXAFall while being carried or supported by other persons, sequelaICD-10-CMDiagnosisW04.XXXSFall while being carried or supported by o				
W01.190D Fall on same level from slipping, tripping and stumbling with subsequent striking against furniture, subsequent encounterICD-10-CMDiagnosisW01.190S Fall on same level from slipping, tripping and stumbling with subsequent striking against other object, initial encounterICD-10-CMDiagnosisW01.198A Fall on same level from slipping, tripping and stumbling with subsequent striking against other object, initial encounterICD-10-CMDiagnosisW01.198D Fall on same level from slipping, tripping and stumbling with subsequent striking against other object, subsequent encounterICD-10-CMDiagnosisW01.198S Fall on same level from slipping, tripping and stumbling with subsequent striking against other object, subsequent encounterICD-10-CMDiagnosisW01.198S Fall on same level from slipping, tripping and stumbling with subsequent striking against other object, sequelaICD-10-CMDiagnosisW03.XXXA Other fall on same level due to collision with another person, initial encounterICD-10-CMDiagnosisW03.XXXS Other fall on same level due to collision with another person, sequelaICD-10-CMDiagnosisW04.XXXA Fall while being carried or supported by other persons, initial encounterICD-10-CMDiagnosisW04.XXXS Fall while being carried or supported by other persons, subsequent encounterICD-10-CMDiagnosisW04.XXXS Fall while being carried or supported by other persons, subsequent encounterICD-10-CMDiagnosisW04.XXXS Fall while being carried or supported by other persons, subsequent encounterICD-10-CMDiagnosisW04.XXXS Fall while being carried or supported by other persons, subsequent e	W01.190A		ICD-10-CM	Diagnosis
furniture, subsequent encounterW01.1905Fall on same level from slipping, tripping and stumbling with subsequent striking against furniture, sequelaICD-10-CMDiagnosisW01.198AFall on same level from slipping, tripping and stumbling with subsequent striking against other object, initial encounterICD-10-CMDiagnosisW01.198DFall on same level from slipping, tripping and stumbling with subsequent striking against other object, subsequent encounterICD-10-CMDiagnosisW01.198SFall on same level from slipping, tripping and stumbling with subsequent striking against other object, sequelaICD-10-CMDiagnosisW03.XXXAOther fall on same level due to collision with another person, initial encounterICD-10-CMDiagnosisW03.XXXDOther fall on same level due to collision with another person, subsequent encounterICD-10-CMDiagnosisW03.XXXSOther fall on same level due to collision with another person, sequelaICD-10-CMDiagnosisW04.XXXAFall while being carried or supported by other persons, subsequent encounterICD-10-CMDiagnosisW04.XXXSFall while being carried or supported by other persons, sequelaICD-10-CMDiagnosisW04.XXXSFall while being carried or supported by other persons, subsequent encounterICD-10-CMDiagnosisW04.XXXSFall while being carried or supported by other persons, sequelaICD-10-CMDiagnosisW04.XXXSFall while being carried or supported by other persons, sequelaICD-10-CMDiagnosisW05.0XXAFall from non-moving wheelchair, initial encounter <td< td=""><td></td><td></td><td></td><td></td></td<>				
 W01.190S Fall on same level from slipping, tripping and stumbling with subsequent striking against furniture, sequela W01.198A Fall on same level from slipping, tripping and stumbling with subsequent striking against other object, initial encounter W01.198D Fall on same level from slipping, tripping and stumbling with subsequent striking against other object, subsequent encounter W01.198S Fall on same level from slipping, tripping and stumbling with subsequent striking against other object, subsequent encounter W01.198S Fall on same level from slipping, tripping and stumbling with subsequent striking against other object, sequela W03.XXXA Other fall on same level due to collision with another person, initial encounter W03.XXXS Other fall on same level due to collision with another person, subsequent encounter W03.XXXS Other fall on same level due to collision with another person, sequela W04.XXXA Fall while being carried or supported by other persons, subsequent encounter W04.XXXS Fall while being carried or supported by other persons, sequela W04.XXXS Fall while being carried or supported by other persons, sequela W04.XXXS Fall while being carried or supported by other persons, sequela W04.XXXS Fall while being carried or supported by other persons, sequela W04.XXXS Fall while being carried or supported by other persons, sequela W04.XXXS Fall while being carried or supported by other persons, sequela W05.0XXA Fall from non-moving wheelchair, initial encounter ICD-10-CM Diagnosis 	W01.190D		ICD-10-CM	Diagnosis
furniture, sequelaICD-10-CMDiagnosisW01.198AFall on same level from slipping, tripping and stumbling with subsequent striking against other object, initial encounterICD-10-CMDiagnosisW01.198DFall on same level from slipping, tripping and stumbling with subsequent striking against other object, subsequent encounterICD-10-CMDiagnosisW01.1985Fall on same level from slipping, tripping and stumbling with subsequent striking against other object, sequelaICD-10-CMDiagnosisW03.XXXAOther fall on same level due to collision with another person, initial encounterICD-10-CMDiagnosisW03.XXXDOther fall on same level due to collision with another person, subsequent encounterICD-10-CMDiagnosisW03.XXXSOther fall on same level due to collision with another person, sequelaICD-10-CMDiagnosisW04.XXXAFall while being carried or supported by other persons, subsequent encounterICD-10-CMDiagnosisW04.XXXSFall while being carried or supported by other persons, subsequent encounterICD-10-CMDiagnosisW04.XXXSFall while being carried or supported by other persons, sequelaICD-10-CMDiagnosisW04.XXXSFall while being carried or supported by other persons, sequelaICD-10-CMDiagnosisW04.XXXSFall while being carried or supported by other persons, sequelaICD-10-CMDiagnosisW04.XXXSFall while being carried or supported by other persons, sequelaICD-10-CMDiagnosisW05.0XXAFall from non-moving wheelchair, initial encounterICD-10-CMDiagnos				
 W01.198A Fall on same level from slipping, tripping and stumbling with subsequent striking against other object, initial encounter W01.198D Fall on same level from slipping, tripping and stumbling with subsequent striking against other object, subsequent encounter W01.198S Fall on same level from slipping, tripping and stumbling with subsequent striking against other object, sequela W03.XXXA Other fall on same level due to collision with another person, initial encounter W03.XXXS Other fall on same level due to collision with another person, subsequent encounter W03.XXXS Other fall on same level due to collision with another person, subsequent encounter W03.XXXS Other fall on same level due to collision with another person, sequela W04.XXXA Fall while being carried or supported by other persons, subsequent encounter W04.XXXS Fall while being carried or supported by other persons, sequela W04.XXXS Fall while being carried or supported by other persons, sequela W04.XXXS Fall while being carried or supported by other persons, sequela W04.XXXS Fall while being carried or supported by other persons, sequela W05.0XXA Fall from non-moving wheelchair, initial encounter UD-10-CM Diagnosis UD-10-CM Diagnosis UD-10-CM Diagnosis UD-10-CM Diagnosis UD-10-CM Diagnosis UD-10-CM Diagnosis 	W01.190S		ICD-10-CM	Diagnosis
other object, initial encounterICD-10-CMDiagnosisW01.198D Fall on same level from slipping, tripping and stumbling with subsequent striking against other object, subsequent encounterICD-10-CMDiagnosisW01.198S Fall on same level from slipping, tripping and stumbling with subsequent striking against other object, sequelaICD-10-CMDiagnosisW03.XXXA Other fall on same level due to collision with another person, initial encounter W03.XXXD Other fall on same level due to collision with another person, subsequent encounterICD-10-CMDiagnosisW03.XXXS Other fall on same level due to collision with another person, subsequent encounterICD-10-CMDiagnosisW03.XXXS Other fall on same level due to collision with another person, sequelaICD-10-CMDiagnosisW04.XXXA Fall while being carried or supported by other persons, initial encounterICD-10-CMDiagnosisW04.XXXS Fall while being carried or supported by other persons, subsequent encounterICD-10-CMDiagnosisW04.XXXS Fall while being carried or supported by other persons, sequelaICD-10-CMDiagnosisW04.XXXS Fall while being carried or supported by other persons, sequelaICD-10-CMDiagnosisW04.XXXA Fall from non-moving wheelchair, initial encounterICD-10-CMDiagnosisW05.0XXA Fall from non-moving wheelchair, initial encounterICD-10-CMDiagnosis				
 W01.198D Fall on same level from slipping, tripping and stumbling with subsequent striking against other object, subsequent encounter W01.198S Fall on same level from slipping, tripping and stumbling with subsequent striking against other object, sequela W03.XXXA Other fall on same level due to collision with another person, initial encounter W03.XXXD Other fall on same level due to collision with another person, subsequent encounter W03.XXXS Other fall on same level due to collision with another person, subsequent encounter W03.XXXA Defer fall on same level due to collision with another person, sequela W04.XXXA Fall while being carried or supported by other persons, initial encounter W04.XXXS Fall while being carried or supported by other persons, subsequent encounter W04.XXXS Fall while being carried or supported by other persons, sequela W04.XXXS Fall while being carried or supported by other persons, sequela W04.XXXA Fall while being carried or supported by other persons, sequela W04.XXXS Fall while being carried or supported by other persons, sequela W04.XXXS Fall while being carried or supported by other persons, sequela W04.XXXS Fall while being carried or supported by other persons, sequela W04.XXXS Fall while being carried or supported by other persons, sequela W04.XXXS Fall while being carried or supported by other persons, sequela W05.0XXA Fall from non-moving wheelchair, initial encounter UCD-10-CM Diagnosis UCD-10-CM Diagnosis UCD-10-CM Diagnosis 	W01.198A		ICD-10-CM	Diagnosis
other object, subsequent encounterICD-10-CMDiagnosisW01.198SFall on same level from slipping, tripping and stumbling with subsequent striking againstICD-10-CMDiagnosisW03.XXXAOther fall on same level due to collision with another person, initial encounterICD-10-CMDiagnosisW03.XXXDOther fall on same level due to collision with another person, subsequent encounterICD-10-CMDiagnosisW03.XXXSOther fall on same level due to collision with another person, sequelaICD-10-CMDiagnosisW04.XXXAFall while being carried or supported by other persons, initial encounterICD-10-CMDiagnosisW04.XXXSFall while being carried or supported by other persons, subsequent encounterICD-10-CMDiagnosisW04.XXXSFall while being carried or supported by other persons, sequelaICD-10-CMDiagnosisW04.XXXSFall while being carried or supported by other persons, sequelaICD-10-CMDiagnosisW05.0XXAFall from non-moving wheelchair, initial encounterICD-10-CMDiagnosis				
W01.198SFall on same level from slipping, tripping and stumbling with subsequent striking against other object, sequelaICD-10-CMDiagnosisW03.XXXA Other fall on same level due to collision with another person, initial encounter W03.XXXD Other fall on same level due to collision with another person, subsequent encounterICD-10-CMDiagnosisW03.XXXS Other fall on same level due to collision with another person, subsequent encounterICD-10-CMDiagnosisW03.XXXS Other fall on same level due to collision with another person, sequelaICD-10-CMDiagnosisW04.XXXA Fall while being carried or supported by other persons, initial encounterICD-10-CMDiagnosisW04.XXXS Fall while being carried or supported by other persons, subsequent encounterICD-10-CMDiagnosisW04.XXXS Fall while being carried or supported by other persons, sequelaICD-10-CMDiagnosisW04.XXXS Fall while being carried or supported by other persons, sequelaICD-10-CMDiagnosisW05.0XXA Fall from non-moving wheelchair, initial encounterICD-10-CMDiagnosis	W01.198D		ICD-10-CM	Diagnosis
other object, sequelaICD-10-CMDiagnosisW03.XXXA Other fall on same level due to collision with another person, initial encounterICD-10-CMDiagnosisW03.XXXD Other fall on same level due to collision with another person, subsequent encounterICD-10-CMDiagnosisW03.XXXS Other fall on same level due to collision with another person, sequelaICD-10-CMDiagnosisW04.XXXA Fall while being carried or supported by other persons, initial encounterICD-10-CMDiagnosisW04.XXXS Fall while being carried or supported by other persons, subsequent encounterICD-10-CMDiagnosisW04.XXXS Fall while being carried or supported by other persons, sequelaICD-10-CMDiagnosisW04.XXXS Fall while being carried or supported by other persons, sequelaICD-10-CMDiagnosisW05.0XXA Fall from non-moving wheelchair, initial encounterICD-10-CMDiagnosis				
W03.XXXA Other fall on same level due to collision with another person, initial encounterICD-10-CMDiagnosisW03.XXXD Other fall on same level due to collision with another person, subsequent encounterICD-10-CMDiagnosisW03.XXXS Other fall on same level due to collision with another person, sequelaICD-10-CMDiagnosisW04.XXXA Fall while being carried or supported by other persons, initial encounterICD-10-CMDiagnosisW04.XXXS Fall while being carried or supported by other persons, subsequent encounterICD-10-CMDiagnosisW04.XXXS Fall while being carried or supported by other persons, sequelaICD-10-CMDiagnosisW04.XXXS Fall while being carried or supported by other persons, sequelaICD-10-CMDiagnosisW05.0XXA Fall from non-moving wheelchair, initial encounterICD-10-CMDiagnosis	W01.198S		ICD-10-CM	Diagnosis
W03.XXXD Other fall on same level due to collision with another person, subsequent encounterICD-10-CMDiagnosisW03.XXXS Other fall on same level due to collision with another person, sequelaICD-10-CMDiagnosisW04.XXXA Fall while being carried or supported by other persons, initial encounterICD-10-CMDiagnosisW04.XXXS Fall while being carried or supported by other persons, subsequent encounterICD-10-CMDiagnosisW04.XXXS Fall while being carried or supported by other persons, sequelaICD-10-CMDiagnosisW04.XXXS Fall while being carried or supported by other persons, sequelaICD-10-CMDiagnosisW05.0XXA Fall from non-moving wheelchair, initial encounterICD-10-CMDiagnosis				
W03.XXXS Other fall on same level due to collision with another person, sequelaICD-10-CMDiagnosisW04.XXXA Fall while being carried or supported by other persons, initial encounterICD-10-CMDiagnosisW04.XXXD Fall while being carried or supported by other persons, subsequent encounterICD-10-CMDiagnosisW04.XXXS Fall while being carried or supported by other persons, sequelaICD-10-CMDiagnosisW05.0XXA Fall from non-moving wheelchair, initial encounterICD-10-CMDiagnosis				•
W04.XXXA Fall while being carried or supported by other persons, initial encounterICD-10-CMDiagnosisW04.XXXD Fall while being carried or supported by other persons, subsequent encounterICD-10-CMDiagnosisW04.XXXS Fall while being carried or supported by other persons, sequelaICD-10-CMDiagnosisW05.0XXA Fall from non-moving wheelchair, initial encounterICD-10-CMDiagnosis	W03.XXXD	Other fall on same level due to collision with another person, subsequent encounter	ICD-10-CM	Diagnosis
W04.XXXA Fall while being carried or supported by other persons, initial encounterICD-10-CMDiagnosisW04.XXXD Fall while being carried or supported by other persons, subsequent encounterICD-10-CMDiagnosisW04.XXXS Fall while being carried or supported by other persons, sequelaICD-10-CMDiagnosisW05.0XXA Fall from non-moving wheelchair, initial encounterICD-10-CMDiagnosis				
W04.XXXD Fall while being carried or supported by other persons, subsequent encounterICD-10-CMDiagnosisW04.XXXS Fall while being carried or supported by other persons, sequelaICD-10-CMDiagnosisW05.0XXA Fall from non-moving wheelchair, initial encounterICD-10-CMDiagnosis				
W04.XXXSFall while being carried or supported by other persons, sequelaICD-10-CMDiagnosisW05.0XXAFall from non-moving wheelchair, initial encounterICD-10-CMDiagnosis				-
W05.0XXA Fall from non-moving wheelchair, initial encounter ICD-10-CM Diagnosis				-
				-
W05.0XXD Fall from non-moving wheelchair, subsequent encounter ICD-10-CM Diagnosis				-
	W05.0XXD	Fall from non-moving wheelchair, subsequent encounter	ICD-10-CM	Diagnosis



Code Descr	iption	Code Type	Code Category
W05.0XXS Fall fr	om non-moving wheelchair, sequela	ICD-10-CM	Diagnosis
W05.1XXA Fall fr	om non-moving nonmotorized scooter, initial encounter	ICD-10-CM	Diagnosis
W05.1XXD Fall fr	om non-moving nonmotorized scooter, subsequent encounter	ICD-10-CM	Diagnosis
W05.1XXS Fall fr	om non-moving nonmotorized scooter, sequela	ICD-10-CM	Diagnosis
W05.2XXA Fall fr	om non-moving motorized mobility scooter, initial encounter	ICD-10-CM	Diagnosis
W05.2XXD Fall fr	om non-moving motorized mobility scooter, subsequent encounter	ICD-10-CM	Diagnosis
W05.2XXS Fall fr	om non-moving motorized mobility scooter, sequela	ICD-10-CM	Diagnosis
W06.XXXA Fall fr	om bed, initial encounter	ICD-10-CM	Diagnosis
W06.XXXD Fall fr	om bed, subsequent encounter	ICD-10-CM	Diagnosis
W06.XXXS Fall fr	om bed, sequela	ICD-10-CM	Diagnosis
W07.XXXA Fall fr	om chair, initial encounter	ICD-10-CM	Diagnosis
W07.XXXD Fall fr	om chair, subsequent encounter	ICD-10-CM	Diagnosis
W07.XXXS Fall fr	om chair, sequela	ICD-10-CM	Diagnosis
W08.XXXA Fall fr	om other furniture, initial encounter	ICD-10-CM	Diagnosis
W08.XXXD Fall fr	om other furniture, subsequent encounter	ICD-10-CM	Diagnosis
W08.XXXS Fall fr	om other furniture, sequela	ICD-10-CM	Diagnosis
W09.0XXA Fall o	n or from playground slide, initial encounter	ICD-10-CM	Diagnosis
	n or from playground slide, subsequent encounter	ICD-10-CM	Diagnosis
	n or from playground slide, sequela	ICD-10-CM	Diagnosis
W09.1XXA Fall fr	om playground swing, initial encounter	ICD-10-CM	Diagnosis
	om playground swing, subsequent encounter	ICD-10-CM	Diagnosis
	om playground swing, sequela	ICD-10-CM	Diagnosis
	n or from jungle gym, initial encounter	ICD-10-CM	Diagnosis
	n or from jungle gym, subsequent encounter	ICD-10-CM	Diagnosis
	n or from jungle gym, sequela	ICD-10-CM	Diagnosis
	n or from other playground equipment, initial encounter	ICD-10-CM	Diagnosis
	n or from other playground equipment, subsequent encounter	ICD-10-CM	Diagnosis
	n or from other playground equipment, sequela	ICD-10-CM	Diagnosis
	on)(from) escalator, initial encounter	ICD-10-CM	Diagnosis
	n)(from) escalator, subsequent encounter	ICD-10-CM	Diagnosis
	n)(from) escalator, sequela	ICD-10-CM	Diagnosis
	n)(from) sidewalk curb, initial encounter	ICD-10-CM	Diagnosis
	n)(from) sidewalk curb, subsequent encounter	ICD-10-CM	
	n)(from) sidewalk curb, sequela	ICD-10-CM	-
	n)(from) incline, initial encounter	ICD-10-CM	-
	n)(from) incline, subsequent encounter	ICD-10-CM	
•	n)(from) incline, sequela	ICD-10-CM	Diagnosis
	on) (from) other stairs and steps, initial encounter	ICD-10-CM	Diagnosis
•	on) (from) other stairs and steps, subsequent encounter	ICD-10-CM	Diagnosis
	on) (from) other stairs and steps, sequela	ICD-10-CM	Diagnosis
•	n) (from) unspecified stairs and steps, initial encounter	ICD-10-CM	Diagnosis
	on) (from) unspecified stairs and steps, subsequent encounter	ICD-10-CM	Diagnosis
	on) (from) unspecified stairs and steps, sequela	ICD-10-CM	Diagnosis
	n and from ladder, initial encounter	ICD-10-CM	Diagnosis
	n and from ladder, subsequent encounter	ICD-10-CM	Diagnosis
	n and from ladder, sequela	ICD-10-CM	Diagnosis
	n and from scaffolding, initial encounter	ICD-10-CM	Diagnosis
			210210313



Code	Description	Code Type	Code Category
	Fall on and from scaffolding, subsequent encounter	ICD-10-CM	
	Fall on and from scaffolding, sequela	ICD-10-CM	
W13.0XXA	Fall from, out of or through balcony, initial encounter	ICD-10-CM	
W13.0XXD	Fall from, out of or through balcony, subsequent encounter	ICD-10-CM	Diagnosis
W13.0XXS	Fall from, out of or through balcony, sequela	ICD-10-CM	Diagnosis
W13.1XXA	Fall from, out of or through bridge, initial encounter	ICD-10-CM	Diagnosis
W13.1XXC	Fall from, out of or through bridge, subsequent encounter	ICD-10-CM	Diagnosis
W13.1XXS	Fall from, out of or through bridge, sequela	ICD-10-CM	Diagnosis
W13.2XXA	Fall from, out of or through roof, initial encounter	ICD-10-CM	Diagnosis
W13.2XXD	Fall from, out of or through roof, subsequent encounter	ICD-10-CM	Diagnosis
W13.2XXS	Fall from, out of or through roof, sequela	ICD-10-CM	Diagnosis
W13.3XXA	Fall through floor, initial encounter	ICD-10-CM	Diagnosis
W13.3XXD	Fall through floor, subsequent encounter	ICD-10-CM	Diagnosis
	Fall through floor, sequela	ICD-10-CM	Diagnosis
W13.4XXA	Fall from, out of or through window, initial encounter	ICD-10-CM	Diagnosis
W13.4XXD	Fall from, out of or through window, subsequent encounter	ICD-10-CM	Diagnosis
W13.4XXS	Fall from, out of or through window, sequela	ICD-10-CM	Diagnosis
W13.8XXA	Fall from, out of or through other building or structure, initial encounter	ICD-10-CM	Diagnosis
W13.8XXD	Fall from, out of or through other building or structure, subsequent encounter	ICD-10-CM	Diagnosis
W13.8XXS	Fall from, out of or through other building or structure, sequela	ICD-10-CM	Diagnosis
W13.9XXA	Fall from, out of or through building, not otherwise specified, initial encounter	ICD-10-CM	Diagnosis
W13.9XXD	Fall from, out of or through building, not otherwise specified, subsequent encounter	ICD-10-CM	Diagnosis
W13.9XXS	Fall from, out of or through building, not otherwise specified, sequela	ICD-10-CM	Diagnosis
W14.XXXA	Fall from tree, initial encounter	ICD-10-CM	Diagnosis
W14.XXXD	Fall from tree, subsequent encounter	ICD-10-CM	Diagnosis
W14.XXXS	Fall from tree, sequela	ICD-10-CM	Diagnosis
W15.XXXA	Fall from cliff, initial encounter	ICD-10-CM	Diagnosis
W15.XXXD	Fall from cliff, subsequent encounter	ICD-10-CM	Diagnosis
W15.XXXS	Fall from cliff, sequela	ICD-10-CM	Diagnosis
W16.011A	Fall into swimming pool striking water surface causing drowning and submersion, initial encounter	ICD-10-CM	Diagnosis
W16.011D	Fall into swimming pool striking water surface causing drowning and submersion,	ICD-10-CM	Diagnosis
	subsequent encounter		0
W16.011S	Fall into swimming pool striking water surface causing drowning and submersion, sequela	ICD-10-CM	Diagnosis
W16.012A	Fall into swimming pool striking water surface causing other injury, initial encounter	ICD-10-CM	Diagnosis
W16.012D	Fall into swimming pool striking water surface causing other injury, subsequent encounter	ICD-10-CM	Diagnosis
W16.012S	Fall into swimming pool striking water surface causing other injury, sequela	ICD-10-CM	Diagnosis
W16.021A	Fall into swimming pool striking bottom causing drowning and submersion, initial encounter	ICD-10-CM	Diagnosis
W16.021D	Fall into swimming pool striking bottom causing drowning and submersion, subsequent encounter	ICD-10-CM	Diagnosis
W16.021S	Fall into swimming pool striking bottom causing drowning and submersion, sequela	ICD-10-CM	Diagnosis
W16.022A	Fall into swimming pool striking bottom causing other injury, initial encounter	ICD-10-CM	Diagnosis



Code	Description	Code Type	Code Catagory
Code	Description Fall into swimming pool striking bottom causing other injury, subsequent encounter	Code Type ICD-10-CM	Code Category
W16.022L	Fail into swimming pool striking bottom causing other injury, subsequent encounter		Diagnosis
W16.022S	Fall into swimming pool striking bottom causing other injury, sequela	ICD-10-CM	Diagnosis
	Fall into swimming pool striking wall causing drowning and submersion, initial encounter	ICD-10-CM	Diagnosis
			0
W16.031D	Fall into swimming pool striking wall causing drowning and submersion, subsequent	ICD-10-CM	Diagnosis
	encounter		
W16.031S	Fall into swimming pool striking wall causing drowning and submersion, sequela	ICD-10-CM	Diagnosis
W16.032A	Fall into swimming pool striking wall causing other injury, initial encounter	ICD-10-CM	Diagnosis
W16.032D	Fall into swimming pool striking wall causing other injury, subsequent encounter	ICD-10-CM	Diagnosis
W16.032S	Fall into swimming pool striking wall causing other injury, sequela	ICD-10-CM	Diagnosis
W16.111A	Fall into natural body of water striking water surface causing drowning and submersion,	ICD-10-CM	Diagnosis
	initial encounter		
W16.111D	Fall into natural body of water striking water surface causing drowning and submersion,	ICD-10-CM	Diagnosis
	subsequent encounter		0
W16.1115	Fall into natural body of water striking water surface causing drowning and submersion,	ICD-10-CM	Diagnosis
	sequela		2108.0000
W16 1124	Fall into natural body of water striking water surface causing other injury, initial encounter	ICD-10-CM	Diagnosis
W10.112/	The first of the start of the starting water surface causing other injury, initial choosing		Diagnosis
W16 1120	Fall into natural body of water striking water surface causing other injury, subsequent	ICD-10-CM	Diagnosis
VV10.112L			Diagnosis
	encounter		D
W16.1125	Fall into natural body of water striking water surface causing other injury, sequela	ICD-10-CM	Diagnosis
			<u>.</u>
W16.121A	Fall into natural body of water striking bottom causing drowning and submersion, initial	ICD-10-CM	Diagnosis
	encounter		
W16.121D	Fall into natural body of water striking bottom causing drowning and submersion,	ICD-10-CM	Diagnosis
	subsequent encounter		
W16.121S	Fall into natural body of water striking bottom causing drowning and submersion, sequela	ICD-10-CM	Diagnosis
W16.122A	Fall into natural body of water striking bottom causing other injury, initial encounter	ICD-10-CM	Diagnosis
W16.122D	Fall into natural body of water striking bottom causing other injury, subsequent encounter	ICD-10-CM	Diagnosis
			5
W16.122S	Fall into natural body of water striking bottom causing other injury, sequela	ICD-10-CM	Diagnosis
	Fall into natural body of water striking side causing drowning and submersion, initial	ICD-10-CM	-
	encounter		2108.10010
W16 131	Fall into natural body of water striking side causing drowning and submersion, subsequent		Diagnosis
W10.151L	encounter		Diagnosis
W16 1210	Fall into natural body of water striking side causing drowning and submersion, sequela		Diagnosis
VV10.1315	Fail into natural body of water striking side causing drowning and submersion, sequela	ICD-10-CM	Diagnosis
			<u>.</u>
	Fall into natural body of water striking side causing other injury, initial encounter	ICD-10-CM	Diagnosis
W16.132D	Fall into natural body of water striking side causing other injury, subsequent encounter	ICD-10-CM	Diagnosis
	Fall into natural body of water striking side causing other injury, sequela	ICD-10-CM	Diagnosis
	Fall in (into) filled bathtub causing drowning and submersion, initial encounter	ICD-10-CM	Diagnosis
W16.211D	Fall in (into) filled bathtub causing drowning and submersion, subsequent encounter	ICD-10-CM	Diagnosis



Code	Description	Code Type	Code Category
	Fall in (into) filled bathtub causing drowning and submersion, sequela	ICD-10-CM	Diagnosis
	Fall in (into) filled bathtub causing other injury, initial encounter	ICD-10-CM	Diagnosis
	Fall in (into) filled bathtub causing other injury, subsequent encounter	ICD-10-CM	Diagnosis
	Fall in (into) filled bathtub causing other injury, sequela	ICD-10-CM	Diagnosis
	Fall in (into) bucket of water causing drowning and submersion, initial encounter	ICD-10-CM	Diagnosis
W16.221D	Fall in (into) bucket of water causing drowning and submersion, subsequent encounter	ICD-10-CM	Diagnosis
W16 221S	Fall in (into) bucket of water causing drowning and submersion, sequela	ICD-10-CM	Diagnosis
	Fall in (into) bucket of water causing other injury, initial encounter	ICD-10-CM	Diagnosis
	Fall in (into) bucket of water causing other injury, subsequent encounter	ICD-10-CM	Diagnosis
	Fall in (into) bucket of water causing other injury, sequela	ICD-10-CM	Diagnosis
	Fall into other water striking water surface causing drowning and submersion, initial	ICD-10-CM	Diagnosis
	encounter		2.0.8.10010
W16.311D	Fall into other water striking water surface causing drowning and submersion, subsequent	ICD-10-CM	Diagnosis
	encounter		
W16.311S	Fall into other water striking water surface causing drowning and submersion, sequela	ICD-10-CM	Diagnosis
116 2124	Fall into other water striking water surface causing other injury initial encounter		Diagnosis
	Fall into other water striking water surface causing other injury, initial encounter	ICD-10-CM	Diagnosis
VV10.312L	Fall into other water striking water surface causing other injury, subsequent encounter	ICD-10-CM	Diagnosis
W16.312S	Fall into other water striking water surface causing other injury, sequela	ICD-10-CM	Diagnosis
	Fall into other water striking bottom causing drowning and submersion, initial encounter	ICD-10-CM	Diagnosis
			0
W16.321D	Fall into other water striking bottom causing drowning and submersion, subsequent	ICD-10-CM	Diagnosis
	encounter		
W16.321S	Fall into other water striking bottom causing drowning and submersion, sequela	ICD-10-CM	Diagnosis
W16.322A	Fall into other water striking bottom causing other injury, initial encounter	ICD-10-CM	Diagnosis
W16.322D	Fall into other water striking bottom causing other injury, subsequent encounter	ICD-10-CM	Diagnosis
W16.322S	Fall into other water striking bottom causing other injury, sequela	ICD-10-CM	Diagnosis
W16.331A	Fall into other water striking wall causing drowning and submersion, initial encounter	ICD-10-CM	Diagnosis
W16.331D	Fall into other water striking wall causing drowning and submersion, subsequent	ICD-10-CM	Diagnosis
	encounter		210.8.10010
W16.331S	Fall into other water striking wall causing drowning and submersion, sequela	ICD-10-CM	Diagnosis
W16.332A	Fall into other water striking wall causing other injury, initial encounter	ICD-10-CM	Diagnosis
	Fall into other water striking wall causing other injury, subsequent encounter	ICD-10-CM	Diagnosis
	Fall into other water striking wall causing other injury, sequela	ICD-10-CM	Diagnosis
	Fall into unspecified water causing drowning and submersion, initial encounter	ICD-10-CM	Diagnosis
	Fall into unspecified water causing drowning and submersion, subsequent encounter	ICD-10-CM	Diagnosis
	Fall into unspecified water causing drowning and submersion, sequela	ICD-10-CM	Diagnosis
	Fall into unspecified water causing other injury, initial encounter	ICD-10-CM	Diagnosis
	Fall into unspecified water causing other injury, subsequent encounter		Diagnosis
		ICD-10-CM	-
	Fall into unspecified water causing other injury, sequela	ICD-10-CM	Diagnosis
VV10.511A	Jumping or diving into swimming pool striking water surface causing drowning and	ICD-10-CM	Diagnosis
W16 E11F	submersion, initial encounter		Diagnosic
VV 10.511L	Jumping or diving into swimming pool striking water surface causing drowning and submersion, subsequent encounter	ICD-10-CM	Diagnosis
	שטווכושטון, שטשבעעבווג בוונטעווגבו		



Code	Description	Code Type	Code Category
W16.511S	Jumping or diving into swimming pool striking water surface causing drowning and	ICD-10-CM	Diagnosis
W16.512A	submersion, sequela Jumping or diving into swimming pool striking water surface causing other injury, initial encounter	ICD-10-CM	Diagnosis
W16.512D	Jumping or diving into swimming pool striking water surface causing other injury, subsequent encounter	ICD-10-CM	Diagnosis
W16.512S	Jumping or diving into swimming pool striking water surface causing other injury, sequela	ICD-10-CM	Diagnosis
W16.521A	Jumping or diving into swimming pool striking bottom causing drowning and submersion, initial encounter	ICD-10-CM	Diagnosis
W16.521D	Jumping or diving into swimming pool striking bottom causing drowning and submersion, subsequent encounter	ICD-10-CM	Diagnosis
W16.521S	Jumping or diving into swimming pool striking bottom causing drowning and submersion, sequela	ICD-10-CM	Diagnosis
W16.522A	Jumping or diving into swimming pool striking bottom causing other injury, initial encounter	ICD-10-CM	Diagnosis
W16.522D	Jumping or diving into swimming pool striking bottom causing other injury, subsequent encounter	ICD-10-CM	Diagnosis
W16.522S	Jumping or diving into swimming pool striking bottom causing other injury, sequela	ICD-10-CM	Diagnosis
W16.531A	Jumping or diving into swimming pool striking wall causing drowning and submersion, initial encounter	ICD-10-CM	Diagnosis
W16.531D	Jumping or diving into swimming pool striking wall causing drowning and submersion, subsequent encounter	ICD-10-CM	Diagnosis
W16.531S	Jumping or diving into swimming pool striking wall causing drowning and submersion, sequela	ICD-10-CM	Diagnosis
W16.532A	Jumping or diving into swimming pool striking wall causing other injury, initial encounter	ICD-10-CM	Diagnosis
W16.532D	Jumping or diving into swimming pool striking wall causing other injury, subsequent encounter	ICD-10-CM	Diagnosis
W16.532S	Jumping or diving into swimming pool striking wall causing other injury, sequela	ICD-10-CM	Diagnosis
W16.611A	Jumping or diving into natural body of water striking water surface causing drowning and submersion, initial encounter	ICD-10-CM	Diagnosis
W16.611D	Jumping or diving into natural body of water striking water surface causing drowning and submersion, subsequent encounter	ICD-10-CM	Diagnosis
W16.611S	Jumping or diving into natural body of water striking water surface causing drowning and submersion, sequela	ICD-10-CM	Diagnosis
W16.612A	Jumping or diving into natural body of water striking water surface causing other injury, initial encounter	ICD-10-CM	Diagnosis
W16.612D	Jumping or diving into natural body of water striking water surface causing other injury, subsequent encounter	ICD-10-CM	Diagnosis
W16.612S	Jumping or diving into natural body of water striking water surface causing other injury, sequela	ICD-10-CM	Diagnosis
W16.621A	Jumping or diving into natural body of water striking bottom causing drowning and submersion, initial encounter	ICD-10-CM	Diagnosis
W16.621D	Jumping or diving into natural body of water striking bottom causing drowning and submersion, subsequent encounter	ICD-10-CM	Diagnosis



Code	Description	Code Type	Code Category
	5 Jumping or diving into natural body of water striking bottom causing drowning and	ICD-10-CM	Diagnosis
	submersion, sequela		-
W16.6224	A Jumping or diving into natural body of water striking bottom causing other injury, initial encounter	ICD-10-CM	Diagnosis
W16.6220	D Jumping or diving into natural body of water striking bottom causing other injury, subsequent encounter	ICD-10-CM	Diagnosis
W16.6225	5 Jumping or diving into natural body of water striking bottom causing other injury, sequela	ICD-10-CM	Diagnosis
W16.711/	A Jumping or diving from boat striking water surface causing drowning and submersion, initial encounter	ICD-10-CM	Diagnosis
W16.711	D Jumping or diving from boat striking water surface causing drowning and submersion, subsequent encounter	ICD-10-CM	Diagnosis
W16.7115	5 Jumping or diving from boat striking water surface causing drowning and submersion, sequela	ICD-10-CM	Diagnosis
W16.712	A Jumping or diving from boat striking water surface causing other injury, initial encounter	ICD-10-CM	Diagnosis
W16.712) Jumping or diving from boat striking water surface causing other injury, subsequent encounter	ICD-10-CM	Diagnosis
W16.7125	Jumping or diving from boat striking water surface causing other injury, sequela	ICD-10-CM	Diagnosis
W16.721	A Jumping or diving from boat striking bottom causing drowning and submersion, initial encounter	ICD-10-CM	Diagnosis
W16.721) Jumping or diving from boat striking bottom causing drowning and submersion, subsequent encounter	ICD-10-CM	Diagnosis
W16.7219	5 Jumping or diving from boat striking bottom causing drowning and submersion, sequela	ICD-10-CM	Diagnosis
W16.722	A Jumping or diving from boat striking bottom causing other injury, initial encounter	ICD-10-CM	Diagnosis
W16.722) Jumping or diving from boat striking bottom causing other injury, subsequent encounter	ICD-10-CM	Diagnosis
	Jumping or diving from boat striking bottom causing other injury, sequela	ICD-10-CM	Diagnosis
	A Jumping or diving into other water striking water surface causing drowning and submersion, initial encounter	ICD-10-CM	Diagnosis
W16.811[) Jumping or diving into other water striking water surface causing drowning and submersion, subsequent encounter	ICD-10-CM	Diagnosis
	5 Jumping or diving into other water striking water surface causing drowning and submersion, sequela	ICD-10-CM	Diagnosis
W16.812A	A Jumping or diving into other water striking water surface causing other injury, initial encounter	ICD-10-CM	Diagnosis
W16.812	Jumping or diving into other water striking water surface causing other injury, subsequent encounter	ICD-10-CM	Diagnosis
W16.8125	Jumping or diving into other water striking water surface causing other injury, sequela	ICD-10-CM	Diagnosis
W16.8214	A Jumping or diving into other water striking bottom causing drowning and submersion, initial encounter	ICD-10-CM	Diagnosis
W16.821	D Jumping or diving into other water striking bottom causing drowning and submersion, subsequent encounter	ICD-10-CM	Diagnosis
W16.8215	5 Jumping or diving into other water striking bottom causing drowning and submersion, sequela	ICD-10-CM	Diagnosis



Code	Description	Code Type	Code Category
	Jumping or diving into other water striking bottom causing other injury, initial encounter	ICD-10-CM	Diagnosis
W16.822D	Jumping or diving into other water striking bottom causing other injury, subsequent	ICD-10-CM	Diagnosis
	encounter		
	Jumping or diving into other water striking bottom causing other injury, sequela	ICD-10-CM	Diagnosis
W16.831A	Jumping or diving into other water striking wall causing drowning and submersion, initial	ICD-10-CM	Diagnosis
	encounter		Diamaria
W16.831D	Jumping or diving into other water striking wall causing drowning and submersion,	ICD-10-CM	Diagnosis
W16 0210	subsequent encounter Jumping or diving into other water striking wall causing drowning and submersion, sequela		Diagnosis
VV 10.0515	sumpling of diving into other water striking wai causing drowning and submersion, sequela		Diagnosis
W16.832A	Jumping or diving into other water striking wall causing other injury, initial encounter	ICD-10-CM	Diagnosis
W16.832D	Jumping or diving into other water striking wall causing other injury, subsequent	ICD-10-CM	Diagnosis
	encounter		
W16.832S	Jumping or diving into other water striking wall causing other injury, sequela	ICD-10-CM	Diagnosis
W16.91XA	Jumping or diving into unspecified water causing drowning and submersion, initial	ICD-10-CM	Diagnosis
	encounter		
W16.91XD	Jumping or diving into unspecified water causing drowning and submersion, subsequent	ICD-10-CM	Diagnosis
	encounter		
W16.91XS	Jumping or diving into unspecified water causing drowning and submersion, sequela	ICD-10-CM	Diagnosis
W16 02VA	lumping or diving into unspecified water coucing other injury initial encounter		Diagnosis
	Jumping or diving into unspecified water causing other injury, initial encounter Jumping or diving into unspecified water causing other injury, subsequent encounter	ICD-10-CM ICD-10-CM	Diagnosis Diagnosis
VV 10.92ND	sumpling of diving into dispectified water causing other injury, subsequent encounter		Diagnosis
W16.92XS	Jumping or diving into unspecified water causing other injury, sequela	ICD-10-CM	Diagnosis
	Fall into well, initial encounter	ICD-10-CM	Diagnosis
	Fall into well, subsequent encounter	ICD-10-CM	Diagnosis
W17.0XXS	Fall into well, sequela	ICD-10-CM	Diagnosis
W17.1XXA	Fall into storm drain or manhole, initial encounter	ICD-10-CM	Diagnosis
W17.1XXD	Fall into storm drain or manhole, subsequent encounter	ICD-10-CM	Diagnosis
W17.1XXS	Fall into storm drain or manhole, sequela	ICD-10-CM	Diagnosis
W17.2XXA	Fall into hole, initial encounter	ICD-10-CM	Diagnosis
W17.2XXD	Fall into hole, subsequent encounter	ICD-10-CM	Diagnosis
W17.2XXS	Fall into hole, sequela	ICD-10-CM	Diagnosis
W17.3XXA	Fall into empty swimming pool, initial encounter	ICD-10-CM	Diagnosis
W17.3XXD	Fall into empty swimming pool, subsequent encounter	ICD-10-CM	Diagnosis
W17.3XXS	Fall into empty swimming pool, sequela	ICD-10-CM	Diagnosis
W17.4XXA	Fall from dock, initial encounter	ICD-10-CM	Diagnosis
W17.4XXD	Fall from dock, subsequent encounter	ICD-10-CM	Diagnosis
	Fall from dock, sequela	ICD-10-CM	Diagnosis
	Fall down embankment (hill), initial encounter	ICD-10-CM	Diagnosis
	Fall down embankment (hill), subsequent encounter	ICD-10-CM	Diagnosis
	Fall down embankment (hill), sequela	ICD-10-CM	Diagnosis
	Fall from (out of) grocery cart, initial encounter	ICD-10-CM	Diagnosis
	Fall from (out of) grocery cart, subsequent encounter	ICD-10-CM	Diagnosis
W17.82XS	Fall from (out of) grocery cart, sequela	ICD-10-CM	Diagnosis



Code	Description	Code Type	Code Category
	Other fall from one level to another, initial encounter	ICD-10-CM	Diagnosis
	Other fall from one level to another, subsequent encounter	ICD-10-CM	Diagnosis
W17.89XS	Other fall from one level to another, sequela	ICD-10-CM	Diagnosis
W18.00XA	Striking against unspecified object with subsequent fall, initial encounter	ICD-10-CM	Diagnosis
	Striking against unspecified object with subsequent fall, subsequent encounter	ICD-10-CM	Diagnosis
W18.00XS	Striking against unspecified object with subsequent fall, sequela	ICD-10-CM	Diagnosis
W18.01XA	Striking against sports equipment with subsequent fall, initial encounter	ICD-10-CM	Diagnosis
W18.01XD	Striking against sports equipment with subsequent fall, subsequent encounter	ICD-10-CM	Diagnosis
W18.01XS	Striking against sports equipment with subsequent fall, sequela	ICD-10-CM	Diagnosis
W18.02XA	Striking against glass with subsequent fall, initial encounter	ICD-10-CM	Diagnosis
W18.02XD	Striking against glass with subsequent fall, subsequent encounter	ICD-10-CM	Diagnosis
W18.02XS	Striking against glass with subsequent fall, sequela	ICD-10-CM	Diagnosis
W18.09XA	Striking against other object with subsequent fall, initial encounter	ICD-10-CM	Diagnosis
W18.09XD	Striking against other object with subsequent fall, subsequent encounter	ICD-10-CM	Diagnosis
W18.09XS	Striking against other object with subsequent fall, sequela	ICD-10-CM	Diagnosis
W18.11XA	Fall from or off toilet without subsequent striking against object, initial encounter	ICD-10-CM	Diagnosis
W18.11XD	Fall from or off toilet without subsequent striking against object, subsequent encounter	ICD-10-CM	Diagnosis
	Fall from or off toilet without subsequent striking against object, sequela	ICD-10-CM	Diagnosis
	Fall from or off toilet with subsequent striking against object, initial encounter	ICD-10-CM	Diagnosis
W18.12XD	Fall from or off toilet with subsequent striking against object, subsequent encounter	ICD-10-CM	Diagnosis
W18.12XS	Fall from or off toilet with subsequent striking against object, sequela	ICD-10-CM	Diagnosis
W18.2XXA	Fall in (into) shower or empty bathtub, initial encounter	ICD-10-CM	Diagnosis
W18.2XXD	Fall in (into) shower or empty bathtub, subsequent encounter	ICD-10-CM	Diagnosis
W18.2XXS	Fall in (into) shower or empty bathtub, sequela	ICD-10-CM	Diagnosis
W18.30XA	Fall on same level, unspecified, initial encounter	ICD-10-CM	Diagnosis
W18.30XD	Fall on same level, unspecified, subsequent encounter	ICD-10-CM	Diagnosis
W18.30XS	Fall on same level, unspecified, sequela	ICD-10-CM	Diagnosis
W18.31XA	Fall on same level due to stepping on an object, initial encounter	ICD-10-CM	Diagnosis
W18.31XD	Fall on same level due to stepping on an object, subsequent encounter	ICD-10-CM	Diagnosis
W18.31XS	Fall on same level due to stepping on an object, sequela	ICD-10-CM	Diagnosis
W18.39XA	Other fall on same level, initial encounter	ICD-10-CM	Diagnosis
W18.39XD	Other fall on same level, subsequent encounter	ICD-10-CM	Diagnosis
W18.39XS	Other fall on same level, sequela	ICD-10-CM	Diagnosis
W18.40XA	Slipping, tripping and stumbling without falling, unspecified, initial encounter	ICD-10-CM	Diagnosis
W18.40XD	Slipping, tripping and stumbling without falling, unspecified, subsequent encounter	ICD-10-CM	Diagnosis
W/18 40XS	Slipping, tripping and stumbling without falling, unspecified, sequela	ICD-10-CM	Diagnosis
	Slipping, tripping and stumbling without falling due to stepping on object, initial encounter		Diagnosis
			-
W18.41XD	Slipping, tripping and stumbling without falling due to stepping on object, subsequent	ICD-10-CM	Diagnosis
W18 41XS	encounter Slipping, tripping and stumbling without falling due to stepping on object, sequela	ICD-10-CM	Diagnosis
	Slipping, tripping and stumbing without failing due to stepping on object, sequela Slipping, tripping and stumbling without falling due to stepping into hole or opening, initial		Diagnosis
** 10.72NA	encounter		Pidgi10313



Code	Description	Code Type	Code Category
W18.42X	O Slipping, tripping and stumbling without falling due to stepping into hole or opening,	ICD-10-CM	Diagnosis
	subsequent encounter		
W18.42XS	S Slipping, tripping and stumbling without falling due to stepping into hole or opening,	ICD-10-CM	Diagnosis
	sequela		
W18.43XA	A Slipping, tripping and stumbling without falling due to stepping from one level to another,	ICD-10-CM	Diagnosis
	initial encounter		
W18.43X	O Slipping, tripping and stumbling without falling due to stepping from one level to another,	ICD-10-CM	Diagnosis
	subsequent encounter		
W18.43XS	S Slipping, tripping and stumbling without falling due to stepping from one level to another,	ICD-10-CM	Diagnosis
	sequela		
	A Other slipping, tripping and stumbling without falling, initial encounter	ICD-10-CM	Diagnosis
	O Other slipping, tripping and stumbling without falling, subsequent encounter	ICD-10-CM	Diagnosis
	S Other slipping, tripping and stumbling without falling, sequela	ICD-10-CM	Diagnosis
	A Unspecified fall, initial encounter	ICD-10-CM	Diagnosis
	D Unspecified fall, subsequent encounter	ICD-10-CM	Diagnosis
	S Unspecified fall, sequela	ICD-10-CM	Diagnosis
	A Accidental hit or strike by another person, initial encounter	ICD-10-CM	Diagnosis
	D Accidental hit or strike by another person, subsequent encounter	ICD-10-CM	Diagnosis
	A Accidental kick by another person, initial encounter	ICD-10-CM	•
	D Accidental kick by another person, subsequent encounter	ICD-10-CM	•
	A Accidental twist by another person, initial encounter	ICD-10-CM	•
	D Accidental twist by another person, subsequent encounter	ICD-10-CM	•
	A Accidental scratch by another person, initial encounter	ICD-10-CM	•
	D Accidental scratch by another person, subsequent encounter	ICD-10-CM	•
	A Accidental striking against or bumped into by another person, initial encounter	ICD-10-CM	•
	D Accidental striking against or bumped into by another person, subsequent encounter	ICD-10-CM	Diagnosis
W52.XXXA	A Crushed, pushed or stepped on by crowd or human stampede, initial encounter	ICD-10-CM	Diagnosis
	Fractures		
807.0	Closed fracture of rib(s)	ICD-9-CM	Diagnosis
807.00	Closed fracture of rib(s), unspecified	ICD-9-CM	Diagnosis
807.01	Closed fracture of one rib	ICD-9-CM	Diagnosis
807.02	Closed fracture of two ribs	ICD-9-CM	Diagnosis
807.03	Closed fracture of three ribs	ICD-9-CM	Diagnosis
807.04	Closed fracture of four ribs	ICD-9-CM	Diagnosis
807.05	Closed fracture of five ribs	ICD-9-CM	Diagnosis
807.06	Closed fracture of six ribs	ICD-9-CM	Diagnosis
807.07	Closed fracture of seven ribs	ICD-9-CM	Diagnosis
807.08	Closed fracture of eight or more ribs	ICD-9-CM	Diagnosis
807.09	Closed fracture of multiple ribs, unspecified	ICD-9-CM	Diagnosis
807.1	Open fracture of rib(s)	ICD-9-CM	Diagnosis
807.10	Open fracture of rib(s), unspecified	ICD-9-CM	Diagnosis
807.11	Open fracture of one rib	ICD-9-CM	Diagnosis
807.12	Open fracture of two ribs	ICD-9-CM	Diagnosis
807.13	Open fracture of three ribs	ICD-9-CM	Diagnosis
807.14	Open fracture of four ribs	ICD-9-CM	Diagnosis
807.15	Open fracture of five ribs	ICD-9-CM	Diagnosis
807.16	Open fracture of six ribs	ICD-9-CM	Diagnosis



Code	Description	Code Type	Code Category
807.17	Open fracture of seven ribs	ICD-9-CM	Diagnosis
807.18	Open fracture of eight or more ribs	ICD-9-CM	Diagnosis
807.19	Open fracture of multiple ribs, unspecified	ICD-9-CM	Diagnosis
810	Fracture of clavicle	ICD-9-CM	Diagnosis
810.0	Closed fracture of clavicle	ICD-9-CM	Diagnosis
810.00	Unspecified part of closed fracture of clavicle	ICD-9-CM	Diagnosis
810.01	Closed fracture of sternal end of clavicle	ICD-9-CM	Diagnosis
810.02	Closed fracture of shaft of clavicle	ICD-9-CM	Diagnosis
810.03	Closed fracture of acromial end of clavicle	ICD-9-CM	Diagnosis
810.1	Open fracture of clavicle	ICD-9-CM	Diagnosis
810.10	Unspecified part of open fracture of clavicle	ICD-9-CM	Diagnosis
810.11	Open fracture of sternal end of clavicle	ICD-9-CM	Diagnosis
810.12	Open fracture of shaft of clavicle	ICD-9-CM	Diagnosis
810.13	Open fracture of acromial end of clavicle	ICD-9-CM	Diagnosis
813	Fracture of radius and ulna	ICD-9-CM	Diagnosis
813.0	Closed fracture of upper end of radius and ulna	ICD-9-CM	Diagnosis
813.00	Unspecified fracture of radius and ulna, upper end of forearm, closed	ICD-9-CM	Diagnosis
813.01	Closed fracture of olecranon process of ulna	ICD-9-CM	Diagnosis
813.02	Closed fracture of coronoid process of ulna	ICD-9-CM	Diagnosis
813.03	Closed Monteggia's fracture	ICD-9-CM	Diagnosis
813.04	Other and unspecified closed fractures of proximal end of ulna (alone)	ICD-9-CM	Diagnosis
813.05	Closed fracture of head of radius	ICD-9-CM	Diagnosis
813.06	Closed fracture of neck of radius	ICD-9-CM	Diagnosis
813.07	Other and unspecified closed fractures of proximal end of radius (alone)	ICD-9-CM	Diagnosis
813.08	Closed fracture of radius with ulna, upper end (any part)	ICD-9-CM	Diagnosis
813.1	Open fracture of upper end of radius and ulna	ICD-9-CM	Diagnosis
813.10	Unspecified open fracture of upper end of forearm	ICD-9-CM	Diagnosis
813.11	Open fracture of olecranon process of ulna	ICD-9-CM	Diagnosis
813.12	Open fracture of coronoid process of ulna	ICD-9-CM	Diagnosis
813.13	Open Monteggia's fracture	ICD-9-CM	Diagnosis
813.14	Other and unspecified open fractures of proximal end of ulna (alone)	ICD-9-CM	Diagnosis
813.15	Open fracture of head of radius	ICD-9-CM	Diagnosis
813.16	Open fracture of neck of radius	ICD-9-CM	Diagnosis
813.17	Other and unspecified open fractures of proximal end of radius (alone)	ICD-9-CM	Diagnosis
813.18	Open fracture of radius with ulna, upper end (any part)	ICD-9-CM	Diagnosis
813.2	Closed fracture of shaft of radius and ulna	ICD-9-CM	Diagnosis
813.20	Unspecified closed fracture of shaft of radius or ulna	ICD-9-CM	Diagnosis
813.21	Closed fracture of shaft of radius (alone)	ICD-9-CM	Diagnosis
813.22	Closed fracture of shaft of ulna (alone)	ICD-9-CM	Diagnosis
813.23	Closed fracture of shaft of radius with ulna	ICD-9-CM	Diagnosis
813.3	Open fracture of shaft of radius and ulna	ICD-9-CM	Diagnosis
813.30	Unspecified open fracture of shaft of radius or ulna	ICD-9-CM	Diagnosis
813.31	Open fracture of shaft of radius (alone)	ICD-9-CM	Diagnosis
813.32	Open fracture of shaft of ulna (alone)	ICD-9-CM	Diagnosis
813.33	Open fracture of shaft of radius with ulna	ICD-9-CM	Diagnosis
813.4	Closed fracture of lower end of radius and ulna	ICD-9-CM	Diagnosis



Code	Description	Code Type	Code Category
813.41	Closed Colles' fracture	ICD-9-CM	Diagnosis
813.42	Other closed fractures of distal end of radius (alone)	ICD-9-CM	Diagnosis
813.43	Closed fracture of distal end of ulna (alone)	ICD-9-CM	Diagnosis
813.44	Closed fracture of lower end of radius with ulna	ICD-9-CM	Diagnosis
813.45	Torus fracture of radius (alone)	ICD-9-CM	Diagnosis
813.46	Torus fracture of ulna (alone)	ICD-9-CM	Diagnosis
813.47	Torus fracture of radius and ulna	ICD-9-CM	Diagnosis
813.5	Open fracture of lower end of radius and ulna	ICD-9-CM	Diagnosis
813.50	Unspecified open fracture of lower end of forearm	ICD-9-CM	Diagnosis
813.51	Open Colles' fracture	ICD-9-CM	Diagnosis
813.52	Other open fractures of distal end of radius (alone)	ICD-9-CM	Diagnosis
813.53	Open fracture of distal end of ulna (alone)	ICD-9-CM	Diagnosis
813.54	Open fracture of lower end of radius with ulna	ICD-9-CM	Diagnosis
813.8	Closed fracture of unspecified part of radius with ulna	ICD-9-CM	Diagnosis
813.80	Closed fracture of unspecified part of forearm	ICD-9-CM	Diagnosis
813.81	Closed fracture of unspecified part of radius (alone)	ICD-9-CM	Diagnosis
813.82	Closed fracture of unspecified part of ulna (alone)	ICD-9-CM	Diagnosis
813.83	Closed fracture of unspecified part of radius with ulna	ICD-9-CM	Diagnosis
813.9	Open fracture of unspecified part of radius with ulna	ICD-9-CM	Diagnosis
813.90	Open fracture of unspecified part of forearm	ICD-9-CM	Diagnosis
813.91	Open fracture of unspecified part of radius (alone)	ICD-9-CM	Diagnosis
813.92	Open fracture of unspecified part of ulna (alone)	ICD-9-CM	Diagnosis
813.93	Open fracture of unspecified part of radius with ulna	ICD-9-CM	Diagnosis
820	Fracture of neck of femur	ICD-9-CM	Diagnosis
820.0	Closed transcervical fracture	ICD-9-CM	Diagnosis
820.00	Closed fracture of unspecified intracapsular section of neck of femur	ICD-9-CM	Diagnosis
820.01	Closed fracture of epiphysis (separation) (upper) of neck of femur	ICD-9-CM	Diagnosis
820.02	Closed fracture of midcervical section of femur	ICD-9-CM	Diagnosis
820.03	Closed fracture of base of neck of femur	ICD-9-CM	Diagnosis
820.09	Other closed transcervical fracture of femur	ICD-9-CM	Diagnosis
820.1	Open transcervical fracture	ICD-9-CM	Diagnosis
820.10	Open fracture of unspecified intracapsular section of neck of femur	ICD-9-CM	Diagnosis
820.11	Open fracture of epiphysis (separation) (upper) of neck of femur	ICD-9-CM	Diagnosis
820.12	Open fracture of midcervical section of femur	ICD-9-CM	Diagnosis
820.13	Open fracture of base of neck of femur	ICD-9-CM	Diagnosis
820.19	Other open transcervical fracture of femur	ICD-9-CM	Diagnosis
820.2	Closed pertrochanteric fracture of femur	ICD-9-CM	Diagnosis
820.20	Closed fracture of unspecified trochanteric section of femur	ICD-9-CM	Diagnosis
820.21	Closed fracture of intertrochanteric section of femur	ICD-9-CM	Diagnosis
820.22	Closed fracture of subtrochanteric section of femur	ICD-9-CM	Diagnosis
820.3	Open pertrochanteric fracture of femur	ICD-9-CM	Diagnosis
820.30	Open fracture of unspecified trochanteric section of femur	ICD-9-CM	Diagnosis
820.31	Open fracture of intertrochanteric section of femur	ICD-9-CM	Diagnosis
820.32	Open fracture of subtrochanteric section of femur	ICD-9-CM	Diagnosis
820.8	Closed fracture of unspecified part of neck of femur	ICD-9-CM	Diagnosis
820.9	Open fracture of unspecified part of neck of femur	ICD-9-CM	Diagnosis
S22.31XA	Fracture of one rib, right side, initial encounter for closed fracture	ICD-10-CM	Diagnosis



Code	Description	Code Type	Code Category
S22.31XB	Fracture of one rib, right side, initial encounter for open fracture	ICD-10-CM	Diagnosis
S22.32XA	Fracture of one rib, left side, initial encounter for closed fracture	ICD-10-CM	Diagnosis
S22.32XB	Fracture of one rib, left side, initial encounter for open fracture	ICD-10-CM	Diagnosis
S22.39XA	Fracture of one rib, unspecified side, initial encounter for closed fracture	ICD-10-CM	Diagnosis
S22.39XB	Fracture of one rib, unspecified side, initial encounter for open fracture	ICD-10-CM	Diagnosis
S22.41XA	Multiple fractures of ribs, right side, initial encounter for closed fracture	ICD-10-CM	Diagnosis
S22.41XB	Multiple fractures of ribs, right side, initial encounter for open fracture	ICD-10-CM	Diagnosis
S22.42XA	Multiple fractures of ribs, left side, initial encounter for closed fracture	ICD-10-CM	Diagnosis
S22.42XB	Multiple fractures of ribs, left side, initial encounter for open fracture	ICD-10-CM	Diagnosis
S22.43XA	Multiple fractures of ribs, bilateral, initial encounter for closed fracture	ICD-10-CM	Diagnosis
S22.43XB		ICD-10-CM	Diagnosis
S22.49XA	Multiple fractures of ribs, unspecified side, initial encounter for closed fracture	ICD-10-CM	Diagnosis
S22.49XB	Multiple fractures of ribs, unspecified side, initial encounter for open fracture	ICD-10-CM	Diagnosis
S42.001A	Fracture of unspecified part of right clavicle, initial encounter for closed fracture	ICD-10-CM	Diagnosis
S42.001B	Fracture of unspecified part of right clavicle, initial encounter for open fracture	ICD-10-CM	Diagnosis
S42.002A	Fracture of unspecified part of left clavicle, initial encounter for closed fracture	ICD-10-CM	Diagnosis
	Fracture of unspecified part of left clavicle, initial encounter for open fracture	ICD-10-CM	Diagnosis
S42.009A	Fracture of unspecified part of unspecified clavicle, initial encounter for closed fracture	ICD-10-CM	Diagnosis
S42.009B	Fracture of unspecified part of unspecified clavicle, initial encounter for open fracture	ICD-10-CM	Diagnosis
S42.011A	Anterior displaced fracture of sternal end of right clavicle, initial encounter for closed fracture	ICD-10-CM	Diagnosis
S42.011B	Anterior displaced fracture of sternal end of right clavicle, initial encounter for open fracture	ICD-10-CM	Diagnosis
S42.012A	Anterior displaced fracture of sternal end of left clavicle, initial encounter for closed fracture	ICD-10-CM	Diagnosis
S42.012B	Anterior displaced fracture of sternal end of left clavicle, initial encounter for open fracture	ICD-10-CM	Diagnosis
S42.013A	Anterior displaced fracture of sternal end of unspecified clavicle, initial encounter for closed fracture	ICD-10-CM	Diagnosis
S42.013B	Anterior displaced fracture of sternal end of unspecified clavicle, initial encounter for open fracture	ICD-10-CM	Diagnosis
S42.014A	Posterior displaced fracture of sternal end of right clavicle, initial encounter for closed fracture	ICD-10-CM	Diagnosis
S42.014B	Posterior displaced fracture of sternal end of right clavicle, initial encounter for open fracture	ICD-10-CM	Diagnosis
S42.015A	Posterior displaced fracture of sternal end of left clavicle, initial encounter for closed fracture	ICD-10-CM	Diagnosis
S42.015B	Posterior displaced fracture of sternal end of left clavicle, initial encounter for open fracture	ICD-10-CM	Diagnosis
S42.016A	Posterior displaced fracture of sternal end of unspecified clavicle, initial encounter for closed fracture	ICD-10-CM	Diagnosis
S42.016B	Posterior displaced fracture of sternal end of unspecified clavicle, initial encounter for open fracture	ICD-10-CM	Diagnosis
S42.017A	Nondisplaced fracture of sternal end of right clavicle, initial encounter for closed fracture	ICD-10-CM	Diagnosis



Code	Description	Code Type	Code Category
S42.017B	Nondisplaced fracture of sternal end of right clavicle, initial encounter for open fracture	ICD-10-CM	Diagnosis
S42.018A	Nondisplaced fracture of sternal end of left clavicle, initial encounter for closed fracture	ICD-10-CM	Diagnosis
			U
S42.018B	Nondisplaced fracture of sternal end of left clavicle, initial encounter for open fracture	ICD-10-CM	Diagnosis
			-
S42.019A	Nondisplaced fracture of sternal end of unspecified clavicle, initial encounter for closed	ICD-10-CM	Diagnosis
	fracture		
S42.019B	Nondisplaced fracture of sternal end of unspecified clavicle, initial encounter for open	ICD-10-CM	Diagnosis
	fracture		
S42.021A	Displaced fracture of shaft of right clavicle, initial encounter for closed fracture	ICD-10-CM	Diagnosis
S42.021B	Displaced fracture of shaft of right clavicle, initial encounter for open fracture	ICD-10-CM	Diagnosis
S42.022A	Displaced fracture of shaft of left clavicle, initial encounter for closed fracture	ICD-10-CM	Diagnosis
S42.022B	Displaced fracture of shaft of left clavicle, initial encounter for open fracture	ICD-10-CM	Diagnosis
S42.023A	Displaced fracture of shaft of unspecified clavicle, initial encounter for closed fracture	ICD-10-CM	Diagnosis
S42.023B	Displaced fracture of shaft of unspecified clavicle, initial encounter for open fracture	ICD-10-CM	Diagnosis
			-
S42.024A	Nondisplaced fracture of shaft of right clavicle, initial encounter for closed fracture	ICD-10-CM	Diagnosis
			U
S42.024B	Nondisplaced fracture of shaft of right clavicle, initial encounter for open fracture	ICD-10-CM	Diagnosis
S42.025A	Nondisplaced fracture of shaft of left clavicle, initial encounter for closed fracture	ICD-10-CM	Diagnosis
	· · · · · · · · · · · · · · · · · · ·		
S42.025B	Nondisplaced fracture of shaft of left clavicle, initial encounter for open fracture	ICD-10-CM	Diagnosis
S42.026A	Nondisplaced fracture of shaft of unspecified clavicle, initial encounter for closed fracture	ICD-10-CM	Diagnosis
			0
S42.026B	Nondisplaced fracture of shaft of unspecified clavicle, initial encounter for open fracture	ICD-10-CM	Diagnosis
			0
S42.031A	Displaced fracture of lateral end of right clavicle, initial encounter for closed fracture	ICD-10-CM	Diagnosis
			0
S42.031B	Displaced fracture of lateral end of right clavicle, initial encounter for open fracture	ICD-10-CM	Diagnosis
	······································		
S42.032A	Displaced fracture of lateral end of left clavicle, initial encounter for closed fracture	ICD-10-CM	Diagnosis
S42.032B	Displaced fracture of lateral end of left clavicle, initial encounter for open fracture	ICD-10-CM	Diagnosis
0.10015			2108.10010
S42.033A	Displaced fracture of lateral end of unspecified clavicle, initial encounter for closed	ICD-10-CM	Diagnosis
0.12.0000/1	fracture		Diagnosis
S42.033B	Displaced fracture of lateral end of unspecified clavicle, initial encounter for open fracture	ICD-10-CM	Diagnosis
342.0330			Diagnosis
S42.034A	Nondisplaced fracture of lateral end of right clavicle, initial encounter for closed fracture	ICD-10-CM	Diagnosis
J+2.0J4A			Diagnosis
S42.034B	Nondisplaced fracture of lateral end of right clavicle, initial encounter for open fracture	ICD-10-CM	Diagnosis
J42.0J4D	nonaisplaced fracture of lateral end of fight clavicie, initial encounter for open fracture		Diagnosis
542 0251	Nondisplaced fracture of lateral end of left clavicle, initial encounter for closed fracture	ICD-10-CM	Diagnosis
342.03JA	היה המשקמכני המכנמים סי המנכימי בחת סי וביד טמיוטיב, ווונומו בחנטמוזנבי זטו נוסגבע וומננמום		Diagnosis



Code	Description	Code Type	Code Category
S42.035B	Nondisplaced fracture of lateral end of left clavicle, initial encounter for open fracture	ICD-10-CM	Diagnosis
S42.036A	Nondisplaced fracture of lateral end of unspecified clavicle, initial encounter for closed fracture	ICD-10-CM	Diagnosis
S42.036B	Nondisplaced fracture of lateral end of unspecified clavicle, initial encounter for open fracture	ICD-10-CM	Diagnosis
S52.001A		ICD-10-CM	Diagnosis
S52.001B	Unspecified fracture of upper end of right ulna, initial encounter for open fracture type I or II	ICD-10-CM	Diagnosis
\$52.001C	Unspecified fracture of upper end of right ulna, initial encounter for open fracture type IIIA, IIIB, or IIIC	ICD-10-CM	Diagnosis
S52.002A	Unspecified fracture of upper end of left ulna, initial encounter for closed fracture	ICD-10-CM	Diagnosis
S52.002B	Unspecified fracture of upper end of left ulna, initial encounter for open fracture type I or II	ICD-10-CM	Diagnosis
S52.002C	Unspecified fracture of upper end of left ulna, initial encounter for open fracture type IIIA, IIIB, or IIIC	ICD-10-CM	Diagnosis
S52.009A	Unspecified fracture of upper end of unspecified ulna, initial encounter for closed fracture	ICD-10-CM	Diagnosis
S52.009B	Unspecified fracture of upper end of unspecified ulna, initial encounter for open fracture type I or II	ICD-10-CM	Diagnosis
S52.009C	Unspecified fracture of upper end of unspecified ulna, initial encounter for open fracture type IIIA, IIIB, or IIIC	ICD-10-CM	Diagnosis
S52.011A	Torus fracture of upper end of right ulna, initial encounter for closed fracture	ICD-10-CM	Diagnosis
	Torus fracture of upper end of left ulna, initial encounter for closed fracture	ICD-10-CM	Diagnosis
S52.019A	Torus fracture of upper end of unspecified ulna, initial encounter for closed fracture	ICD-10-CM	Diagnosis
S52.021A	Displaced fracture of olecranon process without intraarticular extension of right ulna, initial encounter for closed fracture	ICD-10-CM	Diagnosis
S52.021B	Displaced fracture of olecranon process without intraarticular extension of right ulna, initial encounter for open fracture type I or II	ICD-10-CM	Diagnosis
S52.021C	Displaced fracture of olecranon process without intraarticular extension of right ulna, initial encounter for open fracture type IIIA, IIIB, or IIIC	ICD-10-CM	Diagnosis
S52.022A	Displaced fracture of olecranon process without intraarticular extension of left ulna, initial encounter for closed fracture	ICD-10-CM	Diagnosis
S52.022B	Displaced fracture of olecranon process without intraarticular extension of left ulna, initial encounter for open fracture type I or II	ICD-10-CM	Diagnosis
S52.022C	Displaced fracture of olecranon process without intraarticular extension of left ulna, initial encounter for open fracture type IIIA, IIIB, or IIIC	ICD-10-CM	Diagnosis
S52.023A	Displaced fracture of olecranon process without intraarticular extension of unspecified ulna, initial encounter for closed fracture	ICD-10-CM	Diagnosis
S52.023B	Displaced fracture of olecranon process without intraarticular extension of unspecified ulna, initial encounter for open fracture type I or II	ICD-10-CM	Diagnosis
S52.023C	Displaced fracture of olecranon process without intraarticular extension of unspecified ulna, initial encounter for open fracture type IIIA, IIIB, or IIIC	ICD-10-CM	Diagnosis
S52.024A		ICD-10-CM	Diagnosis



Code	Description	Code Type	Code Category
S52.024B	Nondisplaced fracture of olecranon process without intraarticular extension of right ulna,	ICD-10-CM	Diagnosis
	initial encounter for open fracture type I or II		0
S52.024C		ICD-10-CM	Diagnosis
	initial encounter for open fracture type IIIA, IIIB, or IIIC		
S52.025A		ICD-10-CM	Diagnosis
	initial encounter for closed fracture		
S52.025B	Nondisplaced fracture of olecranon process without intraarticular extension of left ulna,	ICD-10-CM	Diagnosis
	initial encounter for open fracture type I or II		
S52.025C	Nondisplaced fracture of olecranon process without intraarticular extension of left ulna,	ICD-10-CM	Diagnosis
	initial encounter for open fracture type IIIA, IIIB, or IIIC		
S52.026A	Nondisplaced fracture of olecranon process without intraarticular extension of unspecified	ICD-10-CM	Diagnosis
	ulna, initial encounter for closed fracture		
S52.026B	Nondisplaced fracture of olecranon process without intraarticular extension of unspecified	ICD-10-CM	Diagnosis
	ulna, initial encounter for open fracture type I or II		
S52.026C	Nondisplaced fracture of olecranon process without intraarticular extension of unspecified	ICD-10-CM	Diagnosis
	ulna, initial encounter for open fracture type IIIA, IIIB, or IIIC		
\$52.031A	Displaced fracture of olecranon process with intraarticular extension of right ulna, initial	ICD-10-CM	Diagnosis
CE2 024D	encounter for closed fracture		Diamaria
S52.031B	Displaced fracture of olecranon process with intraarticular extension of right ulna, initial	ICD-10-CM	Diagnosis
552 0210	encounter for open fracture type I or II Displaced fracture of olecranon process with intraarticular extension of right ulna, initial	ICD-10-CM	Diagnosis
352.051C	encounter for open fracture type IIIA, IIIB, or IIIC		Diagnosis
522 0224	Displaced fracture of olecranon process with intraarticular extension of left ulna, initial	ICD-10-CM	Diagnosis
JJZ.0JZA	encounter for closed fracture		Diagnosis
S52.032B	Displaced fracture of olecranon process with intraarticular extension of left ulna, initial	ICD-10-CM	Diagnosis
332.0320	encounter for open fracture type I or II		Diagnosis
S52.032C	Displaced fracture of olecranon process with intraarticular extension of left ulna, initial	ICD-10-CM	Diagnosis
	encounter for open fracture type IIIA, IIIB, or IIIC		
S52.033A	Displaced fracture of olecranon process with intraarticular extension of unspecified ulna,	ICD-10-CM	Diagnosis
	initial encounter for closed fracture		-
S52.033B	Displaced fracture of olecranon process with intraarticular extension of unspecified ulna,	ICD-10-CM	Diagnosis
	initial encounter for open fracture type I or II		
S52.033C	Displaced fracture of olecranon process with intraarticular extension of unspecified ulna,	ICD-10-CM	Diagnosis
	initial encounter for open fracture type IIIA, IIIB, or IIIC		
S52.034A	Nondisplaced fracture of olecranon process with intraarticular extension of right ulna,	ICD-10-CM	Diagnosis
	initial encounter for closed fracture		
S52.034B	Nondisplaced fracture of olecranon process with intraarticular extension of right ulna,	ICD-10-CM	Diagnosis
	initial encounter for open fracture type I or II		
S52.034C	Nondisplaced fracture of olecranon process with intraarticular extension of right ulna,	ICD-10-CM	Diagnosis
	initial encounter for open fracture type IIIA, IIIB, or IIIC		
S52.035A		ICD-10-CM	Diagnosis
	encounter for closed fracture		<u>.</u>
S52.035B	Nondisplaced fracture of olecranon process with intraarticular extension of left ulna, initial	ICD-10-CM	Diagnosis
	encounter for open fracture type I or II		Diagnasia
552.035C	Nondisplaced fracture of olecranon process with intraarticular extension of left ulna, initial	ICD-10-CM	Diagnosis
	encounter for open fracture type IIIA, IIIB, or IIIC		



Code	Description	Code Type	Code Category
S52.036A		ICD-10-CM	Diagnosis
	ulna, initial encounter for closed fracture		
S52.036B	Nondisplaced fracture of olecranon process with intraarticular extension of unspecified	ICD-10-CM	Diagnosis
S52.036C	ulna, initial encounter for open fracture type I or II Nondisplaced fracture of olecranon process with intraarticular extension of unspecified	ICD-10-CM	Diagnosis
332.030C	ulna, initial encounter for open fracture type IIIA, IIIB, or IIIC		Diagnosis
S52.041A		ICD-10-CM	Diagnosis
0021012/1			2.0.8.10010
S52.041B	Displaced fracture of coronoid process of right ulna, initial encounter for open fracture	ICD-10-CM	Diagnosis
	type I or II		
S52.041C	Displaced fracture of coronoid process of right ulna, initial encounter for open fracture	ICD-10-CM	Diagnosis
	type IIIA, IIIB, or IIIC		
S52.042A	Displaced fracture of coronoid process of left ulna, initial encounter for closed fracture	ICD-10-CM	Diagnosis
652 0420			Diamaria
S52.042B		ICD-10-CIVI	Diagnosis
S52.042C	I or II Displaced fracture of coronoid process of left ulna, initial encounter for open fracture type	ICD-10-CM	Diagnosis
352.0420	IIIA, IIIB, or IIIC		Diagnosis
S52.043A	Displaced fracture of coronoid process of unspecified ulna, initial encounter for closed	ICD-10-CM	Diagnosis
	fracture		U U
S52.043B	Displaced fracture of coronoid process of unspecified ulna, initial encounter for open	ICD-10-CM	Diagnosis
	fracture type I or II		
S52.043C	Displaced fracture of coronoid process of unspecified ulna, initial encounter for open	ICD-10-CM	Diagnosis
	fracture type IIIA, IIIB, or IIIC		.
S52.044A	Nondisplaced fracture of coronoid process of right ulna, initial encounter for closed	ICD-10-CM	Diagnosis
S52.044B	fracture Nondisplaced fracture of coronoid process of right ulna, initial encounter for open fracture		Diagnosis
332.044D	type I or II		Diagnosis
S52.044C	Nondisplaced fracture of coronoid process of right ulna, initial encounter for open fracture	ICD-10-CM	Diagnosis
	type IIIA, IIIB, or IIIC		
S52.045A	Nondisplaced fracture of coronoid process of left ulna, initial encounter for closed fracture	ICD-10-CM	Diagnosis
S52.045B	Nondisplaced fracture of coronoid process of left ulna, initial encounter for open fracture	ICD-10-CM	Diagnosis
	type I or II		
\$52.045C	Nondisplaced fracture of coronoid process of left ulna, initial encounter for open fracture	ICD-10-CM	Diagnosis
552 0464	type IIIA, IIIB, or IIIC Nondisplaced fracture of coronoid process of unspecified ulna, initial encounter for closed		Diagnosis
332.040A	fracture		Diagnosis
S52.046B	Nondisplaced fracture of coronoid process of unspecified ulna, initial encounter for open	ICD-10-CM	Diagnosis
	fracture type I or II		
S52.046C	Nondisplaced fracture of coronoid process of unspecified ulna, initial encounter for open	ICD-10-CM	Diagnosis
	fracture type IIIA, IIIB, or IIIC		
	Other fracture of upper end of right ulna, initial encounter for closed fracture	ICD-10-CM	Diagnosis
S52.091B	Other fracture of upper end of right ulna, initial encounter for open fracture type I or II	ICD-10-CM	Diagnosis
S52.091C	Other fracture of upper end of right ulna, initial encounter for open fracture type IIIA, IIIB,	ICD-10-CM	Diagnosis

or IIIC



Code	Description	Code Type	Code Category
S52.092A	Other fracture of upper end of left ulna, initial encounter for closed fracture	ICD-10-CM	Diagnosis
S52.092B	Other fracture of upper end of left ulna, initial encounter for open fracture type I or II	ICD-10-CM	Diagnosis
S52.092C	Other fracture of upper end of left ulna, initial encounter for open fracture type IIIA, IIIB, or IIIC	ICD-10-CM	Diagnosis
S52.099A	Other fracture of upper end of unspecified ulna, initial encounter for closed fracture	ICD-10-CM	Diagnosis
S52.099B	Other fracture of upper end of unspecified ulna, initial encounter for open fracture type I or II	ICD-10-CM	Diagnosis
S52.099C	Other fracture of upper end of unspecified ulna, initial encounter for open fracture type IIIA, IIIB, or IIIC	ICD-10-CM	Diagnosis
S52.101A	Unspecified fracture of upper end of right radius, initial encounter for closed fracture	ICD-10-CM	Diagnosis
S52.101B	Unspecified fracture of upper end of right radius, initial encounter for open fracture type I or II	ICD-10-CM	Diagnosis
S52.101C	Unspecified fracture of upper end of right radius, initial encounter for open fracture type IIIA, IIIB, or IIIC	ICD-10-CM	Diagnosis
S52.102A		ICD-10-CM	Diagnosis
S52.102B	Unspecified fracture of upper end of left radius, initial encounter for open fracture type I or II	ICD-10-CM	Diagnosis
S52.102C	Unspecified fracture of upper end of left radius, initial encounter for open fracture type IIIA, IIIB, or IIIC	ICD-10-CM	Diagnosis
S52.109A	Unspecified fracture of upper end of unspecified radius, initial encounter for closed fracture	ICD-10-CM	Diagnosis
S52.109B	Unspecified fracture of upper end of unspecified radius, initial encounter for open fracture type I or II	ICD-10-CM	Diagnosis
S52.109C	Unspecified fracture of upper end of unspecified radius, initial encounter for open fracture type IIIA, IIIB, or IIIC	ICD-10-CM	Diagnosis
S52.111A	Torus fracture of upper end of right radius, initial encounter for closed fracture	ICD-10-CM	Diagnosis
S52.112A	Torus fracture of upper end of left radius, initial encounter for closed fracture	ICD-10-CM	Diagnosis
S52.119A	Torus fracture of upper end of unspecified radius, initial encounter for closed fracture	ICD-10-CM	Diagnosis
S52.121A	Displaced fracture of head of right radius, initial encounter for closed fracture	ICD-10-CM	Diagnosis
S52.121B	Displaced fracture of head of right radius, initial encounter for open fracture type I or II	ICD-10-CM	Diagnosis
S52.121C	Displaced fracture of head of right radius, initial encounter for open fracture type IIIA, IIIB, or IIIC	ICD-10-CM	Diagnosis
S52.122A		ICD-10-CM	Diagnosis
S52.122B	Displaced fracture of head of left radius, initial encounter for open fracture type I or II	ICD-10-CM	Diagnosis
\$52.122C	Displaced fracture of head of left radius, initial encounter for open fracture type IIIA, IIIB, or IIIC	ICD-10-CM	Diagnosis
S52.123A	Displaced fracture of head of unspecified radius, initial encounter for closed fracture	ICD-10-CM	Diagnosis
S52.123B	Displaced fracture of head of unspecified radius, initial encounter for open fracture type I or II	ICD-10-CM	Diagnosis



Code	Description	Codo Tura	Codo Catagoria
S52.123C	Displaced fracture of head of unspecified radius, initial encounter for open fracture type	Code Type ICD-10-CM	Code Category Diagnosis
352.125C	IIIA, IIIB, or IIIC		Diagnosis
S52.124A		ICD-10-CM	Diagnosis
S52.124B	Nondisplaced fracture of head of right radius, initial encounter for open fracture type I or	ICD-10-CM	Diagnosis
S52.124C	Nondisplaced fracture of head of right radius, initial encounter for open fracture type IIIA, IIIB, or IIIC	ICD-10-CM	Diagnosis
S52.125A	Nondisplaced fracture of head of left radius, initial encounter for closed fracture	ICD-10-CM	Diagnosis
S52.125B	Nondisplaced fracture of head of left radius, initial encounter for open fracture type I or II	ICD-10-CM	Diagnosis
S52.125C	Nondisplaced fracture of head of left radius, initial encounter for open fracture type IIIA, IIIB, or IIIC	ICD-10-CM	Diagnosis
S52.126A	Nondisplaced fracture of head of unspecified radius, initial encounter for closed fracture	ICD-10-CM	Diagnosis
S52.126B	Nondisplaced fracture of head of unspecified radius, initial encounter for open fracture type I or II	ICD-10-CM	Diagnosis
S52.126C	Nondisplaced fracture of head of unspecified radius, initial encounter for open fracture type IIIA, IIIB, or IIIC	ICD-10-CM	Diagnosis
S52.131A		ICD-10-CM	Diagnosis
S52.131B	Displaced fracture of neck of right radius, initial encounter for open fracture type I or II	ICD-10-CM	Diagnosis
	· · · · · · · · · · · · · · · · · · ·		
S52.131C	Displaced fracture of neck of right radius, initial encounter for open fracture type IIIA, IIIB, or IIIC	ICD-10-CM	Diagnosis
S52.132A	Displaced fracture of neck of left radius, initial encounter for closed fracture	ICD-10-CM	Diagnosis
S52.132B	Displaced fracture of neck of left radius, initial encounter for open fracture type I or II	ICD-10-CM	Diagnosis
S52.132C	Displaced fracture of neck of left radius, initial encounter for open fracture type IIIA, IIIB, or IIIC	ICD-10-CM	Diagnosis
S52.133A	Displaced fracture of neck of unspecified radius, initial encounter for closed fracture	ICD-10-CM	Diagnosis
S52.133B	Displaced fracture of neck of unspecified radius, initial encounter for open fracture type I or II	ICD-10-CM	Diagnosis
S52.133C	Displaced fracture of neck of unspecified radius, initial encounter for open fracture type IIIA, IIIB, or IIIC	ICD-10-CM	Diagnosis
S52.134A	Nondisplaced fracture of neck of right radius, initial encounter for closed fracture	ICD-10-CM	Diagnosis
S52.134B	Nondisplaced fracture of neck of right radius, initial encounter for open fracture type I or II		Diagnosis
			U U
S52.134C	Nondisplaced fracture of neck of right radius, initial encounter for open fracture type IIIA, IIIB, or IIIC	ICD-10-CM	Diagnosis
S52.135A	Nondisplaced fracture of neck of left radius, initial encounter for closed fracture	ICD-10-CM	Diagnosis
S52.135B	Nondisplaced fracture of neck of left radius, initial encounter for open fracture type I or II	ICD-10-CM	Diagnosis
S52.135C	Nondisplaced fracture of neck of left radius, initial encounter for open fracture type IIIA, IIIB, or IIIC	ICD-10-CM	Diagnosis
S52.136A	Nondisplaced fracture of neck of unspecified radius, initial encounter for closed fracture	ICD-10-CM	Diagnosis



Code	Description	Code Type	Code Category
S52.136B	Nondisplaced fracture of neck of unspecified radius, initial encounter for open fracture	ICD-10-CM	Diagnosis
S52.136C	type I or II Nondisplaced fracture of neck of unspecified radius, initial encounter for open fracture type IIIA, IIIB, or IIIC	ICD-10-CM	Diagnosis
S52.181A	Other fracture of upper end of right radius, initial encounter for closed fracture	ICD-10-CM	Diagnosis
\$52.181B		ICD-10-CM	Diagnosis
\$52.181C	Other fracture of upper end of right radius, initial encounter for open fracture type IIIA, IIIB, or IIIC	ICD-10-CM	Diagnosis
S52.182A	Other fracture of upper end of left radius, initial encounter for closed fracture	ICD-10-CM	Diagnosis
S52.182B	Other fracture of upper end of left radius, initial encounter for open fracture type I or II	ICD-10-CM	Diagnosis
S52.182C	Other fracture of upper end of left radius, initial encounter for open fracture type IIIA, IIIB, or IIIC	ICD-10-CM	Diagnosis
S52.189A	Other fracture of upper end of unspecified radius, initial encounter for closed fracture	ICD-10-CM	Diagnosis
S52.189B	Other fracture of upper end of unspecified radius, initial encounter for open fracture type I or II	ICD-10-CM	Diagnosis
S52.189C	Other fracture of upper end of unspecified radius, initial encounter for open fracture type IIIA, IIIB, or IIIC	ICD-10-CM	Diagnosis
S52.201A	Unspecified fracture of shaft of right ulna, initial encounter for closed fracture	ICD-10-CM	Diagnosis
S52.201B	Unspecified fracture of shaft of right ulna, initial encounter for open fracture type I or II	ICD-10-CM	Diagnosis
S52.201C	Unspecified fracture of shaft of right ulna, initial encounter for open fracture type IIIA, IIIB, or IIIC	ICD-10-CM	Diagnosis
S52.202A	Unspecified fracture of shaft of left ulna, initial encounter for closed fracture	ICD-10-CM	Diagnosis
S52.202B	Unspecified fracture of shaft of left ulna, initial encounter for open fracture type I or II	ICD-10-CM	Diagnosis
S52.202C	Unspecified fracture of shaft of left ulna, initial encounter for open fracture type IIIA, IIIB, or IIIC	ICD-10-CM	Diagnosis
S52.209A	Unspecified fracture of shaft of unspecified ulna, initial encounter for closed fracture	ICD-10-CM	Diagnosis
S52.209B	Unspecified fracture of shaft of unspecified ulna, initial encounter for open fracture type I or II	ICD-10-CM	Diagnosis
S52.209C	Unspecified fracture of shaft of unspecified ulna, initial encounter for open fracture type IIIA, IIIB, or IIIC	ICD-10-CM	Diagnosis
	Greenstick fracture of shaft of right ulna, initial encounter for closed fracture	ICD-10-CM	Diagnosis
	Greenstick fracture of shaft of left ulna, initial encounter for closed fracture	ICD-10-CM	Diagnosis
S52.219A	Greenstick fracture of shaft of unspecified ulna, initial encounter for closed fracture	ICD-10-CM	Diagnosis
S52.221A	Displaced transverse fracture of shaft of right ulna, initial encounter for closed fracture	ICD-10-CM	Diagnosis
S52.221B	Displaced transverse fracture of shaft of right ulna, initial encounter for open fracture type I or II	ICD-10-CM	Diagnosis
S52.221C	Displaced transverse fracture of shaft of right ulna, initial encounter for open fracture type IIIA, IIIB, or IIIC	ICD-10-CM	Diagnosis



Code	Description	Code Type	Code Category
S52.222A	Displaced transverse fracture of shaft of left ulna, initial encounter for closed fracture	ICD-10-CM	Diagnosis
S52.222B	Displaced transverse fracture of shaft of left ulna, initial encounter for open fracture type I or II	ICD-10-CM	Diagnosis
\$52.222C		ICD-10-CM	Diagnosis
S52.223A	Displaced transverse fracture of shaft of unspecified ulna, initial encounter for closed fracture	ICD-10-CM	Diagnosis
S52.223B	Displaced transverse fracture of shaft of unspecified ulna, initial encounter for open fracture type I or II	ICD-10-CM	Diagnosis
S52.223C	Displaced transverse fracture of shaft of unspecified ulna, initial encounter for open fracture type IIIA, IIIB, or IIIC	ICD-10-CM	Diagnosis
S52.224A	Nondisplaced transverse fracture of shaft of right ulna, initial encounter for closed fracture	ICD-10-CM	Diagnosis
S52.224B	Nondisplaced transverse fracture of shaft of right ulna, initial encounter for open fracture type I or II	ICD-10-CM	Diagnosis
S52.224C	Nondisplaced transverse fracture of shaft of right ulna, initial encounter for open fracture type IIIA, IIIB, or IIIC	ICD-10-CM	Diagnosis
S52.225A	Nondisplaced transverse fracture of shaft of left ulna, initial encounter for closed fracture	ICD-10-CM	Diagnosis
S52.225B	Nondisplaced transverse fracture of shaft of left ulna, initial encounter for open fracture type I or II	ICD-10-CM	Diagnosis
S52.225C	Nondisplaced transverse fracture of shaft of left ulna, initial encounter for open fracture type IIIA, IIIB, or IIIC	ICD-10-CM	Diagnosis
S52.226A	Nondisplaced transverse fracture of shaft of unspecified ulna, initial encounter for closed fracture	ICD-10-CM	Diagnosis
S52.226B	Nondisplaced transverse fracture of shaft of unspecified ulna, initial encounter for open fracture type I or II	ICD-10-CM	Diagnosis
S52.226C	Nondisplaced transverse fracture of shaft of unspecified ulna, initial encounter for open fracture type IIIA, IIIB, or IIIC	ICD-10-CM	Diagnosis
S52.231A	Displaced oblique fracture of shaft of right ulna, initial encounter for closed fracture	ICD-10-CM	Diagnosis
S52.231B	Displaced oblique fracture of shaft of right ulna, initial encounter for open fracture type I or II	ICD-10-CM	Diagnosis
S52.231C	Displaced oblique fracture of shaft of right ulna, initial encounter for open fracture type IIIA, IIIB, or IIIC	ICD-10-CM	Diagnosis
S52.232A		ICD-10-CM	Diagnosis
S52.232B	Displaced oblique fracture of shaft of left ulna, initial encounter for open fracture type I or	ICD-10-CM	Diagnosis
S52.232C		ICD-10-CM	Diagnosis
S52.233A	Displaced oblique fracture of shaft of unspecified ulna, initial encounter for closed fracture	ICD-10-CM	Diagnosis
S52.233B	Displaced oblique fracture of shaft of unspecified ulna, initial encounter for open fracture type I or II	ICD-10-CM	Diagnosis



Code	Description	Code Type	Code Category
\$52.233C	Displaced oblique fracture of shaft of unspecified ulna, initial encounter for open fracture	ICD-10-CM	Diagnosis
S52.234A	type IIIA, IIIB, or IIIC Nondisplaced oblique fracture of shaft of right ulna, initial encounter for closed fracture	ICD-10-CM	Diagnosis
S52.234B		ICD-10-CM	Diagnosis
S52.234C	type I or II Nondisplaced oblique fracture of shaft of right ulna, initial encounter for open fracture type IIIA, IIIB, or IIIC	ICD-10-CM	Diagnosis
S52.235A	Nondisplaced oblique fracture of shaft of left ulna, initial encounter for closed fracture	ICD-10-CM	Diagnosis
S52.235B	Nondisplaced oblique fracture of shaft of left ulna, initial encounter for open fracture type I or II	ICD-10-CM	Diagnosis
S52.235C	Nondisplaced oblique fracture of shaft of left ulna, initial encounter for open fracture type IIIA, IIIB, or IIIC	ICD-10-CM	Diagnosis
S52.236A	Nondisplaced oblique fracture of shaft of unspecified ulna, initial encounter for closed fracture	ICD-10-CM	Diagnosis
S52.236B	Nondisplaced oblique fracture of shaft of unspecified ulna, initial encounter for open fracture type I or II	ICD-10-CM	Diagnosis
S52.236C	Nondisplaced oblique fracture of shaft of unspecified ulna, initial encounter for open fracture type IIIA, IIIB, or IIIC	ICD-10-CM	Diagnosis
S52.241A	Displaced spiral fracture of shaft of ulna, right arm, initial encounter for closed fracture	ICD-10-CM	Diagnosis
S52.241B	Displaced spiral fracture of shaft of ulna, right arm, initial encounter for open fracture type I or II	ICD-10-CM	Diagnosis
S52.241C	Displaced spiral fracture of shaft of ulna, right arm, initial encounter for open fracture type IIIA, IIIB, or IIIC	ICD-10-CM	Diagnosis
S52.242A	Displaced spiral fracture of shaft of ulna, left arm, initial encounter for closed fracture	ICD-10-CM	Diagnosis
S52.242B	Displaced spiral fracture of shaft of ulna, left arm, initial encounter for open fracture type I or II	ICD-10-CM	Diagnosis
S52.242C		ICD-10-CM	Diagnosis
S52.243A	Displaced spiral fracture of shaft of ulna, unspecified arm, initial encounter for closed fracture	ICD-10-CM	Diagnosis
S52.243B	Displaced spiral fracture of shaft of ulna, unspecified arm, initial encounter for open	ICD-10-CM	Diagnosis
S52.243C	fracture type I or II Displaced spiral fracture of shaft of ulna, unspecified arm, initial encounter for open fracture type IIIA, IIIB, or IIIC	ICD-10-CM	Diagnosis
S52.244A	Nondisplaced spiral fracture of shaft of ulna, right arm, initial encounter for closed fracture	ICD-10-CM	Diagnosis
S52.244B	Nondisplaced spiral fracture of shaft of ulna, right arm, initial encounter for open fracture	ICD-10-CM	Diagnosis
S52.244C	type I or II Nondisplaced spiral fracture of shaft of ulna, right arm, initial encounter for open fracture	ICD-10-CM	Diagnosis
S52.245A	type IIIA, IIIB, or IIIC Nondisplaced spiral fracture of shaft of ulna, left arm, initial encounter for closed fracture	ICD-10-CM	Diagnosis



Code	Description	Code Type	Code Category
S52.245B	Nondisplaced spiral fracture of shaft of ulna, left arm, initial encounter for open fracture	ICD-10-CM	Diagnosis
552.2450	type I or II		Diagnosis
S52.245C	Nondisplaced spiral fracture of shaft of ulna, left arm, initial encounter for open fracture	ICD-10-CM	Diagnosis
	type IIIA, IIIB, or IIIC		
S52.246A		ICD-10-CM	Diagnosis
	fracture		U
S52.246B	Nondisplaced spiral fracture of shaft of ulna, unspecified arm, initial encounter for open	ICD-10-CM	Diagnosis
	fracture type I or II		
S52.246C	Nondisplaced spiral fracture of shaft of ulna, unspecified arm, initial encounter for open	ICD-10-CM	Diagnosis
	fracture type IIIA, IIIB, or IIIC		
S52.251A	Displaced comminuted fracture of shaft of ulna, right arm, initial encounter for closed	ICD-10-CM	Diagnosis
	fracture		
S52.251B	Displaced comminuted fracture of shaft of ulna, right arm, initial encounter for open	ICD-10-CM	Diagnosis
	fracture type I or II		
\$52.251C	Displaced comminuted fracture of shaft of ulna, right arm, initial encounter for open	ICD-10-CM	Diagnosis
CE2 2524	fracture type IIIA, IIIB, or IIIC		Diamaria
552.252A	Displaced comminuted fracture of shaft of ulna, left arm, initial encounter for closed	ICD-10-CM	Diagnosis
S52.252B	fracture Displaced comminuted fracture of shaft of ulna, left arm, initial encounter for open	ICD-10-CM	Diagnosis
332.2320	fracture type I or II		Diagnosis
S52 252C	Displaced comminuted fracture of shaft of ulna, left arm, initial encounter for open	ICD-10-CM	Diagnosis
552.2520	fracture type IIIA, IIIB, or IIIC		Diagnosis
S52.253A	Displaced comminuted fracture of shaft of ulna, unspecified arm, initial encounter for	ICD-10-CM	Diagnosis
	closed fracture		
S52.253B	Displaced comminuted fracture of shaft of ulna, unspecified arm, initial encounter for	ICD-10-CM	Diagnosis
	open fracture type I or II		-
S52.253C	Displaced comminuted fracture of shaft of ulna, unspecified arm, initial encounter for	ICD-10-CM	Diagnosis
	open fracture type IIIA, IIIB, or IIIC		
S52.254A	Nondisplaced comminuted fracture of shaft of ulna, right arm, initial encounter for closed	ICD-10-CM	Diagnosis
	fracture		
S52.254B	Nondisplaced comminuted fracture of shaft of ulna, right arm, initial encounter for open	ICD-10-CM	Diagnosis
	fracture type I or II		
S52.254C	Nondisplaced comminuted fracture of shaft of ulna, right arm, initial encounter for open	ICD-10-CM	Diagnosis
	fracture type IIIA, IIIB, or IIIC		Dia ana sia
552.255A	Nondisplaced comminuted fracture of shaft of ulna, left arm, initial encounter for closed	ICD-10-CM	Diagnosis
S52.255B	fracture Nondisplaced comminuted fracture of shaft of ulna, left arm, initial encounter for open	ICD-10-CM	Diagnosis
332.2330	fracture type I or II		Diagnosis
S52 255C	Nondisplaced comminuted fracture of shaft of ulna, left arm, initial encounter for open	ICD-10-CM	Diagnosis
352.2550	fracture type IIIA, IIIB, or IIIC		Diagnosis
S52.256A	Nondisplaced comminuted fracture of shaft of ulna, unspecified arm, initial encounter for	ICD-10-CM	Diagnosis
	closed fracture		
S52.256B	Nondisplaced comminuted fracture of shaft of ulna, unspecified arm, initial encounter for	ICD-10-CM	Diagnosis
	open fracture type I or II		0
S52.256C		ICD-10-CM	Diagnosis
	open fracture type IIIA, IIIB, or IIIC		



Code	Description	Code Type	Code Category
	Displaced segmental fracture of shaft of ulna, right arm, initial encounter for closed	ICD-10-CM	Diagnosis
	fracture		
S52.261B	Displaced segmental fracture of shaft of ulna, right arm, initial encounter for open fracture	ICD-10-CM	Diagnosis
	type I or II		
S52.261C	Displaced segmental fracture of shaft of ulna, right arm, initial encounter for open fracture	ICD-10-CM	Diagnosis
	type IIIA, IIIB, or IIIC		
S52.262A	Displaced segmental fracture of shaft of ulna, left arm, initial encounter for closed fracture	ICD-10-CM	Diagnosis
S52.262B	Displaced segmental fracture of shaft of ulna, left arm, initial encounter for open fracture	ICD-10-CM	Diagnosis
0011015	type I or II	102 10 0	2.000.0000
S52.262C	Displaced segmental fracture of shaft of ulna, left arm, initial encounter for open fracture	ICD-10-CM	Diagnosis
	type IIIA, IIIB, or IIIC		
S52.263A	Displaced segmental fracture of shaft of ulna, unspecified arm, initial encounter for closed	ICD-10-CM	Diagnosis
	fracture		
S52.263B	Displaced segmental fracture of shaft of ulna, unspecified arm, initial encounter for open	ICD-10-CM	Diagnosis
	fracture type I or II		
S52.263C		ICD-10-CM	Diagnosis
	fracture type IIIA, IIIB, or IIIC		.
S52.264A		ICD-10-CM	Diagnosis
S52.264B	fracture Nondicalacad cogmontal fracture of shaft of ulpar right arm initial encounter for open	ICD-10-CM	Diagnosis
352.204D	Nondisplaced segmental fracture of shaft of ulna, right arm, initial encounter for open fracture type I or II		Diagnosis
S52.264C		ICD-10-CM	Diagnosis
552.2040	fracture type IIIA, IIIB, or IIIC		Diagnosis
S52.265A		ICD-10-CM	Diagnosis
	fracture		0
S52.265B	Nondisplaced segmental fracture of shaft of ulna, left arm, initial encounter for open	ICD-10-CM	Diagnosis
	fracture type I or II		
S52.265C	Nondisplaced segmental fracture of shaft of ulna, left arm, initial encounter for open	ICD-10-CM	Diagnosis
	fracture type IIIA, IIIB, or IIIC		
S52.266A		ICD-10-CM	Diagnosis
	closed fracture		
S52.266B	Nondisplaced segmental fracture of shaft of ulna, unspecified arm, initial encounter for	ICD-10-CM	Diagnosis
	open fracture type I or II Nandiada and a superior to find the find and significations initial and superior for		Diamaria
\$52.266C	Nondisplaced segmental fracture of shaft of ulna, unspecified arm, initial encounter for	ICD-10-CM	Diagnosis
S52.271A	open fracture type IIIA, IIIB, or IIIC Monteggia's fracture of right ulna, initial encounter for closed fracture	ICD-10-CM	Diagnosis
S52.271A	Monteggia's fracture of right ulna, initial encounter for open fracture type I or II	ICD-10-CM	Diagnosis
S52.271D	Monteggia's fracture of right ulna, initial encounter for open fracture type I of II Monteggia's fracture of right ulna, initial encounter for open fracture type IIIA, IIIB, or IIIC	ICD-10-CM	Diagnosis
552.2710	wonteggie 5 nacture of right and, initial cheoditier for open nacture type inc, ind, of the		Diagnosis
S52.272A	Monteggia's fracture of left ulna, initial encounter for closed fracture	ICD-10-CM	Diagnosis
S52.272B	Monteggia's fracture of left ulna, initial encounter for open fracture type I or II	ICD-10-CM	Diagnosis
S52.272C	Monteggia's fracture of left ulna, initial encounter for open fracture type IIIA, IIIB, or IIIC	ICD-10-CM	Diagnosis
S52.279A	Monteggia's fracture of unspecified ulna, initial encounter for closed fracture	ICD-10-CM	Diagnosis
S52.279B	Monteggia's fracture of unspecified ulna, initial encounter for open fracture type I or II	ICD-10-CM	Diagnosis



Code	Description	Code Type	Code Category
\$52.279C	Monteggia's fracture of unspecified ulna, initial encounter for open fracture type IIIA, IIIB,	ICD-10-CM	Diagnosis
	or IIIC		
S52.281A		ICD-10-CM	Diagnosis
S52.281B	Bent bone of right ulna, initial encounter for open fracture type I or II	ICD-10-CM	Diagnosis
S52.281C	Bent bone of right ulna, initial encounter for open fracture type IIIA, IIIB, or IIIC	ICD-10-CM	Diagnosis
S52.282A	Bent bone of left ulna, initial encounter for closed fracture	ICD-10-CM	Diagnosis
S52.282B	Bent bone of left ulna, initial encounter for open fracture type I or II	ICD-10-CM	Diagnosis
S52.282C	Bent bone of left ulna, initial encounter for open fracture type IIIA, IIIB, or IIIC	ICD-10-CM	Diagnosis
S52.283A		ICD-10-CM	Diagnosis
S52.283B	Bent bone of unspecified ulna, initial encounter for open fracture type I or II	ICD-10-CM	Diagnosis
S52.283C		ICD-10-CM	Diagnosis
S52.291A	Other fracture of shaft of right ulna, initial encounter for closed fracture	ICD-10-CM	Diagnosis
S52.291B	Other fracture of shaft of right ulna, initial encounter for open fracture type I or II	ICD-10-CM	Diagnosis
S52.291C	Other fracture of shaft of right ulna, initial encounter for open fracture type IIIA, IIIB, or	ICD-10-CM	Diagnosis
	IIIC		
S52.292A	Other fracture of shaft of left ulna, initial encounter for closed fracture	ICD-10-CM	Diagnosis
S52.292B	Other fracture of shaft of left ulna, initial encounter for open fracture type I or II	ICD-10-CM	Diagnosis
S52.292C	Other fracture of shaft of left ulna, initial encounter for open fracture type IIIA, IIIB, or IIIC	ICD-10-CM	Diagnosis
S52.299A	Other fracture of shaft of unspecified ulna, initial encounter for closed fracture	ICD-10-CM	Diagnosis
S52.299B	Other fracture of shaft of unspecified ulna, initial encounter for open fracture type I or II	ICD-10-CM	Diagnosis
S52.299C	Other fracture of shaft of unspecified ulna, initial encounter for open fracture type IIIA,	ICD-10-CM	Diagnosis
	IIIB, or IIIC		
S52.301A		ICD-10-CM	Diagnosis
S52.301B	Unspecified fracture of shaft of right radius, initial encounter for open fracture type I or II	ICD-10-CM	Diagnosis
S52.301C	Unspecified fracture of shaft of right radius, initial encounter for open fracture type IIIA,	ICD-10-CM	Diagnosis
	IIIB, or IIIC		
	Unspecified fracture of shaft of left radius, initial encounter for closed fracture	ICD-10-CM	Diagnosis
S52.302B	Unspecified fracture of shaft of left radius, initial encounter for open fracture type I or II	ICD-10-CM	Diagnosis
\$52.302C	Unspecified fracture of shaft of left radius, initial encounter for open fracture type IIIA,	ICD-10-CM	Diagnosis
	IIIB, or IIIC		
S52.309A	Unspecified fracture of shaft of unspecified radius, initial encounter for closed fracture	ICD-10-CM	Diagnosis
S52.309B	Unspecified fracture of shaft of unspecified radius, initial encounter for open fracture type	ICD-10-CM	Diagnosis
			D
S52.309C	Unspecified fracture of shaft of unspecified radius, initial encounter for open fracture type	ICD-10-CM	Diagnosis
CE2 2444	IIIA, IIIB, or IIIC		D
552.311A	Greenstick fracture of shaft of radius, right arm, initial encounter for closed fracture	ICD-10-CM	Diagnosis
CE2 2424	Conservation for stores of shaft of andian laft over initial successful for shared for t		Diamasia
552.312A	Greenstick fracture of shaft of radius, left arm, initial encounter for closed fracture	ICD-10-CM	Diagnosis
653 3404	Crossetial fracture of shaft of radius upon stilled over initial encounter for stored for store		Diagnosia
552.319A	Greenstick fracture of shaft of radius, unspecified arm, initial encounter for closed fracture	ICD-10-CIVI	Diagnosis



Code	Description	Code Type	Code Category
S52.321A	Displaced transverse fracture of shaft of right radius, initial encounter for closed fracture	ICD-10-CM	Diagnosis
S52.321B	Displaced transverse fracture of shaft of right radius, initial encounter for open fracture type I or II	ICD-10-CM	Diagnosis
S52.321C	Displaced transverse fracture of shaft of right radius, initial encounter for open fracture type IIIA, IIIB, or IIIC	ICD-10-CM	Diagnosis
S52.322A	Displaced transverse fracture of shaft of left radius, initial encounter for closed fracture	ICD-10-CM	Diagnosis
S52.322B	Displaced transverse fracture of shaft of left radius, initial encounter for open fracture type I or II	ICD-10-CM	Diagnosis
S52.322C	Displaced transverse fracture of shaft of left radius, initial encounter for open fracture type IIIA, IIIB, or IIIC	ICD-10-CM	Diagnosis
S52.323A	Displaced transverse fracture of shaft of unspecified radius, initial encounter for closed fracture	ICD-10-CM	Diagnosis
S52.323B	Displaced transverse fracture of shaft of unspecified radius, initial encounter for open fracture type I or II	ICD-10-CM	Diagnosis
S52.323C	Displaced transverse fracture of shaft of unspecified radius, initial encounter for open fracture type IIIA, IIIB, or IIIC	ICD-10-CM	Diagnosis
S52.324A	Nondisplaced transverse fracture of shaft of right radius, initial encounter for closed fracture	ICD-10-CM	Diagnosis
S52.324B	Nondisplaced transverse fracture of shaft of right radius, initial encounter for open fracture type I or II	ICD-10-CM	Diagnosis
S52.324C	Nondisplaced transverse fracture of shaft of right radius, initial encounter for open fracture type IIIA, IIIB, or IIIC	ICD-10-CM	Diagnosis
S52.325A	Nondisplaced transverse fracture of shaft of left radius, initial encounter for closed fracture	ICD-10-CM	Diagnosis
S52.325B	Nondisplaced transverse fracture of shaft of left radius, initial encounter for open fracture type I or II	ICD-10-CM	Diagnosis
S52.325C	Nondisplaced transverse fracture of shaft of left radius, initial encounter for open fracture type IIIA, IIIB, or IIIC	ICD-10-CM	Diagnosis
S52.326A	Nondisplaced transverse fracture of shaft of unspecified radius, initial encounter for closed fracture	ICD-10-CM	Diagnosis
S52.326B	Nondisplaced transverse fracture of shaft of unspecified radius, initial encounter for open fracture type I or II	ICD-10-CM	Diagnosis
S52.326C	Nondisplaced transverse fracture of shaft of unspecified radius, initial encounter for open fracture type IIIA, IIIB, or IIIC	ICD-10-CM	Diagnosis
S52.331A	Displaced oblique fracture of shaft of right radius, initial encounter for closed fracture	ICD-10-CM	Diagnosis
S52.331B	Displaced oblique fracture of shaft of right radius, initial encounter for open fracture type I or II	ICD-10-CM	Diagnosis
S52.331C		ICD-10-CM	Diagnosis
S52.332A	Displaced oblique fracture of shaft of left radius, initial encounter for closed fracture	ICD-10-CM	Diagnosis
S52.332B	Displaced oblique fracture of shaft of left radius, initial encounter for open fracture type I or II	ICD-10-CM	Diagnosis



Code	Description	Code Type	Code Category
\$52.332C	Displaced oblique fracture of shaft of left radius, initial encounter for open fracture type	ICD-10-CM	Diagnosis
	IIIA, IIIB, or IIIC		0
S52.333A	Displaced oblique fracture of shaft of unspecified radius, initial encounter for closed	ICD-10-CM	Diagnosis
	fracture		
S52.333B	Displaced oblique fracture of shaft of unspecified radius, initial encounter for open	ICD-10-CM	Diagnosis
	fracture type I or II		
S52.333C	Displaced oblique fracture of shaft of unspecified radius, initial encounter for open	ICD-10-CM	Diagnosis
	fracture type IIIA, IIIB, or IIIC		
S52.334A	Nondisplaced oblique fracture of shaft of right radius, initial encounter for closed fracture	ICD-10-CM	Diagnosis
S52.334B	Nondisplaced oblique fracture of shaft of right radius, initial encounter for open fracture	ICD-10-CM	Diagnosis
	type I or II		<u>.</u>
\$52.334C	Nondisplaced oblique fracture of shaft of right radius, initial encounter for open fracture	ICD-10-CM	Diagnosis
	type IIIA, IIIB, or IIIC		Diagnasia
S52.335A	Nondisplaced oblique fracture of shaft of left radius, initial encounter for closed fracture	ICD-10-CM	Diagnosis
S52.335B	Nondisplaced oblique fracture of shaft of left radius, initial encounter for open fracture	ICD-10-CM	Diagnosis
332.3335	type I or II		Diagnosis
S52.335C	Nondisplaced oblique fracture of shaft of left radius, initial encounter for open fracture	ICD-10-CM	Diagnosis
	type IIIA, IIIB, or IIIC		
S52.336A		ICD-10-CM	Diagnosis
	fracture		-
S52.336B	Nondisplaced oblique fracture of shaft of unspecified radius, initial encounter for open	ICD-10-CM	Diagnosis
	fracture type I or II		
S52.336C	Nondisplaced oblique fracture of shaft of unspecified radius, initial encounter for open	ICD-10-CM	Diagnosis
	fracture type IIIA, IIIB, or IIIC		
S52.341A	Displaced spiral fracture of shaft of radius, right arm, initial encounter for closed fracture	ICD-10-CM	Diagnosis
CE2 244D	Displaced exited for store of the first line with the second state for store for store		Diamaria
S52.341B		ICD-10-CM	Diagnosis
552 2410	type I or II Displaced spiral fracture of shaft of radius, right arm, initial encounter for open fracture	ICD-10-CM	Diagnosis
352.541C	type IIIA, IIIB, or IIIC		Diagnosis
S52.342A		ICD-10-CM	Diagnosis
552.5427	Displaced spiral fractare of share of fudicis, fere and, initial encounter for closed fractare		Diagnosis
S52.342B	Displaced spiral fracture of shaft of radius, left arm, initial encounter for open fracture	ICD-10-CM	Diagnosis
	type I or II		0
S52.342C	Displaced spiral fracture of shaft of radius, left arm, initial encounter for open fracture	ICD-10-CM	Diagnosis
	type IIIA, IIIB, or IIIC		
S52.343A	Displaced spiral fracture of shaft of radius, unspecified arm, initial encounter for closed	ICD-10-CM	Diagnosis
	fracture		
S52.343B	Displaced spiral fracture of shaft of radius, unspecified arm, initial encounter for open	ICD-10-CM	Diagnosis
	fracture type I or II		
S52.343C	Displaced spiral fracture of shaft of radius, unspecified arm, initial encounter for open	ICD-10-CM	Diagnosis
	fracture type IIIA, IIIB, or IIIC		5
S52.344A	Nondisplaced spiral fracture of shaft of radius, right arm, initial encounter for closed	ICD-10-CM	Diagnosis
	fracture		



Code	Description	Code Type	Code Category
S52.344B	Nondisplaced spiral fracture of shaft of radius, right arm, initial encounter for open	ICD-10-CM	Diagnosis
	fracture type I or II		0
S52.344C	Nondisplaced spiral fracture of shaft of radius, right arm, initial encounter for open	ICD-10-CM	Diagnosis
	fracture type IIIA, IIIB, or IIIC		
S52.345A	Nondisplaced spiral fracture of shaft of radius, left arm, initial encounter for closed	ICD-10-CM	Diagnosis
	fracture		
S52.345B	Nondisplaced spiral fracture of shaft of radius, left arm, initial encounter for open fracture	ICD-10-CM	Diagnosis
	type I or II		
S52.345C	Nondisplaced spiral fracture of shaft of radius, left arm, initial encounter for open fracture	ICD-10-CM	Diagnosis
	type IIIA, IIIB, or IIIC		
S52.346A	Nondisplaced spiral fracture of shaft of radius, unspecified arm, initial encounter for closed	ICD-10-CM	Diagnosis
	fracture		
S52.346B	Nondisplaced spiral fracture of shaft of radius, unspecified arm, initial encounter for open	ICD-10-CM	Diagnosis
	fracture type I or II		
S52.346C	Nondisplaced spiral fracture of shaft of radius, unspecified arm, initial encounter for open	ICD-10-CM	Diagnosis
	fracture type IIIA, IIIB, or IIIC		
S52.351A	Displaced comminuted fracture of shaft of radius, right arm, initial encounter for closed	ICD-10-CM	Diagnosis
	fracture		<u>.</u>
S52.351B	Displaced comminuted fracture of shaft of radius, right arm, initial encounter for open	ICD-10-CM	Diagnosis
652 2546	fracture type I or II Disclosed security to I for the state of the first diversities to the state of the security of the secur		Dia ana ala
552.351C	Displaced comminuted fracture of shaft of radius, right arm, initial encounter for open	ICD-10-CM	Diagnosis
553 2534	fracture type IIIA, IIIB, or IIIC Displaced comminuted fracture of shaft of radius, left arm, initial encounter for closed	ICD-10-CM	Diagnosis
352.55ZA	-		Diagnosis
S52.352B	fracture Displaced comminuted fracture of shaft of radius, left arm, initial encounter for open	ICD-10-CM	Diagnosis
332.3320	fracture type I or II		Diagnosis
S52 352C	Displaced comminuted fracture of shaft of radius, left arm, initial encounter for open	ICD-10-CM	Diagnosis
001.0010	fracture type IIIA, IIIB, or IIIC		2108.0000
S52.353A	Displaced comminuted fracture of shaft of radius, unspecified arm, initial encounter for	ICD-10-CM	Diagnosis
	closed fracture		
S52.353B	Displaced comminuted fracture of shaft of radius, unspecified arm, initial encounter for	ICD-10-CM	Diagnosis
	open fracture type I or II		2
S52.353C	Displaced comminuted fracture of shaft of radius, unspecified arm, initial encounter for	ICD-10-CM	Diagnosis
	open fracture type IIIA, IIIB, or IIIC		
S52.354A	Nondisplaced comminuted fracture of shaft of radius, right arm, initial encounter for	ICD-10-CM	Diagnosis
	closed fracture		
S52.354B	Nondisplaced comminuted fracture of shaft of radius, right arm, initial encounter for open	ICD-10-CM	Diagnosis
	fracture type I or II		
S52.354C	Nondisplaced comminuted fracture of shaft of radius, right arm, initial encounter for open	ICD-10-CM	Diagnosis
	fracture type IIIA, IIIB, or IIIC		
S52.355A	Nondisplaced comminuted fracture of shaft of radius, left arm, initial encounter for closed	ICD-10-CM	Diagnosis
	fracture		
S52.355B	Nondisplaced comminuted fracture of shaft of radius, left arm, initial encounter for open	ICD-10-CM	Diagnosis
	fracture type I or II		
S52.355C		ICD-10-CM	Diagnosis
	fracture type IIIA, IIIB, or IIIC		



Code	Description	Code Type	Code Category
S52.356A	• • • • •	ICD-10-CM	Diagnosis
650 05 CD	for closed fracture		D
S52.356B	Nondisplaced comminuted fracture of shaft of radius, unspecified arm, initial encounter	ICD-10-CM	Diagnosis
S52 356C	for open fracture type I or II Nondisplaced comminuted fracture of shaft of radius, unspecified arm, initial encounter	ICD-10-CM	Diagnosis
332.330C	for open fracture type IIIA, IIIB, or IIIC		Diagnosis
S52.361A	Displaced segmental fracture of shaft of radius, right arm, initial encounter for closed	ICD-10-CM	Diagnosis
	fracture		0
S52.361B	Displaced segmental fracture of shaft of radius, right arm, initial encounter for open	ICD-10-CM	Diagnosis
	fracture type I or II		
S52.361C	Displaced segmental fracture of shaft of radius, right arm, initial encounter for open	ICD-10-CM	Diagnosis
	fracture type IIIA, IIIB, or IIIC		
\$52.362A	Displaced segmental fracture of shaft of radius, left arm, initial encounter for closed	ICD-10-CM	Diagnosis
557 2670	fracture Displaced segmental fracture of shaft of radius, left arm, initial encounter for open	ICD-10-CM	Diagnosis
332.302D	fracture type I or II		Diagnosis
S52.362C	Displaced segmental fracture of shaft of radius, left arm, initial encounter for open	ICD-10-CM	Diagnosis
	fracture type IIIA, IIIB, or IIIC		
S52.363A	Displaced segmental fracture of shaft of radius, unspecified arm, initial encounter for	ICD-10-CM	Diagnosis
	closed fracture		
S52.363B	Displaced segmental fracture of shaft of radius, unspecified arm, initial encounter for open	ICD-10-CM	Diagnosis
	fracture type I or II		
S52.363C	Displaced segmental fracture of shaft of radius, unspecified arm, initial encounter for open	ICD-10-CM	Diagnosis
552 2644	fracture type IIIA, IIIB, or IIIC Nondisplaced segmental fracture of shaft of radius, right arm, initial encounter for closed	ICD-10-CM	Diagnosis
332.304A	fracture		Diagnosis
S52.364B	Nondisplaced segmental fracture of shaft of radius, right arm, initial encounter for open	ICD-10-CM	Diagnosis
	fracture type I or II		
S52.364C	Nondisplaced segmental fracture of shaft of radius, right arm, initial encounter for open	ICD-10-CM	Diagnosis
	fracture type IIIA, IIIB, or IIIC		
S52.365A	Nondisplaced segmental fracture of shaft of radius, left arm, initial encounter for closed	ICD-10-CM	Diagnosis
	fracture		
S52.365B	Nondisplaced segmental fracture of shaft of radius, left arm, initial encounter for open	ICD-10-CM	Diagnosis
552 2650	fracture type I or II Nandicalased segmental fracture of shaft of radius, left arm, initial enseunter for open		Diagnosis
352.305C	Nondisplaced segmental fracture of shaft of radius, left arm, initial encounter for open fracture type IIIA, IIIB, or IIIC	ICD-10-CM	Diagnosis
S52.366A		ICD-10-CM	Diagnosis
0010000	closed fracture	102 10 0	2.000.0000
S52.366B	Nondisplaced segmental fracture of shaft of radius, unspecified arm, initial encounter for	ICD-10-CM	Diagnosis
	open fracture type I or II		
S52.366C	Nondisplaced segmental fracture of shaft of radius, unspecified arm, initial encounter for	ICD-10-CM	Diagnosis
	open fracture type IIIA, IIIB, or IIIC		
	Galeazzi's fracture of right radius, initial encounter for closed fracture	ICD-10-CM	Diagnosis
	Galeazzi's fracture of right radius, initial encounter for open fracture type I or II	ICD-10-CM	Diagnosis
352.3/1C	Galeazzi's fracture of right radius, initial encounter for open fracture type IIIA, IIIB, or IIIC	ICD-10-CM	Diagnosis
S52.372A	Galeazzi's fracture of left radius, initial encounter for closed fracture	ICD-10-CM	Diagnosis
232.372.3			



Code	Description	Code Type	Code Category
S52.372B	Galeazzi's fracture of left radius, initial encounter for open fracture type I or II	ICD-10-CM	Diagnosis
S52.372C	Galeazzi's fracture of left radius, initial encounter for open fracture type IIIA, IIIB, or IIIC	ICD-10-CM	Diagnosis
	Galeazzi's fracture of unspecified radius, initial encounter for closed fracture	ICD-10-CM	Diagnosis
S52.379B	Galeazzi's fracture of unspecified radius, initial encounter for open fracture type I or II	ICD-10-CM	Diagnosis
	Galeazzi's fracture of unspecified radius, initial encounter for open fracture type IIIA, IIIB, or IIIC	ICD-10-CM	Diagnosis
	Bent bone of right radius, initial encounter for closed fracture	ICD-10-CM	Diagnosis
	Bent bone of right radius, initial encounter for open fracture type I or II	ICD-10-CM	Diagnosis
S52.381C	Bent bone of right radius, initial encounter for open fracture type IIIA, IIIB, or IIIC	ICD-10-CM	Diagnosis
S52.382A	Bent bone of left radius, initial encounter for closed fracture	ICD-10-CM	Diagnosis
S52.382B	Bent bone of left radius, initial encounter for open fracture type I or II	ICD-10-CM	Diagnosis
S52.382C	Bent bone of left radius, initial encounter for open fracture type IIIA, IIIB, or IIIC	ICD-10-CM	Diagnosis
S52.389A	Bent bone of unspecified radius, initial encounter for closed fracture	ICD-10-CM	Diagnosis
S52.389B		ICD-10-CM	Diagnosis
	Bent bone of unspecified radius, initial encounter for open fracture type IIIA, IIIB, or IIIC	ICD-10-CM	Diagnosis
S52.391A	Other fracture of shaft of radius, right arm, initial encounter for closed fracture	ICD-10-CM	Diagnosis
S52.391B	Other fracture of shaft of radius, right arm, initial encounter for open fracture type I or II	ICD-10-CM	Diagnosis
S52.391C	Other fracture of shaft of radius, right arm, initial encounter for open fracture type IIIA, IIIB, or IIIC	ICD-10-CM	Diagnosis
S52.392A	Other fracture of shaft of radius, left arm, initial encounter for closed fracture	ICD-10-CM	Diagnosis
	Other fracture of shaft of radius, left arm, initial encounter for open fracture type I or II	ICD-10-CM	Diagnosis
S52.392C	Other fracture of shaft of radius, left arm, initial encounter for open fracture type IIIA, IIIB,	ICD-10-CM	Diagnosis
	or IIIC		-
	Other fracture of shaft of radius, unspecified arm, initial encounter for closed fracture	ICD-10-CM	Diagnosis
S52.399B	Other fracture of shaft of radius, unspecified arm, initial encounter for open fracture type I or II	ICD-10-CM	Diagnosis
S52.399C	Other fracture of shaft of radius, unspecified arm, initial encounter for open fracture type IIIA, IIIB, or IIIC	ICD-10-CM	Diagnosis
S52.501A	Unspecified fracture of the lower end of right radius, initial encounter for closed fracture	ICD-10-CM	Diagnosis
S52.501B	Unspecified fracture of the lower end of right radius, initial encounter for open fracture	ICD-10-CM	Diagnosis
\$52.501C	type I or II Unspecified fracture of the lower end of right radius, initial encounter for open fracture	ICD-10-CM	Diagnosis
	type IIIA, IIIB, or IIIC Unspecified fracture of the lower end of left radius, initial encounter for closed fracture	ICD-10-CM	Diagnosis
			-
S52.502B	Unspecified fracture of the lower end of left radius, initial encounter for open fracture type I or II	ICD-10-CM	Diagnosis
\$52.502C	Unspecified fracture of the lower end of left radius, initial encounter for open fracture type IIIA, IIIB, or IIIC	ICD-10-CM	Diagnosis



Code	Description	Code Type	Code Category
S52.509A	Unspecified fracture of the lower end of unspecified radius, initial encounter for closed	ICD-10-CM	Diagnosis
S52.509B	fracture Unspecified fracture of the lower end of unspecified radius, initial encounter for open	ICD-10-CM	Diagnosis
332.3090	fracture type I or II		Diagnosis
S52.509C	Unspecified fracture of the lower end of unspecified radius, initial encounter for open	ICD-10-CM	Diagnosis
	fracture type IIIA, IIIB, or IIIC		
S52.511A	Displaced fracture of right radial styloid process, initial encounter for closed fracture	ICD-10-CM	Diagnosis
S52.511B	Displaced fracture of right radial styloid process, initial encounter for open fracture type I	ICD-10-CM	Diagnosis
	orll		-
S52.511C		ICD-10-CM	Diagnosis
S52.512A	IIIA, IIIB, or IIIC Displaced fracture of left radial styloid process, initial encounter for closed fracture	ICD-10-CM	Diagnosis
552.512/(Diagnosis
S52.512B	Displaced fracture of left radial styloid process, initial encounter for open fracture type I or	ICD-10-CM	Diagnosis
552 5120	 Displaced fracture of left radial styleid process, initial encounter for open fracture type		Diagnosis
S52.512C	Displaced fracture of left radial styloid process, initial encounter for open fracture type IIIA, IIIB, or IIIC	ICD-10-CM	Diagnosis
S52.513A		ICD-10-CM	Diagnosis
	fracture		
S52.513B	Displaced fracture of unspecified radial styloid process, initial encounter for open fracture	ICD-10-CM	Diagnosis
S52.513C	type I or II Displaced fracture of unspecified radial styloid process, initial encounter for open fracture	ICD-10-CM	Diagnosis
	type IIIA, IIIB, or IIIC		
S52.514A	Nondisplaced fracture of right radial styloid process, initial encounter for closed fracture	ICD-10-CM	Diagnosis
S52 51/B	Nondisplaced fracture of right radial styloid process, initial encounter for open fracture	ICD-10-CM	Diagnosis
332.3140	type I or II		Diagnosis
S52.514C	Nondisplaced fracture of right radial styloid process, initial encounter for open fracture	ICD-10-CM	Diagnosis
	type IIIA, IIIB, or IIIC		.
\$52.515A	Nondisplaced fracture of left radial styloid process, initial encounter for closed fracture	ICD-10-CM	Diagnosis
S52.515B	Nondisplaced fracture of left radial styloid process, initial encounter for open fracture type	ICD-10-CM	Diagnosis
	lorll		-
S52.515C	Nondisplaced fracture of left radial styloid process, initial encounter for open fracture type	ICD-10-CM	Diagnosis
S52.516A	IIIA, IIIB, or IIIC Nondisplaced fracture of unspecified radial styloid process, initial encounter for closed	ICD-10-CM	Diagnosis
552.510/(fracture		Diagnosis
S52.516B	Nondisplaced fracture of unspecified radial styloid process, initial encounter for open	ICD-10-CM	Diagnosis
653 5460	fracture type I or II		D
\$52.516C	Nondisplaced fracture of unspecified radial styloid process, initial encounter for open fracture type IIIA, IIIB, or IIIC	ICD-10-CM	Diagnosis
S52.521A	Torus fracture of lower end of right radius, initial encounter for closed fracture	ICD-10-CM	Diagnosis
	Torus fracture of lower end of left radius, initial encounter for closed fracture	ICD-10-CM	Diagnosis
S52.529A	Torus fracture of lower end of unspecified radius, initial encounter for closed fracture	ICD-10-CM	Diagnosis
557 521 4	Colles' fracture of right radius, initial encounter for closed fracture		Diagnosis
332.331A	Cones macture of fight radius, initial encounter for closed fidelule	ICD-10-CM	DIAGHOSIS



Code	Description	Code Type	Code Category
	Colles' fracture of right radius, initial encounter for open fracture type I or II	ICD-10-CM	Diagnosis
S52.531C	Colles' fracture of right radius, initial encounter for open fracture type IIIA, IIIB, or IIIC	ICD-10-CM	Diagnosis
S52 532A	Colles' fracture of left radius, initial encounter for closed fracture	ICD-10-CM	Diagnosis
	Colles' fracture of left radius, initial encounter for open fracture type I or II	ICD-10-CM	Diagnosis
	Colles' fracture of left radius, initial encounter for open fracture type IIIA, IIIB, or IIIC	ICD-10-CM	Diagnosis
S52.539A	Colles' fracture of unspecified radius, initial encounter for closed fracture	ICD-10-CM	Diagnosis
S52.539B	Colles' fracture of unspecified radius, initial encounter for open fracture type I or II	ICD-10-CM	Diagnosis
S52.539C	Colles' fracture of unspecified radius, initial encounter for open fracture type IIIA, IIIB, or	ICD-10-CM	Diagnosis
SE2 E11A	IIIC Smith's fracture of right radius, initial ensaunter for closed fracture		Diagnosis
	Smith's fracture of right radius, initial encounter for closed fracture Smith's fracture of right radius, initial encounter for open fracture type I or II	ICD-10-CM ICD-10-CM	Diagnosis
	Smith's fracture of right radius, initial encounter for open fracture type IIIA, IIIB, or IIIC	ICD-10-CIVI	Diagnosis Diagnosis
352.541C	Siniti's nacture of right faulus, initial encounter for open nacture type inA, inb, of inc		Diagnosis
S52.542A	Smith's fracture of left radius, initial encounter for closed fracture	ICD-10-CM	Diagnosis
	Smith's fracture of left radius, initial encounter for open fracture type I or II	ICD-10-CM	Diagnosis
	Smith's fracture of left radius, initial encounter for open fracture type IIIA, IIIB, or IIIC	ICD-10-CM	Diagnosis
			-
	Smith's fracture of unspecified radius, initial encounter for closed fracture	ICD-10-CM	Diagnosis
S52.549B	Smith's fracture of unspecified radius, initial encounter for open fracture type I or II	ICD-10-CM	Diagnosis
	Carith is furching of upper siting and up initial approximates for even functions to be ULA. ULD or		Diagraphia
352.549C	Smith's fracture of unspecified radius, initial encounter for open fracture type IIIA, IIIB, or IIIC	ICD-10-CM	Diagnosis
S52 551A	Other extraarticular fracture of lower end of right radius, initial encounter for closed	ICD-10-CM	Diagnosis
332.331A	fracture		Diagnosis
S52.551B	Other extraarticular fracture of lower end of right radius, initial encounter for open	ICD-10-CM	Diagnosis
	fracture type I or II		0
S52.551C	Other extraarticular fracture of lower end of right radius, initial encounter for open	ICD-10-CM	Diagnosis
	fracture type IIIA, IIIB, or IIIC		
S52.552A	Other extraarticular fracture of lower end of left radius, initial encounter for closed	ICD-10-CM	Diagnosis
	fracture		D
S52.552B	Other extraarticular fracture of lower end of left radius, initial encounter for open fracture	ICD-10-CM	Diagnosis
S52 552C	type I or II Other extraarticular fracture of lower end of left radius, initial encounter for open fracture		Diagnosis
352.5520	type IIIA, IIIB, or IIIC		Diagnosis
S52.559A	Other extraarticular fracture of lower end of unspecified radius, initial encounter for	ICD-10-CM	Diagnosis
	closed fracture		0
S52.559B		ICD-10-CM	Diagnosis
	fracture type I or II		
S52.559C	Other extraarticular fracture of lower end of unspecified radius, initial encounter for open	ICD-10-CM	Diagnosis
	fracture type IIIA, IIIB, or IIIC		
	Barton's fracture of right radius, initial encounter for closed fracture	ICD-10-CM	Diagnosis
	Barton's fracture of right radius, initial encounter for open fracture type I or II	ICD-10-CM	Diagnosis
S52.561C	Barton's fracture of right radius, initial encounter for open fracture type IIIA, IIIB, or IIIC	ICD-10-CM	Diagnosis



Code	Description	Code Tunc	Code Catagory
Code	Description Barton's fracture of left radius, initial encounter for closed fracture	Code Type ICD-10-CM	Code Category Diagnosis
	Barton's fracture of left radius, initial encounter for open fracture type I or II	ICD-10-CM	Diagnosis
	Barton's fracture of left radius, initial encounter for open fracture type IIIA, IIIB, or IIIC	ICD-10-CM	Diagnosis
	· · · · · · · · · · · · · · · · · · ·		
S52.569A	Barton's fracture of unspecified radius, initial encounter for closed fracture	ICD-10-CM	Diagnosis
S52.569B	Barton's fracture of unspecified radius, initial encounter for open fracture type I or II	ICD-10-CM	Diagnosis
S52.569C	Barton's fracture of unspecified radius, initial encounter for open fracture type IIIA, IIIB, or	ICD-10-CM	Diagnosis
\$52.571A	Other intraarticular fracture of lower end of right radius, initial encounter for closed	ICD-10-CM	Diagnosis
CE3 E71D	fracture Other intraarticular fracture of lower end of right radius, initial encounter for open		Diagnosis
332.371D	fracture type I or II	ICD-10-CM	Diagnosis
S52 571C	Other intraarticular fracture of lower end of right radius, initial encounter for open	ICD-10-CM	Diagnosis
002.07 10	fracture type IIIA, IIIB, or IIIC		Diagnosis
S52.572A	Other intraarticular fracture of lower end of left radius, initial encounter for closed	ICD-10-CM	Diagnosis
	fracture		-
S52.572B	Other intraarticular fracture of lower end of left radius, initial encounter for open fracture	ICD-10-CM	Diagnosis
	type I or II		
S52.572C	Other intraarticular fracture of lower end of left radius, initial encounter for open fracture	ICD-10-CM	Diagnosis
CE2 E704	type IIIA, IIIB, or IIIC		. .
S52.579A	Other intraarticular fracture of lower end of unspecified radius, initial encounter for closed	ICD-10-CM	Diagnosis
552 570B	fracture Other intraarticular fracture of lower end of unspecified radius, initial encounter for open	ICD-10-CM	Diagnosis
352.5750	fracture type I or II		Diagnosis
S52.579C	Other intraarticular fracture of lower end of unspecified radius, initial encounter for open	ICD-10-CM	Diagnosis
	fracture type IIIA, IIIB, or IIIC		0
S52.591A	Other fractures of lower end of right radius, initial encounter for closed fracture	ICD-10-CM	Diagnosis
S52.591B	Other fractures of lower end of right radius, initial encounter for open fracture type I or II	ICD-10-CM	Diagnosis
S52.591C	Other fractures of lower end of right radius, initial encounter for open fracture type IIIA,	ICD-10-CM	Diagnosis
	IIIB, or IIIC		Diagnasia
	Other fractures of lower end of left radius, initial encounter for closed fracture Other fractures of lower end of left radius, initial encounter for open fracture type I or II	ICD-10-CM ICD-10-CM	Diagnosis Diagnosis
332.3920	other mactures of lower end of left radius, initial encounter for open macture type for in		Diagnosis
S52.592C	Other fractures of lower end of left radius, initial encounter for open fracture type IIIA,	ICD-10-CM	Diagnosis
	lilB, or lilC		
S52.599A	Other fractures of lower end of unspecified radius, initial encounter for closed fracture	ICD-10-CM	Diagnosis
S52.599B	Other fractures of lower end of unspecified radius, initial encounter for open fracture type	ICD-10-CM	Diagnosis
	lor II		
S52.599C	Other fractures of lower end of unspecified radius, initial encounter for open fracture type	ICD-10-CM	Diagnosis
557 601 4	IIIA, IIIB, or IIIC Unspecified fracture of lower end of right ulna, initial encounter for closed fracture		Diagnosis
22700TA	onspectied macture of lower end of right unita, initial encounter for closed ifacture	ICD-10-CM	Diagnosis
S52.601B	Unspecified fracture of lower end of right ulna, initial encounter for open fracture type I or	ICD-10-CM	Diagnosis
			-0



Code	Description	Code Type	Code Category
S52.601C	Unspecified fracture of lower end of right ulna, initial encounter for open fracture type	ICD-10-CM	Diagnosis
	IIIA, IIIB, or IIIC		
S52.602A		ICD-10-CM	Diagnosis
S52.602B	Unspecified fracture of lower end of left ulna, initial encounter for open fracture type I or	ICD-10-CM	Diagnosis
652 6026	 Unan exified freeture of lower and of left when initial encounter for even freeture twee UIA		Diagraphia
552.602C	Unspecified fracture of lower end of left ulna, initial encounter for open fracture type IIIA,	ICD-10-CM	Diagnosis
552 6004	IIIB, or IIIC Unspecified fracture of lower end of unspecified ulna, initial encounter for closed fracture	ICD-10-CM	Diagnosis
332.00 <i>3</i> A	onspecified fracture of lower end of unspecified unita, initial encounter for closed fracture		Diagnosis
S52.609B	Unspecified fracture of lower end of unspecified ulna, initial encounter for open fracture	ICD-10-CM	Diagnosis
	type I or II		
S52.609C	Unspecified fracture of lower end of unspecified ulna, initial encounter for open fracture	ICD-10-CM	Diagnosis
	type IIIA, IIIB, or IIIC		
S52.611A	Displaced fracture of right ulna styloid process, initial encounter for closed fracture	ICD-10-CM	Diagnosis
S52.611B		ICD-10-CM	Diagnosis
652 6440			5
\$52.611C	Displaced fracture of right ulna styloid process, initial encounter for open fracture type	ICD-10-CM	Diagnosis
S52.612A	IIIA, IIIB, or IIIC Displaced fracture of left ulna styloid process, initial encounter for closed fracture	ICD-10-CM	Diagnosis
332.012A	Displaced macture of left unit a styloid process, initial encounter for closed macture		Diagnosis
S52.612B	Displaced fracture of left ulna styloid process, initial encounter for open fracture type I or	ICD-10-CM	Diagnosis
S52.612C	Displaced fracture of left ulna styloid process, initial encounter for open fracture type IIIA,	ICD-10-CM	Diagnosis
	IIIB, or IIIC		
S52.613A	Displaced fracture of unspecified ulna styloid process, initial encounter for closed fracture	ICD-10-CM	Diagnosis
S52.613B		ICD-10-CM	Diagnosis
652 6426	type I or II Disclored fractions of upper sified when the laid process initial encounter for even fractions		Diagraphia
552.013C	Displaced fracture of unspecified ulna styloid process, initial encounter for open fracture	ICD-10-CM	Diagnosis
S52 614A	type IIIA, IIIB, or IIIC Nondisplaced fracture of right ulna styloid process, initial encounter for closed fracture	ICD-10-CM	Diagnosis
3 52.014A			Diagnosis
S52.614B	Nondisplaced fracture of right ulna styloid process, initial encounter for open fracture type	ICD-10-CM	Diagnosis
	lorll		0
S52.614C	Nondisplaced fracture of right ulna styloid process, initial encounter for open fracture type	ICD-10-CM	Diagnosis
	IIIA, IIIB, or IIIC		
S52.615A	Nondisplaced fracture of left ulna styloid process, initial encounter for closed fracture	ICD-10-CM	Diagnosis
S52.615B	Nondisplaced fracture of left ulna styloid process, initial encounter for open fracture type I	ICD-10-CM	Diagnosis
552 6150	or II Nondianlaged fracture of left upg styleid process, initial encounter for open fracture type		Diagnosis
327012C	Nondisplaced fracture of left ulna styloid process, initial encounter for open fracture type IIIA, IIIB, or IIIC	ICD-10-CM	Diagnosis
\$52 6164	Nondisplaced fracture of unspecified ulna styloid process, initial encounter for closed	ICD-10-CM	Diagnosis
332.010A	fracture		2102110313
S52.616B	Nondisplaced fracture of unspecified ulna styloid process, initial encounter for open	ICD-10-CM	Diagnosis
	fracture type I or II		-



Code	Description	Code Type	Code Category
	Nondisplaced fracture of unspecified ulna styloid process, initial encounter for open	ICD-10-CM	Diagnosis
332.010C	fracture type IIIA, IIIB, or IIIC		Diagnosis
S52 621A	Torus fracture of lower end of right ulna, initial encounter for closed fracture	ICD-10-CM	Diagnosis
	Torus fracture of lower end of left ulna, initial encounter for closed fracture	ICD-10-CM	Diagnosis
	Torus fracture of lower end of unspecified ulna, initial encounter for closed fracture	ICD-10-CM	Diagnosis
332.02 <i>3</i> A	Totas nactare of lower cha of anspecifica ana, initial cheoditer for closed nactare		Diagnosis
S52.691A	Other fracture of lower end of right ulna, initial encounter for closed fracture	ICD-10-CM	Diagnosis
	Other fracture of lower end of right ulna, initial encounter for open fracture type I or II	ICD-10-CM	Diagnosis
S52.691C	Other fracture of lower end of right ulna, initial encounter for open fracture type IIIA, IIIB,	ICD-10-CM	Diagnosis
	or IIIC		
S52.692A	Other fracture of lower end of left ulna, initial encounter for closed fracture	ICD-10-CM	Diagnosis
	Other fracture of lower end of left ulna, initial encounter for open fracture type I or II	ICD-10-CM	Diagnosis
			0
S52.692C	Other fracture of lower end of left ulna, initial encounter for open fracture type IIIA, IIIB,	ICD-10-CM	Diagnosis
	or IIIC		-
S52.699A	Other fracture of lower end of unspecified ulna, initial encounter for closed fracture	ICD-10-CM	Diagnosis
S52.699B	Other fracture of lower end of unspecified ulna, initial encounter for open fracture type I	ICD-10-CM	Diagnosis
	or II		
S52.699C	Other fracture of lower end of unspecified ulna, initial encounter for open fracture type	ICD-10-CM	Diagnosis
	IIIA, IIIB, or IIIC		
S52.90XA	Unspecified fracture of unspecified forearm, initial encounter for closed fracture	ICD-10-CM	Diagnosis
S52.90XB	Unspecified fracture of unspecified forearm, initial encounter for open fracture type I or II	ICD-10-CM	Diagnosis
S52.90XC	Unspecified fracture of unspecified forearm, initial encounter for open fracture type IIIA,	ICD-10-CM	Diagnosis
	IIIB, or IIIC		
	Unspecified fracture of right forearm, initial encounter for closed fracture	ICD-10-CM	Diagnosis
S52.91XB	Unspecified fracture of right forearm, initial encounter for open fracture type I or II	ICD-10-CM	Diagnosis
S52.91XC	Unspecified fracture of right forearm, initial encounter for open fracture type IIIA, IIIB, or	ICD-10-CM	Diagnosis
	IIIC		
	Unspecified fracture of left forearm, initial encounter for closed fracture	ICD-10-CM	Diagnosis
S52.92XB	Unspecified fracture of left forearm, initial encounter for open fracture type I or II	ICD-10-CM	Diagnosis
S52.92XC	Unspecified fracture of left forearm, initial encounter for open fracture type IIIA, IIIB, or	ICD-10-CM	Diagnosis
	IIIC		
S59.001A		ICD-10-CM	Diagnosis
	fracture		
S59.002A	Unspecified physeal fracture of lower end of ulna, left arm, initial encounter for closed	ICD-10-CM	Diagnosis
	fracture		
S59.009A	Unspecified physeal fracture of lower end of ulna, unspecified arm, initial encounter for	ICD-10-CM	Diagnosis
	closed fracture		
S59.011A	Salter-Harris Type I physeal fracture of lower end of ulna, right arm, initial encounter for	ICD-10-CM	Diagnosis
CE0 040 -	closed fracture		5
S59.012A	Salter-Harris Type I physeal fracture of lower end of ulna, left arm, initial encounter for	ICD-10-CM	Diagnosis
	closed fracture		



Code	Description	Code Type	Code Category
S59.019A		ICD-10-CM	Diagnosis
	encounter for closed fracture		0
S59.021A	Salter-Harris Type II physeal fracture of lower end of ulna, right arm, initial encounter for	ICD-10-CM	Diagnosis
	closed fracture		
S59.022A	Salter-Harris Type II physeal fracture of lower end of ulna, left arm, initial encounter for	ICD-10-CM	Diagnosis
	closed fracture		
S59.029A	Salter-Harris Type II physeal fracture of lower end of ulna, unspecified arm, initial	ICD-10-CM	Diagnosis
	encounter for closed fracture		
S59.031A	Salter-Harris Type III physeal fracture of lower end of ulna, right arm, initial encounter for	ICD-10-CM	Diagnosis
	closed fracture		
S59.032A	Salter-Harris Type III physeal fracture of lower end of ulna, left arm, initial encounter for	ICD-10-CM	Diagnosis
	closed fracture		
S59.039A	Salter-Harris Type III physeal fracture of lower end of ulna, unspecified arm, initial	ICD-10-CM	Diagnosis
	encounter for closed fracture		
S59.041A	Salter-Harris Type IV physeal fracture of lower end of ulna, right arm, initial encounter for	ICD-10-CM	Diagnosis
	closed fracture		
S59.042A	Salter-Harris Type IV physeal fracture of lower end of ulna, left arm, initial encounter for	ICD-10-CM	Diagnosis
	closed fracture		
S59.049A	Salter-Harris Type IV physeal fracture of lower end of ulna, unspecified arm, initial	ICD-10-CM	Diagnosis
	encounter for closed fracture		
S59.091A	Other physeal fracture of lower end of ulna, right arm, initial encounter for closed fracture	ICD-10-CM	Diagnosis
S59.092A	Other physeal fracture of lower end of ulna, left arm, initial encounter for closed fracture	ICD-10-CM	Diagnosis
			Diamaria
559.099A	Other physeal fracture of lower end of ulna, unspecified arm, initial encounter for closed	ICD-10-CM	Diagnosis
CEO 101 A	fracture		Diamania
559.101A	Unspecified physeal fracture of upper end of radius, right arm, initial encounter for closed	ICD-10-CM	Diagnosis
550 1024	fracture		Diagnosis
559.10ZA	Unspecified physeal fracture of upper end of radius, left arm, initial encounter for closed fracture	ICD-10-CM	Diagnosis
550 1004	Unspecified physeal fracture of upper end of radius, unspecified arm, initial encounter for		Diagnosis
339.109A	closed fracture		Diagnosis
S20 1110	Salter-Harris Type I physeal fracture of upper end of radius, right arm, initial encounter for		Diagnosis
3 33.111A	closed fracture		Diagnosis
S59 112A	Salter-Harris Type I physeal fracture of upper end of radius, left arm, initial encounter for	ICD-10-CM	Diagnosis
00001112/(closed fracture		Diagnosis
S59,119A	Salter-Harris Type I physeal fracture of upper end of radius, unspecified arm, initial	ICD-10-CM	Diagnosis
000122071	encounter for closed fracture		2108.10010
S59.121A	Salter-Harris Type II physeal fracture of upper end of radius, right arm, initial encounter for	ICD-10-CM	Diagnosis
	closed fracture		
S59.122A	Salter-Harris Type II physeal fracture of upper end of radius, left arm, initial encounter for	ICD-10-CM	Diagnosis
	closed fracture	· ·	0
S59.129A	Salter-Harris Type II physeal fracture of upper end of radius, unspecified arm, initial	ICD-10-CM	Diagnosis
	encounter for closed fracture		J.
S59.131A	Salter-Harris Type III physeal fracture of upper end of radius, right arm, initial encounter	ICD-10-CM	Diagnosis
	for closed fracture		



Code	Description	Code Type	Code Category
	Salter-Harris Type III physeal fracture of upper end of radius, left arm, initial encounter for		Diagnosis
	closed fracture		
S59.139A	Salter-Harris Type III physeal fracture of upper end of radius, unspecified arm, initial	ICD-10-CM	Diagnosis
	encounter for closed fracture		
S59.141A	Salter-Harris Type IV physeal fracture of upper end of radius, right arm, initial encounter	ICD-10-CM	Diagnosis
	for closed fracture		
S59.142A	Salter-Harris Type IV physeal fracture of upper end of radius, left arm, initial encounter for	ICD-10-CM	Diagnosis
CEO 4 40 4	closed fracture		. .
559.149A	Salter-Harris Type IV physeal fracture of upper end of radius, unspecified arm, initial	ICD-10-CM	Diagnosis
550 101 1	encounter for closed fracture Other physeal fracture of upper end of radius, right arm, initial encounter for closed	ICD-10-CM	Diagnosis
555.151A	fracture		Diagnosis
S59 192A	Other physeal fracture of upper end of radius, left arm, initial encounter for closed	ICD-10-CM	Diagnosis
0001102/1	fracture		Diagnosis
S59.199A	Other physeal fracture of upper end of radius, unspecified arm, initial encounter for closed	ICD-10-CM	Diagnosis
	fracture		C C
S59.201A	Unspecified physeal fracture of lower end of radius, right arm, initial encounter for closed	ICD-10-CM	Diagnosis
	fracture		
S59.202A	Unspecified physeal fracture of lower end of radius, left arm, initial encounter for closed	ICD-10-CM	Diagnosis
	fracture		
S59.209A	Unspecified physeal fracture of lower end of radius, unspecified arm, initial encounter for	ICD-10-CM	Diagnosis
	closed fracture		.
S59.211A	Salter-Harris Type I physeal fracture of lower end of radius, right arm, initial encounter for	ICD-10-CM	Diagnosis
550 2124	closed fracture Salter-Harris Type I physeal fracture of lower end of radius, left arm, initial encounter for	ICD-10-CM	Diagnosis
339.ZIZA	closed fracture		Diagnosis
S59 219A	Salter-Harris Type I physeal fracture of lower end of radius, unspecified arm, initial	ICD-10-CM	Diagnosis
000121071	encounter for closed fracture		Diagnosis
S59.221A	Salter-Harris Type II physeal fracture of lower end of radius, right arm, initial encounter for	ICD-10-CM	Diagnosis
	closed fracture		-
S59.222A	Salter-Harris Type II physeal fracture of lower end of radius, left arm, initial encounter for	ICD-10-CM	Diagnosis
	closed fracture		
S59.229A		ICD-10-CM	Diagnosis
	encounter for closed fracture		
S59.231A	Salter-Harris Type III physeal fracture of lower end of radius, right arm, initial encounter	ICD-10-CM	Diagnosis
650 2224	for closed fracture		Diagraphia
559.232A	Salter-Harris Type III physeal fracture of lower end of radius, left arm, initial encounter for closed fracture	ICD-10-CIVI	Diagnosis
550 2300	Salter-Harris Type III physeal fracture of lower end of radius, unspecified arm, initial	ICD-10-CM	Diagnosis
333.233A	encounter for closed fracture		Diagnosis
S59.241A	Salter-Harris Type IV physeal fracture of lower end of radius, right arm, initial encounter	ICD-10-CM	Diagnosis
	for closed fracture		
S59.242A	Salter-Harris Type IV physeal fracture of lower end of radius, left arm, initial encounter for	ICD-10-CM	Diagnosis
	closed fracture		
S59.249A	Salter-Harris Type IV physeal fracture of lower end of radius, unspecified arm, initial	ICD-10-CM	Diagnosis
	encounter for closed fracture		



Code	Description	Code Type	Code Category
S59.291A	Other physeal fracture of lower end of radius, right arm, initial encounter for closed	ICD-10-CM	Diagnosis
	fracture		-
S59.292A	Other physeal fracture of lower end of radius, left arm, initial encounter for closed fracture	ICD-10-CM	Diagnosis
S59.299A	Other physeal fracture of lower end of radius, unspecified arm, initial encounter for closed fracture	ICD-10-CM	Diagnosis
\$72.001A	Fracture of unspecified part of neck of right femur, initial encounter for closed fracture	ICD-10-CM	Diagnosis
S72.001B	Fracture of unspecified part of neck of right femur, initial encounter for open fracture type I or II	ICD-10-CM	Diagnosis
\$72.001C	Fracture of unspecified part of neck of right femur, initial encounter for open fracture type IIIA, IIIB, or IIIC	ICD-10-CM	Diagnosis
S72.002A	Fracture of unspecified part of neck of left femur, initial encounter for closed fracture	ICD-10-CM	Diagnosis
S72.002B	Fracture of unspecified part of neck of left femur, initial encounter for open fracture type I or II	ICD-10-CM	Diagnosis
S72.002C	Fracture of unspecified part of neck of left femur, initial encounter for open fracture type IIIA, IIIB, or IIIC	ICD-10-CM	Diagnosis
S72.009A	Fracture of unspecified part of neck of unspecified femur, initial encounter for closed fracture	ICD-10-CM	Diagnosis
S72.009B	Fracture of unspecified part of neck of unspecified femur, initial encounter for open fracture type I or II	ICD-10-CM	Diagnosis
S72.009C	Fracture of unspecified part of neck of unspecified femur, initial encounter for open fracture type IIIA, IIIB, or IIIC	ICD-10-CM	Diagnosis
S72.011A		ICD-10-CM	Diagnosis
S72.011B	Unspecified intracapsular fracture of right femur, initial encounter for open fracture type I or II	ICD-10-CM	Diagnosis
S72.011C	Unspecified intracapsular fracture of right femur, initial encounter for open fracture type IIIA, IIIB, or IIIC	ICD-10-CM	Diagnosis
S72.012A	Unspecified intracapsular fracture of left femur, initial encounter for closed fracture	ICD-10-CM	Diagnosis
S72.012B	Unspecified intracapsular fracture of left femur, initial encounter for open fracture type I or II	ICD-10-CM	Diagnosis
S72.012C	Unspecified intracapsular fracture of left femur, initial encounter for open fracture type IIIA, IIIB, or IIIC	ICD-10-CM	Diagnosis
S72.019A	InA, InB, of InC Unspecified intracapsular fracture of unspecified femur, initial encounter for closed fracture	ICD-10-CM	Diagnosis
S72.019B		ICD-10-CM	Diagnosis
S72.019C	Unspecified intracapsular fracture of unspecified femur, initial encounter for open fracture type IIIA, IIIB, or IIIC	ICD-10-CM	Diagnosis
S72.021A	Displaced fracture of epiphysis (separation) (upper) of right femur, initial encounter for closed fracture	ICD-10-CM	Diagnosis
S72.021B	Displaced fracture of epiphysis (separation) (upper) of right femur, initial encounter for open fracture type I or II	ICD-10-CM	Diagnosis



Code	Description	Code Type	Code Category
	Displaced fracture of epiphysis (separation) (upper) of right femur, initial encounter for	ICD-10-CM	Diagnosis
0/ 1/0 1 10	open fracture type IIIA, IIIB, or IIIC		2.0.8.10010
S72.022A	Displaced fracture of epiphysis (separation) (upper) of left femur, initial encounter for	ICD-10-CM	Diagnosis
	closed fracture		0
S72.022B	Displaced fracture of epiphysis (separation) (upper) of left femur, initial encounter for	ICD-10-CM	Diagnosis
	open fracture type I or II		
S72.022C	Displaced fracture of epiphysis (separation) (upper) of left femur, initial encounter for	ICD-10-CM	Diagnosis
	open fracture type IIIA, IIIB, or IIIC		
S72.023A	Displaced fracture of epiphysis (separation) (upper) of unspecified femur, initial encounter	ICD-10-CM	Diagnosis
	for closed fracture		
S72.023B	Displaced fracture of epiphysis (separation) (upper) of unspecified femur, initial encounter	ICD-10-CM	Diagnosis
	for open fracture type I or II		
S72.023C	Displaced fracture of epiphysis (separation) (upper) of unspecified femur, initial encounter	ICD-10-CM	Diagnosis
	for open fracture type IIIA, IIIB, or IIIC		
S72.024A	Nondisplaced fracture of epiphysis (separation) (upper) of right femur, initial encounter	ICD-10-CM	Diagnosis
	for closed fracture		
S72.024B	Nondisplaced fracture of epiphysis (separation) (upper) of right femur, initial encounter	ICD-10-CM	Diagnosis
	for open fracture type I or II		
S72.024C	Nondisplaced fracture of epiphysis (separation) (upper) of right femur, initial encounter	ICD-10-CM	Diagnosis
	for open fracture type IIIA, IIIB, or IIIC		
S72.025A	Nondisplaced fracture of epiphysis (separation) (upper) of left femur, initial encounter for	ICD-10-CM	Diagnosis
	closed fracture		.
S72.025B	Nondisplaced fracture of epiphysis (separation) (upper) of left femur, initial encounter for	ICD-10-CM	Diagnosis
672 0250	open fracture type I or II		Dia ana ala
S72.025C	Nondisplaced fracture of epiphysis (separation) (upper) of left femur, initial encounter for	ICD-10-CM	Diagnosis
572 0264	open fracture type IIIA, IIIB, or IIIC		Diagnosis
572.020A	Nondisplaced fracture of epiphysis (separation) (upper) of unspecified femur, initial	ICD-10-CM	Diagnosis
S72.026B	encounter for closed fracture Nondisplaced fracture of epiphysis (separation) (upper) of unspecified femur, initial	ICD-10-CM	Diagnosis
372.0200	encounter for open fracture type I or II		Diagnosis
\$72 0260	Nondisplaced fracture of epiphysis (separation) (upper) of unspecified femur, initial	ICD-10-CM	Diagnosis
372.0200	encounter for open fracture type IIIA, IIIB, or IIIC		Diagnosis
S72.031A		ICD-10-CM	Diagnosis
S72.031R	Displaced midcervical fracture of right femur, initial encounter for open fracture type I or II		Diagnosis
0,2:0010			Diagnosis
S72.031C	Displaced midcervical fracture of right femur, initial encounter for open fracture type IIIA,	ICD-10-CM	Diagnosis
	liiB, or liiC		
S72.032A	Displaced midcervical fracture of left femur, initial encounter for closed fracture	ICD-10-CM	Diagnosis
S72.032B	Displaced midcervical fracture of left femur, initial encounter for open fracture type I or II	ICD-10-CM	Diagnosis
	· · · · · · · · · · · · · · · · · · ·		
S72.032C	Displaced midcervical fracture of left femur, initial encounter for open fracture type IIIA,	ICD-10-CM	Diagnosis
	IIIB, or IIIC		-
S72.033A	•	ICD-10-CM	Diagnosis
			-
S72.033B	Displaced midcervical fracture of unspecified femur, initial encounter for open fracture	ICD-10-CM	Diagnosis
	type I or II		



Code	Description	Code Type	Code Category
\$72.033C	Displaced midcervical fracture of unspecified femur, initial encounter for open fracture type IIIA, IIIB, or IIIC	ICD-10-CM	Diagnosis
S72.034A	Nondisplaced midcervical fracture of right femur, initial encounter for closed fracture	ICD-10-CM	Diagnosis
S72.034B	Nondisplaced midcervical fracture of right femur, initial encounter for open fracture type I or II	ICD-10-CM	Diagnosis
S72.034C	Nondisplaced midcervical fracture of right femur, initial encounter for open fracture type IIIA, IIIB, or IIIC	ICD-10-CM	Diagnosis
S72.035A	Nondisplaced midcervical fracture of left femur, initial encounter for closed fracture	ICD-10-CM	Diagnosis
S72.035B	Nondisplaced midcervical fracture of left femur, initial encounter for open fracture type I or II	ICD-10-CM	Diagnosis
S72.035C	Nondisplaced midcervical fracture of left femur, initial encounter for open fracture type IIIA, IIIB, or IIIC	ICD-10-CM	Diagnosis
S72.036A	Nondisplaced midcervical fracture of unspecified femur, initial encounter for closed	ICD-10-CM	Diagnosis
S72.036B		ICD-10-CM	Diagnosis
S72.036C	type I or II Nondisplaced midcervical fracture of unspecified femur, initial encounter for open fracture	ICD-10-CM	Diagnosis
S72.041A	type IIIA, IIIB, or IIIC Displaced fracture of base of neck of right femur, initial encounter for closed fracture	ICD-10-CM	Diagnosis
S72.041B	Displaced fracture of base of neck of right femur, initial encounter for open fracture type I or II	ICD-10-CM	Diagnosis
S72.041C	Displaced fracture of base of neck of right femur, initial encounter for open fracture type	ICD-10-CM	Diagnosis
S72.042A	IIIA, IIIB, or IIIC Displaced fracture of base of neck of left femur, initial encounter for closed fracture	ICD-10-CM	Diagnosis
S72.042B	Displaced fracture of base of neck of left femur, initial encounter for open fracture type I or II	ICD-10-CM	Diagnosis
S72.042C	Displaced fracture of base of neck of left femur, initial encounter for open fracture type	ICD-10-CM	Diagnosis
S72.043A	IIIA, IIIB, or IIIC Displaced fracture of base of neck of unspecified femur, initial encounter for closed	ICD-10-CM	Diagnosis
S72.043B	fracture Displaced fracture of base of neck of unspecified femur, initial encounter for open fracture	ICD-10-CM	Diagnosis
S72.043C	type I or II Displaced fracture of base of neck of unspecified femur, initial encounter for open fracture	ICD-10-CM	Diagnosis
S72.044A	type IIIA, IIIB, or IIIC Nondisplaced fracture of base of neck of right femur, initial encounter for closed fracture	ICD-10-CM	Diagnosis
S72.044B	Nondisplaced fracture of base of neck of right femur, initial encounter for open fracture	ICD-10-CM	Diagnosis
S72.044C	type I or II Nondisplaced fracture of base of neck of right femur, initial encounter for open fracture	ICD-10-CM	Diagnosis
S72.045A	type IIIA, IIIB, or IIIC Nondisplaced fracture of base of neck of left femur, initial encounter for closed fracture	ICD-10-CM	Diagnosis



Code	Description	Code Turc	Code Catagory
S72.045B	Nondisplaced fracture of base of neck of left femur, initial encounter for open fracture	Code Type ICD-10-CM	Code Category Diagnosis
	type I or II		
S72.045C	Nondisplaced fracture of base of neck of left femur, initial encounter for open fracture	ICD-10-CM	Diagnosis
672 0464	type IIIA, IIIB, or IIIC		Diagragaia
S72.046A	Nondisplaced fracture of base of neck of unspecified femur, initial encounter for closed fracture	ICD-10-CM	Diagnosis
S72.046B	Nondisplaced fracture of base of neck of unspecified femur, initial encounter for open	ICD-10-CM	Diagnosis
	fracture type I or II		
S72.046C	Nondisplaced fracture of base of neck of unspecified femur, initial encounter for open fracture type IIIA, IIIB, or IIIC	ICD-10-CM	Diagnosis
S72.051A		ICD-10-CM	Diagnosis
S72.051B	Unspecified fracture of head of right femur, initial encounter for open fracture type I or II	ICD-10-CM	Diagnosis
672.054.0			5
\$72.051C	Unspecified fracture of head of right femur, initial encounter for open fracture type IIIA, IIIB, or IIIC	ICD-10-CM	Diagnosis
S72.052A		ICD-10-CM	Diagnosis
S72.052B	Unspecified fracture of head of left femur, initial encounter for open fracture type I or II	ICD-10-CM	Diagnosis
572 0520	Unspecified fracture of head of left femur, initial encounter for open fracture type IIIA, IIIB,		Diagnosis
372.0320	or IIIC		Diagnosis
S72.059A	Unspecified fracture of head of unspecified femur, initial encounter for closed fracture	ICD-10-CM	Diagnosis
			.
S72.059B	Unspecified fracture of head of unspecified femur, initial encounter for open fracture type I or II	ICD-10-CM	Diagnosis
S72.059C		ICD-10-CM	Diagnosis
	IIIA, IIIB, or IIIC		
S72.061A	Displaced articular fracture of head of right femur, initial encounter for closed fracture	ICD-10-CM	Diagnosis
S72.061B	Displaced articular fracture of head of right femur, initial encounter for open fracture type	ICD-10-CM	Diagnosis
	lorll		0
S72.061C		ICD-10-CM	Diagnosis
S72 062A	IIIA, IIIB, or IIIC Displaced articular fracture of head of left femur, initial encounter for closed fracture	ICD-10-CM	Diagnosis
572.0027			Diagnosis
S72.062B	Displaced articular fracture of head of left femur, initial encounter for open fracture type I	ICD-10-CM	Diagnosis
S72.062C	or II Displaced articular fracture of head of left femur, initial encounter for open fracture type	ICD-10-CM	Diagnosis
372.002C	IIIA, IIIB, or IIIC		Diagnosis
S72.063A		ICD-10-CM	Diagnosis
	fracture		5
S72.063B	Displaced articular fracture of head of unspecified femur, initial encounter for open fracture type I or II	ICD-10-CM	Diagnosis
S72.063C	Displaced articular fracture of head of unspecified femur, initial encounter for open	ICD-10-CM	Diagnosis
	fracture type IIIA, IIIB, or IIIC		-
S72.064A	Nondisplaced articular fracture of head of right femur, initial encounter for closed fracture	ICD-10-CM	Diagnosis



Code	Description	Code Type	Code Category
S72.064B	Nondisplaced articular fracture of head of right femur, initial encounter for open fracture	ICD-10-CM	Diagnosis
S72.064C	type I or II Nondisplaced articular fracture of head of right femur, initial encounter for open fracture type IIIA, IIIB, or IIIC	ICD-10-CM	Diagnosis
S72.065A	Nondisplaced articular fracture of head of left femur, initial encounter for closed fracture	ICD-10-CM	Diagnosis
S72.065B	Nondisplaced articular fracture of head of left femur, initial encounter for open fracture type I or II	ICD-10-CM	Diagnosis
S72.065C	Nondisplaced articular fracture of head of left femur, initial encounter for open fracture type IIIA, IIIB, or IIIC	ICD-10-CM	Diagnosis
S72.066A	Nondisplaced articular fracture of head of unspecified femur, initial encounter for closed fracture	ICD-10-CM	Diagnosis
S72.066B	Nondisplaced articular fracture of head of unspecified femur, initial encounter for open fracture type I or II	ICD-10-CM	Diagnosis
S72.066C	Nondisplaced articular fracture of head of unspecified femur, initial encounter for open fracture type IIIA, IIIB, or IIIC	ICD-10-CM	Diagnosis
S72.091A	Other fracture of head and neck of right femur, initial encounter for closed fracture	ICD-10-CM	Diagnosis
S72.091B	Other fracture of head and neck of right femur, initial encounter for open fracture type I or II	ICD-10-CM	Diagnosis
S72.091C	Other fracture of head and neck of right femur, initial encounter for open fracture type IIIA, IIIB, or IIIC	ICD-10-CM	Diagnosis
S72.092A	Other fracture of head and neck of left femur, initial encounter for closed fracture	ICD-10-CM	Diagnosis
S72.092B	Other fracture of head and neck of left femur, initial encounter for open fracture type I or II	ICD-10-CM	Diagnosis
S72.092C	Other fracture of head and neck of left femur, initial encounter for open fracture type IIIA, IIIB, or IIIC	ICD-10-CM	Diagnosis
S72.099A	Other fracture of head and neck of unspecified femur, initial encounter for closed fracture	ICD-10-CM	Diagnosis
S72.099B	Other fracture of head and neck of unspecified femur, initial encounter for open fracture type I or II	ICD-10-CM	Diagnosis
S72.099C	Other fracture of head and neck of unspecified femur, initial encounter for open fracture type IIIA, IIIB, or IIIC	ICD-10-CM	Diagnosis
S72.101A	Unspecified trochanteric fracture of right femur, initial encounter for closed fracture	ICD-10-CM	Diagnosis
S72.101B	Unspecified trochanteric fracture of right femur, initial encounter for open fracture type I or II	ICD-10-CM	Diagnosis
S72.101C	Unspecified trochanteric fracture of right femur, initial encounter for open fracture type IIIA, IIIB, or IIIC	ICD-10-CM	Diagnosis
\$72.102A	Unspecified trochanteric fracture of left femur, initial encounter for closed fracture	ICD-10-CM	Diagnosis
S72.102B	Unspecified trochanteric fracture of left femur, initial encounter for open fracture type I or II	ICD-10-CM	Diagnosis
S72.102C	Unspecified trochanteric fracture of left femur, initial encounter for open fracture type IIIA, IIIB, or IIIC	ICD-10-CM	Diagnosis
S72.109A	Unspecified trochanteric fracture of unspecified femur, initial encounter for closed fracture	ICD-10-CM	Diagnosis



Code	Description	Code Type	Code Category
S72.109B	Unspecified trochanteric fracture of unspecified femur, initial encounter for open fracture		Diagnosis
	type I or II		
S72.109C	Unspecified trochanteric fracture of unspecified femur, initial encounter for open fracture	ICD-10-CM	Diagnosis
	type IIIA, IIIB, or IIIC		
S72.111A	Displaced fracture of greater trochanter of right femur, initial encounter for closed	ICD-10-CM	Diagnosis
	fracture		
S72.111B	Displaced fracture of greater trochanter of right femur, initial encounter for open fracture	ICD-10-CM	Diagnosis
	type I or II		
S72.111C	Displaced fracture of greater trochanter of right femur, initial encounter for open fracture	ICD-10-CM	Diagnosis
	type IIIA, IIIB, or IIIC		
\$72.112A	Displaced fracture of greater trochanter of left femur, initial encounter for closed fracture	ICD-10-CM	Diagnosis
672 1120	Displaced functions of superturbustic sectors of left formus initial encounter for some functions		Diagnasia
S72.112B	Displaced fracture of greater trochanter of left femur, initial encounter for open fracture	ICD-10-CM	Diagnosis
\$72 1120	type I or II Displaced fracture of greater trochanter of left femur, initial encounter for open fracture	ICD-10-CM	Diagnosis
5/2.1120	type IIIA, IIIB, or IIIC		Diagnosis
S72.113A	Displaced fracture of greater trochanter of unspecified femur, initial encounter for closed	ICD-10-CM	Diagnosis
0/ 1/110/ 1	fracture		2108.10010
S72.113B		ICD-10-CM	Diagnosis
	fracture type I or II		U
S72.113C	Displaced fracture of greater trochanter of unspecified femur, initial encounter for open	ICD-10-CM	Diagnosis
	fracture type IIIA, IIIB, or IIIC		
S72.114A	Nondisplaced fracture of greater trochanter of right femur, initial encounter for closed	ICD-10-CM	Diagnosis
	fracture		
S72.114B	Nondisplaced fracture of greater trochanter of right femur, initial encounter for open	ICD-10-CM	Diagnosis
	fracture type I or II		
S72.114C	Nondisplaced fracture of greater trochanter of right femur, initial encounter for open	ICD-10-CM	Diagnosis
	fracture type IIIA, IIIB, or IIIC		Dia ana sia
\$72.115A	Nondisplaced fracture of greater trochanter of left femur, initial encounter for closed	ICD-10-CM	Diagnosis
S72.115B	fracture Nondisplaced fracture of greater trochanter of left femur, initial encounter for open	ICD-10-CM	Diagnosis
572.1150	fracture type I or II		Diagnosis
S72.115C	Nondisplaced fracture of greater trochanter of left femur, initial encounter for open	ICD-10-CM	Diagnosis
0/ 1/2/200	fracture type IIIA, IIIB, or IIIC		2108.10010
S72.116A	Nondisplaced fracture of greater trochanter of unspecified femur, initial encounter for	ICD-10-CM	Diagnosis
	closed fracture		-
S72.116B	Nondisplaced fracture of greater trochanter of unspecified femur, initial encounter for	ICD-10-CM	Diagnosis
	open fracture type I or II		
S72.116C	Nondisplaced fracture of greater trochanter of unspecified femur, initial encounter for	ICD-10-CM	Diagnosis
	open fracture type IIIA, IIIB, or IIIC		
S72.121A	Displaced fracture of lesser trochanter of right femur, initial encounter for closed fracture	ICD-10-CM	Diagnosis
c=0.404-			5
S72.121B	Displaced fracture of lesser trochanter of right femur, initial encounter for open fracture	ICD-10-CM	Diagnosis
S72.121C	type I or II Displaced fracture of lesser trochanter of right femur, initial encounter for open fracture		Diagnosic
3/2.1210		ICD-10-CM	Diagnosis
	type IIIA, IIIB, or IIIC		



Code	Description	Code Type	Code Category
\$72.122A	Displaced fracture of lesser trochanter of left femur, initial encounter for closed fracture	ICD-10-CM	Diagnosis
S72.122B	Displaced fracture of lesser trochanter of left femur, initial encounter for open fracture	ICD-10-CM	Diagnosis
572 1220	type I or II Displaced fracture of lesser trochanter of left femur, initial encounter for open fracture	ICD-10-CM	Diagnosis
372.122C	type IIIA, IIIB, or IIIC		Diagnosis
S72.123A	Displaced fracture of lesser trochanter of unspecified femur, initial encounter for closed	ICD-10-CM	Diagnosis
	fracture		0
S72.123B	Displaced fracture of lesser trochanter of unspecified femur, initial encounter for open	ICD-10-CM	Diagnosis
	fracture type I or II		
S72.123C	Displaced fracture of lesser trochanter of unspecified femur, initial encounter for open	ICD-10-CM	Diagnosis
672 4244	fracture type IIIA, IIIB, or IIIC		D
S72.124A	Nondisplaced fracture of lesser trochanter of right femur, initial encounter for closed	ICD-10-CM	Diagnosis
S72 124B	fracture Nondisplaced fracture of lesser trochanter of right femur, initial encounter for open	ICD-10-CM	Diagnosis
572.1240	fracture type I or II		Diagnosis
S72.124C	Nondisplaced fracture of lesser trochanter of right femur, initial encounter for open	ICD-10-CM	Diagnosis
	fracture type IIIA, IIIB, or IIIC		-
S72.125A	Nondisplaced fracture of lesser trochanter of left femur, initial encounter for closed	ICD-10-CM	Diagnosis
	fracture		
S72.125B	Nondisplaced fracture of lesser trochanter of left femur, initial encounter for open fracture	ICD-10-CM	Diagnosis
672 4250	type I or II Nondial and functions of locar track actor of left formum initial an avertar for one of functions		Diagnasia
372.125C	Nondisplaced fracture of lesser trochanter of left femur, initial encounter for open fracture type IIIA, IIIB, or IIIC		Diagnosis
S72.126A	Nondisplaced fracture of lesser trochanter of unspecified femur, initial encounter for	ICD-10-CM	Diagnosis
	closed fracture		
S72.126B	Nondisplaced fracture of lesser trochanter of unspecified femur, initial encounter for open	ICD-10-CM	Diagnosis
	fracture type I or II		
S72.126C	Nondisplaced fracture of lesser trochanter of unspecified femur, initial encounter for open	ICD-10-CM	Diagnosis
	fracture type IIIA, IIIB, or IIIC		.
	Displaced apophyseal fracture of right femur, initial encounter for closed fracture	ICD-10-CM	Diagnosis
S72.131B	Displaced apophyseal fracture of right femur, initial encounter for open fracture type I or II		Diagnosis
S72.131C	Displaced apophyseal fracture of right femur, initial encounter for open fracture type IIIA,	ICD-10-CM	Diagnosis
	lliB, or lliC		
S72.132A	Displaced apophyseal fracture of left femur, initial encounter for closed fracture	ICD-10-CM	Diagnosis
S72.132B	Displaced apophyseal fracture of left femur, initial encounter for open fracture type I or II	ICD-10-CM	Diagnosis
S72.132C	Displaced apophyseal fracture of left femur, initial encounter for open fracture type IIIA,	ICD-10-CM	Diagnosis
577 1224	IIIB, or IIIC Displaced apophysical fracture of unspecified femure initial opseuptor for slosed fracture		Diagnosis
S72.133A	Displaced apophyseal fracture of unspecified femur, initial encounter for closed fracture	ICD-10-CM	Diagnosis
S72.133B	Displaced apophyseal fracture of unspecified femur, initial encounter for open fracture	ICD-10-CM	Diagnosis
	type I or II		
S72.133C		ICD-10-CM	Diagnosis
	type IIIA, IIIB, or IIIC		



Code	Description	Code Type	Code Category
\$72.134A	Nondisplaced apophyseal fracture of right femur, initial encounter for closed fracture	ICD-10-CM	Diagnosis
S72.134B	Nondisplaced apophyseal fracture of right femur, initial encounter for open fracture type I or II	ICD-10-CM	Diagnosis
S72.134C	Nondisplaced apophyseal fracture of right femur, initial encounter for open fracture type IIIA, IIIB, or IIIC	ICD-10-CM	Diagnosis
S72.135A	Nondisplaced apophyseal fracture of left femur, initial encounter for closed fracture	ICD-10-CM	Diagnosis
S72.135B	Nondisplaced apophyseal fracture of left femur, initial encounter for open fracture type I or II	ICD-10-CM	Diagnosis
S72.135C	Nondisplaced apophyseal fracture of left femur, initial encounter for open fracture type IIIA, IIIB, or IIIC	ICD-10-CM	Diagnosis
S72.136A	Nondisplaced apophyseal fracture of unspecified femur, initial encounter for closed fracture	ICD-10-CM	Diagnosis
S72.136B	Nondisplaced apophyseal fracture of unspecified femur, initial encounter for open fracture type I or II	ICD-10-CM	Diagnosis
S72.136C	Nondisplaced apophyseal fracture of unspecified femur, initial encounter for open fracture type IIIA, IIIB, or IIIC	ICD-10-CM	Diagnosis
S72.141A	Displaced intertrochanteric fracture of right femur, initial encounter for closed fracture	ICD-10-CM	Diagnosis
S72.141B	Displaced intertrochanteric fracture of right femur, initial encounter for open fracture type I or II	ICD-10-CM	Diagnosis
S72.141C	Displaced intertrochanteric fracture of right femur, initial encounter for open fracture type IIIA, IIIB, or IIIC	ICD-10-CM	Diagnosis
S72.142A	Displaced intertrochanteric fracture of left femur, initial encounter for closed fracture	ICD-10-CM	Diagnosis
S72.142B	Displaced intertrochanteric fracture of left femur, initial encounter for open fracture type I or II	ICD-10-CM	Diagnosis
S72.142C	Displaced intertrochanteric fracture of left femur, initial encounter for open fracture type IIIA, IIIB, or IIIC	ICD-10-CM	Diagnosis
S72.143A	Displaced intertrochanteric fracture of unspecified femur, initial encounter for closed fracture	ICD-10-CM	Diagnosis
S72.143B	Displaced intertrochanteric fracture of unspecified femur, initial encounter for open fracture type I or II	ICD-10-CM	Diagnosis
S72.143C	Displaced intertrochanteric fracture of unspecified femur, initial encounter for open fracture type IIIA, IIIB, or IIIC	ICD-10-CM	Diagnosis
S72.144A	Nondisplaced intertrochanteric fracture of right femur, initial encounter for closed fracture	ICD-10-CM	Diagnosis
S72.144B	Nondisplaced intertrochanteric fracture of right femur, initial encounter for open fracture type I or II	ICD-10-CM	Diagnosis
S72.144C	Nondisplaced intertrochanteric fracture of right femur, initial encounter for open fracture type IIIA, IIIB, or IIIC	ICD-10-CM	Diagnosis
S72.145A		ICD-10-CM	Diagnosis
S72.145B	Nondisplaced intertrochanteric fracture of left femur, initial encounter for open fracture type I or II	ICD-10-CM	Diagnosis



Code	Description	Code Type	Code Category
S72.145C	Nondisplaced intertrochanteric fracture of left femur, initial encounter for open fracture	ICD-10-CM	Diagnosis
	type IIIA, IIIB, or IIIC		
S72.146A	Nondisplaced intertrochanteric fracture of unspecified femur, initial encounter for closed	ICD-10-CM	Diagnosis
C72 14CD	fracture		Diagnasia
S72.146B		ICD-10-CM	Diagnosis
S72 146C	fracture type I or II Nondisplaced intertrochanteric fracture of unspecified femur, initial encounter for open	ICD-10-CM	Diagnosis
572.1400	fracture type IIIA, IIIB, or IIIC		Diagnosis
S72.21XA	Displaced subtrochanteric fracture of right femur, initial encounter for closed fracture	ICD-10-CM	Diagnosis
			0
S72.21XB	Displaced subtrochanteric fracture of right femur, initial encounter for open fracture type I	ICD-10-CM	Diagnosis
	or II		
S72.21XC	Displaced subtrochanteric fracture of right femur, initial encounter for open fracture type	ICD-10-CM	Diagnosis
	IIIA, IIIB, or IIIC		
\$72.22XA	Displaced subtrochanteric fracture of left femur, initial encounter for closed fracture	ICD-10-CM	Diagnosis
S72.22XB	Displaced subtrochanteric fracture of left femur, initial encounter for open fracture type I	ICD-10-CM	Diagnosis
372.2270	or II		Diagnosis
S72.22XC		ICD-10-CM	Diagnosis
•••	IIIA, IIIB, or IIIC		210.8.10010
S72.23XA	Displaced subtrochanteric fracture of unspecified femur, initial encounter for closed	ICD-10-CM	Diagnosis
	fracture		-
S72.23XB	Displaced subtrochanteric fracture of unspecified femur, initial encounter for open	ICD-10-CM	Diagnosis
	fracture type I or II		
S72.23XC	Displaced subtrochanteric fracture of unspecified femur, initial encounter for open	ICD-10-CM	Diagnosis
C72 24X4	fracture type IIIA, IIIB, or IIIC		Diamaria
572.24XA	Nondisplaced subtrochanteric fracture of right femur, initial encounter for closed fracture	ICD-10-CM	Diagnosis
S72.24XB	Nondisplaced subtrochanteric fracture of right femur, initial encounter for open fracture	ICD-10-CM	Diagnosis
572.2470	type I or II		Diagnosis
S72.24XC		ICD-10-CM	Diagnosis
	type IIIA, IIIB, or IIIC		U
S72.25XA	Nondisplaced subtrochanteric fracture of left femur, initial encounter for closed fracture	ICD-10-CM	Diagnosis
S72.25XB	Nondisplaced subtrochanteric fracture of left femur, initial encounter for open fracture	ICD-10-CM	Diagnosis
	type I or II		
S72.25XC	Nondisplaced subtrochanteric fracture of left femur, initial encounter for open fracture	ICD-10-CM	Diagnosis
572 2684	type IIIA, IIIB, or IIIC Nondisplaced subtrochanteric fracture of unspecified femur, initial encounter for closed	ICD-10-CM	Diagnosis
372.20AA	fracture		Diagnosis
S72.26XB	Nondisplaced subtrochanteric fracture of unspecified femur, initial encounter for open	ICD-10-CM	Diagnosis
	fracture type I or II		
S72.26XC	Nondisplaced subtrochanteric fracture of unspecified femur, initial encounter for open	ICD-10-CM	Diagnosis
	fracture type IIIA, IIIB, or IIIC		
S79.001A	Unspecified physeal fracture of upper end of right femur, initial encounter for closed	ICD-10-CM	Diagnosis
	fracture		



\$79.002A Unspecified physeal fracture of upper end of left femur, initial encounter for closed fracture ICD-10-CM Diagnosis \$79.005A Unspecified physeal fracture of upper end of unspecified femur, initial encounter for closed fracture ICD-10-CM Diagnosis \$79.011A Salter-Harris Type I physeal fracture of upper end of left femur, initial encounter for closed ICD-10-CM Diagnosis \$79.012A Salter-Harris Type I physeal fracture of upper end of unspecified femur, initial encounter for closed fracture ICD-10-CM Diagnosis \$79.012A Salter-Harris Type I physeal fracture of upper end of unspecified femur, initial encounter for closed fracture ICD-10-CM Diagnosis \$79.012A Other physeal fracture of upper end of inspecified femur, initial encounter for closed fracture ICD-10-CM Diagnosis \$79.012A Other physeal fracture of upper end of unspecified femur, initial encounter for closed fracture ICD-10-CM Diagnosis \$79.013A Salter-tarris Attractor device, scapula, clavicle, and thorax [ribs and sternum] ICD-9-CM Procedure \$79.013A Salter-tarris fixator device, femur ICD-9-CM Procedure \$78.11 Application of external fixator device, femur ICD-9-CM Procedure \$78.13 Application of scaternal fixator device, femur IC	Code	Description	Code Type	Code Category
fracture ICD-10-CM Diagnosis 579.090 Unspecified physeal fracture of upper end of unspecified femur, initial encounter for closed fracture ICD-10-CM Diagnosis 579.011A Salter-Harris Type I physeal fracture of upper end of left femur, initial encounter for closed fracture ICD-10-CM Diagnosis 579.012A Salter-Harris Type I physeal fracture of upper end of unspecified femur, initial encounter for closed fracture ICD-10-CM Diagnosis 579.012A Salter-Harris Type I physeal fracture of upper end of right femur, initial encounter for closed fracture ICD-10-CM Diagnosis 579.012A Other physeal fracture of upper end of left femur, initial encounter for closed fracture ICD-10-CM Diagnosis 579.012A Other physeal fracture of upper end of unspecified femur, initial encounter for closed fracture ICD-10-CM Diagnosis 579.012A Application of external fixator device, scapula, clavicle, and thorax [ribs and sternum] ICD-9-CM Procedure 78.11 Application of external fixator device, femur ICD-9-CM Procedure Procedure 78.43 Other repair or plastic operations on scapula, clavicle, and thorax (ribs and sternum) ICD-9-CM Procedure 78.43 Other repair or plastic operations on femur ICD-9-CM Pr				
S79.009A Unspecified physeal fracture of upper end of unspecified femur, initial encounter for closed fracture ICD-10-CM Diagnosis S79.011A Salter-Harris Type I physeal fracture of upper end of left femur, initial encounter for closed ICD-10-CM Diagnosis S79.012A Salter-Harris Type I physeal fracture of upper end of left femur, initial encounter for closed fracture ICD-10-CM Diagnosis S79.012A Salter-Harris Type I physeal fracture of upper end of unspecified femur, initial encounter for closed fracture ICD-10-CM Diagnosis S79.012A Other physeal fracture of upper end of inght femur, initial encounter for closed fracture ICD-10-CM Diagnosis S79.012A Other physeal fracture of upper end of unspecified femur, initial encounter for closed fracture ICD-10-CM Diagnosis S79.012A Other physeal fracture of upper end of unspecified femur, initial encounter for closed fracture ICD-10-CM Diagnosis S79.013A Application of external fixator device, scapula, davicle, and thorax (ribs and sternum) ICD-9-CM Procedure R11A Application of external fixator device, femur ICD-9-CM Procedure Procedure R5.1 Application of actural fixator device, fradus and ulna ICD-9-CM Procedure Procedure R5.3	373.00ZA			Diagnosis
closed fractureICD-9CMDiagnosis579.012ASalter-Harris Type I physeal fracture of upper end of right femur, initial encounter for closedICD-10-CMDiagnosis579.012ASalter-Harris Type I physeal fracture of upper end of left femur, initial encounterICD-10-CMDiagnosis579.013ASalter-Harris Type I physeal fracture of upper end of inspecified femur, initial encounterICD-10-CMDiagnosis579.013ASalter-Harris Type I physeal fracture of upper end of right femur, initial encounter for closed fractureICD-10-CMDiagnosis579.092AOther physeal fracture of upper end of left femur, initial encounter for closed fractureICD-10-CMDiagnosis579.092AOther physeal fracture of upper end of unspecified femur, initial encounter for closedICD-10-CMDiagnosis579.092AOther physeal fracture of upper end of unspecified femur, initial encounter for closedICD-10-CMDiagnosis579.092AOther physeal fracture of upper end of unspecified femur, initial encounter for closedICD-10-CMDiagnosis78.11Application of external fixator device, radius and ulnaICD-9-CMProcedure78.13Application of external fixator device, famurICD-9-CMProcedure78.14Other repair or plastic operations on radius and ulnaICD-9-CMProcedure78.15Internal fixation of facupa of femurribs and sternum)ICD-9-CMProcedure78.14Other repair or plastic operations on femurICD-9-CMProcedureProcedure78.15Internal fixation of facuture of radius and ulna <td>579 009A</td> <td></td> <td>ICD-10-CM</td> <td>Diagnosis</td>	579 009A		ICD-10-CM	Diagnosis
S79.011A Salter-Harris Type I physeal fracture of upper end of right femur, initial encounter for closed fracture ICD-10-CM Diagnosis S79.012A Salter-Harris Type I physeal fracture of upper end of unspecified femur, initial encounter ICD-10-CM Diagnosis S79.012A Salter-Harris Type I physeal fracture of upper end of unspecified femur, initial encounter ICD-10-CM Diagnosis S79.012A Other physeal fracture of upper end of right femur, initial encounter for closed fracture ICD-10-CM Diagnosis S79.012A Other physeal fracture of upper end of left femur, initial encounter for closed fracture ICD-10-CM Diagnosis S79.012A Other physeal fracture of upper end of unspecified femur, initial encounter for closed fracture ICD-10-CM Diagnosis S79.012A Other physeal fracture of upper end of unspecified femur, initial encounter for closed fracture ICD-10-CM Piagnosis S79.012A Application of external fixator device, scapula, clavicle, and thorax [ribs and sternum] ICD-9-CM Procedure 78.11 Application of external fixator device, femur ICD-9-CM Procedure Procedure 78.41 Other repair or plastic operations on radius and ulna ICD-9-CM Procedure Procedure 78.51 Internal fixation of radiu	0, 5,005,1			Bidgilosis
closed fractureClosed fracture\$79.012ASalter-Harris Type I physeal fracture of upper end of left femur, initial encounter for closedICD-10-CMDiagnosis\$79.013ASalter-Harris Type I physeal fracture of upper end of unspecified femur, initial encounter for closed fractureICD-10-CMDiagnosis\$79.091AOther physeal fracture of upper end of right femur, initial encounter for closed fractureICD-10-CMDiagnosis\$79.092AOther physeal fracture of upper end of left femur, initial encounter for closed fractureICD-10-CMDiagnosis\$79.092AOther physeal fracture of upper end of unspecified femur, initial encounter for closed fractureICD-10-CMDiagnosis\$79.092AOther physeal fracture of upper end of unspecified femur, initial encounter for closed fractureICD-0-CMProcedure\$78.11Application of external fixator device, scapula, clavicle, and thorax (ribs and sternum)ICD-9-CMProcedure\$78.13Application of external fixator device, femurICD-9-CMProcedureProcedure\$78.43Other repair or plastic operations on radius and ulnaICD-9-CMProcedureProcedure\$78.51Internal fixation of scapula, clavicle, and thorax (ribs and sternum)ICD-9-CMProcedure\$78.51Internal fixation of scapula, clavicle, and thorax (ribs and sternum)ICD-9-CMProcedure\$78.51Internal fixation of fracture of radius and ulnaICD-9-CMProcedure\$78.51Internal fixation of fracture of radius and ulna without fractureICD-9-CMProcedure\$78.51I	S79.011A		ICD-10-CM	Diagnosis
S79.012A Salter-Harris Type I physeal fracture of upper end of left femur, initial encounter for closed ICD-10-CM Diagnosis Fracture ICD-10-CM Diagnosis S79.019A Salter-Harris Type I physeal fracture of upper end of unspecified femur, initial encounter ICD-10-CM Diagnosis S79.094A Other physeal fracture of upper end of left femur, initial encounter for closed fracture ICD-10-CM Diagnosis S79.092A Other physeal fracture of upper end of left femur, initial encounter for closed fracture ICD-10-CM Diagnosis S79.093A Other physeal fracture of upper end of unspecified femur, initial encounter for closed fracture ICD-9-CM Procedure 78.11 Application of external fixator device, scapula, clavicle, and thorax (ribs and sternum) ICD-9-CM Procedure 78.13 Application of external fixator device, fearur ICD-9-CM Procedure 78.43 Other repair or plastic operations on radius and ulna ICD-9-CM Procedure 78.54 Other repair or plastic operations on radius and ulna ICD-9-CM Procedure 78.54 Other repair or plastic operations on radius and ulna ICD-9-CM Procedure 78.55 Internal fixation of radius and ulna without fracture reduction ICD-9-CM				
fractureICD-9CMDiagnosis579.091AOther physeal fracture of upper end of right femur, initial encounter for closed fractureICD-10-CMDiagnosis579.092AOther physeal fracture of upper end of right femur, initial encounter for closed fractureICD-10-CMDiagnosis579.092AOther physeal fracture of upper end of uspecified femur, initial encounter for closed fractureICD-10-CMDiagnosis579.092AOther physeal fracture of upper end of uspecified femur, initial encounter for closed fractureICD-10-CMDiagnosis579.092AOther physeal fracture of upper end of uspecified femur, initial encounter for closedICD-10-CMDiagnosis578.11Application of external fixator device, scapula, clavicle, and thorax [ribs and sternum]ICD-9-CMProcedure78.13Application of external fixator device, femurICD-9-CMProcedureProcedure78.14Other repair or plastic operations on scapula, clavicle, and thorax (ribs and sternum)ICD-9-CMProcedure78.43Other repair or plastic operations on femurICD-9-CMProcedureProcedure78.51Internal fixation of scapula, clavicle, and thorax (ribs and sternum) without fractureICD-9-CMProcedure78.53Internal fixation of femur without fracture reductionICD-9-CMProcedure78.54Other pain of plastic operations on scapula, clavicle, and thorax (ribs and sternum)ICD-9-CMProcedure78.53Internal fixation of fracture of radius and ulnaICD-9-CMProcedureProcedure78.54Other repair of plastic de	S79.012A		ICD-10-CM	Diagnosis
for closed fractureICD-10-CMDiagnosis579.091AOther physeal fracture of upper end of right femur, initial encounter for closed fractureICD-10-CMDiagnosis579.092AOther physeal fracture of upper end of unspecified femur, initial encounter for closed fractureICD-10-CMDiagnosis579.092AOther physeal fracture of upper end of unspecified femur, initial encounter for closed fractureICD-10-CMDiagnosis579.092AOther physeal fracture of upper end of unspecified femur, initial encounter for closed fractureICD-10-CMDiagnosis579.092AOther physeal fracture of upper end of unspecified femur, initial encounter for closed fractureICD-9-CMProcedure78.11Application of external fixator device, radius and ulnaICD-9-CMProcedureProcedure78.13Application of external fixator device, femurICD-9-CMProcedureProcedure78.41Other repair or plastic operations on scapula, clavicle, and thorax (ribs and sternum)ICD-9-CMProcedure78.43Other repair or plastic operations on femurICD-9-CMProcedureProcedure78.51Internal fixation of scapula, clavicle, and thorax (ribs and sternum) without fractureICD-9-CMProcedure78.53Internal fixation of femur without fracture reductionICD-9-CMProcedure78.64Removal of implanted device from femurICD-9-CMProcedure78.65Removal of implanted device from femurICD-9-CMProcedure79.02Closed reduction of fracture of femur without internal fixationICD-9-CM<				0
for closed fractureICD-10-CMDiagnosis579.091AOther physeal fracture of upper end of right femur, initial encounter for closed fractureICD-10-CMDiagnosis579.092AOther physeal fracture of upper end of unspecified femur, initial encounter for closed fractureICD-10-CMDiagnosis579.092AOther physeal fracture of upper end of unspecified femur, initial encounter for closed fractureICD-10-CMDiagnosis579.092AOther physeal fracture of upper end of unspecified femur, initial encounter for closed fractureICD-10-CMDiagnosis579.092AOther physeal fracture of upper end of unspecified femur, initial encounter for closed fractureICD-9-CMProcedure78.11Application of external fixator device, radius and ulnaICD-9-CMProcedureProcedure78.13Application of external fixator device, femurICD-9-CMProcedureProcedure78.41Other repair or plastic operations on scapula, clavicle, and thorax (ribs and sternum)ICD-9-CMProcedure78.43Other repair or plastic operations on femurICD-9-CMProcedureProcedure78.51Internal fixation of scapula, clavicle, and thorax (ribs and sternum) without fractureICD-9-CMProcedure78.53Internal fixation of femur without fracture reductionICD-9-CMProcedure78.64Removal of implanted device from femurICD-9-CMProcedure78.65Removal of implanted device from femurICD-9-CMProcedure79.02Closed reduction of fracture of femur without internal fixationICD-9-CM<	S79.019A	Salter-Harris Type I physeal fracture of upper end of unspecified femur, initial encounter	ICD-10-CM	Diagnosis
S79.092AOther physeal fracture of upper end of left femur, initial encounter for closed fractureICD-10-CMDiagnosisS79.092AOther physeal fracture of upper end of unspecified femur, initial encounter for closed fractureICD-10-CMDiagnosisS79.092AOther physeal fracture of upper end of unspecified femur, initial encounter for closed fractureICD-10-CMDiagnosisS79.092AOther physeal fracture of upper end of unspecified femur, initial encounter for closed fractureICD-9-CMProcedure78.11Application of external fixator device, radius and ulnaICD-9-CMProcedure78.13Application of external fixator device, femurICD-9-CMProcedure78.41Other repair or plastic operations on scapula, clavicle, and thorax (ribs and sternum)ICD-9-CMProcedure78.43Other repair or plastic operations on femurICD-9-CMProcedureProcedure78.51Internal fixation of scapula, clavicle, and thorax (ribs and sternum) without fracture reductionICD-9-CMProcedure78.53Internal fixation of femur without fracture reductionICD-9-CMProcedure78.63Removal of implanted device from radius and ulnaICD-9-CMProcedure78.63Removal of implanted device from radius and ulnaICD-9-CMProcedure79.05Closed reduction of fracture of femur without internal fixationICD-9-CMProcedure79.12Closed reduction of fracture of femur without internal fixationICD-9-CMProcedure79.24Open reduction of fracture of femur without internal fix		for closed fracture		
S79.099AOther physeal fracture of upper end of unspecified femur, initial encounter for closed fractureICD-10-CMDiagnosis78.11Application of external fixator device, scapula, clavicle, and thorax (ribs and sternum)ICD-9-CMProcedure78.13Application of external fixator device, femurICD-9-CMProcedure78.14Other repair or plastic operations on scapula, clavicle, and thorax (ribs and sternum)ICD-9-CMProcedure78.41Other repair or plastic operations on radius and ulnaICD-9-CMProcedure78.43Other repair or plastic operations on femurICD-9-CMProcedure78.54Other repair or plastic operations on femurICD-9-CMProcedure78.55Internal fixation of scapula, clavicle, and thorax (ribs and sternum) without fractureICD-9-CMProcedure78.55Internal fixation of radius and ulna without fracture reductionICD-9-CMProcedure78.56Removal of implanted device from scapula, clavicle, and thorax (ribs and sternum)ICD-9-CMProcedure78.61Removal of implanted device from radius and ulnaICD-9-CMProcedure78.62Closed reduction of fracture of radius and ulna without internal fixationICD-9-CMProcedure79.02Closed reduction of fracture of radius and ulna with internal fixationICD-9-CMProcedure79.15Closed reduction of fracture of femur without internal fixationICD-9-CMProcedure79.22Open reduction of fracture of femur without internal fixationICD-9-CMProcedure79.23Open	S79.091A	Other physeal fracture of upper end of right femur, initial encounter for closed fracture	ICD-10-CM	Diagnosis
S79.099AOther physeal fracture of upper end of unspecified femur, initial encounter for closed fractureICD-10-CMDiagnosis78.11Application of external fixator device, scapula, clavicle, and thorax (ribs and sternum)ICD-9-CMProcedure78.13Application of external fixator device, femurICD-9-CMProcedure78.14Other repair or plastic operations on scapula, clavicle, and thorax (ribs and sternum)ICD-9-CMProcedure78.41Other repair or plastic operations on radius and ulnaICD-9-CMProcedure78.43Other repair or plastic operations on femurICD-9-CMProcedure78.54Other repair or plastic operations on femurICD-9-CMProcedure78.55Internal fixation of scapula, clavicle, and thorax (ribs and sternum) without fractureICD-9-CMProcedure78.55Internal fixation of radius and ulna without fracture reductionICD-9-CMProcedure78.56Removal of implanted device from scapula, clavicle, and thorax (ribs and sternum)ICD-9-CMProcedure78.61Removal of implanted device from radius and ulnaICD-9-CMProcedure78.62Closed reduction of fracture of radius and ulna without internal fixationICD-9-CMProcedure79.02Closed reduction of fracture of radius and ulna with internal fixationICD-9-CMProcedure79.15Closed reduction of fracture of femur without internal fixationICD-9-CMProcedure79.22Open reduction of fracture of femur without internal fixationICD-9-CMProcedure79.23Open				
fractureICD-9-CMProcedure78.11Application of external fixator device, radius and ulnaICD-9-CMProcedure78.13Application of external fixator device, femurICD-9-CMProcedure78.14Other repair or plastic operations on scapula, clavicle, and thorax (ribs and sternum)ICD-9-CMProcedure78.43Other repair or plastic operations on radius and ulnaICD-9-CMProcedure78.43Other repair or plastic operations on femurICD-9-CMProcedure78.53Internal fixation of scapula, clavicle, and thorax (ribs and sternum) without fractureICD-9-CMProcedure78.53Internal fixation of radius and ulna without fracture reductionICD-9-CMProcedure78.54Other repair or plastic operations on femurICD-9-CMProcedure78.55Internal fixation of radius and ulna without fracture reductionICD-9-CMProcedure78.61Removal of implanted device from scapula, clavicle, and thorax (ribs and sternum)ICD-9-CMProcedure78.63Removal of implanted device from radius and ulnaICD-9-CMProcedure79.02Closed reduction of fracture of radius and ulna without internal fixationICD-9-CMProcedure79.12Closed reduction of fracture of femur without internal fixationICD-9-CMProcedure79.12Closed reduction of fracture of radius and ulna with internal fixationICD-9-CMProcedure79.12Closed reduction of fracture of femur without internal fixationICD-9-CMProcedure79.13Closed reductio	S79.092A	Other physeal fracture of upper end of left femur, initial encounter for closed fracture	ICD-10-CM	Diagnosis
fractureICD-9-CMProcedure78.11Application of external fixator device, radius and ulnaICD-9-CMProcedure78.13Application of external fixator device, femurICD-9-CMProcedure78.14Other repair or plastic operations on scapula, clavicle, and thorax (ribs and sternum)ICD-9-CMProcedure78.43Other repair or plastic operations on radius and ulnaICD-9-CMProcedure78.43Other repair or plastic operations on femurICD-9-CMProcedure78.53Internal fixation of scapula, clavicle, and thorax (ribs and sternum) without fractureICD-9-CMProcedure78.53Internal fixation of radius and ulna without fracture reductionICD-9-CMProcedure78.54Other repair or plastic operations on femurICD-9-CMProcedure78.55Internal fixation of radius and ulna without fracture reductionICD-9-CMProcedure78.61Removal of implanted device from scapula, clavicle, and thorax (ribs and sternum)ICD-9-CMProcedure78.63Removal of implanted device from radius and ulnaICD-9-CMProcedure79.02Closed reduction of fracture of radius and ulna without internal fixationICD-9-CMProcedure79.12Closed reduction of fracture of femur without internal fixationICD-9-CMProcedure79.12Closed reduction of fracture of radius and ulna with internal fixationICD-9-CMProcedure79.12Closed reduction of fracture of femur without internal fixationICD-9-CMProcedure79.13Closed reductio				
78.11Application of external fixator device, scapula, clavicle, and thorax [ribs and sternum]ICD-9-CMProcedure78.13Application of external fixator device, radius and ulnaICD-9-CMProcedure78.14Other repair or plastic operations on scapula, clavicle, and thorax (ribs and sternum)ICD-9-CMProcedure78.43Other repair or plastic operations on radius and ulnaICD-9-CMProcedure78.45Other repair or plastic operations on femurICD-9-CMProcedure78.51Internal fixation of scapula, clavicle, and thorax (ribs and sternum) without fractureICD-9-CMProcedure78.53Internal fixation of scapula, clavicle, and thorax (ribs and sternum) without fractureICD-9-CMProcedure78.53Internal fixation of femur without fracture reductionICD-9-CMProcedure78.54Removal of implanted device from scapula, clavicle, and thorax (ribs and sternum)ICD-9-CMProcedure78.55Removal of implanted device from radius and ulnaICD-9-CMProcedure78.63Removal of implanted device from femurICD-9-CMProcedure79.02Closed reduction of fracture of radius and ulna without internal fixationICD-9-CMProcedure79.12Closed reduction of fracture of femur without internal fixationICD-9-CMProcedure79.12Closed reduction of fracture of radius and ulna without internal fixationICD-9-CMProcedure79.12Closed reduction of fracture of radius and ulna without internal fixationICD-9-CMProcedure79.12Closed reduc	S79.099A	Other physeal fracture of upper end of unspecified femur, initial encounter for closed	ICD-10-CM	Diagnosis
78.13Application of external fixator device, radius and ulnaICD-9-CMProcedure78.15Application of external fixator device, femurICD-9-CMProcedure78.41Other repair or plastic operations on scapula, clavicle, and thorax (ribs and sternum)ICD-9-CMProcedure78.43Other repair or plastic operations on femurICD-9-CMProcedure78.44Other repair or plastic operations on femurICD-9-CMProcedure78.45Other repair or plastic operations on femurICD-9-CMProcedure78.51Internal fixation of scapula, clavicle, and thorax (ribs and sternum) without fractureICD-9-CMProcedure78.53Internal fixation of radius and ulna without fracture reductionICD-9-CMProcedure78.54Removal of implanted device from scapula, clavicle, and thorax (ribs and sternum)ICD-9-CMProcedure78.63Removal of implanted device from femurICD-9-CMProcedure79.05Closed reduction of fracture of radius and ulnaICD-9-CMProcedure79.12Closed reduction of fracture of femur without internal fixationICD-9-CMProcedure79.12Closed reduction of fracture of femur without internal fixationICD-9-CMProcedure79.22Open reduction of fracture of femur without internal fixationICD-9-CMProcedure79.23Open reduction of fracture of femur without internal fixationICD-9-CMProcedure79.24Open reduction of fracture of femur without internal fixationICD-9-CMProcedure79.25Open		fracture		
78.15Application of external fixator device, femur Other repair or plastic operations on scapula, clavicle, and thorax (ribs and sternum)ICD-9-CMProcedure78.43Other repair or plastic operations on radius and ulnaICD-9-CMProcedure78.45Other repair or plastic operations on femurICD-9-CMProcedure78.51Internal fixation of scapula, clavicle, and thorax (ribs and sternum) without fracture reductionICD-9-CMProcedure78.53Internal fixation of radius and ulna without fracture reductionICD-9-CMProcedure78.54Nernal fixation of femur without fracture reductionICD-9-CMProcedure78.55Internal fixation of femur without fracture reductionICD-9-CMProcedure78.61Removal of implanted device from scapula, clavicle, and thorax (ribs and sternum)ICD-9-CMProcedure78.63Removal of implanted device from radius and ulnaICD-9-CMProcedure79.02Closed reduction of fracture of radius and ulna without internal fixationICD-9-CMProcedure79.15Closed reduction of fracture of radius and ulna with internal fixationICD-9-CMProcedure79.12Open reduction of fracture of femur without internal fixationICD-9-CMProcedure79.23Open reduction of fracture of femur with internal fixationICD-9-CMProcedure79.34Open reduction of fracture of femur with internal fixationICD-9-CMProcedure79.25Open reduction of fracture of femur with internal fixationICD-9-CMProcedure79.26Open				
78.41Other repair or plastic operations on scapula, clavicle, and thorax (ribs and sternum)ICD-9-CMProcedure78.43Other repair or plastic operations on radius and ulnaICD-9-CMProcedure78.45Other repair or plastic operations on femurICD-9-CMProcedure78.51Internal fixation of scapula, clavicle, and thorax (ribs and sternum) without fracture reductionICD-9-CMProcedure78.53Internal fixation of radius and ulna without fracture reductionICD-9-CMProcedure78.55Internal fixation of femur without fracture reductionICD-9-CMProcedure78.61Removal of implanted device from scapula, clavicle, and thorax (ribs and sternum)ICD-9-CMProcedure78.63Removal of implanted device from radius and ulnaICD-9-CMProcedureProcedure79.02Closed reduction of fracture of radius and ulna without internal fixationICD-9-CMProcedure79.12Closed reduction of fracture of radius and ulna without internal fixationICD-9-CMProcedure79.12Closed reduction of fracture of femur without internal fixationICD-9-CMProcedure79.23Open reduction of fracture of femur without internal fixationICD-9-CMProcedure79.32Open reduction of fracture of radius and ulna with internal fixationICD-9-CMProcedure79.32Open reduction of fracture of radius and ulna with internal fixationICD-9-CMProcedure79.33Open reduction of fracture of radius and ulna with internal fixationICD-9-CMProcedure79.34<	78.13			
78.43Other repair or plastic operations on radius and ulnaICD-9-CMProcedure78.45Other repair or plastic operations on femurICD-9-CMProcedure78.51Internal fixation of scapula, clavicle, and thorax (ribs and sternum) without fractureICD-9-CMProcedure78.53Internal fixation of radius and ulna without fracture reductionICD-9-CMProcedure78.53Internal fixation of femur without fracture reductionICD-9-CMProcedure78.54Removal of implanted device from scapula, clavicle, and thorax (ribs and sternum)ICD-9-CMProcedure78.63Removal of implanted device from radius and ulnaICD-9-CMProcedure78.64Removal of implanted device from femurICD-9-CMProcedure79.02Closed reduction of fracture of radius and ulna without internal fixationICD-9-CMProcedure79.02Closed reduction of fracture of femur without internal fixationICD-9-CMProcedure79.12Closed reduction of fracture of femur without internal fixationICD-9-CMProcedure79.22Open reduction of fracture of radius and ulna without internal fixationICD-9-CMProcedure79.25Open reduction of fracture of radius and ulna without internal fixationICD-9-CMProcedure79.35Open reduction of fracture of radius and ulna with internal fixationICD-9-CMProcedure79.35Open reduction of fracture of radius and ulna with internal fixationICD-9-CMProcedure79.35Open reduction of fracture of radius and ulnaICD-9-CM <t< td=""><td></td><td></td><td></td><td></td></t<>				
78.45Other repair or plastic operations on femurICD-9-CMProcedure78.51Internal fixation of scapula, clavicle, and thorax (ribs and sternum) without fracture reductionICD-9-CMProcedure78.53Internal fixation of radius and ulna without fracture reductionICD-9-CMProcedure78.55Internal fixation of femur without fracture reductionICD-9-CMProcedure78.61Removal of implanted device from scapula, clavicle, and thorax (ribs and sternum)ICD-9-CMProcedure78.63Removal of implanted device from radius and ulnaICD-9-CMProcedure78.64Removal of implanted device from femurICD-9-CMProcedure79.05Closed reduction of fracture of radius and ulna without internal fixationICD-9-CMProcedure79.05Closed reduction of fracture of radius and ulna without internal fixationICD-9-CMProcedure79.12Closed reduction of fracture of radius and ulna with internal fixationICD-9-CMProcedure79.12Closed reduction of fracture of radius and ulna with internal fixationICD-9-CMProcedure79.25Open reduction of fracture of femur with internal fixationICD-9-CMProcedure79.32Open reduction of fracture of radius and ulna with internal fixationICD-9-CMProcedure79.35Open reduction of fracture of femur with internal fixationICD-9-CMProcedure79.36Debridement of open fracture of femur with internal fixationICD-9-CMProcedure79.35Open reduction of fracture of femur with internal fixat	78.41	Other repair or plastic operations on scapula, clavicle, and thorax (ribs and sternum)	ICD-9-CM	Procedure
78.45Other repair or plastic operations on femurICD-9-CMProcedure78.51Internal fixation of scapula, clavicle, and thorax (ribs and sternum) without fracture reductionICD-9-CMProcedure78.53Internal fixation of radius and ulna without fracture reductionICD-9-CMProcedure78.55Internal fixation of femur without fracture reductionICD-9-CMProcedure78.61Removal of implanted device from scapula, clavicle, and thorax (ribs and sternum)ICD-9-CMProcedure78.63Removal of implanted device from radius and ulnaICD-9-CMProcedure78.64Removal of implanted device from femurICD-9-CMProcedure79.05Closed reduction of fracture of radius and ulna without internal fixationICD-9-CMProcedure79.05Closed reduction of fracture of radius and ulna without internal fixationICD-9-CMProcedure79.12Closed reduction of fracture of radius and ulna with internal fixationICD-9-CMProcedure79.12Closed reduction of fracture of radius and ulna with internal fixationICD-9-CMProcedure79.25Open reduction of fracture of femur with internal fixationICD-9-CMProcedure79.32Open reduction of fracture of radius and ulna with internal fixationICD-9-CMProcedure79.35Open reduction of fracture of femur with internal fixationICD-9-CMProcedure79.36Debridement of open fracture of femur with internal fixationICD-9-CMProcedure79.35Open reduction of fracture of femur with internal fixat				
78.51Internal fixation of scapula, clavicle, and thorax (ribs and sternum) without fracture reductionICD-9-CMProcedure78.53Internal fixation of radius and ulna without fracture reductionICD-9-CMProcedure78.55Internal fixation of femur without fracture reductionICD-9-CMProcedure78.61Removal of implanted device from scapula, clavicle, and thorax (ribs and sternum)ICD-9-CMProcedure78.63Removal of implanted device from radius and ulnaICD-9-CMProcedure78.64Removal of implanted device from radius and ulnaICD-9-CMProcedure79.05Closed reduction of fracture of radius and ulna without internal fixationICD-9-CMProcedure79.12Closed reduction of fracture of radius and ulna without internal fixationICD-9-CMProcedure79.12Closed reduction of fracture of radius and ulna without internal fixationICD-9-CMProcedure79.12Closed reduction of fracture of radius and ulna without internal fixationICD-9-CMProcedure79.12Closed reduction of fracture of radius and ulna without internal fixationICD-9-CMProcedure79.23Open reduction of fracture of radius and ulna with internal fixationICD-9-CMProcedure79.35Open reduction of fracture of femur with internal fixationICD-9-CMProcedure79.42Open reduction of fracture of femur with internal fixationICD-9-CMProcedure79.35Open reduction of fracture of femur without internal fixationICD-9-CMProcedure79.42Open red				
reduction78.53Internal fixation of radius and ulna without fracture reductionICD-9-CMProcedure78.55Internal fixation of femur without fracture reductionICD-9-CMProcedure78.61Removal of implanted device from scapula, clavicle, and thorax (ribs and sternum)ICD-9-CMProcedure78.63Removal of implanted device from radius and ulnaICD-9-CMProcedure78.65Removal of implanted device from femurICD-9-CMProcedure79.02Closed reduction of fracture of radius and ulna without internal fixationICD-9-CMProcedure79.12Closed reduction of fracture of femur without internal fixationICD-9-CMProcedure79.12Closed reduction of fracture of femur without internal fixationICD-9-CMProcedure79.12Closed reduction of fracture of femur with internal fixationICD-9-CMProcedure79.25Open reduction of fracture of femur without internal fixationICD-9-CMProcedure79.32Open reduction of fracture of femur without internal fixationICD-9-CMProcedure79.33Open reduction of fracture of radius and ulna with internal fixationICD-9-CMProcedure79.62Debridement of open fracture of femur with internal fixationICD-9-CMProcedure79.55Debridement of open fracture of femurIthinternal fixationICD-9-CMProcedure79.62Debridement of open fracture of femurIthinternal fixationICD-9-CMProcedure79.63Open reduction of fracture of radius and ulna with internal				
78.53Internal fixation of radius and ulna without fracture reductionICD-9-CMProcedure78.55Internal fixation of femur without fracture reductionICD-9-CMProcedure78.61Removal of implanted device from scapula, clavicle, and thorax (ribs and sternum)ICD-9-CMProcedure78.63Removal of implanted device from radius and ulnaICD-9-CMProcedure78.64Removal of implanted device from femurICD-9-CMProcedure78.65Removal of implanted device from femurICD-9-CMProcedure79.05Closed reduction of fracture of radius and ulna without internal fixationICD-9-CMProcedure79.12Closed reduction of fracture of radius and ulna with internal fixationICD-9-CMProcedure79.13Closed reduction of fracture of radius and ulna with internal fixationICD-9-CMProcedure79.24Open reduction of fracture of femur with internal fixationICD-9-CMProcedure79.25Open reduction of fracture of femur with out internal fixationICD-9-CMProcedure79.32Open reduction of fracture of radius and ulna with internal fixationICD-9-CMProcedure79.35Open reduction of fracture of radius and ulna with internal fixationICD-9-CMProcedure79.62Debridement of open fracture of femur with internal fixationICD-9-CMProcedure79.63Open reduction of fracture of femur with internal fixationICD-9-CMProcedure79.64Debridement of open fracture of femurICD-9-CMProcedure79.65 <td< td=""><td>78.51</td><td></td><td>ICD-9-CM</td><td>Procedure</td></td<>	78.51		ICD-9-CM	Procedure
78.55Internal fixation of femur without fracture reductionICD-9-CMProcedure78.61Removal of implanted device from scapula, clavicle, and thorax (ribs and sternum)ICD-9-CMProcedure78.63Removal of implanted device from radius and ulnaICD-9-CMProcedure78.65Removal of implanted device from femurICD-9-CMProcedure79.02Closed reduction of fracture of radius and ulna without internal fixationICD-9-CMProcedure79.12Closed reduction of fracture of radius and ulna with internal fixationICD-9-CMProcedure79.12Closed reduction of fracture of radius and ulna with internal fixationICD-9-CMProcedure79.12Closed reduction of fracture of radius and ulna with internal fixationICD-9-CMProcedure79.13Closed reduction of fracture of radius and ulna without internal fixationICD-9-CMProcedure79.24Open reduction of fracture of femur with internal fixationICD-9-CMProcedure79.35Open reduction of fracture of radius and ulna with internal fixationICD-9-CMProcedure79.35Open reduction of fracture of femur with internal fixationICD-9-CMProcedure79.62Debridement of open fracture of femur with internal fixationICD-9-CMProcedure79.63Debridement of open fracture of femur with internal fixationICD-9-CMProcedure79.64Debridement of open fracture of femurICD-9-CMProcedure79.65Debridement of open fracture of femurICD-9-CMProcedure79.6				
78.61Removal of implanted device from scapula, clavicle, and thorax (ribs and sternum)ICD-9-CMProcedure78.63Removal of implanted device from radius and ulnaICD-9-CMProcedure78.65Removal of implanted device from femurICD-9-CMProcedure79.02Closed reduction of fracture of radius and ulna without internal fixationICD-9-CMProcedure79.05Closed reduction of fracture of femur without internal fixationICD-9-CMProcedure79.12Closed reduction of fracture of radius and ulna with internal fixationICD-9-CMProcedure79.15Closed reduction of fracture of radius and ulna without internal fixationICD-9-CMProcedure79.22Open reduction of fracture of femur with internal fixationICD-9-CMProcedure79.23Open reduction of fracture of femur without internal fixationICD-9-CMProcedure79.34Open reduction of fracture of radius and ulna with internal fixationICD-9-CMProcedure79.35Open reduction of fracture of radius and ulna with internal fixationICD-9-CMProcedure79.65Debridement of open fracture of radius and ulna with internal fixationICD-9-CMProcedure79.65Debridement of open fracture of femur with internal fixationICD-9-CMProcedure79.65Debridement of open fracture of femur with internal fixationICD-9-CMProcedure79.65Debridement of open fracture of femurICD-9-CMProcedure79.65Debridement of open fracture of femurICD-9-CMProcedure<				
78.63Removal of implanted device from radius and ulnaICD-9-CMProcedure78.65Removal of implanted device from femurICD-9-CMProcedure79.02Closed reduction of fracture of radius and ulna without internal fixationICD-9-CMProcedure79.05Closed reduction of fracture of femur without internal fixationICD-9-CMProcedure79.12Closed reduction of fracture of radius and ulna with internal fixationICD-9-CMProcedure79.15Closed reduction of fracture of femur with internal fixationICD-9-CMProcedure79.22Open reduction of fracture of radius and ulna without internal fixationICD-9-CMProcedure79.32Open reduction of fracture of femur without internal fixationICD-9-CMProcedure79.32Open reduction of fracture of radius and ulna with internal fixationICD-9-CMProcedure79.33Open reduction of fracture of femur with internal fixationICD-9-CMProcedure79.65Debridement of open fracture of femur with internal fixationICD-9-CMProcedure79.65Debridement of open fracture of femur with internal fixationICD-9-CMProcedure79.65Debridement of open fracture of femurICD-9-CMProcedure79.65Debridement of open fracture of femurICD-9-CMPro				
78.65Removal of implanted device from femurICD -9-CMProcedure79.02Closed reduction of fracture of radius and ulna without internal fixationICD -9-CMProcedure79.05Closed reduction of fracture of femur without internal fixationICD -9-CMProcedure79.12Closed reduction of fracture of radius and ulna with internal fixationICD -9-CMProcedure79.15Closed reduction of fracture of femur with internal fixationICD -9-CMProcedure79.22Open reduction of fracture of femur with internal fixationICD -9-CMProcedure79.32Open reduction of fracture of femur without internal fixationICD -9-CMProcedure79.33Open reduction of fracture of femur with internal fixationICD -9-CMProcedure79.44Open reduction of fracture of radius and ulna with internal fixationICD -9-CMProcedure79.35Open reduction of fracture of femur with internal fixationICD -9-CMProcedure79.65Debridement of open fracture of femur with internal fixationICD -9-CMProcedure79.65Debridement of open fracture of femur with internal fixationICD -9-CMProcedure79.65Debridement of open fracture of femurICD -9-	78.61	Removal of implanted device from scapula, clavicle, and thorax (ribs and sternum)	ICD-9-CIVI	Procedure
78.65Removal of implanted device from femurICD -9-CMProcedure79.02Closed reduction of fracture of radius and ulna without internal fixationICD -9-CMProcedure79.05Closed reduction of fracture of femur without internal fixationICD -9-CMProcedure79.12Closed reduction of fracture of radius and ulna with internal fixationICD -9-CMProcedure79.15Closed reduction of fracture of femur with internal fixationICD -9-CMProcedure79.22Open reduction of fracture of femur with internal fixationICD -9-CMProcedure79.32Open reduction of fracture of femur without internal fixationICD -9-CMProcedure79.33Open reduction of fracture of femur with internal fixationICD -9-CMProcedure79.44Open reduction of fracture of radius and ulna with internal fixationICD -9-CMProcedure79.35Open reduction of fracture of femur with internal fixationICD -9-CMProcedure79.65Debridement of open fracture of femur with internal fixationICD -9-CMProcedure79.65Debridement of open fracture of femur with internal fixationICD -9-CMProcedure79.65Debridement of open fracture of femurICD -9-	78.63	Removal of implanted device from radius and ulna	ICD-9-CM	Procedure
79.02Closed reduction of fracture of radius and ulna without internal fixationICD-9-CMProcedure79.05Closed reduction of fracture of femur without internal fixationICD-9-CMProcedure79.12Closed reduction of fracture of radius and ulna with internal fixationICD-9-CMProcedure79.15Closed reduction of fracture of radius and ulna without internal fixationICD-9-CMProcedure79.22Open reduction of fracture of radius and ulna without internal fixationICD-9-CMProcedure79.35Open reduction of fracture of radius and ulna without internal fixationICD-9-CMProcedure79.32Open reduction of fracture of radius and ulna with internal fixationICD-9-CMProcedure79.35Open reduction of fracture of radius and ulna with internal fixationICD-9-CMProcedure79.35Open reduction of fracture of radius and ulna with internal fixationICD-9-CMProcedure79.65Debridement of open fracture of radius and ulnaIIIIProcedureProcedure79.65Debridement of open fracture of femur with internal fixationICD-9-CMProcedure79.65Debridement of open fracture of femurICD-9-CMProcedure79.65Debridement o		•		
79.05Closed reduction of fracture of femur without internal fixationICD-9-CMProcedure79.12Closed reduction of fracture of radius and ulna with internal fixationICD-9-CMProcedure79.15Closed reduction of fracture of femur with internal fixationICD-9-CMProcedure79.22Open reduction of fracture of radius and ulna without internal fixationICD-9-CMProcedure79.32Open reduction of fracture of radius and ulna with internal fixationICD-9-CMProcedure79.33Open reduction of fracture of radius and ulna with internal fixationICD-9-CMProcedure79.64Open reduction of fracture of radius and ulna with internal fixationICD-9-CMProcedure79.65Open reduction of fracture of femur with internal fixationICD-9-CMProcedure79.65Debridement of open fracture of femurInternal fixationICD-9-CMProcedure79.65Debridement of open fracture of femurInternal fixationICD-9-CMProcedure79.65Debridement of open fracture of femurICDProcedureProcedure79.65Debridement of open fracture of femurICDProcedure0PBH022Excision of Right Radius, Open ApproachICD-10-PCSProcedure0PBK022Excision of Right Ulna, Open ApproachICD-10-PCSProcedure0PBL022Excision of Internal Fixation Device into Sternum, Open ApproachICD-10-PCSProcedure0PH0042Insertion of Internal Fixation Device into Sternum, Open ApproachICD-10-PCSProcedure <td></td> <td></td> <td></td> <td></td>				
79.12Closed reduction of fracture of radius and ulna with internal fixationICD-9-CMProcedure79.15Closed reduction of fracture of femur with internal fixationICD-9-CMProcedure79.22Open reduction of fracture of radius and ulna without internal fixationICD-9-CMProcedure79.25Open reduction of fracture of femur without internal fixationICD-9-CMProcedure79.32Open reduction of fracture of radius and ulna with internal fixationICD-9-CMProcedure79.35Open reduction of fracture of radius and ulna with internal fixationICD-9-CMProcedure79.62Debridement of open fracture of radius and ulnaItot-9-CMProcedure79.65Debridement of open fracture of femur with internal fixationICD-9-CMProcedure79.65Debridement of open fracture of femurICD-9-CMProcedure0PBH0Z2Excision of Right Radius, Open ApproachICD-10-PCSProcedure0PBJ0Z2Excision of Left Radius, Open ApproachICD-10-PCSProcedure0PBL0Z2Excision of Left Ulna, Open ApproachICD-10-PCSProcedure0PH0042Insertion of Internal Fixation Device into Sternum, Open ApproachICD-10-PCSProcedure				
79.22Open reduction of fracture of radius and ulna without internal fixationICD-9-CMProcedure79.25Open reduction of fracture of femur without internal fixationICD-9-CMProcedure79.32Open reduction of fracture of radius and ulna with internal fixationICD-9-CMProcedure79.35Open reduction of fracture of femur with internal fixationICD-9-CMProcedure79.62Debridement of open fracture of radius and ulnaICD-9-CMProcedure79.65Debridement of open fracture of femurICD-9-CMProcedure0PBH0Z2Excision of Right Radius, Open ApproachICD-9-CMProcedure0PBK0Z2Excision of Left Radius, Open ApproachICD-10-PCSProcedure0PBL0Z2Excision of Left Ulna, Open ApproachICD-10-PCSProcedure0PH0042Insertion of Internal Fixation Device into Sternum, Open ApproachICD-10-PCSProcedure0PH0042Insertion of Internal Fixation Device into Sternum, Open ApproachICD-10-PCSProcedure	79.12	Closed reduction of fracture of radius and ulna with internal fixation		Procedure
79.25Open reduction of fracture of femur without internal fixationICD-9-CMProcedure79.32Open reduction of fracture of radius and ulna with internal fixationICD-9-CMProcedure79.35Open reduction of fracture of femur with internal fixationICD-9-CMProcedure79.62Debridement of open fracture of radius and ulnaICD-9-CMProcedure79.65Debridement of open fracture of femurICD-9-CMProcedure0PBH0ZZExcision of Right Radius, Open ApproachICD-10-PCSProcedure0PBK0ZZExcision of Left Radius, Open ApproachICD-10-PCSProcedure0PBL0ZZExcision of Left Ulna, Open ApproachICD-10-PCSProcedure0PH004ZInsertion of Internal Fixation Device into Sternum, Open ApproachICD-10-PCSProcedure0PH004ZInsertion of Internal Fixation Device into Sternum, Open ApproachICD-10-PCSProcedure	79.15	Closed reduction of fracture of femur with internal fixation	ICD-9-CM	Procedure
79.32Open reduction of fracture of radius and ulna with internal fixationICD-9-CMProcedure79.35Open reduction of fracture of femur with internal fixationICD-9-CMProcedure79.62Debridement of open fracture of radius and ulnaICD-9-CMProcedure79.65Debridement of open fracture of femurICD-9-CMProcedure0PBH0ZZExcision of Right Radius, Open ApproachICD-10-PCSProcedure0PBK0ZZExcision of Left Radius, Open ApproachICD-10-PCSProcedure0PBL0ZZExcision of Right Ulna, Open ApproachICD-10-PCSProcedure0PBL0ZZExcision of Left Ulna, Open ApproachICD-10-PCSProcedure0PH004ZInsertion of Internal Fixation Device into Sternum, Open ApproachICD-10-PCSProcedure	79.22	Open reduction of fracture of radius and ulna without internal fixation	ICD-9-CM	Procedure
79.35Open reduction of fracture of femur with internal fixationICD-9-CMProcedure79.62Debridement of open fracture of radius and ulnaICD-9-CMProcedure79.65Debridement of open fracture of femurICD-9-CMProcedure0PBH0ZZExcision of Right Radius, Open ApproachICD-10-PCSProcedure0PBJ0ZZExcision of Left Radius, Open ApproachICD-10-PCSProcedure0PBK0ZZExcision of Right Ulna, Open ApproachICD-10-PCSProcedure0PBL0ZZExcision of Left Ulna, Open ApproachICD-10-PCSProcedure0PH004ZInsertion of Internal Fixation Device into Sternum, Open ApproachICD-10-PCSProcedure	79.25	Open reduction of fracture of femur without internal fixation	ICD-9-CM	Procedure
79.62Debridement of open fracture of radius and ulnaICD-9-CMProcedure79.65Debridement of open fracture of femurICD-9-CMProcedure0PBH0ZZExcision of Right Radius, Open ApproachICD-10-PCSProcedure0PBJ0ZZExcision of Left Radius, Open ApproachICD-10-PCSProcedure0PBK0ZZExcision of Right Ulna, Open ApproachICD-10-PCSProcedure0PBL0ZZExcision of Left Ulna, Open ApproachICD-10-PCSProcedure0PBL0ZZInsertion of Internal Fixation Device into Sternum, Open ApproachICD-10-PCSProcedure0PH004ZInsertion of Internal Fixation Device into Sternum, Open ApproachICD-10-PCSProcedure	79.32	Open reduction of fracture of radius and ulna with internal fixation	ICD-9-CM	Procedure
79.65Debridement of open fracture of femurICD-9-CMProcedure0PBH0ZZExcision of Right Radius, Open ApproachICD-10-PCSProcedure0PBJ0ZZExcision of Left Radius, Open ApproachICD-10-PCSProcedure0PBK0ZZExcision of Right Ulna, Open ApproachICD-10-PCSProcedure0PBL0ZZExcision of Left Ulna, Open ApproachICD-10-PCSProcedure0PH004ZInsertion of Internal Fixation Device into Sternum, Open ApproachICD-10-PCSProcedure	79.35	Open reduction of fracture of femur with internal fixation	ICD-9-CM	Procedure
OPBH0ZZExcision of Right Radius, Open ApproachICD-10-PCSProcedureOPBJ0ZZExcision of Left Radius, Open ApproachICD-10-PCSProcedureOPBK0ZZExcision of Right Ulna, Open ApproachICD-10-PCSProcedureOPBL0ZZExcision of Left Ulna, Open ApproachICD-10-PCSProcedureOPH004ZInsertion of Internal Fixation Device into Sternum, Open ApproachICD-10-PCSProcedure	79.62	Debridement of open fracture of radius and ulna	ICD-9-CM	Procedure
OPBJOZZExcision of Left Radius, Open ApproachICD-10-PCSProcedureOPBKOZZExcision of Right Ulna, Open ApproachICD-10-PCSProcedureOPBLOZZExcision of Left Ulna, Open ApproachICD-10-PCSProcedureOPH004ZInsertion of Internal Fixation Device into Sternum, Open ApproachICD-10-PCSProcedure	79.65	Debridement of open fracture of femur	ICD-9-CM	Procedure
OPBK0ZZExcision of Right Ulna, Open ApproachICD-10-PCSProcedureOPBL0ZZExcision of Left Ulna, Open ApproachICD-10-PCSProcedureOPH004ZInsertion of Internal Fixation Device into Sternum, Open ApproachICD-10-PCSProcedure	OPBHOZZ	Excision of Right Radius, Open Approach	ICD-10-PCS	Procedure
OPBL0ZZExcision of Left Ulna, Open ApproachICD-10-PCSProcedureOPH004ZInsertion of Internal Fixation Device into Sternum, Open ApproachICD-10-PCSProcedure	OPBJOZZ	Excision of Left Radius, Open Approach	ICD-10-PCS	Procedure
OPH004Z Insertion of Internal Fixation Device into Sternum, Open Approach ICD-10-PCS Procedure	OPBKOZZ		ICD-10-PCS	Procedure
	OPBLOZZ		ICD-10-PCS	Procedure
OPH034ZInsertion of Internal Fixation Device into Sternum, Percutaneous ApproachICD-10-PCSProcedure	0PH004Z			
	0PH034Z	Insertion of Internal Fixation Device into Sternum, Percutaneous Approach	ICD-10-PCS	Procedure



		_	
Code	Description	Code Type	Code Category
0PH044	Z Insertion of Internal Fixation Device into Sternum, Percutaneous Endoscopic Approach	ICD-10-PCS	Procedure
0PH104	Z Insertion of Internal Fixation Device into 1 to 2 Ribs, Open Approach	ICD-10-PCS	Procedure
0PH134		ICD-10-PCS	Procedure
0PH144		ICD-10-PCS	Procedure
0PH204		ICD-10-PCS	Procedure
0PH234		ICD-10-PCS	Procedure
0PH244	, , , , , , , , , , , , , , , , , , , ,	ICD-10-PCS	Procedure
	Approach		
0PH504	5 1 7 1	ICD-10-PCS	
0PH534	5 1 7	ICD-10-PCS	
0PH544	5 1 1	ICD-10-PCS	Procedure
	Approach		
0PH604		ICD-10-PCS	
0PH634		ICD-10-PCS	
0PH644	Z Insertion of Internal Fixation Device into Left Scapula, Percutaneous Endoscopic Approach	ICD-10-PCS	Procedure
001170			
0PH704	5 7, 1 11	ICD-10-PCS	Procedure
0PH734	Z Insertion of Internal Fixation Device into Right Glenoid Cavity, Percutaneous Approach	ICD-10-PCS	Procedure
0PH744	Z Insertion of Internal Fixation Device into Right Glenoid Cavity, Percutaneous Endoscopic	ICD-10-PCS	Procedure
-	Approach		
0PH804	••	ICD-10-PCS	Procedure
0PH834	Z Insertion of Internal Fixation Device into Left Glenoid Cavity, Percutaneous Approach	ICD-10-PCS	Procedure
0PH844	,, , , , , , , , , , , , , , , , , , , ,	ICD-10-PCS	Procedure
	Approach		
0PH904	5 , 1 , 11	ICD-10-PCS	
0PH934	5	ICD-10-PCS	
0PH944	•	ICD-10-PCS	Procedure
001100	Approach		
0PHB04		ICD-10-PCS	
0PHB34	<i>,</i>	ICD-10-PCS	
0PHB44	Z Insertion of Internal Fixation Device into Left Clavicle, Percutaneous Endoscopic Approach	ICD-10-PCS	Procedure
ОРННО	Z Insertion of Internal Fixation Device into Right Radius, Open Approach	ICD-10-PCS	Procedure
	Z Insertion of External Fixation Device into Right Radius, Open Approach	ICD-10-PCS	
	Z Insertion of Intramedullary Internal Fixation Device into Right Radius, Open Approach	ICD-10-PCS	
OFTITIO		100-10-103	FIOCEDUIE
OPHHO	Z Insertion of Monoplanar External Fixation Device into Right Radius, Open Approach	ICD-10-PCS	Procedure
	Z Insertion of Ring External Fixation Device into Right Radius, Open Approach	ICD-10-PCS	
	DZ Insertion of Hybrid External Fixation Device into Right Radius, Open Approach	ICD-10-PCS	Procedure
	Z Insertion of Internal Fixation Device into Right Radius, Percutaneous Approach	ICD-10-PCS	Procedure
OPHH3	Z Insertion of External Fixation Device into Right Radius, Percutaneous Approach	ICD-10-PCS	Procedure



Code	Description	Code Type	Code Category
OPHH36Z		ICD-10-PCS	
	Approach		
0PHH3BZ	Insertion of Monoplanar External Fixation Device into Right Radius, Percutaneous	ICD-10-PCS	Procedure
	Approach		
0PHH3CZ	Insertion of Ring External Fixation Device into Right Radius, Percutaneous Approach	ICD-10-PCS	Procedure
0PHH3DZ	Insertion of Hybrid External Fixation Device into Right Radius, Percutaneous Approach	ICD-10-PCS	Procedure
001111447			
0PHH44Z	Insertion of Internal Fixation Device into Right Radius, Percutaneous Endoscopic Approach	ICD-10-PCS	Procedure
0000057	Insertion of External Fixation Device into Right Radius, Percutaneous Endoscopic Approach		Procedure
01111452	insertion of External rivation Device into Right Radius, Ferentaneous Endoscopie Approach		Trocedure
0PHH46Z	Insertion of Intramedullary Internal Fixation Device into Right Radius, Percutaneous	ICD-10-PCS	Procedure
	Endoscopic Approach		
0PHH4BZ	Insertion of Monoplanar External Fixation Device into Right Radius, Percutaneous	ICD-10-PCS	Procedure
	Endoscopic Approach		
0PHH4CZ	Insertion of Ring External Fixation Device into Right Radius, Percutaneous Endoscopic	ICD-10-PCS	Procedure
	Approach		
0PHH4DZ	Insertion of Hybrid External Fixation Device into Right Radius, Percutaneous Endoscopic	ICD-10-PCS	Procedure
001110.47	Approach		
OPHJO4Z	Insertion of Internal Fixation Device into Left Radius, Open Approach	ICD-10-PCS	
OPHJO5Z OPHJO6Z	Insertion of External Fixation Device into Left Radius, Open Approach	ICD-10-PCS	
UPHJU6Z	Insertion of Intramedullary Internal Fixation Device into Left Radius, Open Approach	ICD-10-PCS	Procedure
OPHJOBZ	Insertion of Monoplanar External Fixation Device into Left Radius, Open Approach	ICD-10-PCS	Procedure
OPHJOCZ	Insertion of Ring External Fixation Device into Left Radius, Open Approach	ICD-10-PCS	
0PHJ0DZ	Insertion of Hybrid External Fixation Device into Left Radius, Open Approach	ICD-10-PCS	
0PHJ34Z	Insertion of Internal Fixation Device into Left Radius, Percutaneous Approach	ICD-10-PCS	Procedure
0PHJ35Z	Insertion of External Fixation Device into Left Radius, Percutaneous Approach	ICD-10-PCS	Procedure
0PHJ36Z	Insertion of Intramedullary Internal Fixation Device into Left Radius, Percutaneous	ICD-10-PCS	Procedure
	Approach		
0PHJ3BZ	Insertion of Monoplanar External Fixation Device into Left Radius, Percutaneous Approach	ICD-10-PCS	Procedure
00111207	Incertion of Ding Eutomal Eiustian Device into Left Dedius, Deveutoneous Annuach		Dressedure
OPHJ3CZ	Insertion of Ring External Fixation Device into Left Radius, Percutaneous Approach Insertion of Hybrid External Fixation Device into Left Radius, Percutaneous Approach	ICD-10-PCS	
0PHJ3DZ	insertion of Hybrid External Fixation Device into Left Radius, Percutaneous Approach	ICD-10-PCS	Procedure
0PHJ44Z	Insertion of Internal Fixation Device into Left Radius, Percutaneous Endoscopic Approach	ICD-10-PCS	Procedure
0PHJ45Z	Insertion of External Fixation Device into Left Radius, Percutaneous Endoscopic Approach	ICD-10-PCS	Procedure
0PHJ46Z	Insertion of Intramedullary Internal Fixation Device into Left Radius, Percutaneous	ICD-10-PCS	Procedure
	Endoscopic Approach		
0PHJ4BZ	Insertion of Monoplanar External Fixation Device into Left Radius, Percutaneous	ICD-10-PCS	Procedure
00111100	Endoscopic Approach	100 10 000	
0PHJ4CZ	Insertion of Ring External Fixation Device into Left Radius, Percutaneous Endoscopic	ICD-10-PCS	Procedure
	Approach		



Code	Description	Code Type	Code Category
0PHJ4DZ	Insertion of Hybrid External Fixation Device into Left Radius, Percutaneous Endoscopic	ICD-10-PCS	Procedure
0011/047	Approach		Due e du e
OPHK04Z	Insertion of Internal Fixation Device into Right Ulna, Open Approach	ICD-10-PCS	
OPHK05Z	Insertion of External Fixation Device into Right Ulna, Open Approach	ICD-10-PCS	
OPHK06Z	Insertion of Intramedullary Internal Fixation Device into Right Ulna, Open Approach	ICD-10-PCS	Procedure
0011/007	langeting of Managelance Estamol Einstige Device into Diskt Ular. Once Annual th		Due e du e
OPHKOBZ	Insertion of Monoplanar External Fixation Device into Right Ulna, Open Approach	ICD-10-PCS	
OPHKOCZ	Insertion of Ring External Fixation Device into Right Ulna, Open Approach	ICD-10-PCS	
	Insertion of Hybrid External Fixation Device into Right Ulna, Open Approach	ICD-10-PCS	
OPHK34Z	Insertion of Internal Fixation Device into Right Ulna, Percutaneous Approach	ICD-10-PCS	
OPHK35Z	Insertion of External Fixation Device into Right Ulna, Percutaneous Approach	ICD-10-PCS	
OPHK36Z	Insertion of Intramedullary Internal Fixation Device into Right Ulna, Percutaneous	ICD-10-PCS	Procedure
0011/207	Approach		Due e e du une
UPHK3BZ	Insertion of Monoplanar External Fixation Device into Right Ulna, Percutaneous Approach	ICD-10-PCS	Procedure
	Incortion of Ding External Eivation Davice into Dight Line, Deroutaneous Approach	ICD-10-PCS	Drocoduro
	Insertion of Ring External Fixation Device into Right Ulna, Percutaneous Approach		
UPHK3DZ	Insertion of Hybrid External Fixation Device into Right Ulna, Percutaneous Approach	ICD-10-PCS	Procedure
	Incertion of Internal Fivation Device into Dight Lline, Derouteneous Endesconis Annroach	ICD-10-PCS	Drocoduro
OPHK44Z	Insertion of Internal Fixation Device into Right Ulna, Percutaneous Endoscopic Approach	ICD-10-PCS	Procedure
	Incertion of External Eivation Davice into Bight Llina, Dercutaneous Enderconic Approach	ICD-10-PCS	Drocoduro
UPHK45Z	Insertion of External Fixation Device into Right Ulna, Percutaneous Endoscopic Approach	ICD-10-PCS	Procedure
	Insertion of Intramedullary Internal Fixation Device into Right Ulna, Percutaneous	ICD-10-PCS	Procedure
0F11K40Z	Endoscopic Approach	100-10-103	FIOCEGUIE
0PHK4BZ	Insertion of Monoplanar External Fixation Device into Right Ulna, Percutaneous	ICD-10-PCS	Procedure
01111402	Endoscopic Approach	100-10-1 05	riocedure
0PHK4CZ	Insertion of Ring External Fixation Device into Right Ulna, Percutaneous Endoscopic	ICD-10-PCS	Procedure
011111462	Approach	100 101 05	rioccure
ΟΡΗΚ4Ο7	Insertion of Hybrid External Fixation Device into Right Ulna, Percutaneous Endoscopic	ICD-10-PCS	Procedure
01111(402	Approach	100 10 1 05	rioccure
0PHL04Z	Insertion of Internal Fixation Device into Left Ulna, Open Approach	ICD-10-PCS	Procedure
0PHL05Z	Insertion of External Fixation Device into Left Ulna, Open Approach	ICD-10-PCS	
0PHL06Z	Insertion of Intramedullary Internal Fixation Device into Left Ulna, Open Approach	ICD-10-PCS	
OPHLOBZ	Insertion of Monoplanar External Fixation Device into Left Ulna, Open Approach	ICD-10-PCS	
OPHLOCZ	Insertion of Ring External Fixation Device into Left Ulna, Open Approach	ICD-10-PCS	Procedure
OPHLODZ	Insertion of Hybrid External Fixation Device into Left Ulna, Open Approach	ICD-10-PCS	
0PHL34Z	Insertion of Internal Fixation Device into Left Ulna, Percutaneous Approach	ICD-10-PCS	
0PHL34Z	Insertion of External Fixation Device into Left Ulna, Percutaneous Approach	ICD-10-PCS	
0PHL36Z	Insertion of Intramedullary Internal Fixation Device into Left Ulna, Percutaneous Approach		
OFTILJUZ	insertion of intrameduliary internal rixation bevice into Left onia, releataneous Approach	100-10-103	FIOCEUUIE
0PHL3BZ	Insertion of Monoplanar External Fixation Device into Left Ulna, Percutaneous Approach	ICD-10-PCS	Procedure
01112002			
0PHL3CZ	Insertion of Ring External Fixation Device into Left Ulna, Percutaneous Approach	ICD-10-PCS	Procedure
0PHL3DZ	Insertion of Hybrid External Fixation Device into Left Ulna, Percutaneous Approach	ICD-10-PCS	
0			
0PHL44Z	Insertion of Internal Fixation Device into Left Ulna, Percutaneous Endoscopic Approach	ICD-10-PCS	Procedure
E			



Code	Description	Code Type	Code Category
0PHL45Z	Insertion of External Fixation Device into Left Ulna, Percutaneous Endoscopic Approach	ICD-10-PCS	Procedure
00111 467			
0PHL46Z	Insertion of Intramedullary Internal Fixation Device into Left Ulna, Percutaneous	ICD-10-PCS	Procedure
	Endoscopic Approach		Dressedure
0PHL4BZ	Insertion of Monoplanar External Fixation Device into Left Ulna, Percutaneous Endoscopic	ICD-10-PCS	Procedure
0PHL4CZ	Approach Insertion of Ring External Fixation Device into Left Ulna, Percutaneous Endoscopic	ICD-10-PCS	Drocoduro
UPIL4CZ	-	ICD-10-PC3	Procedure
	Approach Insertion of Hybrid External Fixation Device into Left Ulna, Percutaneous Endoscopic	ICD-10-PCS	Procedure
UPTIL4DZ	Approach	100-10-203	FIOCEUUIE
0PN0077	Release Sternum, Open Approach	ICD-10-PCS	Procedure
	Release Sternum, Percutaneous Approach	ICD-10-PCS	
	Release Sternum, Percutaneous Endoscopic Approach	ICD-10-PCS	
	Release 1 to 2 Ribs, Open Approach	ICD-10-PCS	
	Release 1 to 2 Ribs, Percutaneous Approach	ICD-10-PCS	
	Release 1 to 2 Ribs, Percutaneous Endoscopic Approach	ICD-10-PCS	
	Release 3 or More Ribs, Open Approach	ICD-10-PCS	
	Release 3 or More Ribs, Percutaneous Approach	ICD-10-PCS	
0PN24ZZ		ICD-10-PCS	
0PN50ZZ		ICD-10-PCS	
0PN53ZZ		ICD-10-PCS	
0PN54ZZ		ICD-10-PCS	
	Release Left Scapula, Open Approach	ICD-10-PCS	
	Release Left Scapula, Percutaneous Approach	ICD-10-PCS	
	Release Left Scapula, Percutaneous Endoscopic Approach	ICD-10-PCS	
	Release Right Glenoid Cavity, Open Approach	ICD-10-PCS	
	Release Right Glenoid Cavity, Percutaneous Approach	ICD-10-PCS	
0PN74ZZ		ICD-10-PCS	
	Release Left Glenoid Cavity, Open Approach	ICD-10-PCS	
	Release Left Glenoid Cavity, Percutaneous Approach	ICD-10-PCS	
	Release Left Glenoid Cavity, Percutaneous Endoscopic Approach	ICD-10-PCS	
0PN90ZZ		ICD-10-PCS	
0PN93ZZ		ICD-10-PCS	
0PN94ZZ		ICD-10-PCS	
	Release Left Clavicle, Open Approach	ICD-10-PCS	
OPNB3ZZ		ICD-10-PCS	
	Release Left Clavicle, Percutaneous Endoscopic Approach	ICD-10-PCS	
	Release Right Radius, Open Approach	ICD-10-PCS	
	Release Right Radius, Percutaneous Approach	ICD-10-PCS	
	Release Right Radius, Percutaneous Endoscopic Approach	ICD-10-PCS	
OPNJOZZ	Release Left Radius, Open Approach	ICD-10-PCS	
OPNJ3ZZ	Release Left Radius, Open Approach Release Left Radius, Percutaneous Approach	ICD-10-PCS	
OPNJ4ZZ	Release Left Radius, Percutaneous Endoscopic Approach	ICD-10-PCS	
OPNK0ZZ		ICD-10-PCS	
OPNK3ZZ		ICD-10-PCS	
OPNK322		ICD-10-PCS	
OPNLOZZ		ICD-10-PCS	
UT NLUZZ	ncicuse cert olina, open Approach	10-10-103	TOLEUUIE



Code	Description	Code Type	Code Category
OPNL3ZZ	Release Left Ulna, Percutaneous Approach	ICD-10-PCS	
0PNL3ZZ	Release Left Ulna, Percutaneous Endoscopic Approach	ICD-10-PCS	
0PP004Z	Removal of Internal Fixation Device from Sternum, Open Approach	ICD-10-PCS	
0PP007Z	Removal of Autologous Tissue Substitute from Sternum, Open Approach	ICD-10-PCS	
OPPOOJZ	Removal of Synthetic Substitute from Sternum, Open Approach	ICD-10-PCS	
OPPOOKZ	Removal of Nonautologous Tissue Substitute from Sternum, Open Approach	ICD-10-PCS	
0PP034Z	Removal of Internal Fixation Device from Sternum, Percutaneous Approach	ICD-10-PCS	
0PP037Z	Removal of Autologous Tissue Substitute from Sternum, Percutaneous Approach	ICD-10-PCS	
0PP03JZ	Removal of Synthetic Substitute from Sternum, Percutaneous Approach	ICD-10-PCS	
0PP03KZ	Removal of Nonautologous Tissue Substitute from Sternum, Percutaneous Approach	ICD-10-PCS	
0PP044Z	Removal of Internal Fixation Device from Sternum, Percutaneous Endoscopic Approach	ICD-10-PCS	Procedure
0PP047Z	Removal of Autologous Tissue Substitute from Sternum, Percutaneous Endoscopic Approach	ICD-10-PCS	Procedure
0PP04JZ	Removal of Synthetic Substitute from Sternum, Percutaneous Endoscopic Approach	ICD-10-PCS	Procedure
0PP04KZ	Removal of Nonautologous Tissue Substitute from Sternum, Percutaneous Endoscopic Approach	ICD-10-PCS	Procedure
0PP104Z	Removal of Internal Fixation Device from 1 to 2 Ribs, Open Approach	ICD-10-PCS	Procedure
0PP107Z	Removal of Autologous Tissue Substitute from 1 to 2 Ribs, Open Approach	ICD-10-PCS	Procedure
OPP10JZ	Removal of Synthetic Substitute from 1 to 2 Ribs, Open Approach	ICD-10-PCS	Procedure
OPP10KZ	Removal of Nonautologous Tissue Substitute from 1 to 2 Ribs, Open Approach	ICD-10-PCS	Procedure
0PP134Z	Removal of Internal Fixation Device from 1 to 2 Ribs, Percutaneous Approach	ICD-10-PCS	Procedure
0PP137Z	Removal of Autologous Tissue Substitute from 1 to 2 Ribs, Percutaneous Approach	ICD-10-PCS	Procedure
OPP13JZ	Removal of Synthetic Substitute from 1 to 2 Ribs, Percutaneous Approach	ICD-10-PCS	Procedure
OPP13KZ	Removal of Nonautologous Tissue Substitute from 1 to 2 Ribs, Percutaneous Approach	ICD-10-PCS	Procedure
0PP144Z	Removal of Internal Fixation Device from 1 to 2 Ribs, Percutaneous Endoscopic Approach	ICD-10-PCS	Procedure
0PP147Z	Removal of Autologous Tissue Substitute from 1 to 2 Ribs, Percutaneous Endoscopic Approach	ICD-10-PCS	Procedure
0PP14JZ	Removal of Synthetic Substitute from 1 to 2 Ribs, Percutaneous Endoscopic Approach	ICD-10-PCS	Procedure
OPP14KZ	Removal of Nonautologous Tissue Substitute from 1 to 2 Ribs, Percutaneous Endoscopic Approach	ICD-10-PCS	Procedure
0PP204Z	Removal of Internal Fixation Device from 3 or More Ribs, Open Approach	ICD-10-PCS	Procedure
0PP207Z	Removal of Autologous Tissue Substitute from 3 or More Ribs, Open Approach	ICD-10-PCS	Procedure
0PP20JZ	Removal of Synthetic Substitute from 3 or More Ribs, Open Approach	ICD-10-PCS	Procedure
OPP20KZ	Removal of Nonautologous Tissue Substitute from 3 or More Ribs, Open Approach	ICD-10-PCS	Procedure
0PP234Z	Removal of Internal Fixation Device from 3 or More Ribs, Percutaneous Approach	ICD-10-PCS	Procedure
0PP237Z	Removal of Autologous Tissue Substitute from 3 or More Ribs, Percutaneous Approach	ICD-10-PCS	
0PP23JZ	Removal of Synthetic Substitute from 3 or More Ribs, Percutaneous Approach	ICD-10-PCS	Procedure
0PP23KZ	Removal of Nonautologous Tissue Substitute from 3 or More Ribs, Percutaneous Approach		



Code	Description	Code Type	
0PP244Z	Removal of Internal Fixation Device from 3 or More Ribs, Percutaneous Endoscopic	ICD-10-PCS	Procedure
	Approach		
0PP247Z	Removal of Autologous Tissue Substitute from 3 or More Ribs, Percutaneous Endoscopic	ICD-10-PCS	Procedure
0002417	Approach Removal of Sunthetic Substitute from 2 or More Bibs, Bereutaneous Endessenie Approach		Drocoduro
0PP24JZ	Removal of Synthetic Substitute from 3 or More Ribs, Percutaneous Endoscopic Approach	ICD-10-PCS	Procedure
0PP24KZ	Removal of Nonautologous Tissue Substitute from 3 or More Ribs, Percutaneous	ICD-10-PCS	Procedure
01124112	Endoscopic Approach	100 101 05	Troccure
0PP504Z	Removal of Internal Fixation Device from Right Scapula, Open Approach	ICD-10-PCS	Procedure
0PP507Z	Removal of Autologous Tissue Substitute from Right Scapula, Open Approach	ICD-10-PCS	
OPP50JZ	Removal of Synthetic Substitute from Right Scapula, Open Approach	ICD-10-PCS	
OPP50KZ	Removal of Nonautologous Tissue Substitute from Right Scapula, Open Approach	ICD-10-PCS	
0PP534Z	Removal of Internal Fixation Device from Right Scapula, Percutaneous Approach	ICD-10-PCS	
0PP537Z	Removal of Autologous Tissue Substitute from Right Scapula, Percutaneous Approach	ICD-10-PCS	
0FF 3372	Removal of Autologous fissue substitute from Right Scapula, Percutaneous Approach	100-10-105	FIOCEDUIE
0PP53JZ	Removal of Synthetic Substitute from Right Scapula, Percutaneous Approach	ICD-10-PCS	Procedure
0PP53KZ	Removal of Nonautologous Tissue Substitute from Right Scapula, Percutaneous Approach	ICD-10-PCS	
UFFJJKZ	Removal of Nonautologous fissue substitute from hight scapula, Percutaneous Approach	100-10-105	FIOCEDUIE
0PP544Z	Removal of Internal Fixation Device from Right Scapula, Percutaneous Endoscopic	ICD-10-PCS	Procedure
0113442	Approach	100 101 05	rioccuare
0PP547Z	Removal of Autologous Tissue Substitute from Right Scapula, Percutaneous Endoscopic	ICD-10-PCS	Procoduro
0FF 5472	Approach	100-10-103	FIOCEGUIE
0PP54JZ	Removal of Synthetic Substitute from Right Scapula, Percutaneous Endoscopic Approach	ICD-10-PCS	Procoduro
UFF J4JZ	Removal of Synthetic Substitute from Right Scapula, Percutaneous Endoscopic Approach	100-10-203	FIOCEUUIE
0PP54KZ	Removal of Nonautologous Tissue Substitute from Right Scapula, Percutaneous Endoscopic		Procedure
UFF J4KZ	Approach	100-10-103	FIOCEDUIE
0PP604Z	Removal of Internal Fixation Device from Left Scapula, Open Approach	ICD-10-PCS	Procedure
0PP6042	Removal of Autologous Tissue Substitute from Left Scapula, Open Approach	ICD-10-PCS	
OPP60JZ	Removal of Synthetic Substitute from Left Scapula, Open Approach	ICD-10-PCS	
OPP60KZ	Removal of Nonautologous Tissue Substitute from Left Scapula, Open Approach	ICD-10-PCS	
0PP634Z	Removal of Internal Fixation Device from Left Scapula, Percutaneous Approach	ICD-10-PCS	
0PP637Z	Removal of Autologous Tissue Substitute from Left Scapula, Percutaneous Approach	ICD-10-PCS	Procedure
0000017		100 40 000	
0PP63JZ	Removal of Synthetic Substitute from Left Scapula, Percutaneous Approach	ICD-10-PCS	
0PP63KZ	Removal of Nonautologous Tissue Substitute from Left Scapula, Percutaneous Approach	ICD-10-PCS	Procedure
0PP644Z	Removal of Internal Fixation Device from Left Scapula, Percutaneous Endoscopic Approach	ICD-10-PCS	Procedure
0000477			
0PP647Z	Removal of Autologous Tissue Substitute from Left Scapula, Percutaneous Endoscopic	ICD-10-PCS	Procedure
	Approach		
0PP64JZ	Removal of Synthetic Substitute from Left Scapula, Percutaneous Endoscopic Approach	ICD-10-PCS	Procedure
0PP64KZ	Removal of Nonautologous Tissue Substitute from Left Scapula, Percutaneous Endoscopic	ICD-10-PCS	Procedure
	Approach		
0PP704Z	Removal of Internal Fixation Device from Right Glenoid Cavity, Open Approach	ICD-10-PCS	
0PP707Z	Removal of Autologous Tissue Substitute from Right Glenoid Cavity, Open Approach	ICD-10-PCS	Procedure



Code	Description	Code Type	Code Category
OPP70JZ	Removal of Synthetic Substitute from Right Glenoid Cavity, Open Approach	ICD-10-PCS	
OPP70KZ	Removal of Nonautologous Tissue Substitute from Right Glenoid Cavity, Open Approach	ICD-10-PCS	
	Removal of Nonautologous rissue substitute from right ofenoid eavily, open Approach	100 101 05	rioccuire
0PP734Z	Removal of Internal Fixation Device from Right Glenoid Cavity, Percutaneous Approach	ICD-10-PCS	Procedure
	······································		
0PP737Z	Removal of Autologous Tissue Substitute from Right Glenoid Cavity, Percutaneous	ICD-10-PCS	Procedure
	Approach		
0PP73JZ	Removal of Synthetic Substitute from Right Glenoid Cavity, Percutaneous Approach	ICD-10-PCS	Procedure
OPP73KZ	Removal of Nonautologous Tissue Substitute from Right Glenoid Cavity, Percutaneous	ICD-10-PCS	Procedure
	Approach		
0PP744Z	Removal of Internal Fixation Device from Right Glenoid Cavity, Percutaneous Endoscopic	ICD-10-PCS	Procedure
	Approach		
0PP747Z	Removal of Autologous Tissue Substitute from Right Glenoid Cavity, Percutaneous	ICD-10-PCS	Procedure
	Endoscopic Approach		
OPP74JZ	Removal of Synthetic Substitute from Right Glenoid Cavity, Percutaneous Endoscopic	ICD-10-PCS	Procedure
	Approach		
OPP74KZ	Removal of Nonautologous Tissue Substitute from Right Glenoid Cavity, Percutaneous	ICD-10-PCS	Procedure
000047	Endoscopic Approach		Drocoduro
0PP804Z	Removal of Internal Fixation Device from Left Glenoid Cavity, Open Approach	ICD-10-PCS	
OPP807Z OPP80JZ	Removal of Autologous Tissue Substitute from Left Glenoid Cavity, Open Approach Removal of Synthetic Substitute from Left Glenoid Cavity, Open Approach	ICD-10-PCS ICD-10-PCS	
OPP80JZ OPP80KZ	Removal of Nonautologous Tissue Substitute from Left Glenoid Cavity, Open Approach	ICD-10-PCS	
UFFOURZ	Removal of Nonautologous fissue substitute from Left Glenolu Cavity, Open Approach	10-10-203	FIOCEUUIE
0PP834Z	Removal of Internal Fixation Device from Left Glenoid Cavity, Percutaneous Approach	ICD-10-PCS	Procedure
0PP837Z	Removal of Autologous Tissue Substitute from Left Glenoid Cavity, Percutaneous Approach	ICD-10-PCS	Procedure
OPP83JZ	Removal of Synthetic Substitute from Left Glenoid Cavity, Percutaneous Approach	ICD-10-PCS	
OPP83KZ	Removal of Nonautologous Tissue Substitute from Left Glenoid Cavity, Percutaneous	ICD-10-PCS	Procedure
0000447	Approach Barrand of Internal Firstian Device from Left Classic Cruits, Devictor and Fisher and		Descalations
0PP844Z	Removal of Internal Fixation Device from Left Glenoid Cavity, Percutaneous Endoscopic	ICD-10-PCS	Procedure
0PP847Z	Approach Removal of Autologous Tissue Substitute from Left Glenoid Cavity, Percutaneous	ICD-10-PCS	Drocoduro
0996472		ICD-10-PC3	Procedure
0PP84JZ	Endoscopic Approach Removal of Synthetic Substitute from Left Glenoid Cavity, Percutaneous Endoscopic	ICD-10-PCS	Procedure
0110452	Approach		Trocedure
0PP84KZ	Removal of Nonautologous Tissue Substitute from Left Glenoid Cavity, Percutaneous	ICD-10-PCS	Procedure
01101112	Endoscopic Approach		ribecuare
0PP904Z	Removal of Internal Fixation Device from Right Clavicle, Open Approach	ICD-10-PCS	Procedure
0PP907Z	Removal of Autologous Tissue Substitute from Right Clavicle, Open Approach	ICD-10-PCS	
0PP90JZ	Removal of Synthetic Substitute from Right Clavicle, Open Approach	ICD-10-PCS	
OPP90KZ	Removal of Nonautologous Tissue Substitute from Right Clavicle, Open Approach	ICD-10-PCS	
0PP934Z	Removal of Internal Fixation Device from Right Clavicle, Percutaneous Approach	ICD-10-PCS	Procedure
0PP937Z	Removal of Autologous Tissue Substitute from Right Clavicle, Percutaneous Approach	ICD-10-PCS	Procedure
0PP93JZ	Removal of Synthetic Substitute from Right Clavicle, Percutaneous Approach	ICD-10-PCS	Procedure



Code	Description	Code Type	Code Category
0PP93KZ		ICD-10-PCS	
0		102 20 1 00	
0PP944Z	Removal of Internal Fixation Device from Right Clavicle, Percutaneous Endoscopic	ICD-10-PCS	Procedure
	Approach		
0PP9472	Removal of Autologous Tissue Substitute from Right Clavicle, Percutaneous Endoscopic	ICD-10-PCS	Procedure
	Approach		
0PP94JZ	Removal of Synthetic Substitute from Right Clavicle, Percutaneous Endoscopic Approach	ICD-10-PCS	Procedure
OPP94KZ		ICD-10-PCS	Procedure
	Approach		
OPPB042		ICD-10-PCS	
0PPB072		ICD-10-PCS	
OPPBOJZ	, , , , , , , , , , , , , , , , , , , ,	ICD-10-PCS	
OPPB0K2	o , 1 11	ICD-10-PCS	Procedure
OPPB342	Removal of Internal Fixation Device from Left Clavicle, Percutaneous Approach	ICD-10-PCS	Procedure
0PPB372	Removal of Autologous Tissue Substitute from Left Clavicle, Percutaneous Approach	ICD-10-PCS	Procedure
0PPB3JZ	Removal of Synthetic Substitute from Left Clavicle, Percutaneous Approach	ICD-10-PCS	Procedure
ОРРВЗК2	Removal of Nonautologous Tissue Substitute from Left Clavicle, Percutaneous Approach	ICD-10-PCS	Procedure
OPPB442	Removal of Internal Fixation Device from Left Clavicle, Percutaneous Endoscopic Approach	ICD-10-PCS	Procedure
0PPB472	Removal of Autologous Tissue Substitute from Left Clavicle, Percutaneous Endoscopic	ICD-10-PCS	Procedure
	Approach		
OPPB4JZ	Removal of Synthetic Substitute from Left Clavicle, Percutaneous Endoscopic Approach	ICD-10-PCS	Procedure
OPPB4KZ	Removal of Nonautologous Tissue Substitute from Left Clavicle, Percutaneous Endoscopic	ICD-10-PCS	Procedure
	Approach		
0PPH042	Removal of Internal Fixation Device from Right Radius, Open Approach	ICD-10-PCS	Procedure
0PPH052	Removal of External Fixation Device from Right Radius, Open Approach	ICD-10-PCS	Procedure
0PPH072	Removal of Autologous Tissue Substitute from Right Radius, Open Approach	ICD-10-PCS	Procedure
OPPHOJZ	Removal of Synthetic Substitute from Right Radius, Open Approach	ICD-10-PCS	Procedure
ОРРНОК	Removal of Nonautologous Tissue Substitute from Right Radius, Open Approach	ICD-10-PCS	Procedure
0PPH342	Removal of Internal Fixation Device from Right Radius, Percutaneous Approach	ICD-10-PCS	Procedure
0PPH352		ICD-10-PCS	Procedure
0PPH372		ICD-10-PCS	
0PPH3JZ	Removal of Synthetic Substitute from Right Radius, Percutaneous Approach	ICD-10-PCS	Procedure
ОРРНЗК		ICD-10-PCS	
0PPH442	Removal of Internal Fixation Device from Right Radius, Percutaneous Endoscopic Approach	ICD-10-PCS	Procedure
0PPH452	Removal of External Fixation Device from Right Radius, Percutaneous Endoscopic	ICD-10-PCS	Procedure
	Approach		
0PPH472		ICD-10-PCS	Procedure
	Approach		
	· · · · · · · · · · · · · · · · · · ·		



Code	Description	Code Type	
0PPH4JZ	Removal of Synthetic Substitute from Right Radius, Percutaneous Endoscopic Approach	ICD-10-PCS	Procedure
	Removal of Nonautologous Tissue Substitute from Right Radius, Percutaneous Endoscopic		Drocoduro
0PPH4KZ	Approach	ICD-10-PC3	Procedure
0PPJ04Z	Removal of Internal Fixation Device from Left Radius, Open Approach	ICD-10-PCS	Procedure
OPPJ05Z	Removal of External Fixation Device from Left Radius, Open Approach	ICD-10-PCS	
OPPJ07Z	Removal of Autologous Tissue Substitute from Left Radius, Open Approach	ICD-10-PCS	
OPPJOJZ	Removal of Synthetic Substitute from Left Radius, Open Approach	ICD-10-PCS	
OPPJOKZ	Removal of Nonautologous Tissue Substitute from Left Radius, Open Approach	ICD-10-PCS	
0PPJ34Z	Removal of Internal Fixation Device from Left Radius, Percutaneous Approach	ICD-10-PCS	
0PPJ35Z	Removal of External Fixation Device from Left Radius, Percutaneous Approach	ICD-10-PCS	
0PPJ37Z	Removal of Autologous Tissue Substitute from Left Radius, Percutaneous Approach	ICD-10-PCS	Procedure
0PPJ3JZ	Removal of Synthetic Substitute from Left Radius, Percutaneous Approach	ICD-10-PCS	Procedure
0PPJ3KZ	Removal of Nonautologous Tissue Substitute from Left Radius, Percutaneous Approach	ICD-10-PCS	
0001447	Demousl of Internal Fination Daviss from Loft Dadius, Derouteneous Endessonis Approach		Dracadura
OPPJ44Z	Removal of Internal Fixation Device from Left Radius, Percutaneous Endoscopic Approach	ICD-10-PCS	Procedure
OPPJ45Z	Removal of External Fixation Device from Left Radius, Percutaneous Endoscopic Approach	ICD-10-PCS	Procedure
0PPJ47Z	Removal of Autologous Tissue Substitute from Left Radius, Percutaneous Endoscopic	ICD-10-PCS	Procedure
	Approach		
0PPJ4JZ	Removal of Synthetic Substitute from Left Radius, Percutaneous Endoscopic Approach	ICD-10-PCS	Procedure
OPPJ4KZ	Removal of Nonautologous Tissue Substitute from Left Radius, Percutaneous Endoscopic Approach	ICD-10-PCS	Procedure
OPPK04Z	Removal of Internal Fixation Device from Right Ulna, Open Approach	ICD-10-PCS	Procedure
OPPK05Z	Removal of External Fixation Device from Right Ulna, Open Approach	ICD-10-PCS	Procedure
OPPK07Z	Removal of Autologous Tissue Substitute from Right Ulna, Open Approach	ICD-10-PCS	Procedure
OPPKOJZ	Removal of Synthetic Substitute from Right Ulna, Open Approach	ICD-10-PCS	Procedure
OPPKOKZ	Removal of Nonautologous Tissue Substitute from Right Ulna, Open Approach	ICD-10-PCS	Procedure
OPPK34Z	Removal of Internal Fixation Device from Right Ulna, Percutaneous Approach	ICD-10-PCS	Procedure
OPPK35Z	Removal of External Fixation Device from Right Ulna, Percutaneous Approach	ICD-10-PCS	Procedure
OPPK37Z	Removal of Autologous Tissue Substitute from Right Ulna, Percutaneous Approach	ICD-10-PCS	Procedure
OPPK3JZ	Removal of Synthetic Substitute from Right Ulna, Percutaneous Approach	ICD-10-PCS	Procedure
ОРРКЗКZ	Removal of Nonautologous Tissue Substitute from Right Ulna, Percutaneous Approach	ICD-10-PCS	Procedure
ОРРК44Z	Removal of Internal Fixation Device from Right Ulna, Percutaneous Endoscopic Approach	ICD-10-PCS	Procedure
ОРРК45Z	Removal of External Fixation Device from Right Ulna, Percutaneous Endoscopic Approach	ICD-10-PCS	Procedure
OPPK47Z	Removal of Autologous Tissue Substitute from Right Ulna, Percutaneous Endoscopic	ICD-10-PCS	Procedure
OPPK4JZ	Approach Removal of Synthetic Substitute from Right Ulna, Percutaneous Endoscopic Approach	ICD-10-PCS	Procedure
ОРРК4КZ	Removal of Nonautologous Tissue Substitute from Right Ulna, Percutaneous Endoscopic	ICD-10-PCS	Procedure
0PPL04Z	Approach Removal of Internal Fixation Device from Left Ulna, Open Approach	ICD-10-PCS	Procedure



Codo	Description	Codo Turo	Codo Cotoromi
Code 0PPL05Z	Description Removal of External Fixation Device from Left Ulna, Open Approach	Code Type ICD-10-PCS	Code Category
OPPL07Z	Removal of Autologous Tissue Substitute from Left Ulna, Open Approach	ICD-10-PCS	
OPPLOJZ	Removal of Synthetic Substitute from Left Ulna, Open Approach	ICD-10-PCS	
OPPLOKZ	Removal of Nonautologous Tissue Substitute from Left Ulna, Open Approach	ICD-10-PCS	
OPPL34Z	Removal of Internal Fixation Device from Left Ulna, Percutaneous Approach	ICD-10-PCS	
OPPL35Z	Removal of External Fixation Device from Left Ulna, Percutaneous Approach	ICD-10-PCS	
OPPL37Z	Removal of Autologous Tissue Substitute from Left Ulna, Percutaneous Approach	ICD-10-PCS	
0PPL3JZ	Removal of Synthetic Substitute from Left Ulna, Percutaneous Approach	ICD-10-PCS	
0PPL3KZ	Removal of Nonautologous Tissue Substitute from Left Ulna, Percutaneous Approach	ICD-10-PCS	Procedure
0PPL44Z	Removal of Internal Fixation Device from Left Ulna, Percutaneous Endoscopic Approach	ICD-10-PCS	Procedure
0PPL45Z	Removal of External Fixation Device from Left Ulna, Percutaneous Endoscopic Approach	ICD-10-PCS	Procedure
OPPL47Z	Removal of Autologous Tissue Substitute from Left Ulna, Percutaneous Endoscopic Approach	ICD-10-PCS	Procedure
0PPL4JZ	Removal of Synthetic Substitute from Left Ulna, Percutaneous Endoscopic Approach	ICD-10-PCS	Procedure
0PPL4KZ	Removal of Nonautologous Tissue Substitute from Left Ulna, Percutaneous Endoscopic Approach	ICD-10-PCS	Procedure
0PQ00ZZ	Repair Sternum, Open Approach	ICD-10-PCS	Procoduro
0PQ002Z 0PQ03ZZ		ICD-10-PCS	
0PQ0322 0PQ04ZZ		ICD-10-PCS	
0PQ0422 0PQ0XZZ		ICD-10-PCS	
0PQ0XZZ 0PQ10ZZ		ICD-10-PCS	
	Repair 1 to 2 Ribs, Percutaneous Approach	ICD-10-PCS	
0PQ1322 0PQ14ZZ		ICD-10-PCS	
	Repair 1 to 2 Ribs, External Approach	ICD-10-PCS	
	Repair 3 or More Ribs, Open Approach	ICD-10-PCS	
	Repair 3 or More Ribs, Percutaneous Approach	ICD-10-PCS	
	Repair 3 or More Ribs, Percutaneous Endoscopic Approach	ICD-10-PCS	
	Repair 3 or More Ribs, External Approach	ICD-10-PCS	
	Repair Right Scapula, Open Approach	ICD-10-PCS	
	Repair Right Scapula, Percutaneous Approach	ICD-10-PCS	
	Repair Right Scapula, Percutaneous Endoscopic Approach	ICD-10-PCS	
0PQ5XZZ		ICD-10-PCS	
	Repair Left Scapula, Open Approach	ICD-10-PCS	
	Repair Left Scapula, Percutaneous Approach	ICD-10-PCS	
0PQ64ZZ		ICD-10-PCS	
	Repair Left Scapula, External Approach	ICD-10-PCS	
0PQ70ZZ		ICD-10-PCS	
0PQ73ZZ		ICD-10-PCS	
0PQ74ZZ		ICD-10-PCS	
	Repair Right Glenoid Cavity, External Approach	ICD-10-PCS	
0PQ80ZZ		ICD-10-PCS	
	Repair Left Glenoid Cavity, Percutaneous Approach	ICD-10-PCS	
0PQ84ZZ	Repair Left Glenoid Cavity, Percutaneous Endoscopic Approach	ICD-10-PCS	Procedure



Code	Description	Code Type	Code Category
0PQ8XZZ		ICD-10-PCS	
0PQ90ZZ		ICD-10-PCS	
0PQ93ZZ		ICD-10-PCS	
0PQ94ZZ		ICD-10-PCS	Procedure
0PQ9XZZ		ICD-10-PCS	Procedure
0PQB0ZZ	Repair Left Clavicle, Open Approach	ICD-10-PCS	Procedure
0PQB3ZZ	Repair Left Clavicle, Percutaneous Approach	ICD-10-PCS	Procedure
0PQB4ZZ	Repair Left Clavicle, Percutaneous Endoscopic Approach	ICD-10-PCS	Procedure
OPQBXZZ	Repair Left Clavicle, External Approach	ICD-10-PCS	Procedure
0PQH0ZZ	Repair Right Radius, Open Approach	ICD-10-PCS	Procedure
0PQH3ZZ	Repair Right Radius, Percutaneous Approach	ICD-10-PCS	Procedure
0PQH4ZZ	Repair Right Radius, Percutaneous Endoscopic Approach	ICD-10-PCS	Procedure
OPQHXZZ	Repair Right Radius, External Approach	ICD-10-PCS	Procedure
0PQJ0ZZ	Repair Left Radius, Open Approach	ICD-10-PCS	Procedure
0PQJ3ZZ	Repair Left Radius, Percutaneous Approach	ICD-10-PCS	Procedure
0PQJ4ZZ	Repair Left Radius, Percutaneous Endoscopic Approach	ICD-10-PCS	Procedure
OPQJXZZ	Repair Left Radius, External Approach	ICD-10-PCS	Procedure
OPQK0ZZ	Repair Right Ulna, Open Approach	ICD-10-PCS	Procedure
0PQK3ZZ		ICD-10-PCS	Procedure
0PQK4ZZ		ICD-10-PCS	
OPQKXZZ		ICD-10-PCS	
OPQL0ZZ	Repair Left Ulna, Open Approach	ICD-10-PCS	
0PQL3ZZ	Repair Left Ulna, Percutaneous Approach	ICD-10-PCS	
0PQL4ZZ	Repair Left Ulna, Percutaneous Endoscopic Approach	ICD-10-PCS	
OPQLXZZ	Repair Left Ulna, External Approach	ICD-10-PCS	
OPROOJZ	Replacement of Sternum with Synthetic Substitute, Open Approach	ICD-10-PCS	
OPR03JZ	Replacement of Sternum with Synthetic Substitute, Percutaneous Approach	ICD-10-PCS	
0PR04JZ	Replacement of Sternum with Synthetic Substitute, Percutaneous Endoscopic Approach	ICD-10-PCS	Procedure
OPR10JZ	Replacement of 1 to 2 Ribs with Synthetic Substitute, Open Approach	ICD-10-PCS	Procedure
OPR13JZ	Replacement of 1 to 2 Ribs with Synthetic Substitute, Percutaneous Approach	ICD-10-PCS	Procedure
OPR14JZ	Replacement of 1 to 2 Ribs with Synthetic Substitute, Percutaneous Endoscopic Approach	ICD-10-PCS	Procedure
0PR20JZ	Replacement of 3 or More Ribs with Synthetic Substitute, Open Approach	ICD-10-PCS	Procedure
0PR23JZ	Replacement of 3 or More Ribs with Synthetic Substitute, Percutaneous Approach	ICD-10-PCS	Procedure
0PR24JZ	Replacement of 3 or More Ribs with Synthetic Substitute, Percutaneous Endoscopic	ICD-10-PCS	
	Approach		
0PR50JZ	Replacement of Right Scapula with Synthetic Substitute, Open Approach	ICD-10-PCS	Procedure
0PR53JZ	Replacement of Right Scapula with Synthetic Substitute, Percutaneous Approach	ICD-10-PCS	Procedure
0PR54JZ	Replacement of Right Scapula with Synthetic Substitute, Percutaneous Endoscopic	ICD-10-PCS	Procedure
	Approach		
0PR60JZ	Replacement of Left Scapula with Synthetic Substitute, Open Approach	ICD-10-PCS	Procedure
0PR63JZ	Replacement of Left Scapula with Synthetic Substitute, Percutaneous Approach	ICD-10-PCS	Procedure
0PR64JZ	Replacement of Left Scapula with Synthetic Substitute, Percutaneous Endoscopic	ICD-10-PCS	Procedure
	Approach		
OPR70JZ	Replacement of Right Glenoid Cavity with Synthetic Substitute, Open Approach	ICD-10-PCS	Procedure



Code	Description	Code Type	Code Category
OPR73JZ	Replacement of Right Glenoid Cavity with Synthetic Substitute, Percutaneous Approach	ICD-10-PCS	
0110352		100 10 1 00	1 loccuti c
0PR74JZ	Replacement of Right Glenoid Cavity with Synthetic Substitute, Percutaneous Endoscopic	ICD-10-PCS	Procedure
	Approach		
OPR80JZ	Replacement of Left Glenoid Cavity with Synthetic Substitute, Open Approach	ICD-10-PCS	Procedure
0PR83JZ	Replacement of Left Glenoid Cavity with Synthetic Substitute, Percutaneous Approach	ICD-10-PCS	Procedure
0PR84JZ	Replacement of Left Glenoid Cavity with Synthetic Substitute, Percutaneous Endoscopic	ICD-10-PCS	Procedure
	Approach		
OPR90JZ	Replacement of Right Clavicle with Synthetic Substitute, Open Approach	ICD-10-PCS	
OPR93JZ	Replacement of Right Clavicle with Synthetic Substitute, Percutaneous Approach	ICD-10-PCS	
0PR94JZ	Replacement of Right Clavicle with Synthetic Substitute, Percutaneous Endoscopic Approach	ICD-10-PCS	Procedure
OPRBOJZ	Replacement of Left Clavicle with Synthetic Substitute, Open Approach	ICD-10-PCS	Procedure
OPRB3JZ	Replacement of Left Clavicle with Synthetic Substitute, Percutaneous Approach	ICD-10-PCS	Procedure
OPRB4JZ	Replacement of Left Clavicle with Synthetic Substitute, Percutaneous Endoscopic Approach		Procedure
0.110.02			
OPRHOJZ	Replacement of Right Radius with Synthetic Substitute, Open Approach	ICD-10-PCS	Procedure
0PRH3JZ	Replacement of Right Radius with Synthetic Substitute, Percutaneous Approach	ICD-10-PCS	Procedure
0PRH4JZ	Replacement of Right Radius with Synthetic Substitute, Percutaneous Endoscopic	ICD-10-PCS	Procedure
	Approach		
OPRJOJZ	Replacement of Left Radius with Synthetic Substitute, Open Approach	ICD-10-PCS	Procedure
0PRJ3JZ	Replacement of Left Radius with Synthetic Substitute, Percutaneous Approach	ICD-10-PCS	Procedure
0PRJ4JZ	Replacement of Left Radius with Synthetic Substitute, Percutaneous Endoscopic Approach	ICD-10-PCS	Procedure
OPRKOJZ	Replacement of Right Ulna with Synthetic Substitute, Open Approach	ICD-10-PCS	Procedure
0PRK3JZ	Replacement of Right Ulna with Synthetic Substitute, Percutaneous Approach	ICD-10-PCS	
OPRK4JZ	Replacement of Right Ulna with Synthetic Substitute, Percutaneous Endoscopic Approach	ICD-10-PCS	Procedure
OPRLOJZ	Replacement of Left Ulna with Synthetic Substitute, Open Approach	ICD-10-PCS	Procedure
OPRL3JZ	Replacement of Left Ulna with Synthetic Substitute, Percutaneous Approach	ICD-10-PCS	Procedure
OPRL4JZ	Replacement of Left Ulna with Synthetic Substitute, Percutaneous Endoscopic Approach	ICD-10-PCS	
OF ITE+JZ		100 101 05	rioccutic
0PSH04Z	Reposition Right Radius with Internal Fixation Device, Open Approach	ICD-10-PCS	Procedure
0PSH05Z	Reposition Right Radius with External Fixation Device, Open Approach	ICD-10-PCS	Procedure
0PSH06Z	Reposition Right Radius with Intramedullary Internal Fixation Device, Open Approach	ICD-10-PCS	Procedure
00011007	Dependence Diskt Dedition with Managelener Esternal Estation Device, Open Approach		Dresedure
OPSHOBZ	Reposition Right Radius with Monoplanar External Fixation Device, Open Approach	ICD-10-PCS	Procedure
0PSH0CZ	Reposition Right Radius with Ring External Fixation Device, Open Approach	ICD-10-PCS	Procedure
0PSH0DZ	Reposition Right Radius with Hybrid External Fixation Device, Open Approach	ICD-10-PCS	Procedure
0PSH0ZZ	Reposition Right Radius, Open Approach	ICD-10-PCS	Procedure
0PSH34Z	Reposition Right Radius with Internal Fixation Device, Percutaneous Approach	ICD-10-PCS	Procedure
0PSH35Z	Reposition Right Radius with External Fixation Device, Percutaneous Approach	ICD-10-PCS	Procedure
0PSH36Z	Reposition Right Radius with Intramedullary Internal Fixation Device, Percutaneous	ICD-10-PCS	Procedure
	Approach		



Code	Description	Code Type	Code Category
0PSH3BZ	Reposition Right Radius with Monoplanar External Fixation Device, Percutaneous	ICD-10-PCS	Procedure
	Approach		
0PSH3CZ	Reposition Right Radius with Ring External Fixation Device, Percutaneous Approach	ICD-10-PCS	Procedure
0PSH3DZ	Reposition Right Radius with Hybrid External Fixation Device, Percutaneous Approach	ICD-10-PCS	Procedure
0PSH3ZZ	Reposition Right Radius, Percutaneous Approach	ICD-10-PCS	
0PSH44Z	Reposition Right Radius with Internal Fixation Device, Percutaneous Endoscopic Approach	ICD-10-PCS	Procedure
0PSH45Z	Reposition Right Radius with External Fixation Device, Percutaneous Endoscopic Approach	ICD-10-PCS	Procedure
0PSH46Z	Reposition Right Radius with Intramedullary Internal Fixation Device, Percutaneous	ICD-10-PCS	Procedure
0PSH4BZ	Endoscopic Approach Reposition Right Radius with Monoplanar External Fixation Device, Percutaneous	ICD-10-PCS	Procedure
0PSH4CZ	Endoscopic Approach Reposition Right Radius with Ring External Fixation Device, Percutaneous Endoscopic	ICD-10-PCS	Procedure
0PSH4DZ	Approach Reposition Right Radius with Hybrid External Fixation Device, Percutaneous Endoscopic Approach	ICD-10-PCS	Procedure
0PSH4ZZ	Reposition Right Radius, Percutaneous Endoscopic Approach	ICD-10-PCS	Procedure
OPSHXZZ	Reposition Right Radius, External Approach	ICD-10-PCS	
0PSJ04Z	Reposition Left Radius with Internal Fixation Device, Open Approach	ICD-10-PCS	
0PSJ05Z	Reposition Left Radius with External Fixation Device, Open Approach	ICD-10-PCS	
0PSJ06Z	Reposition Left Radius with Intramedullary Internal Fixation Device, Open Approach	ICD-10-PCS	
0.0000			
OPSJOBZ	Reposition Left Radius with Monoplanar External Fixation Device, Open Approach	ICD-10-PCS	Procedure
0PSJ0CZ	Reposition Left Radius with Ring External Fixation Device, Open Approach	ICD-10-PCS	Procedure
OPSJODZ	Reposition Left Radius with Hybrid External Fixation Device, Open Approach	ICD-10-PCS	
OPSJOZZ	Reposition Left Radius, Open Approach	ICD-10-PCS	
0PSJ34Z	Reposition Left Radius with Internal Fixation Device, Percutaneous Approach	ICD-10-PCS	
0PSJ35Z	Reposition Left Radius with External Fixation Device, Percutaneous Approach	ICD-10-PCS	
0PSJ36Z	Reposition Left Radius with Intramedullary Internal Fixation Device, Percutaneous	ICD-10-PCS	
01 33302	Approach		Trocedure
0PSJ3BZ	Reposition Left Radius with Monoplanar External Fixation Device, Percutaneous Approach	ICD-10-PCS	Procedure
0PSJ3CZ	Reposition Left Radius with Ring External Fixation Device, Percutaneous Approach	ICD-10-PCS	
0PSJ3DZ	Reposition Left Radius with Hybrid External Fixation Device, Percutaneous Approach	ICD-10-PCS	Procedure
0PSJ3ZZ	Reposition Left Radius, Percutaneous Approach	ICD-10-PCS	Procedure
0PSJ44Z	Reposition Left Radius with Internal Fixation Device, Percutaneous Endoscopic Approach	ICD-10-PCS	Procedure
0PSJ45Z	Reposition Left Radius with External Fixation Device, Percutaneous Endoscopic Approach	ICD-10-PCS	Procedure
0PSJ46Z	Reposition Left Radius with Intramedullary Internal Fixation Device, Percutaneous Endoscopic Approach	ICD-10-PCS	Procedure
OPSJ4BZ	Reposition Left Radius with Monoplanar External Fixation Device, Percutaneous Endoscopic Approach	ICD-10-PCS	Procedure



Code	Description	Code Type	Code Category
0PSJ4CZ	Reposition Left Radius with Ring External Fixation Device, Percutaneous Endoscopic	ICD-10-PCS	
	Approach		
0PSJ4DZ	Reposition Left Radius with Hybrid External Fixation Device, Percutaneous Endoscopic	ICD-10-PCS	Procedure
	Approach		
0PSJ4ZZ	Reposition Left Radius, Percutaneous Endoscopic Approach	ICD-10-PCS	Procedure
OPSJXZZ	Reposition Left Radius, External Approach	ICD-10-PCS	Procedure
0PSK04Z	Reposition Right Ulna with Internal Fixation Device, Open Approach	ICD-10-PCS	Procedure
0PSK05Z	Reposition Right Ulna with External Fixation Device, Open Approach	ICD-10-PCS	Procedure
OPSK06Z	Reposition Right Ulna with Intramedullary Internal Fixation Device, Open Approach	ICD-10-PCS	Procedure
OPSKOBZ	Reposition Right Ulna with Monoplanar External Fixation Device, Open Approach	ICD-10-PCS	Procedure
OPSKOCZ	Reposition Right Ulna with Ring External Fixation Device, Open Approach	ICD-10-PCS	Procedure
OPSKODZ	Reposition Right Ulna with Hybrid External Fixation Device, Open Approach	ICD-10-PCS	Procedure
OPSKOZZ	Reposition Right Ulna, Open Approach	ICD-10-PCS	Procedure
0PSK34Z	Reposition Right Ulna with Internal Fixation Device, Percutaneous Approach	ICD-10-PCS	Procedure
0PSK35Z	Reposition Right Ulna with External Fixation Device, Percutaneous Approach	ICD-10-PCS	Procedure
0PSK36Z	Reposition Right Ulna with Intramedullary Internal Fixation Device, Percutaneous	ICD-10-PCS	Procedure
	Approach		
OPSK3BZ	Reposition Right Ulna with Monoplanar External Fixation Device, Percutaneous Approach	ICD-10-PCS	Procedure
0PSK3CZ	Reposition Right Ulna with Ring External Fixation Device, Percutaneous Approach	ICD-10-PCS	Procedure
0PSK3DZ	Reposition Right Ulna with Hybrid External Fixation Device, Percutaneous Approach	ICD-10-PCS	Procedure
0PSK3ZZ	Reposition Right Ulna, Percutaneous Approach	ICD-10-PCS	Procedure
0PSK44Z	Reposition Right Ulna with Internal Fixation Device, Percutaneous Endoscopic Approach	ICD-10-PCS	Procedure
OPSK45Z	Reposition Right Ulna with External Fixation Device, Percutaneous Endoscopic Approach	ICD-10-PCS	Procedure
OPSK46Z	Reposition Right Ulna with Intramedullary Internal Fixation Device, Percutaneous Endoscopic Approach	ICD-10-PCS	Procedure
OPSK4BZ	Reposition Right Ulna with Monoplanar External Fixation Device, Percutaneous Endoscopic Approach	ICD-10-PCS	Procedure
0PSK4CZ	Reposition Right Ulna with Ring External Fixation Device, Percutaneous Endoscopic	ICD-10-PCS	Procedure
	Approach		
0PSK4DZ	Reposition Right Ulna with Hybrid External Fixation Device, Percutaneous Endoscopic Approach	ICD-10-PCS	Procedure
0PSK4ZZ	Reposition Right Ulna, Percutaneous Endoscopic Approach	ICD-10-PCS	Procedure
OPSKXZZ	Reposition Right Ulna, External Approach	ICD-10-PCS	
0PSL04Z	Reposition Left Ulna with Internal Fixation Device, Open Approach	ICD-10-PCS	Procedure
0PSL05Z	Reposition Left Ulna with External Fixation Device, Open Approach	ICD-10-PCS	Procedure
0PSL06Z	Reposition Left Ulna with Intramedullary Internal Fixation Device, Open Approach		Procedure
OPSLOBZ	Reposition Left Ulna with Monoplanar External Fixation Device, Open Approach	ICD-10-PCS	Procedure
OPSLOCZ	Reposition Left Ulna with Ring External Fixation Device, Open Approach		Procedure
OPSLODZ	Reposition Left Ulna with Hybrid External Fixation Device, Open Approach		Procedure
OPSLOZZ	Reposition Left Ulna, Open Approach		Procedure
0PSL34Z	Reposition Left Ulna with Internal Fixation Device, Percutaneous Approach	ICD-10-PCS	
0PSL35Z	Reposition Left Ulna with External Fixation Device, Percutaneous Approach		Procedure



Code	Description	Code Type	Code Category
OPSL36Z	Reposition Left Ulna with Intramedullary Internal Fixation Device, Percutaneous Approach		<u> </u>
OPSL3BZ	Reposition Left Ulna with Monoplanar External Fixation Device, Percutaneous Approach	ICD-10-PCS	Procedure
0PSL3CZ	Reposition Left Ulna with Ring External Fixation Device, Percutaneous Approach	ICD-10-PCS	Procedure
0PSL3DZ	Reposition Left Ulna with Hybrid External Fixation Device, Percutaneous Approach	ICD-10-PCS	Procedure
0PSL3ZZ	Reposition Left Ulna, Percutaneous Approach	ICD-10-PCS	Procedure
0PSL44Z	Reposition Left Ulna with Internal Fixation Device, Percutaneous Endoscopic Approach	ICD-10-PCS	
0PSL45Z	Reposition Left Ulna with External Fixation Device, Percutaneous Endoscopic Approach	ICD-10-PCS	Procedure
0PSL46Z	Reposition Left Ulna with Intramedullary Internal Fixation Device, Percutaneous	ICD-10-PCS	Procedure
0PSL4BZ	Endoscopic Approach Reposition Left Ulna with Monoplanar External Fixation Device, Percutaneous Endoscopic	ICD-10-PCS	Procedure
0PSL4CZ	Approach Reposition Left Ulna with Ring External Fixation Device, Percutaneous Endoscopic Approach	ICD-10-PCS	Procedure
0PSL4DZ	Reposition Left Ulna with Hybrid External Fixation Device, Percutaneous Endoscopic Approach	ICD-10-PCS	Procedure
0PSL4ZZ	Reposition Left Ulna, Percutaneous Endoscopic Approach	ICD-10-PCS	Procedure
OPSLXZZ	Reposition Left Ulna, External Approach	ICD-10-PCS	
0PU00JZ	Supplement Sternum with Synthetic Substitute, Open Approach	ICD-10-PCS	Procedure
0PU03JZ	Supplement Sternum with Synthetic Substitute, Percutaneous Approach	ICD-10-PCS	Procedure
0PU04JZ	Supplement Sternum with Synthetic Substitute, Percutaneous Endoscopic Approach	ICD-10-PCS	Procedure
0PU10JZ	Supplement 1 to 2 Ribs with Synthetic Substitute, Open Approach	ICD-10-PCS	Procedure
0PU13JZ	Supplement 1 to 2 Ribs with Synthetic Substitute, Percutaneous Approach	ICD-10-PCS	Procedure
0PU14JZ	Supplement 1 to 2 Ribs with Synthetic Substitute, Percutaneous Endoscopic Approach	ICD-10-PCS	Procedure
0PU20JZ	Supplement 3 or More Ribs with Synthetic Substitute, Open Approach	ICD-10-PCS	
0PU23JZ	Supplement 3 or More Ribs with Synthetic Substitute, Percutaneous Approach	ICD-10-PCS	Procedure
0PU24JZ	Supplement 3 or More Ribs with Synthetic Substitute, Percutaneous Endoscopic Approach	ICD-10-PCS	Procedure
0PU50JZ	Supplement Right Scapula with Synthetic Substitute, Open Approach	ICD-10-PCS	
0PU53JZ	Supplement Right Scapula with Synthetic Substitute, Percutaneous Approach	ICD-10-PCS	
0PU54JZ	Supplement Right Scapula with Synthetic Substitute, Percutaneous Endoscopic Approach	ICD-10-PCS	Procedure
0PU60JZ	Supplement Laft Scanula with Support Substitute Open Approach		Drocoduro
0PU60JZ 0PU63JZ	Supplement Left Scapula with Synthetic Substitute, Open Approach	ICD-10-PCS ICD-10-PCS	
0PU63JZ 0PU64JZ	Supplement Left Scapula with Synthetic Substitute, Percutaneous Approach Supplement Left Scapula with Synthetic Substitute, Percutaneous Endoscopic Approach	ICD-10-PCS	
0P004JZ	Supplement Left Scapula with Synthetic Substitute, Percutaneous Endoscopic Approach	10-10-203	Procedure
0PU70JZ	Supplement Right Glenoid Cavity with Synthetic Substitute, Open Approach	ICD-10-PCS	Procedure
0PU73JZ	Supplement Right Glenoid Cavity with Synthetic Substitute, Percutaneous Approach	ICD-10-PCS	
0PU74JZ	Supplement Right Glenoid Cavity with Synthetic Substitute, Percutaneous Endoscopic	ICD-10-PCS	Procedure
	Approach		
0PU80JZ	Supplement Left Glenoid Cavity with Synthetic Substitute, Open Approach	ICD-10-PCS	Procedure



Code	Description	Code Type	Code Category
0PU83JZ	Supplement Left Glenoid Cavity with Synthetic Substitute, Percutaneous Approach	ICD-10-PCS	Procedure
0PU84JZ	Supplement Left Glenoid Cavity with Synthetic Substitute, Percutaneous Endoscopic	ICD-10-PCS	Procedure
	Approach		
OPU90JZ	Supplement Right Clavicle with Synthetic Substitute, Open Approach	ICD-10-PCS	
0PU93JZ	Supplement Right Clavicle with Synthetic Substitute, Percutaneous Approach	ICD-10-PCS	Procedure
0PU94JZ	Supplement Right Clavicle with Synthetic Substitute, Percutaneous Endoscopic Approach	ICD-10-PCS	Procedure
OPUBOJZ	Supplement Left Clavicle with Synthetic Substitute, Open Approach	ICD-10-PCS	Procedure
0PUB3JZ	Supplement Left Clavicle with Synthetic Substitute, Percutaneous Approach	ICD-10-PCS	Procedure
0PUB4JZ	Supplement Left Clavicle with Synthetic Substitute, Percutaneous Endoscopic Approach	ICD-10-PCS	Procedure
0PUH0JZ	Supplement Right Radius with Synthetic Substitute, Open Approach	ICD-10-PCS	Procedure
0PUH3JZ	Supplement Right Radius with Synthetic Substitute, Percutaneous Approach	ICD-10-PCS	Procedure
0PUH4JZ	Supplement Right Radius with Synthetic Substitute, Percutaneous Endoscopic Approach	ICD-10-PCS	Procedure
00111017			
OPUJOJZ	Supplement Left Radius with Synthetic Substitute, Open Approach	ICD-10-PCS	
OPUJ3JZ	Supplement Left Radius with Synthetic Substitute, Percutaneous Approach	ICD-10-PCS	Procedure
0PUJ4JZ	Supplement Left Radius with Synthetic Substitute, Percutaneous Endoscopic Approach	ICD-10-PCS	Procedure
OPUKOJZ	Supplement Right Ulna with Synthetic Substitute, Open Approach	ICD-10-PCS	Procedure
0PUK3JZ	Supplement Right Ulna with Synthetic Substitute, Percutaneous Approach	ICD-10-PCS	Procedure
0PUK4JZ	Supplement Right Ulna with Synthetic Substitute, Percutaneous Endoscopic Approach	ICD-10-PCS	Procedure
OPULOJZ	Supplement Left Ulna with Synthetic Substitute, Open Approach	ICD-10-PCS	
0PUL3JZ	Supplement Left Ulna with Synthetic Substitute, Percutaneous Approach	ICD-10-PCS	Procedure
0PUL4JZ	Supplement Left Ulna with Synthetic Substitute, Percutaneous Endoscopic Approach	ICD-10-PCS	Procedure
0QB60ZZ	Excision of Right Upper Femur, Open Approach	ICD-10-PCS	Procedure
0QB70ZZ	Excision of Left Upper Femur, Open Approach	ICD-10-PCS	
0QB80ZZ	Excision of Right Femoral Shaft, Open Approach	ICD-10-PCS	
0QB90ZZ	Excision of Left Femoral Shaft, Open Approach	ICD-10-PCS	
OQBBOZZ		ICD-10-PCS	
OQBCOZZ	Excision of Left Lower Femur, Open Approach	ICD-10-PCS	
0QH604Z		ICD-10-PCS	
	Insertion of External Fixation Device into Right Upper Femur, Open Approach	ICD-10-PCS	
	Insertion of Intramedullary Internal Fixation Device into Right Upper Femur, Open	ICD-10-PCS	
00110002	Approach	100 101 05	Troccure
0QH60BZ	Insertion of Monoplanar External Fixation Device into Right Upper Femur, Open Approach	ICD-10-PCS	Procedure
	Insertion of Ring External Fixation Device into Right Upper Femur, Open Approach	ICD-10-PCS	Procedure
0QH60DZ	Insertion of Hybrid External Fixation Device into Right Upper Femur, Open Approach	ICD-10-PCS	Procedure
0046347	Insertion of Internal Fixation Device into Right Upper Femur, Percutaneous Approach	ICD-10-PCS	Procedure
0010342	insertion of internal rivation bevice into hight opper remail, recutaneous Approach	10D-10-LC2	TIOCEGUIE
0QH635Z	Insertion of External Fixation Device into Right Upper Femur, Percutaneous Approach	ICD-10-PCS	Procedure



Code	Description	Code Type	Code Category
0QH636Z	Insertion of Intramedullary Internal Fixation Device into Right Upper Femur, Percutaneous	ICD-10-PCS	Procedure
	Approach		
0QH63BZ	Insertion of Monoplanar External Fixation Device into Right Upper Femur, Percutaneous	ICD-10-PCS	Procedure
	Approach		
0QH63CZ	Insertion of Ring External Fixation Device into Right Upper Femur, Percutaneous Approach	ICD-10-PCS	Procedure
0046307	Insertion of Hybrid External Fixation Device into Right Upper Femur, Percutaneous	ICD-10-PCS	Procedure
UQIIUSDZ	Approach	100-10-105	FIOCEDUIE
00H644Z	Insertion of Internal Fixation Device into Right Upper Femur, Percutaneous Endoscopic	ICD-10-PCS	Procedure
	Approach		
0QH645Z	Insertion of External Fixation Device into Right Upper Femur, Percutaneous Endoscopic	ICD-10-PCS	Procedure
	Approach		
0QH646Z	Insertion of Intramedullary Internal Fixation Device into Right Upper Femur, Percutaneous	ICD-10-PCS	Procedure
	Endoscopic Approach		
0QH64BZ	Insertion of Monoplanar External Fixation Device into Right Upper Femur, Percutaneous	ICD-10-PCS	Procedure
	Endoscopic Approach		
0QH64CZ	Insertion of Ring External Fixation Device into Right Upper Femur, Percutaneous	ICD-10-PCS	Procedure
	Endoscopic Approach		
0QH64DZ	Insertion of Hybrid External Fixation Device into Right Upper Femur, Percutaneous	ICD-10-PCS	Procedure
	Endoscopic Approach		
	Insertion of Internal Fixation Device into Left Upper Femur, Open Approach	ICD-10-PCS	
0QH705Z		ICD-10-PCS	
0QH706Z	Insertion of Intramedullary Internal Fixation Device into Left Upper Femur, Open Approach	ICD-10-PCS	Procedure
0QH70BZ	Insertion of Monoplanar External Fixation Device into Left Upper Femur, Open Approach	ICD-10-PCS	Procedure
0QH70CZ	Insertion of Ring External Fixation Device into Left Upper Femur, Open Approach	ICD-10-PCS	Procedure
0QH70DZ	Insertion of Hybrid External Fixation Device into Left Upper Femur, Open Approach	ICD-10-PCS	Procedure
0QH734Z	Insertion of Internal Fixation Device into Left Upper Femur, Percutaneous Approach	ICD-10-PCS	Procedure
0QH735Z	Insertion of External Fixation Device into Left Upper Femur, Percutaneous Approach	ICD-10-PCS	Procedure
0QH736Z	Insertion of Intramedullary Internal Fixation Device into Left Upper Femur, Percutaneous	ICD-10-PCS	Procoduro
0Q17302	Approach	100-10-203	FIOCEUUIE
00H73B7	Insertion of Monoplanar External Fixation Device into Left Upper Femur, Percutaneous	ICD-10-PCS	Procedure
OQ1173B2	Approach	100 101 05	rioccuare
00H73CZ	Insertion of Ring External Fixation Device into Left Upper Femur, Percutaneous Approach	ICD-10-PCS	Procedure
	······································		
0QH73DZ	Insertion of Hybrid External Fixation Device into Left Upper Femur, Percutaneous	ICD-10-PCS	Procedure
	Approach		
0QH744Z	Insertion of Internal Fixation Device into Left Upper Femur, Percutaneous Endoscopic	ICD-10-PCS	Procedure
	Approach		
0QH745Z	Insertion of External Fixation Device into Left Upper Femur, Percutaneous Endoscopic	ICD-10-PCS	Procedure
	Approach		
0QH746Z	Insertion of Intramedullary Internal Fixation Device into Left Upper Femur, Percutaneous	ICD-10-PCS	Procedure
	Endoscopic Approach		



Code	Description	Code Type	Code Category
0QH74BZ	Insertion of Monoplanar External Fixation Device into Left Upper Femur, Percutaneous	ICD-10-PCS	Procedure
00117467	Endoscopic Approach		Due e e dune
UQH/4CZ	Insertion of Ring External Fixation Device into Left Upper Femur, Percutaneous Endoscopic Approach	ICD-10-PCS	Procedure
0QH74DZ	Insertion of Hybrid External Fixation Device into Left Upper Femur, Percutaneous	ICD-10-PCS	Procedure
	Endoscopic Approach		
	Insertion of Internal Fixation Device into Right Femoral Shaft, Open Approach	ICD-10-PCS	Procedure
0QH805Z	Insertion of External Fixation Device into Right Femoral Shaft, Open Approach	ICD-10-PCS	Procedure
0QH806Z	Insertion of Intramedullary Internal Fixation Device into Right Femoral Shaft, Open	ICD-10-PCS	Procedure
00110007	Approach	100 40 000	
0QH80BZ	Insertion of Monoplanar External Fixation Device into Right Femoral Shaft, Open Approach	ICD-10-PCS	Procedure
00H80C7	Insertion of Ring External Fixation Device into Right Femoral Shaft, Open Approach	ICD-10-PCS	Procedure
UQIIOUCZ	insertion of hing External fixation bevice into high remotal shart, open Approach		Trocedure
0QH80DZ	Insertion of Hybrid External Fixation Device into Right Femoral Shaft, Open Approach	ICD-10-PCS	Procedure
0QH834Z	Insertion of Internal Fixation Device into Right Femoral Shaft, Percutaneous Approach	ICD-10-PCS	Procedure
0QH835Z	Insertion of External Fixation Device into Right Femoral Shaft, Percutaneous Approach	ICD-10-PCS	Procedure
0000267	Insertion of Intromodullany Internal Eivation Davise into Pight Femoral Shaft, Persutaneous		Dracadura
	Insertion of Intramedullary Internal Fixation Device into Right Femoral Shaft, Percutaneous Approach	ICD-10-PC3	Procedure
00H83BZ	Insertion of Monoplanar External Fixation Device into Right Femoral Shaft, Percutaneous	ICD-10-PCS	Procedure
0 Q. 100 D L	Approach	102 20 1 00	
0QH83CZ	Insertion of Ring External Fixation Device into Right Femoral Shaft, Percutaneous Approach	ICD-10-PCS	Procedure
0QH83DZ	Insertion of Hybrid External Fixation Device into Right Femoral Shaft, Percutaneous	ICD-10-PCS	Procedure
	Approach		
0QH844Z	Insertion of Internal Fixation Device into Right Femoral Shaft, Percutaneous Endoscopic	ICD-10-PCS	Procedure
0048457	Approach Insertion of External Fixation Device into Right Femoral Shaft, Percutaneous Endoscopic	ICD-10-PCS	Procedure
0Q110432	Approach	10-10-203	FIOCEUUIE
0QH846Z	Insertion of Intramedullary Internal Fixation Device into Right Femoral Shaft, Percutaneous	ICD-10-PCS	Procedure
	Endoscopic Approach		
0QH84BZ	Insertion of Monoplanar External Fixation Device into Right Femoral Shaft, Percutaneous	ICD-10-PCS	Procedure
	Endoscopic Approach		
0QH84CZ	Insertion of Ring External Fixation Device into Right Femoral Shaft, Percutaneous	ICD-10-PCS	Procedure
00110407	Endoscopic Approach		Due e e duue
UQH84DZ	Insertion of Hybrid External Fixation Device into Right Femoral Shaft, Percutaneous	ICD-10-PCS	Procedure
00H9047	Endoscopic Approach Insertion of Internal Fixation Device into Left Femoral Shaft, Open Approach	ICD-10-PCS	Procedure
	Insertion of External Fixation Device into Left Femoral Shaft, Open Approach	ICD-10-PCS	
	Insertion of Intramedullary Internal Fixation Device into Left Femoral Shaft, Open	ICD-10-PCS	
,-	Approach		
0QH90BZ	Insertion of Monoplanar External Fixation Device into Left Femoral Shaft, Open Approach	ICD-10-PCS	Procedure
0QH90CZ	Insertion of Ring External Fixation Device into Left Femoral Shaft, Open Approach	ICD-10-PCS	Procedure



Code	Description	Code Type	
0QH90DZ	Insertion of Hybrid External Fixation Device into Left Femoral Shaft, Open Approach	ICD-10-PCS	Procedure
0QH934Z	Insertion of Internal Fixation Device into Left Femoral Shaft, Percutaneous Approach	ICD-10-PCS	Procedure
0QH935Z	Insertion of External Fixation Device into Left Femoral Shaft, Percutaneous Approach	ICD-10-PCS	Procedure
0QH936Z	Insertion of Intramedullary Internal Fixation Device into Left Femoral Shaft, Percutaneous Approach	ICD-10-PCS	Procedure
0QH93BZ	Insertion of Monoplanar External Fixation Device into Left Femoral Shaft, Percutaneous Approach	ICD-10-PCS	Procedure
0QH93CZ	Insertion of Ring External Fixation Device into Left Femoral Shaft, Percutaneous Approach	ICD-10-PCS	Procedure
0QH93DZ	Insertion of Hybrid External Fixation Device into Left Femoral Shaft, Percutaneous Approach	ICD-10-PCS	Procedure
0QH944Z	Insertion of Internal Fixation Device into Left Femoral Shaft, Percutaneous Endoscopic Approach	ICD-10-PCS	Procedure
0QH945Z	Insertion of External Fixation Device into Left Femoral Shaft, Percutaneous Endoscopic	ICD-10-PCS	Procedure
0QH946Z	Approach Insertion of Intramedullary Internal Fixation Device into Left Femoral Shaft, Percutaneous	ICD-10-PCS	Procedure
0QH94BZ	Endoscopic Approach Insertion of Monoplanar External Fixation Device into Left Femoral Shaft, Percutaneous	ICD-10-PCS	Procedure
0QH94CZ	Endoscopic Approach Insertion of Ring External Fixation Device into Left Femoral Shaft, Percutaneous	ICD-10-PCS	Procedure
0QH94DZ	Endoscopic Approach Insertion of Hybrid External Fixation Device into Left Femoral Shaft, Percutaneous	ICD-10-PCS	Procedure
	Endoscopic Approach Insertion of Internal Fixation Device into Right Lower Femur, Open Approach	ICD-10-PCS	Procoduro
	Insertion of External Fixation Device into Right Lower Femur, Open Approach	ICD-10-PCS	
	Insertion of Intramedullary Internal Fixation Device into Right Lower Femur, Open	ICD-10-PCS	
UQIIDUUZ		100-10-105	FIOCEGUIE
0QHB0BZ	Approach Insertion of Monoplanar External Fixation Device into Right Lower Femur, Open Approach	ICD-10-PCS	Procedure
00HB0C7	Insertion of Ring External Fixation Device into Right Lower Femur, Open Approach	ICD-10-PCS	Procedure
	Insertion of Hybrid External Fixation Device into Right Lower Femur, Open Approach	ICD-10-PCS	
UQIIDUDZ	insertion of rybrid External rixation bevice into hight Lower remai, open Approach	100 101 05	Trocedure
0QHB34Z	Insertion of Internal Fixation Device into Right Lower Femur, Percutaneous Approach	ICD-10-PCS	Procedure
0QHB35Z	Insertion of External Fixation Device into Right Lower Femur, Percutaneous Approach	ICD-10-PCS	Procedure
0QHB36Z	Insertion of Intramedullary Internal Fixation Device into Right Lower Femur, Percutaneous	ICD-10-PCS	Procedure
0QHB3BZ	Approach Insertion of Monoplanar External Fixation Device into Right Lower Femur, Percutaneous	ICD-10-PCS	Procedure
0QHB3CZ	Approach Insertion of Ring External Fixation Device into Right Lower Femur, Percutaneous Approach	ICD-10-PCS	Procedure
0QHB3DZ	Insertion of Hybrid External Fixation Device into Right Lower Femur, Percutaneous Approach	ICD-10-PCS	Procedure



Code	Description	Code Type	Code Category
	Insertion of Internal Fixation Device into Right Lower Femur, Percutaneous Endoscopic	ICD-10-PCS	
	Approach		
0QHB45Z	Insertion of External Fixation Device into Right Lower Femur, Percutaneous Endoscopic	ICD-10-PCS	Procedure
	Approach		
0QHB46Z	Insertion of Intramedullary Internal Fixation Device into Right Lower Femur, Percutaneous	ICD-10-PCS	Procedure
	Endoscopic Approach		
0QHB4BZ	Insertion of Monoplanar External Fixation Device into Right Lower Femur, Percutaneous	ICD-10-PCS	Procedure
	Endoscopic Approach		
0QHB4CZ	Insertion of Ring External Fixation Device into Right Lower Femur, Percutaneous	ICD-10-PCS	Procedure
	Endoscopic Approach		
0QHB4DZ	Insertion of Hybrid External Fixation Device into Right Lower Femur, Percutaneous	ICD-10-PCS	Procedure
	Endoscopic Approach		
0QHC04Z	Insertion of Internal Fixation Device into Left Lower Femur, Open Approach	ICD-10-PCS	Procedure
0QHC05Z	Insertion of External Fixation Device into Left Lower Femur, Open Approach	ICD-10-PCS	Procedure
0QHC06Z	Insertion of Intramedullary Internal Fixation Device into Left Lower Femur, Open Approach	ICD-10-PCS	Procedure
0QHC0BZ	Insertion of Monoplanar External Fixation Device into Left Lower Femur, Open Approach	ICD-10-PCS	Procedure
0QHC0CZ	Insertion of Ring External Fixation Device into Left Lower Femur, Open Approach	ICD-10-PCS	Procedure
0QHC0DZ	Insertion of Hybrid External Fixation Device into Left Lower Femur, Open Approach	ICD-10-PCS	Procedure
0QHC34Z	Insertion of Internal Fixation Device into Left Lower Femur, Percutaneous Approach	ICD-10-PCS	Procedure
0QHC35Z	Insertion of External Fixation Device into Left Lower Femur, Percutaneous Approach	ICD-10-PCS	Procedure
0QHC36Z	Insertion of Intramedullary Internal Fixation Device into Left Lower Femur, Percutaneous	ICD-10-PCS	Procedure
	Approach		
0QHC3BZ	Insertion of Monoplanar External Fixation Device into Left Lower Femur, Percutaneous	ICD-10-PCS	Procedure
	Approach		
0QHC3CZ	Insertion of Ring External Fixation Device into Left Lower Femur, Percutaneous Approach	ICD-10-PCS	Procedure
00110207	In a still which External Electrics, Davies into 1 oft Leven Electron Deventers and		Due e dune
UQHC3DZ	Insertion of Hybrid External Fixation Device into Left Lower Femur, Percutaneous	ICD-10-PCS	Procedure
00110447	Approach		Duesedure
UQHC442	Insertion of Internal Fixation Device into Left Lower Femur, Percutaneous Endoscopic	ICD-10-PCS	Procedure
00110457	Approach		Due ee duure
00000452	Insertion of External Fixation Device into Left Lower Femur, Percutaneous Endoscopic	ICD-10-PCS	Procedure
0040467	Approach Insertion of Intramedullary Internal Fixation Device into Left Lower Femur, Percutaneous	ICD-10-PCS	Drocoduro
00000402	Endoscopic Approach	ICD-10-PC3	Procedure
0040407	Insertion of Monoplanar External Fixation Device into Left Lower Femur, Percutaneous	ICD-10-PCS	Procedure
UQNC4BZ	Endoscopic Approach	100-10-203	FIOCEUUIE
0040407	Insertion of Ring External Fixation Device into Left Lower Femur, Percutaneous Endoscopic		Procedure
00110402	Approach	100-10-103	FIOCEUUIE
00007	Insertion of Hybrid External Fixation Device into Left Lower Femur, Percutaneous	ICD-10-PCS	Procedure
	Endoscopic Approach	10-10-10-10-2	Toccure
00N6077	Release Right Upper Femur, Open Approach	ICD-10-PCS	Procedure
	Release Right Upper Femur, Percutaneous Approach	ICD-10-PCS	
	Release Right Upper Femur, Percutaneous Endoscopic Approach	ICD-10-PCS	
		.00 101 03	indecute



Code	Description	Code Type	Code Category
	Release Left Upper Femur, Open Approach	ICD-10-PCS	
	Release Left Upper Femur, Percutaneous Approach	ICD-10-PCS	
	Release Left Upper Femur, Percutaneous Endoscopic Approach	ICD-10-PCS	
	Release Right Femoral Shaft, Open Approach	ICD-10-PCS	
	Release Right Femoral Shaft, Percutaneous Approach	ICD-10-PCS	
	Release Right Femoral Shaft, Percutaneous Endoscopic Approach	ICD-10-PCS	
	Release Left Femoral Shaft, Open Approach	ICD-10-PCS	
	Release Left Femoral Shaft, Percutaneous Approach	ICD-10-PCS	
	Release Left Femoral Shaft, Percutaneous Endoscopic Approach	ICD-10-PCS	
	Release Right Lower Femur, Open Approach	ICD-10-PCS	Procedure
	Release Right Lower Femur, Percutaneous Approach	ICD-10-PCS	Procedure
	Release Right Lower Femur, Percutaneous Endoscopic Approach	ICD-10-PCS	Procedure
0QNC0ZZ	Release Left Lower Femur, Open Approach	ICD-10-PCS	Procedure
0QNC3ZZ	Release Left Lower Femur, Percutaneous Approach	ICD-10-PCS	Procedure
0QNC4ZZ	Release Left Lower Femur, Percutaneous Endoscopic Approach	ICD-10-PCS	Procedure
0QP604Z	Removal of Internal Fixation Device from Right Upper Femur, Open Approach	ICD-10-PCS	Procedure
0QP605Z	Removal of External Fixation Device from Right Upper Femur, Open Approach	ICD-10-PCS	Procedure
0QP607Z	Removal of Autologous Tissue Substitute from Right Upper Femur, Open Approach	ICD-10-PCS	Procedure
0QP60JZ	Removal of Synthetic Substitute from Right Upper Femur, Open Approach	ICD-10-PCS	Procedure
0QP60KZ	Removal of Nonautologous Tissue Substitute from Right Upper Femur, Open Approach	ICD-10-PCS	Procedure
0QP634Z	Removal of Internal Fixation Device from Right Upper Femur, Percutaneous Approach	ICD-10-PCS	Procedure
0QP635Z	Removal of External Fixation Device from Right Upper Femur, Percutaneous Approach	ICD-10-PCS	Procedure
0QP637Z	Removal of Autologous Tissue Substitute from Right Upper Femur, Percutaneous Approach	ICD-10-PCS	Procedure
0QP63JZ	Removal of Synthetic Substitute from Right Upper Femur, Percutaneous Approach	ICD-10-PCS	Procedure
0QP63KZ	Removal of Nonautologous Tissue Substitute from Right Upper Femur, Percutaneous	ICD-10-PCS	
	Approach		
0QP644Z	Removal of Internal Fixation Device from Right Upper Femur, Percutaneous Endoscopic	ICD-10-PCS	Procedure
	Approach		
0QP645Z	Removal of External Fixation Device from Right Upper Femur, Percutaneous Endoscopic	ICD-10-PCS	Procedure
	Approach		
0QP647Z	Removal of Autologous Tissue Substitute from Right Upper Femur, Percutaneous	ICD-10-PCS	Procedure
	Endoscopic Approach		
0QP64JZ	Removal of Synthetic Substitute from Right Upper Femur, Percutaneous Endoscopic	ICD-10-PCS	Procedure
	Approach		
0QP64KZ	Removal of Nonautologous Tissue Substitute from Right Upper Femur, Percutaneous	ICD-10-PCS	Procedure
	Endoscopic Approach		
0QP704Z	Removal of Internal Fixation Device from Left Upper Femur, Open Approach	ICD-10-PCS	Procedure
0QP705Z	Removal of External Fixation Device from Left Upper Femur, Open Approach	ICD-10-PCS	Procedure
0QP707Z	Removal of Autologous Tissue Substitute from Left Upper Femur, Open Approach	ICD-10-PCS	Procedure
0QP70JZ	Removal of Synthetic Substitute from Left Upper Femur, Open Approach	ICD-10-PCS	Procedure
0QP70KZ	Removal of Nonautologous Tissue Substitute from Left Upper Femur, Open Approach	ICD-10-PCS	Procedure



Code	Description	Code Type	Code Category
	Removal of Internal Fixation Device from Left Upper Femur, Percutaneous Approach	ICD-10-PCS	
0QP735Z	Removal of External Fixation Device from Left Upper Femur, Percutaneous Approach	ICD-10-PCS	Procedure
0QP737Z	Removal of Autologous Tissue Substitute from Left Upper Femur, Percutaneous Approach	ICD-10-PCS	Procedure
0QP73JZ	Removal of Synthetic Substitute from Left Upper Femur, Percutaneous Approach	ICD-10-PCS	Procedure
	Removal of Nonautologous Tissue Substitute from Left Upper Femur, Percutaneous	ICD-10-PCS	
	Approach	100-10-1 03	Trocedure
	Removal of Internal Fixation Device from Left Upper Femur, Percutaneous Endoscopic	ICD-10-PCS	Procedure
	Approach		
	Removal of External Fixation Device from Left Upper Femur, Percutaneous Endoscopic	ICD-10-PCS	Procedure
	Approach		
0QP747Z	Removal of Autologous Tissue Substitute from Left Upper Femur, Percutaneous	ICD-10-PCS	Procedure
	Endoscopic Approach		
	Removal of Synthetic Substitute from Left Upper Femur, Percutaneous Endoscopic	ICD-10-PCS	Procedure
	Approach		Drocoduro
0QP74KZ	Removal of Nonautologous Tissue Substitute from Left Upper Femur, Percutaneous Endoscopic Approach	ICD-10-PCS	Procedure
0QP804Z	Removal of Internal Fixation Device from Right Femoral Shaft, Open Approach	ICD-10-PCS	Procedure
	Removal of External Fixation Device from Right Femoral Shaft, Open Approach	ICD-10-PCS	
	Removal of Autologous Tissue Substitute from Right Femoral Shaft, Open Approach	ICD-10-PCS	
0QP80JZ	Removal of Synthetic Substitute from Right Femoral Shaft, Open Approach	ICD-10-PCS	Procedure
0QP80KZ	Removal of Nonautologous Tissue Substitute from Right Femoral Shaft, Open Approach	ICD-10-PCS	Procedure
0QP834Z	Removal of Internal Fixation Device from Right Femoral Shaft, Percutaneous Approach	ICD-10-PCS	Procedure
0QP835Z	Removal of External Fixation Device from Right Femoral Shaft, Percutaneous Approach	ICD-10-PCS	Drocoduro
UQP0552	Removal of External rixation Device from Right Femoral Shart, Percutaneous Approach	ICD-10-PC3	Procedure
0QP837Z	Removal of Autologous Tissue Substitute from Right Femoral Shaft, Percutaneous	ICD-10-PCS	Procedure
	Approach	100 10 100	
	Removal of Synthetic Substitute from Right Femoral Shaft, Percutaneous Approach	ICD-10-PCS	Procedure
0QP83KZ	Removal of Nonautologous Tissue Substitute from Right Femoral Shaft, Percutaneous	ICD-10-PCS	Procedure
	Approach		
0QP844Z	Removal of Internal Fixation Device from Right Femoral Shaft, Percutaneous Endoscopic	ICD-10-PCS	Procedure
	Approach		
	Removal of External Fixation Device from Right Femoral Shaft, Percutaneous Endoscopic	ICD-10-PCS	Procedure
	Approach		Dressedure
0QP847Z	Removal of Autologous Tissue Substitute from Right Femoral Shaft, Percutaneous	ICD-10-PCS	Procedure
0QP84JZ	Endoscopic Approach Removal of Synthetic Substitute from Right Femoral Shaft, Percutaneous Endoscopic	ICD-10-PCS	Procedure
	Approach	100 10-1 03	roccure
			Procedure
	Removal of Nonautologous Tissue Substitute from Right Femoral Shaft, Percutaneous	100-10-103	
	Removal of Nonautologous Tissue Substitute from Right Femoral Shaft, Percutaneous Endoscopic Approach		i i occurie
0QP904Z		ICD-10-PCS	



Code	Description		Code Category
0QP907Z	Removal of Autologous Tissue Substitute from Left Femoral Shaft, Open Approach	ICD-10-PCS	
0QP90JZ	Removal of Synthetic Substitute from Left Femoral Shaft, Open Approach	ICD-10-PCS	
0QP90KZ	Removal of Nonautologous Tissue Substitute from Left Femoral Shaft, Open Approach	ICD-10-PCS	Procedure
0QP934Z	Removal of Internal Fixation Device from Left Femoral Shaft, Percutaneous Approach	ICD-10-PCS	Procedure
0QP935Z	Removal of External Fixation Device from Left Femoral Shaft, Percutaneous Approach	ICD-10-PCS	Procedure
0QP937Z	Removal of Autologous Tissue Substitute from Left Femoral Shaft, Percutaneous Approach	ICD-10-PCS	Procedure
0QP93JZ	Removal of Synthetic Substitute from Left Femoral Shaft, Percutaneous Approach	ICD-10-PCS	Procedure
0QP93KZ	Removal of Nonautologous Tissue Substitute from Left Femoral Shaft, Percutaneous	ICD-10-PCS	Procedure
	Approach		
0QP944Z	Removal of Internal Fixation Device from Left Femoral Shaft, Percutaneous Endoscopic	ICD-10-PCS	Procedure
	Approach		
0QP945Z	Removal of External Fixation Device from Left Femoral Shaft, Percutaneous Endoscopic	ICD-10-PCS	Procedure
	Approach		
0QP947Z	Removal of Autologous Tissue Substitute from Left Femoral Shaft, Percutaneous	ICD-10-PCS	Procedure
•	Endoscopic Approach		
0QP94JZ	Removal of Synthetic Substitute from Left Femoral Shaft, Percutaneous Endoscopic	ICD-10-PCS	Procedure
00.0102	Approach		
0QP94KZ	Removal of Nonautologous Tissue Substitute from Left Femoral Shaft, Percutaneous	ICD-10-PCS	Procedure
UQI JANZ	Endoscopic Approach	100 101 05	rioccure
0QPB04Z	Removal of Internal Fixation Device from Right Lower Femur, Open Approach	ICD-10-PCS	Procedure
0QPB05Z	Removal of External Fixation Device from Right Lower Femur, Open Approach	ICD-10-PCS	
0QPB07Z	Removal of Autologous Tissue Substitute from Right Lower Femur, Open Approach	ICD-10-PCS	
0QPB0JZ	Removal of Synthetic Substitute from Right Lower Femur, Open Approach	ICD-10-PCS	
OQPBOKZ	Removal of Nonautologous Tissue Substitute from Right Lower Femur, Open Approach	ICD-10-PCS	
UQPBUKZ	Removal of Nonautologous fissue substitute from Right Lower Femur, Open Approach	10-10-203	Procedure
0QPB34Z	Removal of Internal Fixation Device from Right Lower Femur, Percutaneous Approach	ICD-10-PCS	Procedure
0QPB35Z	Removal of External Fixation Device from Right Lower Femur, Percutaneous Approach	ICD-10-PCS	Procedure
0QPB37Z	Removal of Autologous Tissue Substitute from Right Lower Femur, Percutaneous Approach	ICD-10-PCS	Procedure
0QPB3JZ	Removal of Synthetic Substitute from Right Lower Femur, Percutaneous Approach	ICD-10-PCS	Procedure
0QPB3JZ 0QPB3KZ	Removal of Nonautologous Tissue Substitute from Right Lower Femur, Percutaneous	ICD-10-PCS	
UQFB3KZ		100-10-203	FIOLEUUIE
0000447	Approach Removal of Internal Fivation Device from Bight Lower Femure Dereutaneous Endescenis		Dracadura
0QPB44Z	5,	ICD-10-PCS	Procedure
0000457	Approach		
0QPB45Z	• · · · · · · · · · · · · · · · · · · ·	ICD-10-PCS	Procedure
	Approach		
UQPB47Z	Removal of Autologous Tissue Substitute from Right Lower Femur, Percutaneous	ICD-10-PCS	Procedure
	Endoscopic Approach		
0QPB4JZ	Removal of Synthetic Substitute from Right Lower Femur, Percutaneous Endoscopic	ICD-10-PCS	Procedure
	Approach		



Code	Description	Code Type	Code Category
	Removal of Nonautologous Tissue Substitute from Right Lower Femur, Percutaneous	ICD-10-PCS	
	Endoscopic Approach		
0QPC04Z	Removal of Internal Fixation Device from Left Lower Femur, Open Approach	ICD-10-PCS	Procedure
0QPC05Z		ICD-10-PCS	
0QPC07Z	Removal of Autologous Tissue Substitute from Left Lower Femur, Open Approach	ICD-10-PCS	
OQPCOJZ	Removal of Synthetic Substitute from Left Lower Femur, Open Approach	ICD-10-PCS	
0QPC0KZ	Removal of Nonautologous Tissue Substitute from Left Lower Femur, Open Approach	ICD-10-PCS	
		100 101 05	rioccure
0QPC34Z	Removal of Internal Fixation Device from Left Lower Femur, Percutaneous Approach	ICD-10-PCS	Procedure
0QPC35Z	Removal of External Fixation Device from Left Lower Femur, Percutaneous Approach	ICD-10-PCS	Procedure
0QPC37Z	Removal of Autologous Tissue Substitute from Left Lower Femur, Percutaneous Approach	ICD-10-PCS	Procedure
0QPC3JZ	Removal of Synthetic Substitute from Left Lower Femur, Percutaneous Approach	ICD-10-PCS	Procedure
	Removal of Nonautologous Tissue Substitute from Left Lower Femur, Percutaneous	ICD-10-PCS	
	Approach		
0QPC44Z	Removal of Internal Fixation Device from Left Lower Femur, Percutaneous Endoscopic	ICD-10-PCS	Procedure
	Approach		
0QPC45Z	Removal of External Fixation Device from Left Lower Femur, Percutaneous Endoscopic	ICD-10-PCS	Procedure
	Approach		
0QPC47Z	Removal of Autologous Tissue Substitute from Left Lower Femur, Percutaneous	ICD-10-PCS	Procedure
	Endoscopic Approach		
0QPC4JZ	Removal of Synthetic Substitute from Left Lower Femur, Percutaneous Endoscopic	ICD-10-PCS	Procedure
	Approach		
0QPC4KZ	Removal of Nonautologous Tissue Substitute from Left Lower Femur, Percutaneous	ICD-10-PCS	Procedure
	Endoscopic Approach		
0QQ60ZZ	Repair Right Upper Femur, Open Approach	ICD-10-PCS	Procedure
0QQ63ZZ	Repair Right Upper Femur, Percutaneous Approach	ICD-10-PCS	Procedure
0QQ64ZZ	Repair Right Upper Femur, Percutaneous Endoscopic Approach	ICD-10-PCS	Procedure
0QQ6XZZ	Repair Right Upper Femur, External Approach	ICD-10-PCS	Procedure
0QQ70ZZ	Repair Left Upper Femur, Open Approach	ICD-10-PCS	Procedure
0QQ73ZZ	Repair Left Upper Femur, Percutaneous Approach	ICD-10-PCS	Procedure
0QQ74ZZ	Repair Left Upper Femur, Percutaneous Endoscopic Approach	ICD-10-PCS	Procedure
0QQ7XZZ	Repair Left Upper Femur, External Approach	ICD-10-PCS	Procedure
0QQ80ZZ	Repair Right Femoral Shaft, Open Approach	ICD-10-PCS	Procedure
	Repair Right Femoral Shaft, Percutaneous Approach	ICD-10-PCS	Procedure
	Repair Right Femoral Shaft, Percutaneous Endoscopic Approach	ICD-10-PCS	Procedure
	Repair Right Femoral Shaft, External Approach	ICD-10-PCS	Procedure
	Repair Left Femoral Shaft, Open Approach	ICD-10-PCS	Procedure
	Repair Left Femoral Shaft, Percutaneous Approach	ICD-10-PCS	
	Repair Left Femoral Shaft, Percutaneous Endoscopic Approach	ICD-10-PCS	Procedure
	Repair Left Femoral Shaft, External Approach	ICD-10-PCS	
	Repair Right Lower Femur, Open Approach	ICD-10-PCS	
	Repair Right Lower Femur, Percutaneous Approach	ICD-10-PCS	
	Repair Right Lower Femur, Percutaneous Endoscopic Approach	ICD-10-PCS	
	Repair Right Lower Femur, External Approach	ICD-10-PCS	
			-



Code	Description	Code Type	Code Category
	Repair Left Lower Femur, Open Approach	ICD-10-PCS	Procedure
0QQC3ZZ		ICD-10-PCS	
0QQC4ZZ	Repair Left Lower Femur, Percutaneous Endoscopic Approach	ICD-10-PCS	Procedure
0QQCXZZ	Repair Left Lower Femur, External Approach	ICD-10-PCS	Procedure
0QR60JZ	Replacement of Right Upper Femur with Synthetic Substitute, Open Approach	ICD-10-PCS	Procedure
0QR63JZ	Replacement of Right Upper Femur with Synthetic Substitute, Percutaneous Approach	ICD-10-PCS	Procedure
0QR64JZ	Replacement of Right Upper Femur with Synthetic Substitute, Percutaneous Endoscopic Approach	ICD-10-PCS	Procedure
0QR70JZ	Replacement of Left Upper Femur with Synthetic Substitute, Open Approach	ICD-10-PCS	Procedure
0QR73JZ	Replacement of Left Upper Femur with Synthetic Substitute, Percutaneous Approach	ICD-10-PCS	Procedure
0007417	Deplesement of Left Linner Ferrury with Conthestic Colections Departments on Federation		Due ee duure
0QR74JZ	Replacement of Left Upper Femur with Synthetic Substitute, Percutaneous Endoscopic Approach	ICD-10-PCS	Procedure
0QR80JZ	Replacement of Right Femoral Shaft with Synthetic Substitute, Open Approach	ICD-10-PCS	Procedure
0QR83JZ	Replacement of Right Femoral Shaft with Synthetic Substitute, Percutaneous Approach	ICD-10-PCS	Procedure
0QR84JZ	Replacement of Right Femoral Shaft with Synthetic Substitute, Percutaneous Endoscopic Approach	ICD-10-PCS	Procedure
0QR90JZ	Replacement of Left Femoral Shaft with Synthetic Substitute, Open Approach	ICD-10-PCS	Procedure
0QR93JZ	Replacement of Left Femoral Shaft with Synthetic Substitute, Percutaneous Approach	ICD-10-PCS	Procedure
0QR94JZ	Replacement of Left Femoral Shaft with Synthetic Substitute, Percutaneous Endoscopic Approach	ICD-10-PCS	Procedure
OQRBOJZ	Replacement of Right Lower Femur with Synthetic Substitute, Open Approach	ICD-10-PCS	Procedure
0QRB3JZ	Replacement of Right Lower Femur with Synthetic Substitute, Percutaneous Approach	ICD-10-PCS	
00(1005)2	Replacement of Aight Lower Fernar with Synthetic Substitute, Ferentalicous Approach	100 10 1 05	Troccure
0QRB4JZ	Replacement of Right Lower Femur with Synthetic Substitute, Percutaneous Endoscopic Approach	ICD-10-PCS	Procedure
0QRC0JZ	Replacement of Left Lower Femur with Synthetic Substitute, Open Approach	ICD-10-PCS	Procedure
0QRC3JZ	Replacement of Left Lower Femur with Synthetic Substitute, Percutaneous Approach	ICD-10-PCS	
	-p		
0QRC4JZ	Replacement of Left Lower Femur with Synthetic Substitute, Percutaneous Endoscopic Approach	ICD-10-PCS	Procedure
0QS604Z	Reposition Right Upper Femur with Internal Fixation Device, Open Approach	ICD-10-PCS	Procedure
0QS605Z	Reposition Right Upper Femur with External Fixation Device, Open Approach	ICD-10-PCS	
0QS606Z	Reposition Right Upper Femur with Intramedullary Internal Fixation Device, Open	ICD-10-PCS	
000002	Approach		1 loccutic
0QS60BZ	Reposition Right Upper Femur with Monoplanar External Fixation Device, Open Approach	ICD-10-PCS	Procedure
0QS60CZ	Reposition Right Upper Femur with Ring External Fixation Device, Open Approach	ICD-10-PCS	Procedure
0Q300C2 0QS60DZ	Reposition Right Upper Femur with Hybrid External Fixation Device, Open Approach	ICD-10-PCS	
0Q300DZ	Reposition hight opper remain with hybrid external fixation bevice, open Approach	100 10-1 03	Troccure
0QS60ZZ	Reposition Right Upper Femur, Open Approach	ICD-10-PCS	Procedure
0QS634Z	Reposition Right Upper Femur with Internal Fixation Device, Percutaneous Approach	ICD-10-PCS	
000072	neposition mone opper remainmental internal invation bevice, releating ous Approach		



Code	Description	Code Type	Code Category
0QS635Z	Reposition Right Upper Femur with External Fixation Device, Percutaneous Approach	ICD-10-PCS	
0QS636Z	Reposition Right Upper Femur with Intramedullary Internal Fixation Device, Percutaneous	ICD-10-PCS	Procedure
0000007	Approach		Dressedure
0QS63BZ	Reposition Right Upper Femur with Monoplanar External Fixation Device, Percutaneous	ICD-10-PCS	Procedure
0QS63CZ	Approach Reposition Right Upper Femur with Ring External Fixation Device, Percutaneous Approach	ICD-10-PCS	Procedure
0000002		100 10 1 00	1 loccuti c
0QS63DZ	Reposition Right Upper Femur with Hybrid External Fixation Device, Percutaneous	ICD-10-PCS	Procedure
	Approach		
0QS63ZZ	Reposition Right Upper Femur, Percutaneous Approach	ICD-10-PCS	Procedure
0QS644Z	Reposition Right Upper Femur with Internal Fixation Device, Percutaneous Endoscopic	ICD-10-PCS	Procedure
0000457	Approach		
0QS645Z	Reposition Right Upper Femur with External Fixation Device, Percutaneous Endoscopic	ICD-10-PCS	Procedure
0QS646Z	Approach Reposition Right Upper Femur with Intramedullary Internal Fixation Device, Percutaneous	ICD-10-PCS	Procedure
0000402	Endoscopic Approach	100 101 05	rioccure
0QS64BZ	Reposition Right Upper Femur with Monoplanar External Fixation Device, Percutaneous	ICD-10-PCS	Procedure
	Endoscopic Approach		
0QS64CZ	Reposition Right Upper Femur with Ring External Fixation Device, Percutaneous	ICD-10-PCS	Procedure
	Endoscopic Approach		
0QS64DZ	Reposition Right Upper Femur with Hybrid External Fixation Device, Percutaneous	ICD-10-PCS	Procedure
	Endoscopic Approach		
0QS64ZZ	Reposition Right Upper Femur, Percutaneous Endoscopic Approach	ICD-10-PCS	
0QS6XZZ	Reposition Right Upper Femur, External Approach	ICD-10-PCS	
0QS704Z	Reposition Left Upper Femur with Internal Fixation Device, Open Approach	ICD-10-PCS	
0QS705Z	Reposition Left Upper Femur with External Fixation Device, Open Approach	ICD-10-PCS	
0QS706Z	Reposition Left Upper Femur with Intramedullary Internal Fixation Device, Open Approach	ICD-10-PCS	Procedure
0QS70BZ	Reposition Left Upper Femur with Monoplanar External Fixation Device, Open Approach	ICD-10-PCS	Procedure
0000000			
0QS70CZ	Reposition Left Upper Femur with Ring External Fixation Device, Open Approach	ICD-10-PCS	Procedure
0QS70DZ	Reposition Left Upper Femur with Hybrid External Fixation Device, Open Approach	ICD-10-PCS	Procedure
0QS70ZZ	Reposition Left Upper Femur, Open Approach	ICD-10-PCS	Procedure
0QS734Z	Reposition Left Upper Femur with Internal Fixation Device, Percutaneous Approach	ICD-10-PCS	Procedure
0QS735Z	Reposition Left Upper Femur with External Fixation Device, Percutaneous Approach	ICD-10-PCS	Procedure
0007207	Den stitten i stitten en Franziski isteres dellem isteres i Firstice Device. Den steres est		Due e dune
0QS736Z	Reposition Left Upper Femur with Intramedullary Internal Fixation Device, Percutaneous	ICD-10-PCS	Procedure
0QS73BZ	Approach Reposition Left Upper Femur with Monoplanar External Fixation Device, Percutaneous	ICD-10-PCS	Procedure
5Q3730Z	Approach	100 10-1 03	roccure
0QS73CZ	Reposition Left Upper Femur with Ring External Fixation Device, Percutaneous Approach	ICD-10-PCS	Procedure
0QS73DZ	Reposition Left Upper Femur with Hybrid External Fixation Device, Percutaneous Approach	ICD-10-PCS	Procedure
0QS73ZZ	Reposition Left Upper Femur, Percutaneous Approach	ICD-10-PCS	Procedure



Code	Description	Code Type	Code Category
0QS744Z	Reposition Left Upper Femur with Internal Fixation Device, Percutaneous Endoscopic	ICD-10-PCS	Procedure
	Approach		
0QS745Z	Reposition Left Upper Femur with External Fixation Device, Percutaneous Endoscopic	ICD-10-PCS	Procedure
	Approach		
0QS746Z	Reposition Left Upper Femur with Intramedullary Internal Fixation Device, Percutaneous	ICD-10-PCS	Procedure
	Endoscopic Approach		
0QS74BZ	Reposition Left Upper Femur with Monoplanar External Fixation Device, Percutaneous	ICD-10-PCS	Procedure
	Endoscopic Approach		
0QS74CZ	Reposition Left Upper Femur with Ring External Fixation Device, Percutaneous Endoscopic	ICD-10-PCS	Procedure
	Approach		
0QS74DZ	Reposition Left Upper Femur with Hybrid External Fixation Device, Percutaneous	ICD-10-PCS	Procedure
	Endoscopic Approach		
0QS74ZZ	Reposition Left Upper Femur, Percutaneous Endoscopic Approach	ICD-10-PCS	
0QS7XZZ	Reposition Left Upper Femur, External Approach	ICD-10-PCS	
0QS804Z	Reposition Right Femoral Shaft with Internal Fixation Device, Open Approach	ICD-10-PCS	
0QS805Z	Reposition Right Femoral Shaft with External Fixation Device, Open Approach	ICD-10-PCS	
0QS806Z	Reposition Right Femoral Shaft with Intramedullary Internal Fixation Device, Open	ICD-10-PCS	Procedure
	Approach		
0QS80BZ	Reposition Right Femoral Shaft with Monoplanar External Fixation Device, Open Approach	ICD-10-PCS	Procedure
0Q\$80CZ	Reposition Right Femoral Shaft with Ring External Fixation Device, Open Approach	ICD-10-PCS	Procedure
0QS80DZ	Reposition Right Femoral Shaft with Hybrid External Fixation Device, Open Approach	ICD-10-PCS	Procedure
0QS80ZZ	Reposition Right Femoral Shaft, Open Approach	ICD-10-PCS	Procedure
0QS834Z	Reposition Right Femoral Shaft with Internal Fixation Device, Percutaneous Approach	ICD-10-PCS	Procedure
0QS835Z	Reposition Right Femoral Shaft with External Fixation Device, Percutaneous Approach	ICD-10-PCS	Procedure
0000007		100 40 000	
0QS836Z	Reposition Right Femoral Shaft with Intramedullary Internal Fixation Device, Percutaneous	ICD-10-PCS	Procedure
0000007	Approach		
0QS83BZ	Reposition Right Femoral Shaft with Monoplanar External Fixation Device, Percutaneous	ICD-10-PCS	Procedure
0000207	Approach		Due e e dune
0QS83CZ	Reposition Right Femoral Shaft with Ring External Fixation Device, Percutaneous Approach	ICD-10-PCS	Procedure
00S83DZ	Reposition Right Femoral Shaft with Hybrid External Fixation Device, Percutaneous	ICD-10-PCS	Procedure
	Approach		
0QS83ZZ	Reposition Right Femoral Shaft, Percutaneous Approach	ICD-10-PCS	Procedure
0QS844Z	Reposition Right Femoral Shaft with Internal Fixation Device, Percutaneous Endoscopic	ICD-10-PCS	
	Approach		
0QS845Z	Reposition Right Femoral Shaft with External Fixation Device, Percutaneous Endoscopic	ICD-10-PCS	Procedure
•	Approach		
0QS846Z	Reposition Right Femoral Shaft with Intramedullary Internal Fixation Device, Percutaneous	ICD-10-PCS	Procedure
	Endoscopic Approach		
0QS84BZ	Reposition Right Femoral Shaft with Monoplanar External Fixation Device, Percutaneous	ICD-10-PCS	Procedure
	Endoscopic Approach		
0QS84CZ	Reposition Right Femoral Shaft with Ring External Fixation Device, Percutaneous	ICD-10-PCS	Procedure
	Endoscopic Approach		-
	Endoscopic Approach		



Code	Description		Cada Cata samu
Code	Description	Code Type	Code Category
UQS84DZ	Reposition Right Femoral Shaft with Hybrid External Fixation Device, Percutaneous Endoscopic Approach	ICD-10-PCS	Procedure
0QS84ZZ	Reposition Right Femoral Shaft, Percutaneous Endoscopic Approach	ICD-10-PCS	Procedure
0Q58422 0QS8XZZ	Reposition Right Femoral Shaft, External Approach	ICD-10-PCS	Procedure
0QS904Z	Reposition Left Femoral Shaft with Internal Fixation Device, Open Approach	ICD-10-PCS	Procedure
0QS905Z	Reposition Left Femoral Shaft with External Fixation Device, Open Approach	ICD-10-PCS	Procedure
0QS906Z	Reposition Left Femoral Shaft with Intramedullary Internal Fixation Device, Open Approach		
000002		100 10 100	i i occurre
0QS90BZ	Reposition Left Femoral Shaft with Monoplanar External Fixation Device, Open Approach	ICD-10-PCS	Procedure
0QS90CZ	Reposition Left Femoral Shaft with Ring External Fixation Device, Open Approach	ICD-10-PCS	Procedure
0QS90DZ	Reposition Left Femoral Shaft with Hybrid External Fixation Device, Open Approach	ICD-10-PCS	Procedure
0QS90ZZ	Reposition Left Femoral Shaft, Open Approach	ICD-10-PCS	Procedure
0QS934Z	Reposition Left Femoral Shaft with Internal Fixation Device, Percutaneous Approach	ICD-10-PCS	Procedure
0QS935Z	Reposition Left Femoral Shaft with External Fixation Device, Percutaneous Approach	ICD-10-PCS	Procedure
0QS936Z	Reposition Left Femoral Shaft with Intramedullary Internal Fixation Device, Percutaneous	ICD-10-PCS	Procedure
	Approach		
0QS93BZ	Reposition Left Femoral Shaft with Monoplanar External Fixation Device, Percutaneous	ICD-10-PCS	Procedure
	Approach		
0QS93CZ	Reposition Left Femoral Shaft with Ring External Fixation Device, Percutaneous Approach	ICD-10-PCS	Procedure
000007	Departies Left Fernard Chaft with Unbrid External Eivation Device, Dereutonoous		Drocoduro
0QS93DZ	Reposition Left Femoral Shaft with Hybrid External Fixation Device, Percutaneous	ICD-10-PCS	Procedure
0QS93ZZ	Approach Reposition Left Femoral Shaft, Percutaneous Approach	ICD-10-PCS	Procedure
0Q39322 0QS944Z	Reposition Left Femoral Shaft with Internal Fixation Device, Percutaneous Endoscopic	ICD-10-PCS	
0039442	Approach	100-10-603	FIOCEUUIE
0QS945Z	Reposition Left Femoral Shaft with External Fixation Device, Percutaneous Endoscopic	ICD-10-PCS	Procedure
0033432	Approach		riocedure
0QS946Z	Reposition Left Femoral Shaft with Intramedullary Internal Fixation Device, Percutaneous	ICD-10-PCS	Procedure
00000102	Endoscopic Approach		rioccuare
0QS94BZ	Reposition Left Femoral Shaft with Monoplanar External Fixation Device, Percutaneous	ICD-10-PCS	Procedure
•	Endoscopic Approach		
0QS94CZ	Reposition Left Femoral Shaft with Ring External Fixation Device, Percutaneous Endoscopic	ICD-10-PCS	Procedure
	Approach		
0QS94DZ	Reposition Left Femoral Shaft with Hybrid External Fixation Device, Percutaneous	ICD-10-PCS	Procedure
	Endoscopic Approach		
0QS94ZZ	Reposition Left Femoral Shaft, Percutaneous Endoscopic Approach	ICD-10-PCS	Procedure
0QS9XZZ	Reposition Left Femoral Shaft, External Approach	ICD-10-PCS	Procedure
0QSB04Z	Reposition Right Lower Femur with Internal Fixation Device, Open Approach	ICD-10-PCS	Procedure
0QSB05Z	Reposition Right Lower Femur with External Fixation Device, Open Approach	ICD-10-PCS	Procedure
0QSB06Z	Reposition Right Lower Femur with Intramedullary Internal Fixation Device, Open	ICD-10-PCS	Procedure
	Approach		
OQSBOBZ	Reposition Right Lower Femur with Monoplanar External Fixation Device, Open Approach	ICD-10-PCS	Procedure



Code	Description	Code Type	
0QSB0CZ	Reposition Right Lower Femur with Ring External Fixation Device, Open Approach	ICD-10-PCS	
OQSBODZ	Reposition Right Lower Femur with Hybrid External Fixation Device, Open Approach	ICD-10-PCS	Procedure
0QSB0ZZ	Reposition Right Lower Femur, Open Approach	ICD-10-PCS	Procedure
0QSB34Z	Reposition Right Lower Femur with Internal Fixation Device, Percutaneous Approach	ICD-10-PCS	
0000042		100 101 05	rioccutic
0QSB35Z	Reposition Right Lower Femur with External Fixation Device, Percutaneous Approach	ICD-10-PCS	Procedure
0QSB36Z	Reposition Right Lower Femur with Intramedullary Internal Fixation Device, Percutaneous Approach	ICD-10-PCS	Procedure
0QSB3BZ	Reposition Right Lower Femur with Monoplanar External Fixation Device, Percutaneous Approach	ICD-10-PCS	Procedure
0QSB3CZ		ICD-10-PCS	Procedure
0QSB3DZ	Reposition Right Lower Femur with Hybrid External Fixation Device, Percutaneous Approach	ICD-10-PCS	Procedure
0QSB3ZZ	Reposition Right Lower Femur, Percutaneous Approach	ICD-10-PCS	Procedure
0QSB44Z	Reposition Right Lower Femur with Internal Fixation Device, Percutaneous Endoscopic	ICD-10-PCS	Procedure
	Approach		
0QSB45Z	Reposition Right Lower Femur with External Fixation Device, Percutaneous Endoscopic Approach	ICD-10-PCS	Procedure
0QSB46Z	Reposition Right Lower Femur with Intramedullary Internal Fixation Device, Percutaneous Endoscopic Approach	ICD-10-PCS	Procedure
0QSB4BZ	Reposition Right Lower Femur with Monoplanar External Fixation Device, Percutaneous Endoscopic Approach	ICD-10-PCS	Procedure
0QSB4CZ	Reposition Right Lower Femur with Ring External Fixation Device, Percutaneous	ICD-10-PCS	Procedure
0QSB4DZ	Endoscopic Approach Reposition Right Lower Femur with Hybrid External Fixation Device, Percutaneous Endoscopic Approach	ICD-10-PCS	Procedure
0QSB4ZZ	Reposition Right Lower Femur, Percutaneous Endoscopic Approach	ICD-10-PCS	Procedure
OQSBXZZ	Reposition Right Lower Femur, External Approach	ICD-10-PCS	
0QSC04Z	Reposition Left Lower Femur with Internal Fixation Device, Open Approach	ICD-10-PCS	
0QSC05Z	Reposition Left Lower Femur with External Fixation Device, Open Approach	ICD-10-PCS	
0QSC06Z	Reposition Left Lower Femur with Intramedullary Internal Fixation Device, Open Approach		
0QSC0BZ	Reposition Left Lower Femur with Monoplanar External Fixation Device, Open Approach	ICD-10-PCS	Procedure
0QSC0CZ	Reposition Left Lower Femur with Ring External Fixation Device, Open Approach	ICD-10-PCS	Procedure
0QSC0DZ	Reposition Left Lower Femur with Hybrid External Fixation Device, Open Approach	ICD-10-PCS	Procedure
0QSC0ZZ	Reposition Left Lower Femur, Open Approach	ICD-10-PCS	Procedure
0QSC34Z	Reposition Left Lower Femur with Internal Fixation Device, Percutaneous Approach	ICD-10-PCS	Procedure
0QSC35Z	Reposition Left Lower Femur with External Fixation Device, Percutaneous Approach	ICD-10-PCS	Procedure
0QSC36Z	Reposition Left Lower Femur with Intramedullary Internal Fixation Device, Percutaneous Approach	ICD-10-PCS	Procedure
0QSC3BZ	Approach Reposition Left Lower Femur with Monoplanar External Fixation Device, Percutaneous Approach	ICD-10-PCS	Procedure



Code	Description	Code Type	Code Category
0QSC3CZ	Reposition Left Lower Femur with Ring External Fixation Device, Percutaneous Approach	ICD-10-PCS	
	· · · · · · · · · · · · · · · · · · ·		
0QSC3DZ	Reposition Left Lower Femur with Hybrid External Fixation Device, Percutaneous Approach	ICD-10-PCS	Procedure
0QSC3ZZ	Reposition Left Lower Femur, Percutaneous Approach	ICD-10-PCS	Procedure
0QSC44Z	Reposition Left Lower Femur with Internal Fixation Device, Percutaneous Endoscopic	ICD-10-PCS	Procedure
	Approach		
0QSC45Z	Reposition Left Lower Femur with External Fixation Device, Percutaneous Endoscopic	ICD-10-PCS	Procedure
	Approach		
0QSC46Z	Reposition Left Lower Femur with Intramedullary Internal Fixation Device, Percutaneous	ICD-10-PCS	Procedure
0050407	Endoscopic Approach		Drocoduro
0QSC4BZ	Reposition Left Lower Femur with Monoplanar External Fixation Device, Percutaneous	ICD-10-PCS	Procedure
0QSC4CZ	Endoscopic Approach Reposition Left Lower Femur with Ring External Fixation Device, Percutaneous Endoscopic		Procedure
0030402	Approach	100 101 05	rioccuire
0QSC4DZ	Reposition Left Lower Femur with Hybrid External Fixation Device, Percutaneous	ICD-10-PCS	Procedure
•	Endoscopic Approach		
0QSC4ZZ	Reposition Left Lower Femur, Percutaneous Endoscopic Approach	ICD-10-PCS	Procedure
0QSCXZZ	Reposition Left Lower Femur, External Approach	ICD-10-PCS	Procedure
0QU60JZ	Supplement Right Upper Femur with Synthetic Substitute, Open Approach	ICD-10-PCS	Procedure
0QU63JZ	Supplement Right Upper Femur with Synthetic Substitute, Percutaneous Approach	ICD-10-PCS	Procedure
0QU64JZ	Supplement Right Upper Femur with Synthetic Substitute, Percutaneous Endoscopic	ICD-10-PCS	Procedure
	Approach		
0QU70JZ	Supplement Left Upper Femur with Synthetic Substitute, Open Approach	ICD-10-PCS	Procedure
0QU73JZ	Supplement Left Upper Femur with Synthetic Substitute, Percutaneous Approach	ICD-10-PCS	
0QU74JZ	Supplement Left Upper Femur with Synthetic Substitute, Percutaneous Endoscopic Approach	ICD-10-PCS	Procedure
0QU80JZ	Supplement Right Femoral Shaft with Synthetic Substitute, Open Approach	ICD-10-PCS	Procedure
0QU83JZ	Supplement Right Femoral Shaft with Synthetic Substitute, Percutaneous Approach	ICD-10-PCS	Procedure
0QU84JZ	Supplement Right Femoral Shaft with Synthetic Substitute, Percutaneous Endoscopic	ICD-10-PCS	Procedure
	Approach		
0QU90JZ	Supplement Left Femoral Shaft with Synthetic Substitute, Open Approach	ICD-10-PCS	
0QU93JZ	Supplement Left Femoral Shaft with Synthetic Substitute, Percutaneous Approach	ICD-10-PCS	
0QU94JZ	Supplement Left Femoral Shaft with Synthetic Substitute, Percutaneous Endoscopic	ICD-10-PCS	Procedure
	Approach		Drocoduro
OQUBOJZ OQUB3JZ	Supplement Right Lower Femur with Synthetic Substitute, Open Approach Supplement Right Lower Femur with Synthetic Substitute, Percutaneous Approach	ICD-10-PCS ICD-10-PCS	
0QUB3JZ 0QUB4JZ		ICD-10-PCS	
UQUB4JZ	Approach	100-10-PC3	FIOCEDUIE
0QUC0JZ	Supplement Left Lower Femur with Synthetic Substitute, Open Approach	ICD-10-PCS	Procedure
0QUC3JZ	Supplement Left Lower Femur with Synthetic Substitute, Percutaneous Approach	ICD-10-PCS	
0QUC4JZ	Supplement Left Lower Femur with Synthetic Substitute, Percutaneous Endoscopic	ICD-10-PCS	
	Approach		
0XH23YZ	Insertion of Other Device into Right Shoulder Region, Percutaneous Approach	ICD-10-PCS	Procedure
0XH33YZ	Insertion of Other Device into Left Shoulder Region, Percutaneous Approach	ICD-10-PCS	Procedure
21800	Closed treatment of rib fracture, uncomplicated, each	CPT-4	Procedure
21805	Open treatment of rib fracture without fixation, each	CPT-4	Procedure



Code	Description	Code Type	Code Category
21810	Treatment of rib fracture requiring external fixation (flail chest)	CPT-4	Procedure
21812	Open treatment of rib fracture(s) with internal fixation, includes thoracoscopic	CPT-4	Procedure
	visualization when performed, unilateral; 4-6 ribs		
21813	Open treatment of rib fracture(s) with internal fixation, includes thoracoscopic	CPT-4	Procedure
	visualization when performed, unilateral; 7 or more ribs		
23485	Osteotomy, clavicle, with or without internal fixation; with bone graft for nonunion or	CPT-4	Procedure
	malunion (includes obtaining graft and/or necessary fixation)		
23500	Closed treatment of clavicular fracture; without manipulation	CPT-4	Procedure
23505	Closed treatment of clavicular fracture; with manipulation	CPT-4	Procedure
23515	Open treatment of clavicular fracture, includes internal fixation, when performed	CPT-4	Procedure
24586	Open treatment of periarticular fracture and/or dislocation of the elbow (fracture distal	CPT-4	Procedure
	humerus and proximal ulna and/or proximal radius);		
24587	Open treatment of periarticular fracture and/or dislocation of the elbow (fracture distal	CPT-4	Procedure
	humerus and proximal ulna and/or proximal radius); with implant arthroplasty		
24620	Closed treatment of Monteggia type of fracture dislocation at elbow (fracture proximal	CPT-4	Procedure
	end of ulna with dislocation of radial head), with manipulation		
24635	Open treatment of Monteggia type of fracture dislocation at elbow (fracture proximal end	CPT-4	Procedure
	of ulna with dislocation of radial head), includes internal fixation, when performed		
24650	Closed treatment of radial head or neck fracture; without manipulation	CPT-4	Procedure
24655	Closed treatment of radial head or neck fracture; with manipulation	CPT-4	Procedure
24665	Open treatment of radial head or neck fracture, includes internal fixation or radial head	CPT-4	Procedure
	excision, when performed;		
24666	Open treatment of radial head or neck fracture, includes internal fixation or radial head	CPT-4	Procedure
	excision, when performed; with radial head prosthetic replacement		
24670	Closed treatment of ulnar fracture, proximal end (eg, olecranon or coronoid process[es]);	CPT-4	Procedure
	without manipulation		
24675	Closed treatment of ulnar fracture, proximal end (eg, olecranon or coronoid process[es]);	CPT-4	Procedure
	with manipulation		
24685	Open treatment of ulnar fracture, proximal end (eg, olecranon or coronoid process[es]),	CPT-4	Procedure
	includes internal fixation, when performed		
25500	Closed treatment of radial shaft fracture; without manipulation	CPT-4	Procedure
25505	Closed treatment of radial shaft fracture; with manipulation	CPT-4	Procedure
25515	Open treatment of radial shaft fracture, includes internal fixation, when performed	CPT-4	Procedure
25520	Closed treatment of radial shaft fracture and closed treatment of dislocation of distal	CPT-4	Procedure
	radioulnar joint (Galeazzi fracture/dislocation)		
25525	Open treatment of radial shaft fracture, includes internal fixation, when performed, and	CPT-4	Procedure
	closed treatment of distal radioulnar joint dislocation (Galeazzi fracture/ dislocation),		
	includes percutaneous skeletal fixation, when performed		
25526	Open treatment of radial shaft fracture, includes internal fixation, when performed, and	CPT-4	Procedure
	open treatment of distal radioulnar joint dislocation (Galeazzi fracture/ dislocation),		
	includes internal fixation, when performed, includes repair of triangular fibrocartilage		
	complex		
25530	Closed treatment of ulnar shaft fracture; without manipulation	CPT-4	Procedure
25535	Closed treatment of ulnar shaft fracture; with manipulation	CPT-4	Procedure



Code	Description	Code Type	Code Category
25545	Open treatment of ulnar shaft fracture, includes internal fixation, when performed	CPT-4	Procedure
25560	Closed treatment of radial and ulnar shaft fractures; without manipulation	CPT-4	Procedure
25565	Closed treatment of radial and ulnar shaft fractures; with manipulation	CPT-4	Procedure
25574	Open treatment of radial AND ulnar shaft fractures, with internal fixation, when performed; of radius OR ulna	CPT-4	Procedure
25575	Open treatment of radial AND ulnar shaft fractures, with internal fixation, when	CPT-4	Procedure
25600	performed; of radius AND ulna Closed treatment of distal radial fracture (eg, Colles or Smith type) or epiphyseal separation, includes closed treatment of fracture of ulnar styloid, when performed; without manipulation	CPT-4	Procedure
25605	Closed treatment of distal radial fracture (eg, Colles or Smith type) or epiphyseal separation, includes closed treatment of fracture of ulnar styloid, when performed; with manipulation	CPT-4	Procedure
25606	Percutaneous skeletal fixation of distal radial fracture or epiphyseal separation	CPT-4	Procedure
25607	Open treatment of distal radial extra-articular fracture or epiphyseal separation, with internal fixation	CPT-4	Procedure
25608	Open treatment of distal radial intra-articular fracture or epiphyseal separation; with internal fixation of 2 fragments	CPT-4	Procedure
25609	Open treatment of distal radial intra-articular fracture or epiphyseal separation; with	CPT-4	Procedure
25611	internal fixation of 3 or more fragments Percutaneous skeletal fixation of distal radial fracture (eg, Colles or Smith type) or epiphyseal separation, with or without fracture of ulnar styloid, requiring manipulation,	CPT-4	Procedure
25620	with or without external fixation Open treatment of distal radial fracture (eg, Colles or Smith type) or epiphyseal separation, with or without fracture of ulnar styloid, with or without internal or external	CPT-4	Procedure
25650	fixation	CDT 4	Drocoduro
25650 25651	Closed treatment of ulnar styloid fracture Percutaneous skeletal fixation of ulnar styloid fracture	CPT-4 CPT-4	Procedure Procedure
25652	Open treatment of ulnar styloid fracture	CPT-4 CPT-4	Procedure
27230	Closed treatment of femoral fracture, proximal end, neck; without manipulation	CPT-4 CPT-4	Procedure
27232	Closed treatment of femoral fracture, proximal end, neck; with manipulation, with or without skeletal traction	CPT-4	Procedure
27235	Percutaneous skeletal fixation of femoral fracture, proximal end, neck	CPT-4	Procedure
27236	Open treatment of femoral fracture, proximal end, neck, internal fixation or prosthetic	CPT-4	Procedure
27238	replacement Closed treatment of intertrochanteric, peritrochanteric, or subtrochanteric femoral	CPT-4	Procedure
27240	fracture; without manipulation Closed treatment of intertrochanteric, peritrochanteric, or subtrochanteric femoral	CPT-4	Procedure
27244	fracture; with manipulation, with or without skin or skeletal traction Treatment of intertrochanteric, peritrochanteric, or subtrochanteric femoral fracture; with	CPT-4	Procedure
27245	plate/screw type implant, with or without cerclage Treatment of intertrochanteric, peritrochanteric, or subtrochanteric femoral fracture; with intramedullary implant, with or without interlocking screws and/or cerclage	CPT-4	Procedure
27246	Closed treatment of greater trochanteric fracture, without manipulation	CPT-4	Procedure
27248	Open treatment of greater trochanteric fracture, includes internal fixation, when performed	CPT-4	Procedure



Code	Description	Code Type	Code Category
27254	Open treatment of hip dislocation, traumatic, with acetabular wall and femoral head	CPT-4	Procedure
	fracture, with or without internal or external fixation		- ·
27267	Closed treatment of femoral fracture, proximal end, head; without manipulation	CPT-4	Procedure
27268	Closed treatment of femoral fracture, proximal end, head; with manipulation	CPT-4	Procedure
27269	Open treatment of femoral fracture, proximal end, head, includes internal fixation, when performed	CPT-4	Procedure
27500	Closed treatment of femoral shaft fracture, without manipulation	CPT-4	Procedure
27501	Closed treatment of supracondylar or transcondylar femoral fracture with or without	CPT-4	Procedure
	intercondylar extension, without manipulation		
27502	Closed treatment of femoral shaft fracture, with manipulation, with or without skin or skeletal traction	CPT-4	Procedure
27503	Closed treatment of supracondylar or transcondylar femoral fracture with or without	CPT-4	Procedure
27505	intercondylar extension, with manipulation, with or without skin or skeletal traction		Trocedure
27506	Open treatment of femoral shaft fracture, with or without external fixation, with insertion	CPT-4	Procedure
_/000	of intramedullary implant, with or without cerclage and/or locking screws		
27507	Open treatment of femoral shaft fracture with plate/screws, with or without cerclage	CPT-4	Procedure
27508	Closed treatment of femoral fracture, distal end, medial or lateral condyle, without	CPT-4	Procedure
	manipulation		
27509	Percutaneous skeletal fixation of femoral fracture, distal end, medial or lateral condyle, or	CPT-4	Procedure
	supracondylar or transcondylar, with or without intercondylar extension, or distal femoral		
	epiphyseal separation		
27510	Closed treatment of femoral fracture, distal end, medial or lateral condyle, with	CPT-4	Procedure
	manipulation		
27511	Open treatment of femoral supracondylar or transcondylar fracture without intercondylar	CPT-4	Procedure
	extension, includes internal fixation, when performed		
27513	Open treatment of femoral supracondylar or transcondylar fracture with intercondylar	CPT-4	Procedure
27544	extension, includes internal fixation, when performed	CDT 4	
27514	Open treatment of femoral fracture, distal end, medial or lateral condyle, includes internal	CPT-4	Procedure
	fixation, when performed Heart Failure		
402.01	Malignant hypertensive heart disease with heart failure	ICD-9-CM	Diagnosis
402.01	Benign hypertensive heart disease with heart failure	ICD-9-CM	Diagnosis
402.91	Hypertensive heart disease, unspecified, with heart failure	ICD-9-CM	Diagnosis
404.01	Hypertensive heart and chronic kidney disease, malignant, with heart failure and with	ICD-9-CM	Diagnosis
-0-7.01	chronic kidney disease stage I through stage IV, or unspecified		5105110515
404.03	Hypertensive heart and chronic kidney disease, malignant, with heart failure and with	ICD-9-CM	Diagnosis
-0-7.05	chronic kidney disease stage V or end stage renal disease		2102110313
404.11	Hypertensive heart and chronic kidney disease, benign, with heart failure and with chronic	ICD-9-CM	Diagnosis
-0-1.11	kidney disease stage I through stage IV, or unspecified		5105110515
404.13	Hypertensive heart and chronic kidney disease, benign, with heart failure and chronic	ICD-9-CM	Diagnosis
-0-7.13	kidney disease stage V or end stage renal disease		2102110313
404.91	Hypertensive heart and chronic kidney disease, unspecified, with heart failure and with	ICD-9-CM	Diagnosis



Code	Description	Code Type	Code Category
404.93	Hypertensive heart and chronic kidney disease, unspecified, with heart failure and chronic	ICD-9-CM	Diagnosis
	kidney disease stage V or end stage renal disease		
428	Heart failure	ICD-9-CM	Diagnosis
428.0	Congestive heart failure, unspecified	ICD-9-CM	Diagnosis
428.1	Left heart failure	ICD-9-CM	Diagnosis
428.2	Systolic heart failure	ICD-9-CM	Diagnosis
428.20	Unspecified systolic heart failure	ICD-9-CM	Diagnosis
428.21	Acute systolic heart failure	ICD-9-CM	Diagnosis
428.22	Chronic systolic heart failure	ICD-9-CM	Diagnosis
428.23	Acute on chronic systolic heart failure	ICD-9-CM	Diagnosis
428.3	Diastolic heart failure	ICD-9-CM	Diagnosis
428.30	Unspecified diastolic heart failure	ICD-9-CM	Diagnosis
428.31	Acute diastolic heart failure	ICD-9-CM	Diagnosis
428.32	Chronic diastolic heart failure	ICD-9-CM	Diagnosis
428.33	Acute on chronic diastolic heart failure	ICD-9-CM	Diagnosis
428.4	Combined systolic and diastolic heart failure	ICD-9-CM	Diagnosis
428.40	Unspecified combined systolic and diastolic heart failure	ICD-9-CM	Diagnosis
428.41	Acute combined systolic and diastolic heart failure	ICD-9-CM	Diagnosis
428.42	Chronic combined systolic and diastolic heart failure	ICD-9-CM	Diagnosis
428.43	Acute on chronic combined systolic and diastolic heart failure	ICD-9-CM	Diagnosis
428.9	Unspecified heart failure	ICD-9-CM	Diagnosis
I11.0	Hypertensive heart disease with heart failure	ICD-10-CM	Diagnosis
113.0	Hypertensive heart and chronic kidney disease with heart failure and stage 1 through	ICD-10-CM	Diagnosis
	stage 4 chronic kidney disease, or unspecified chronic kidney disease		
I13.2	Hypertensive heart and chronic kidney disease with heart failure and with stage 5 chronic	ICD-10-CM	Diagnosis
	kidney disease, or end stage renal disease		
150.1	Left ventricular failure, unspecified	ICD-10-CM	Diagnosis
150.20	Unspecified systolic (congestive) heart failure	ICD-10-CM	Diagnosis
150.21	Acute systolic (congestive) heart failure	ICD-10-CM	Diagnosis
150.22	Chronic systolic (congestive) heart failure	ICD-10-CM	Diagnosis
150.23	Acute on chronic systolic (congestive) heart failure	ICD-10-CM	Diagnosis
150.30	Unspecified diastolic (congestive) heart failure	ICD-10-CM	Diagnosis
150.31	Acute diastolic (congestive) heart failure	ICD-10-CM	Diagnosis
150.32	Chronic diastolic (congestive) heart failure	ICD-10-CM	Diagnosis
150.33	Acute on chronic diastolic (congestive) heart failure	ICD-10-CM	Diagnosis
150.40	Unspecified combined systolic (congestive) and diastolic (congestive) heart failure	ICD-10-CM	Diagnosis
			-
150.41	Acute combined systolic (congestive) and diastolic (congestive) heart failure	ICD-10-CM	Diagnosis
150.42	Chronic combined systolic (congestive) and diastolic (congestive) heart failure	ICD-10-CM	Diagnosis
150.43	Acute on chronic combined systolic (congestive) and diastolic (congestive) heart failure	ICD-10-CM	Diagnosis
			-
150.810	Right heart failure, unspecified	ICD-10-CM	Diagnosis
150.811	Acute right heart failure	ICD-10-CM	Diagnosis
150.812	Chronic right heart failure	ICD-10-CM	Diagnosis
150.813	Acute on chronic right heart failure	ICD-10-CM	Diagnosis
150.814	Right heart failure due to left heart failure	ICD-10-CM	Diagnosis
150.82	Biventricular heart failure	ICD-10-CM	Diagnosis
			0.000



Code	Description	Code Type	Code Category
150.83	High output heart failure	ICD-10-CM	Diagnosis
150.84	End stage heart failure	ICD-10-CM	0
150.89	Other heart failure	ICD-10-CM	-
150.9	Heart failure, unspecified	ICD-10-CM	-
37.66	Insertion of implantable heart assist system	ICD-9-CM	Procedure
	Insertion of Implantable Heart Assist System into Heart, Open Approach	ICD-10-PCS	
	Insertion of Implantable Heart Assist System into Heart, Percutaneous Approach	ICD-10-PCS	
02HA4QZ	Insertion of Implantable Heart Assist System into Heart, Percutaneous Endoscopic Approach	ICD-10-PCS	Procedure
33980	Removal of ventricular assist device, implantable intracorporeal, single ventricle	CPT-4	Procedure
92970	Cardioassist-method of circulatory assist; internal	CPT-4	Procedure
92971	Cardioassist-method of circulatory assist; external	CPT-4	Procedure
G8027	Heart failure patient with left ventricular systolic dysfunction (LVSD) documented to be on	HCPCS	Procedure
	either angiotensin-converting enzyme-inhibitor or angiotensin-receptor blocker (ACE-1 or		
C0020	ARB) therapy		Due e e dune
G8028	Heart failure patient with left ventricular systolic dysfunction (LVSD) not documented to	HCPCS	Procedure
	be on either angiotensin-converting enzyme-inhibitor or angiotensin-receptor blocker		
C 00000	(ACE-1 or ARB) therapy		
G8029	Clinician documented that heart failure patient was not an eligible candidate for either	HCPCS	Procedure
	angiotensin-converting enzyme-inhibitor or angiotensin-receptor blocker (ACE-1 or ARB)		
G8030	therapy measure Heart failure patient with left ventricular systolic dysfunction (LVSD) documented to be on	HCPCS	Procedure
G8031	beta-blocker therapy Heart failure patient with left ventricular systolic dysfunction (LVSD) not documented to	HCPCS	Procedure
00031	be on beta-blocker therapy	перез	FIOCEUUIE
G8032	Clinician documented that heart failure patient was not eligible candidate for beta-blocker	HCPCS	Procedure
	therapy measure		
G8183	Patient with heart failure and atrial fibrillation documented to be on warfarin therapy	HCPCS	Procedure
G8184	Clinician documented that patient with heart failure and atrial fibrillation was not an	HCPCS	Procedure
	eligible candidate for warfarin therapy measure		
G8681	Patient hospitalized with principal diagnosis of heart failure during the measurement	HCPCS	Procedure
	period		
	Hospitalized Bleeding		
280.0	Iron deficiency anemia secondary to blood loss (chronic)	ICD-9-CM	Diagnosis
285.1	Acute posthemorrhagic anemia	ICD-9-CM	Diagnosis
285.9	Unspecified anemia	ICD-9-CM	Diagnosis
423.0	Hemopericardium	ICD-9-CM	Diagnosis
430	Subarachnoid hemorrhage	ICD-9-CM	Diagnosis
431	Intracerebral hemorrhage	ICD-9-CM	Diagnosis
432.0	Nontraumatic extradural hemorrhage	ICD-9-CM	Diagnosis
432.1	Subdural hemorrhage	ICD-9-CM	Diagnosis
432.9	Unspecified intracranial hemorrhage	ICD-9-CM	Diagnosis
455	Hemorrhoids	ICD-9-CM	Diagnosis
455.0	Internal hemorrhoids without mention of complication	ICD-9-CM	Diagnosis
455.1	Internal thrombosed hemorrhoids	ICD-9-CM	Diagnosis
455.2	Internal hemorrhoids with other complication	ICD-9-CM	Diagnosis



Code	Description	Code Type	Code Category
455.3	External hemorrhoids without mention of complication	ICD-9-CM	Diagnosis
455.4	External thrombosed hemorrhoids	ICD-9-CM	Diagnosis
455.5	External hemorrhoids with other complication	ICD-9-CM	Diagnosis
455.6	Unspecified hemorrhoids without mention of complication	ICD-9-CM	Diagnosis
455.7	Unspecified thrombosed hemorrhoids	ICD-9-CM	Diagnosis
455.8	Unspecified hemorrhoids with other complication	ICD-9-CM	Diagnosis
455.9	Residual hemorrhoidal skin tags	ICD-9-CM	Diagnosis
456.0	Esophageal varices with bleeding	ICD-9-CM	Diagnosis
456.20	Esophageal varices with bleeding in diseases classified elsewhere	ICD-9-CM	Diagnosis
459.0	Unspecified hemorrhage	ICD-9-CM	Diagnosis
530.1	Esophagitis	ICD-9-CM	Diagnosis
530.10	Unspecified esophagitis	ICD-9-CM	Diagnosis
530.11	Reflux esophagitis	ICD-9-CM	Diagnosis
530.12	Acute esophagitis	ICD-9-CM	Diagnosis
530.13	Eosinophilic esophagitis	ICD-9-CM	Diagnosis
530.19	Other esophagitis	ICD-9-CM	Diagnosis
530.7	Gastroesophageal laceration-hemorrhage syndrome	ICD-9-CM	Diagnosis
530.82	Esophageal hemorrhage	ICD-9-CM	Diagnosis
531.0	Acute gastric ulcer with hemorrhage	ICD-9-CM	Diagnosis
531.00	Acute gastric ulcer with hemorrhage, without mention of obstruction	ICD-9-CM	Diagnosis
531.01	Acute gastric ulcer with hemorrhage and obstruction	ICD-9-CM	Diagnosis
531.1	Acute gastric ulcer with perforation	ICD-9-CM	Diagnosis
531.10	Acute gastric ulcer with perforation, without mention of obstruction	ICD-9-CM	Diagnosis
531.11	Acute gastric ulcer with perforation and obstruction	ICD-9-CM	Diagnosis
531.2	Acute gastric ulcer with hemorrhage and perforation	ICD-9-CM	Diagnosis
531.20	Acute gastric ulcer with hemorrhage and perforation, without mention of obstruction	ICD-9-CM	Diagnosis
531.21	Acute gastric ulcer with hemorrhage, perforation, and obstruction	ICD-9-CM	Diagnosis
531.3	Acute gastric ulcer without mention of hemorrhage or perforation	ICD-9-CM	Diagnosis
531.30	Acute gastric ulcer without mention of hemorrhage, perforation, or obstruction	ICD-9-CM	Diagnosis
531.31	Acute gastric ulcer without mention of hemorrhage or perforation, with obstruction	ICD-9-CM	Diagnosis
531.4	Chronic or unspecified gastric ulcer with hemorrhage	ICD-9-CM	Diagnosis
531.40	Chronic or unspecified gastric ulcer with hemorrhage, without mention of obstruction	ICD-9-CM	Diagnosis
531.41	Chronic or unspecified gastric ulcer with hemorrhage and obstruction	ICD-9-CM	Diagnosis
531.5	Chronic or unspecified gastric ulcer with perforation	ICD-9-CM	Diagnosis
531.50	Chronic or unspecified gastric ulcer with perforation, without mention of obstruction	ICD-9-CM	Diagnosis
531.51	Chronic or unspecified gastric ulcer with perforation and obstruction	ICD-9-CM	Diagnosis
531.6	Chronic or unspecified gastric ulcer with hemorrhage and perforation	ICD-9-CM	Diagnosis
531.60	Chronic or unspecified gastric ulcer with hemorrhage and perforation, without mention of obstruction	ICD-9-CM	Diagnosis
531.61	Chronic or unspecified gastric ulcer with hemorrhage, perforation, and obstruction	ICD-9-CM	Diagnosis
531.7	Chronic gastric ulcer without mention of hemorrhage or perforation	ICD-9-CM	Diagnosis
531.70	Chronic gastric ulcer without mention of hemorrhage, perforation, without mention of obstruction	ICD-9-CM	Diagnosis



Code	Description	Code Type	Code Category
531.71	Chronic gastric ulcer without mention of hemorrhage or perforation, with obstruction	ICD-9-CM	Diagnosis
531.9	Gastric ulcer, unspecified as acute or chronic, without mention of hemorrhage or perforation	ICD-9-CM	Diagnosis
531.90	Gastric ulcer, unspecified as acute or chronic, without mention of hemorrhage, perforation, or obstruction	ICD-9-CM	Diagnosis
531.91	Gastric ulcer, unspecified as acute or chronic, without mention of hemorrhage or perforation, with obstruction	ICD-9-CM	Diagnosis
532.0	Acute duodenal ulcer with hemorrhage	ICD-9-CM	Diagnosis
532.00	Acute duodenal ulcer with hemorrhage, without mention of obstruction	ICD-9-CM	Diagnosis
532.01	Acute duodenal ulcer with hemorrhage and obstruction	ICD-9-CM	Diagnosis
532.1	Acute duodenal ulcer with perforation	ICD-9-CM	Diagnosis
532.10	Acute duodenal ulcer with perforation, without mention of obstruction	ICD-9-CM	Diagnosis
532.11	Acute duodenal ulcer with perforation and obstruction	ICD-9-CM	Diagnosis
532.2	Acute duodenal ulcer with hemorrhage and perforation	ICD-9-CM	Diagnosis
532.20	Acute duodenal ulcer with hemorrhage and perforation, without mention of obstruction	ICD-9-CM	Diagnosis
532.21	Acute duodenal ulcer with hemorrhage, perforation, and obstruction	ICD-9-CM	Diagnosis
532.3	Acute duodenal ulcer without mention of hemorrhage or perforation	ICD-9-CM	Diagnosis
532.30	Acute duodenal ulcer without mention of hemorrhage, perforation, or obstruction	ICD-9-CM	Diagnosis
532.31	Acute duodenal ulcer without mention of hemorrhage or perforation, with obstruction	ICD-9-CM	Diagnosis
532.4	Chronic or unspecified duodenal ulcer with hemorrhage	ICD-9-CM	Diagnosis
532.40	Duodenal ulcer, chronic or unspecified, with hemorrhage, without mention of obstruction	ICD-9-CM	Diagnosis
532.41	Chronic or unspecified duodenal ulcer with hemorrhage and obstruction	ICD-9-CM	Diagnosis
532.5	Chronic or unspecified duodenal ulcer with perforation	ICD-9-CM	Diagnosis
532.50	Chronic or unspecified duodenal ulcer with perforation, without mention of obstruction	ICD-9-CM	Diagnosis
532.51	Chronic or unspecified duodenal ulcer with perforation and obstruction	ICD-9-CM	Diagnosis
532.6	Chronic or unspecified duodenal ulcer with hemorrhage and perforation	ICD-9-CM	Diagnosis
532.60	Chronic or unspecified duodenal ulcer with hemorrhage and perforation, without mention of obstruction	ICD-9-CM	Diagnosis
532.61	Chronic or unspecified duodenal ulcer with hemorrhage, perforation, and obstruction	ICD-9-CM	Diagnosis
532.7	Chronic duodenal ulcer without mention of hemorrhage or perforation	ICD-9-CM	Diagnosis
532.70	Chronic duodenal ulcer without mention of hemorrhage, perforation, or obstruction	ICD-9-CM	Diagnosis
532.71	Chronic duodenal ulcer without mention of hemorrhage or perforation, with obstruction	ICD-9-CM	Diagnosis
532.9	Duodenal ulcer, unspecified as acute or chronic, without mention of hemorrhage or	ICD-9-CM	Diagnosis
532.90	perforation Duodenal ulcer, unspecified as acute or chronic, without hemorrhage, perforation, or obstruction	ICD-9-CM	Diagnosis
532.91	Duodenal ulcer, unspecified as acute or chronic, without mention of hemorrhage or perforation, with obstruction	ICD-9-CM	Diagnosis
533.0	Acute peptic ulcer, unspecified site, with hemorrhage	ICD-9-CM	Diagnosis



Code	Description	Code Type	Code Category
533.00	Acute peptic ulcer, unspecified site, with hemorrhage, without mention of obstruction	ICD-9-CM	Diagnosis
533.01	Acute peptic ulcer, unspecified site, with hemorrhage and obstruction	ICD-9-CM	Diagnosis
533.1	Acute peptic ulcer, unspecified site, with perforation	ICD-9-CM	Diagnosis
533.10	Acute peptic ulcer, unspecified site, with perforation, without mention of obstruction	ICD-9-CM	Diagnosis
533.11	Acute peptic ulcer, unspecified site, with perforation and obstruction	ICD-9-CM	Diagnosis
533.2	Acute peptic ulcer, unspecified site, with hemorrhage and perforation	ICD-9-CM	Diagnosis
533.20	Acute peptic ulcer, unspecified site, with hemorrhage and perforation, without mention of	ICD-9-CM	Diagnosis
	obstruction		
533.21	Acute peptic ulcer, unspecified site, with hemorrhage, perforation, and obstruction	ICD-9-CM	Diagnosis
533.3	Acute peptic ulcer, unspecified site, without mention of hemorrhage and perforation	ICD-9-CM	Diagnosis
533.30	Acute peptic ulcer, unspecified site, without mention of hemorrhage, perforation, or	ICD-9-CM	Diagnosis
	obstruction		
533.31	Acute peptic ulcer, unspecified site, without mention of hemorrhage and perforation, with	ICD-9-CM	Diagnosis
	obstruction		
533.4	Chronic or unspecified peptic ulcer, unspecified site, with hemorrhage	ICD-9-CM	Diagnosis
533.40	Chronic or unspecified peptic ulcer, unspecified site, with hemorrhage, without mention of	ICD-9-CM	Diagnosis
	obstruction		
533.41	Chronic or unspecified peptic ulcer, unspecified site, with hemorrhage and obstruction	ICD-9-CM	Diagnosis
533.5	Chronic or unspecified peptic ulcer, unspecified site, with perforation	ICD-9-CM	Diagnosis
533.50	Chronic or unspecified peptic ulcer, unspecified site, with perforation, without mention of	ICD-9-CM	Diagnosis
	obstruction		
533.51	Chronic or unspecified peptic ulcer, unspecified site, with perforation and obstruction	ICD-9-CM	Diagnosis
533.6	Chronic or unspecified peptic ulcer, unspecified site, with hemorrhage and perforation	ICD-9-CM	Diagnosis
533.60	Chronic or unspecified peptic ulcer, unspecified site, with hemorrhage and perforation,	ICD-9-CM	Diagnosis
	without mention of obstruction		
533.61	Chronic or unspecified peptic ulcer, unspecified site, with hemorrhage, perforation, and	ICD-9-CM	Diagnosis
	obstruction		
533.7	Chronic peptic ulcer, unspecified site, without mention of hemorrhage or perforation	ICD-9-CM	Diagnosis
533.70	Chronic peptic ulcer, unspecified site, without mention of hemorrhage, perforation, or	ICD-9-CM	Diagnosis
	obstruction		
533.71	Chronic peptic ulcer of unspecified site without mention of hemorrhage or perforation,	ICD-9-CM	Diagnosis
	with obstruction		
533.9	Peptic ulcer, unspecified site, unspecified as acute or chronic, without mention of	ICD-9-CM	Diagnosis
	hemorrhage or perforation		
533.90	Peptic ulcer, unspecified site, unspecified as acute or chronic, without mention of	ICD-9-CM	Diagnosis
	hemorrhage, perforation, or obstruction		
533.91	Peptic ulcer, unspecified site, unspecified as acute or chronic, without mention of	ICD-9-CM	Diagnosis
	hemorrhage or perforation, with obstruction		
534.0	Acute gastrojejunal ulcer with hemorrhage	ICD-9-CM	Diagnosis
534.00	Acute gastrojejunal ulcer with hemorrhage, without mention of obstruction	ICD-9-CM	Diagnosis



Code	Description	Code Type	Code Category
534.01	Acute gastrojejunal ulcer, with hemorrhage and obstruction	ICD-9-CM	Diagnosis
534.1	Acute gastrojejunal ulcer with perforation	ICD-9-CM	Diagnosis
534.10	Acute gastrojejunal ulcer with perforation, without mention of obstruction	ICD-9-CM	Diagnosis
534.11	Acute gastrojejunal ulcer with perforation and obstruction	ICD-9-CM	Diagnosis
534.2	Acute gastrojejunal ulcer with hemorrhage and perforation	ICD-9-CM	Diagnosis
534.20	Acute gastrojejunal ulcer with hemorrhage and perforation, without mention of obstruction	ICD-9-CM	Diagnosis
534.21	Acute gastrojejunal ulcer with hemorrhage, perforation, and obstruction	ICD-9-CM	Diagnosis
534.3	Acute gastrojejunal ulcer without mention of hemorrhage or perforation	ICD-9-CM	Diagnosis
534.30	Acute gastrojejunal ulcer without mention of hemorrhage, perforation, or obstruction	ICD-9-CM	Diagnosis
534.31	Acute gastrojejunal ulcer without mention of hemorrhage or perforation, with obstruction	ICD-9-CM	Diagnosis
534.4	Chronic or unspecified gastrojejunal ulcer with hemorrhage	ICD-9-CM	Diagnosis
534.40	Chronic or unspecified gastrojejunal ulcer with hemorrhage, without mention of obstruction	ICD-9-CM	Diagnosis
534.41	Chronic or unspecified gastrojejunal ulcer, with hemorrhage and obstruction	ICD-9-CM	Diagnosis
534.5	Chronic or unspecified gastrojejunal ulcer with perforation	ICD-9-CM	Diagnosis
534.50	Chronic or unspecified gastrojejunal ulcer with perforation, without mention of obstruction	ICD-9-CM	Diagnosis
534.51	Chronic or unspecified gastrojejunal ulcer with perforation and obstruction	ICD-9-CM	Diagnosis
534.6	Chronic or unspecified gastrojejunal ulcer with hemorrhage and perforation	ICD-9-CM	Diagnosis
534.60	Chronic or unspecified gastrojejunal ulcer with hemorrhage and perforation, without mention of obstruction	ICD-9-CM	Diagnosis
534.61	Chronic or unspecified gastrojejunal ulcer with hemorrhage, perforation, and obstruction	ICD-9-CM	Diagnosis
534.7	Chronic gastrojejunal ulcer without mention of hemorrhage or perforation	ICD-9-CM	Diagnosis
534.70	Chronic gastrojejunal ulcer without mention of hemorrhage, perforation, or obstruction	ICD-9-CM	Diagnosis
534.71	Chronic gastrojejunal ulcer without mention of hemorrhage or perforation, with obstruction	ICD-9-CM	Diagnosis
534.9	Gastrojejunal ulcer, unspecified as acute or chronic, without mention of hemorrhage or perforation	ICD-9-CM	Diagnosis
534.90	Gastrojejunal ulcer, unspecified as acute or chronic, without mention of hemorrhage, perforation, or obstruction	ICD-9-CM	Diagnosis
534.91	Gastrojejunal ulcer, unspecified as acute or chronic, without mention of hemorrhage or perforation, with obstruction	ICD-9-CM	Diagnosis
535.00	Acute gastritis without mention of hemorrhage	ICD-9-CM	Diagnosis
535.01	Acute gastritis with hemorrhage	ICD-9-CM	Diagnosis
535.10	Atrophic gastritis without mention of hemorrhage	ICD-9-CM	Diagnosis
535.11	Atrophic gastritis with hemorrhage	ICD-9-CM	Diagnosis
535.20	Gastric mucosal hypertrophy without mention of hemorrhage	ICD-9-CM	Diagnosis
535.21	Gastric mucosal hypertrophy with hemorrhage	ICD-9-CM	Diagnosis
535.30	Alcoholic gastritis without mention of hemorrhage	ICD-9-CM	Diagnosis
535.31	Alcoholic gastritis with hemorrhage	ICD-9-CM	Diagnosis
535.40	Other specified gastritis without mention of hemorrhage	ICD-9-CM	Diagnosis
535.41	Other specified gastritis with hemorrhage	ICD-9-CM	Diagnosis
535.50	Unspecified gastritis and gastroduodenitis without mention of hemorrhage	ICD-9-CM	Diagnosis



Code	Description	Code Type	Code Category
535.51	Unspecified gastritis and gastroduodenitis with hemorrhage	ICD-9-CM	Diagnosis
535.60	Duodenitis without mention of hemorrhage	ICD-9-CM	Diagnosis
535.61	Duodenitis with hemorrhage	ICD-9-CM	Diagnosis
537.83	Angiodysplasia of stomach and duodenum with hemorrhage	ICD-9-CM	Diagnosis
562.00	Diverticulosis of small intestine (without mention of hemorrhage)	ICD-9-CM	Diagnosis
562.01	Diverticulitis of small intestine (without mention of hemorrhage)	ICD-9-CM	Diagnosis
562.02	Diverticulosis of small intestine with hemorrhage	ICD-9-CM	Diagnosis
562.03	Diverticulitis of small intestine with hemorrhage	ICD-9-CM	Diagnosis
562.10	Diverticulosis of colon (without mention of hemorrhage)	ICD-9-CM	Diagnosis
562.11	Diverticulitis of colon (without mention of hemorrhage)	ICD-9-CM	Diagnosis
562.12	Diverticulosis of colon with hemorrhage	ICD-9-CM	Diagnosis
562.13	Diverticulitis of colon with hemorrhage	ICD-9-CM	Diagnosis
568.81	Hemoperitoneum (nontraumatic)	ICD-9-CM	Diagnosis
569.3	Hemorrhage of rectum and anus	ICD-9-CM	Diagnosis
569.85	Angiodysplasia of intestine with hemorrhage	ICD-9-CM	Diagnosis
578.0	Hematemesis	ICD-9-CM	Diagnosis
578.1	Blood in stool	ICD-9-CM	Diagnosis
578.9	Hemorrhage of gastrointestinal tract, unspecified	ICD-9-CM	Diagnosis
593.81	Vascular disorders of kidney	ICD-9-CM	Diagnosis
599.7	Hematuria	ICD-9-CM	Diagnosis
599.70	Hematuria, unspecified	ICD-9-CM	Diagnosis
599.71	Gross hematuria	ICD-9-CM	Diagnosis
599.72	Microscopic hematuria	ICD-9-CM	Diagnosis
623.8	Other specified noninflammatory disorder of vagina	ICD-9-CM	Diagnosis
626.2	Excessive or frequent menstruation	ICD-9-CM	Diagnosis
626.6	Metrorrhagia	ICD-9-CM	Diagnosis
719.1	Hemarthrosis	ICD-9-CM	Diagnosis
719.10	Hemarthrosis, site unspecified	ICD-9-CM	Diagnosis
719.11	Hemarthrosis, shoulder region	ICD-9-CM	Diagnosis
719.12	Hemarthrosis, upper arm	ICD-9-CM	Diagnosis
719.13	Hemarthrosis, forearm	ICD-9-CM	Diagnosis
719.14	Hemarthrosis, hand	ICD-9-CM	Diagnosis
719.15	Hemarthrosis, pelvic region and thigh	ICD-9-CM	Diagnosis
719.16	Hemarthrosis, lower leg	ICD-9-CM	Diagnosis
719.17	Hemarthrosis, ankle and foot	ICD-9-CM	Diagnosis
719.18	Hemarthrosis, other specified site	ICD-9-CM	Diagnosis
719.19	Hemarthrosis, multiple sites	ICD-9-CM	Diagnosis
784.7	Epistaxis	ICD-9-CM	Diagnosis
784.8	Hemorrhage from throat	ICD-9-CM	Diagnosis
786.3	Hemoptysis	ICD-9-CM	Diagnosis
790.92	Abnormal coagulation profile	ICD-9-CM	Diagnosis
852.0	Subarachnoid hemorrhage following injury without mention of open intracranial wound	ICD-9-CM	Diagnosis
852.00	Subarachnoid hemorrhage following injury, without mention of open intracranial wound, unspecified state of consciousness	ICD-9-CM	Diagnosis
852.01	Subarachnoid hemorrhage following injury, without mention of open intracranial wound, no loss of consciousness	ICD-9-CM	Diagnosis



Code	Description	Code Type	Code Category
852.02	Subarachnoid hemorrhage following injury, without mention of open intracranial wound,	ICD-9-CM	Diagnosis
	brief (less than 1 hour) loss of consciousness		
852.03	Subarachnoid hemorrhage following injury, without mention of open intracranial wound,	ICD-9-CM	Diagnosis
	moderate (1-24 hours) loss of consciousness		<u>.</u>
852.04	Subarachnoid hemorrhage following injury, without mention of open intracranial wound,	ICD-9-CM	Diagnosis
	prolonged (more than 24 hours) loss of consciousness and return to pre-existing conscious		
052.05	level Sub-mathematic benergia benerg		Diamania
852.05	Subarachnoid hemorrhage following injury, without mention of open intracranial wound,	ICD-9-CM	Diagnosis
	prolonged (more than 24 hours) loss of consciousness, without return to pre-existing		
852.06	conscious level Subarachnoid hemorrhage following injury, without mention of open intracranial wound,	ICD-9-CM	Diagnosis
632.00	loss of consciousness of unspecified duration		Diagnosis
852.09	Subarachnoid hemorrhage following injury, without mention of open intracranial wound,	ICD-9-CM	Diagnosis
052.05	unspecified concussion		Diagnosis
852.2	Subdural hemorrhage following injury without mention of open intracranial wound	ICD-9-CM	Diagnosis
002.2	Subdural hemorrhage following injury without mention of open intractanial wound		Diagnosis
852.20	Subdural hemorrhage following injury, without mention of open intracranial wound,	ICD-9-CM	Diagnosis
	unspecified state of consciousness		
852.21	Subdural hemorrhage following injury, without mention of open intracranial wound, no	ICD-9-CM	Diagnosis
	loss of consciousness		0
852.22	Subdural hemorrhage following injury, without mention of open intracranial wound, brief	ICD-9-CM	Diagnosis
	(less than one hour) loss of consciousness		
852.23	Subdural hemorrhage following injury, without mention of open intracranial wound,	ICD-9-CM	Diagnosis
	moderate (1-24 hours) loss of consciousness		
852.24	Subdural hemorrhage following injury, without mention of open intracranial wound,	ICD-9-CM	Diagnosis
	prolonged (more than 24 hours) loss of consciousness and return to pre-existing conscious		
	level		
852.25	Subdural hemorrhage following injury, without mention of open intracranial wound,	ICD-9-CM	Diagnosis
	prolonged (more than 24 hours) loss of consciousness, without return to pre-existing		
	conscious level		
852.26	Subdural hemorrhage following injury, without mention of open intracranial wound, loss	ICD-9-CM	Diagnosis
	of consciousness of unspecified duration		
852.29	Subdural hemorrhage following injury, without mention of open intracranial wound,	ICD-9-CM	Diagnosis
052.4	unspecified concussion		Diamania
852.4	Extradural hemorrhage following injury without mention of open intracranial wound	ICD-9-CM	Diagnosis
852.40	Extradural hemorrhage following injury, without mention of open intracranial wound,	ICD-9-CM	Diagnosis
052.40	unspecified state of consciousness		Diagnosis
852.41	Extradural hemorrhage following injury, without mention of open intracranial wound, no	ICD-9-CM	Diagnosis
052.41	loss of consciousness		Diagnosis
852.42	Extradural hemorrhage following injury, without mention of open intracranial wound,	ICD-9-CM	Diagnosis
032.12	brief (less than 1 hour) loss of consciousness		Diagnosis
852.43	Extradural hemorrhage following injury, without mention of open intracranial wound,	ICD-9-CM	Diagnosis
	moderate (1-24 hours) loss of consciousness		
852.44	Extradural hemorrhage following injury, without mention of open intracranial wound,	ICD-9-CM	Diagnosis
	prolonged (more than 24 hours) loss of consciousness and return to pre-existing conscious	-	0
	level		



Code	Description	Code Type	Code Category
852.45	Extradural hemorrhage following injury, without mention of open intracranial wound,	ICD-9-CM	Diagnosis
	prolonged (more than 24 hours) loss of consciousness, without return to pre-existing		
	conscious level		
852.46	Extradural hemorrhage following injury, without mention of open intracranial wound, loss	ICD-9-CM	Diagnosis
	of consciousness of unspecified duration		
852.49	Extradural hemorrhage following injury, without mention of open intracranial wound,	ICD-9-CM	Diagnosis
	unspecified concussion		
853.0	Other and unspecified intracranial hemorrhage following injury, without mention of open	ICD-9-CM	Diagnosis
	intracranial wound		
D50.0	Iron deficiency anemia secondary to blood loss (chronic)	ICD-10-CM	Diagnosis
D62	Acute posthemorrhagic anemia	ICD-10-CM	Diagnosis
D64.9	Anemia, unspecified	ICD-10-CM	Diagnosis
131.2	Hemopericardium, not elsewhere classified	ICD-10-CM	Diagnosis
160.00	Nontraumatic subarachnoid hemorrhage from unspecified carotid siphon and bifurcation	ICD-10-CM	Diagnosis
160.01	Nontraumatic subarachnoid hemorrhage from right carotid siphon and bifurcation	ICD-10-CM	Diagnosis
160.02	Nontraumatic subarachnoid hemorrhage from left carotid siphon and bifurcation	ICD-10-CM	Diagnosis
160.10	Nontraumatic subarachnoid hemorrhage from unspecified middle cerebral artery	ICD-10-CM	Diagnosis
160.11	Nontraumatic subarachnoid hemorrhage from right middle cerebral artery	ICD-10-CM	Diagnosis
160.12	Nontraumatic subarachnoid hemorrhage from left middle cerebral artery	ICD-10-CM	Diagnosis
160.2	Nontraumatic subarachnoid hemorrhage from anterior communicating artery	ICD-10-CM	Diagnosis
160.30	Nontraumatic subarachnoid hemorrhage from unspecified posterior communicating artery		Diagnosis
160.31	Nontraumatic subarachnoid hemorrhage from right posterior communicating artery	ICD-10-CM	Diagnosis
160.32	Nontraumatic subarachnoid hemorrhage from left posterior communicating artery	ICD-10-CM	Diagnosis
160.4	Nontraumatic subarachnoid hemorrhage from basilar artery	ICD-10-CM	Diagnosis
160.50	Nontraumatic subarachnoid hemorrhage from unspecified vertebral artery	ICD-10-CM	Diagnosis
160.51	Nontraumatic subarachnoid hemorrhage from right vertebral artery	ICD-10-CM	Diagnosis
160.52	Nontraumatic subarachnoid hemorrhage from left vertebral artery	ICD-10-CM	Diagnosis
160.6	Nontraumatic subarachnoid hemorrhage from other intracranial arteries	ICD-10-CM	Diagnosis
160.7	Nontraumatic subarachnoid hemorrhage from unspecified intracranial artery	ICD-10-CM	Diagnosis
160.8	Other nontraumatic subarachnoid hemorrhage	ICD-10-CM	Diagnosis
160.9	Nontraumatic subarachnoid hemorrhage, unspecified	ICD-10-CM	Diagnosis
161.0	Nontraumatic intracerebral hemorrhage in hemisphere, subcortical	ICD-10-CM	Diagnosis
161.1	Nontraumatic intracerebral hemorrhage in hemisphere, cortical	ICD-10-CM	Diagnosis
161.2	Nontraumatic intracerebral hemorrhage in hemisphere, unspecified	ICD-10-CM	Diagnosis
161.3	Nontraumatic intracerebral hemorrhage in brain stem	ICD-10-CM	Diagnosis
161.4	Nontraumatic intracerebral hemorrhage in cerebellum	ICD-10-CM	Diagnosis
161.5	Nontraumatic intracerebral hemorrhage, intraventricular	ICD-10-CM	Diagnosis
161.6	Nontraumatic intracerebral hemorrhage, multiple localized	ICD-10-CM	Diagnosis
161.8	Other nontraumatic intracerebral hemorrhage	ICD-10-CM	Diagnosis
161.9	Nontraumatic intracerebral hemorrhage, unspecified	ICD-10-CM	Diagnosis
162.00	Nontraumatic subdural hemorrhage, unspecified	ICD-10-CM	Diagnosis
162.01	Nontraumatic acute subdural hemorrhage	ICD-10-CM	Diagnosis



Code	Description	Code Type	Code Category
162.02	Nontraumatic subacute subdural hemorrhage	ICD-10-CM	Diagnosis
162.03	Nontraumatic chronic subdural hemorrhage	ICD-10-CM	Diagnosis
162.1	Nontraumatic extradural hemorrhage	ICD-10-CM	Diagnosis
162.9	Nontraumatic intracranial hemorrhage, unspecified	ICD-10-CM	Diagnosis
185.01	Esophageal varices with bleeding	ICD-10-CM	Diagnosis
185.11	Secondary esophageal varices with bleeding	ICD-10-CM	Diagnosis
K20.0	Eosinophilic esophagitis	ICD-10-CM	Diagnosis
K20.8	Other esophagitis	ICD-10-CM	Diagnosis
K20.9	Esophagitis, unspecified	ICD-10-CM	Diagnosis
K21.0	Gastro-esophageal reflux disease with esophagitis	ICD-10-CM	Diagnosis
K22.6	Gastro-esophageal laceration-hemorrhage syndrome	ICD-10-CM	Diagnosis
K22.8	Other specified diseases of esophagus	ICD-10-CM	Diagnosis
K25.0	Acute gastric ulcer with hemorrhage	ICD-10-CM	Diagnosis
K25.1	Acute gastric ulcer with perforation	ICD-10-CM	Diagnosis
K25.2	Acute gastric ulcer with both hemorrhage and perforation	ICD-10-CM	Diagnosis
K25.3	Acute gastric ulcer without hemorrhage or perforation	ICD-10-CM	Diagnosis
K25.4	Chronic or unspecified gastric ulcer with hemorrhage	ICD-10-CM	Diagnosis
K25.5	Chronic or unspecified gastric ulcer with perforation	ICD-10-CM	Diagnosis
K25.6	Chronic or unspecified gastric ulcer with both hemorrhage and perforation	ICD-10-CM	Diagnosis
K25.7	Chronic gastric ulcer without hemorrhage or perforation	ICD-10-CM	Diagnosis
K25.9	Gastric ulcer, unspecified as acute or chronic, without hemorrhage or perforation	ICD-10-CM	Diagnosis
K26.0	Acute duodenal ulcer with hemorrhage	ICD-10-CM	Diagnosis
K26.1	Acute duodenal ulcer with perforation	ICD-10-CM	Diagnosis
K26.2	Acute duodenal ulcer with both hemorrhage and perforation	ICD-10-CM	Diagnosis
K26.3	Acute duodenal ulcer without hemorrhage or perforation	ICD-10-CM	Diagnosis
K26.4	Chronic or unspecified duodenal ulcer with hemorrhage	ICD-10-CM	Diagnosis
K26.5	Chronic or unspecified duodenal ulcer with perforation	ICD-10-CM	Diagnosis
K26.6	Chronic or unspecified duodenal ulcer with both hemorrhage and perforation	ICD-10-CM	Diagnosis
K26.7	Chronic duodenal ulcer without hemorrhage or perforation	ICD-10-CM	Diagnosis
K26.9	Duodenal ulcer, unspecified as acute or chronic, without hemorrhage or perforation	ICD-10-CM	Diagnosis
K27.0	Acute peptic ulcer, site unspecified, with hemorrhage	ICD-10-CM	Diagnosis
K27.1	Acute peptic ulcer, site unspecified, with perforation	ICD-10-CM	Diagnosis
K27.2	Acute peptic ulcer, site unspecified, with both hemorrhage and perforation	ICD-10-CM	Diagnosis
K27.3	Acute peptic ulcer, site unspecified, without hemorrhage or perforation	ICD-10-CM	Diagnosis
K27.4	Chronic or unspecified peptic ulcer, site unspecified, with hemorrhage	ICD-10-CM	Diagnosis
K27.5	Chronic or unspecified peptic ulcer, site unspecified, with perforation	ICD-10-CM	Diagnosis
K27.6	Chronic or unspecified peptic ulcer, site unspecified, with both hemorrhage and perforation	ICD-10-CM	Diagnosis
K27.7	Chronic peptic ulcer, site unspecified, without hemorrhage or perforation	ICD-10-CM	Diagnosis
K27.9	Peptic ulcer, site unspecified, unspecified as acute or chronic, without hemorrhage or perforation	ICD-10-CM	Diagnosis
К28.0	Acute gastrojejunal ulcer with hemorrhage	ICD-10-CM	Diagnosis
K28.1	Acute gastrojejunal ulcer with perforation	ICD-10-CM	Diagnosis
K28.2	Acute gastrojejunal ulcer with both hemorrhage and perforation	ICD-10-CM	Diagnosis
K28.3	Acute gastrojejunal ulcer without hemorrhage or perforation	ICD-10-CM	Diagnosis
K28.4	Chronic or unspecified gastrojejunal ulcer with hemorrhage	ICD-10-CM	Diagnosis



Code	Description	Code Type	Code Category
K28.5	Chronic or unspecified gastrojejunal ulcer with perforation	ICD-10-CM	Diagnosis
K28.6	Chronic or unspecified gastrojejunal ulcer with both hemorrhage and perforation	ICD-10-CM	Diagnosis
K28.7	Chronic gastrojejunal ulcer without hemorrhage or perforation	ICD-10-CM	Diagnosis
K28.9	Gastrojejunal ulcer, unspecified as acute or chronic, without hemorrhage or perforation	ICD-10-CM	Diagnosis
К29.00	Acute gastritis without bleeding	ICD-10-CM	Diagnosis
K29.01	Acute gastritis with bleeding	ICD-10-CM	Diagnosis
K29.20	Alcoholic gastritis without bleeding	ICD-10-CM	Diagnosis
K29.21	Alcoholic gastritis with bleeding	ICD-10-CM	Diagnosis
K29.30	Chronic superficial gastritis without bleeding	ICD-10-CM	Diagnosis
K29.31	Chronic superficial gastritis with bleeding	ICD-10-CM	Diagnosis
K29.40	Chronic atrophic gastritis without bleeding	ICD-10-CM	Diagnosis
K29.41	Chronic atrophic gastritis with bleeding	ICD-10-CM	Diagnosis
K29.50	Unspecified chronic gastritis without bleeding	ICD-10-CM	Diagnosis
K29.51	Unspecified chronic gastritis with bleeding	ICD-10-CM	Diagnosis
K29.60	Other gastritis without bleeding	ICD-10-CM	Diagnosis
K29.61	Other gastritis with bleeding	ICD-10-CM	Diagnosis
K29.70	Gastritis, unspecified, without bleeding	ICD-10-CM	Diagnosis
K29.71	Gastritis, unspecified, with bleeding	ICD-10-CM	Diagnosis
K29.80	Duodenitis without bleeding	ICD-10-CM	Diagnosis
K29.81	Duodenitis with bleeding	ICD-10-CM	Diagnosis
K29.90	Gastroduodenitis, unspecified, without bleeding	ICD-10-CM	Diagnosis
K29.91	Gastroduodenitis, unspecified, with bleeding	ICD-10-CM	Diagnosis
K31.811	Angiodysplasia of stomach and duodenum with bleeding	ICD-10-CM	Diagnosis
K55.21	Angiodysplasia of colon with hemorrhage	ICD-10-CM	Diagnosis
K56.699	Other intestinal obstruction unspecified as to partial versus complete obstruction	ICD-10-CM	Diagnosis
K57.00	Diverticulitis of small intestine with perforation and abscess without bleeding	ICD-10-CM	Diagnosis
K57.01	Diverticulitis of small intestine with perforation and abscess with bleeding	ICD-10-CM	Diagnosis
K57.10	Diverticulosis of small intestine without perforation or abscess without bleeding	ICD-10-CM	Diagnosis
K57.11	Diverticulosis of small intestine without perforation or abscess with bleeding	ICD-10-CM	Diagnosis
K57.12	Diverticulitis of small intestine without perforation or abscess without bleeding	ICD-10-CM	Diagnosis
K57.13	Diverticulitis of small intestine without perforation or abscess with bleeding	ICD-10-CM	Diagnosis
K57.20	Diverticulitis of large intestine with perforation and abscess without bleeding	ICD-10-CM	Diagnosis
K57.21	Diverticulitis of large intestine with perforation and abscess with bleeding	ICD-10-CM	Diagnosis
K57.30	Diverticulosis of large intestine without perforation or abscess without bleeding	ICD-10-CM	Diagnosis
K57.31	Diverticulosis of large intestine without perforation or abscess with bleeding	ICD-10-CM	Diagnosis
K57.32	Diverticulitis of large intestine without perforation or abscess without bleeding	ICD-10-CM	Diagnosis
K57.33	Diverticulitis of large intestine without perforation or abscess with bleeding	ICD-10-CM	Diagnosis
K57.40	Diverticulitis of both small and large intestine with perforation and abscess without bleeding	ICD-10-CM	Diagnosis
K57.41	Diverticulitis of both small and large intestine with perforation and abscess with bleeding	ICD-10-CM	Diagnosis
K57.50	Diverticulosis of both small and large intestine without perforation or abscess without bleeding	ICD-10-CM	Diagnosis
K57.51	Diverticulosis of both small and large intestine without perforation or abscess with bleeding	ICD-10-CM	Diagnosis



Code	Description	Code Type	Code Category
K57.52	Diverticulitis of both small and large intestine without perforation or abscess without	ICD-10-CM	Diagnosis
	bleeding		
K57.53	Diverticulitis of both small and large intestine without perforation or abscess with bleeding	ICD-10-CM	Diagnosis
K57.80	Diverticulitis of intestine, part unspecified, with perforation and abscess without bleeding	ICD-10-CM	Diagnosis
K57.81	Diverticulitis of intestine, part unspecified, with perforation and abscess with bleeding	ICD-10-CM	Diagnosis
K57.90	Diverticulosis of intestine, part unspecified, without perforation or abscess without	ICD-10-CM	Diagnosis
	bleeding		
K57.91	Diverticulosis of intestine, part unspecified, without perforation or abscess with bleeding	ICD-10-CM	Diagnosis
K57.92	Diverticulitis of intestine, part unspecified, without perforation or abscess without	ICD-10-CM	Diagnosis
	bleeding		
K57.93	Diverticulitis of intestine, part unspecified, without perforation or abscess with bleeding	ICD-10-CM	Diagnosis
K62.5	Hemorrhage of anus and rectum	ICD-10-CM	Diagnosis
K64.0	First degree hemorrhoids	ICD-10-CM	Diagnosis
K64.1	Second degree hemorrhoids	ICD-10-CM	Diagnosis
K64.2	Third degree hemorrhoids	ICD-10-CM	Diagnosis
K64.3	Fourth degree hemorrhoids	ICD-10-CM	Diagnosis
K64.4	Residual hemorrhoidal skin tags	ICD-10-CM	Diagnosis
K64.5	Perianal venous thrombosis	ICD-10-CM	Diagnosis
K64.8	Other hemorrhoids	ICD-10-CM	Diagnosis
K64.9	Unspecified hemorrhoids	ICD-10-CM	Diagnosis
K66.1	Hemoperitoneum	ICD-10-CM	Diagnosis
K92.0	Hematemesis	ICD-10-CM	Diagnosis
K92.1	Melena	ICD-10-CM	Diagnosis
K92.2	Gastrointestinal hemorrhage, unspecified	ICD-10-CM	Diagnosis
M25.00	Hemarthrosis, unspecified joint	ICD-10-CM	Diagnosis
M25.011	Hemarthrosis, right shoulder	ICD-10-CM	Diagnosis
M25.012	Hemarthrosis, left shoulder	ICD-10-CM	Diagnosis
M25.019	Hemarthrosis, unspecified shoulder	ICD-10-CM	Diagnosis
M25.021	Hemarthrosis, right elbow	ICD-10-CM	Diagnosis
M25.022	Hemarthrosis, left elbow	ICD-10-CM	Diagnosis
M25.029	Hemarthrosis, unspecified elbow	ICD-10-CM	Diagnosis
M25.031	Hemarthrosis, right wrist	ICD-10-CM	Diagnosis
M25.032	Hemarthrosis, left wrist	ICD-10-CM	Diagnosis
M25.039	Hemarthrosis, unspecified wrist	ICD-10-CM	Diagnosis
M25.041	Hemarthrosis, right hand	ICD-10-CM	Diagnosis
M25.042	Hemarthrosis, left hand	ICD-10-CM	Diagnosis
M25.049	Hemarthrosis, unspecified hand	ICD-10-CM	Diagnosis
M25.051	Hemarthrosis, right hip	ICD-10-CM	Diagnosis
M25.052	Hemarthrosis, left hip	ICD-10-CM	Diagnosis
M25.059	Hemarthrosis, unspecified hip	ICD-10-CM	Diagnosis
M25.061	Hemarthrosis, right knee	ICD-10-CM	Diagnosis
M25.062	Hemarthrosis, left knee	ICD-10-CM	Diagnosis



Code	Description	Code Type	Code Category
M25.069	Hemarthrosis, unspecified knee	ICD-10-CM	Diagnosis
M25.071	Hemarthrosis, right ankle	ICD-10-CM	Diagnosis
M25.072	Hemarthrosis, left ankle	ICD-10-CM	Diagnosis
M25.073	Hemarthrosis, unspecified ankle	ICD-10-CM	Diagnosis
M25.074	Hemarthrosis, right foot	ICD-10-CM	Diagnosis
M25.075	Hemarthrosis, left foot	ICD-10-CM	Diagnosis
M25.076	Hemarthrosis, unspecified foot	ICD-10-CM	Diagnosis
M25.08	Hemarthrosis, other specified site	ICD-10-CM	Diagnosis
N28.0	Ischemia and infarction of kidney	ICD-10-CM	Diagnosis
N89.8	Other specified noninflammatory disorders of vagina	ICD-10-CM	Diagnosis
N92.0	Excessive and frequent menstruation with regular cycle	ICD-10-CM	Diagnosis
N92.1	Excessive and frequent menstruation with irregular cycle	ICD-10-CM	Diagnosis
R04.0	Epistaxis	ICD-10-CM	Diagnosis
R04.1	Hemorrhage from throat	ICD-10-CM	Diagnosis
R31.0	Gross hematuria	ICD-10-CM	Diagnosis
R31.1	Benign essential microscopic hematuria	ICD-10-CM	Diagnosis
R31.21	Asymptomatic microscopic hematuria	ICD-10-CM	Diagnosis
R31.29	Other microscopic hematuria	ICD-10-CM	Diagnosis
R31.9	Hematuria, unspecified	ICD-10-CM	Diagnosis
R58	Hemorrhage, not elsewhere classified	ICD-10-CM	Diagnosis
R79.1	Abnormal coagulation profile	ICD-10-CM	Diagnosis
S06.4X0A	Epidural hemorrhage without loss of consciousness, initial encounter	ICD-10-CM	Diagnosis
S06.4X1A	Epidural hemorrhage with loss of consciousness of 30 minutes or less, initial encounter	ICD-10-CM	Diagnosis
S06.4X2A	Epidural hemorrhage with loss of consciousness of 31 minutes to 59 minutes, initial encounter	ICD-10-CM	Diagnosis
S06.4X3A	Epidural hemorrhage with loss of consciousness of 1 hour to 5 hours 59 minutes, initial encounter	ICD-10-CM	Diagnosis
S06.4X4A	Epidural hemorrhage with loss of consciousness of 6 hours to 24 hours, initial encounter	ICD-10-CM	Diagnosis
S06.4X5A	Epidural hemorrhage with loss of consciousness greater than 24 hours with return to pre- existing conscious level, initial encounter	ICD-10-CM	Diagnosis
S06.4X6A	Epidural hemorrhage with loss of consciousness greater than 24 hours without return to	ICD-10-CM	Diagnosis
	pre-existing conscious level with patient surviving, initial encounter		-
S06.4X7A	Epidural hemorrhage with loss of consciousness of any duration with death due to brain	ICD-10-CM	Diagnosis
	injury prior to regaining consciousness, initial encounter		
S06.4X8A	Epidural hemorrhage with loss of consciousness of any duration with death due to other	ICD-10-CM	Diagnosis
	causes prior to regaining consciousness, initial encounter		
S06.4X9A	Epidural hemorrhage with loss of consciousness of unspecified duration, initial encounter	ICD-10-CM	Diagnosis
S06.5X0A	Traumatic subdural hemorrhage without loss of consciousness, initial encounter	ICD-10-CM	Diagnosis
	Traumatic subdural hemorrhage with loss of consciousness of 30 minutes or less, initial	ICD-10-CM	Diagnosis
	encounter		0
S06.5X2A	Traumatic subdural hemorrhage with loss of consciousness of 31 minutes to 59 minutes,	ICD-10-CM	Diagnosis
	initial encounter		-
S06.5X3A	Traumatic subdural hemorrhage with loss of consciousness of 1 hour to 5 hours 59 minutes, initial encounter	ICD-10-CM	Diagnosis



Code	Description	Code Type	Code Category
S06.5X4A		ICD-10-CM	Diagnosis
	encounter		
S06.5X5A	Traumatic subdural hemorrhage with loss of consciousness greater than 24 hours with	ICD-10-CM	Diagnosis
	return to pre-existing conscious level, initial encounter		
S06.5X6A		ICD-10-CM	Diagnosis
	return to pre-existing conscious level with patient surviving, initial encounter		
S06.5X7A	Traumatic subdural hemorrhage with loss of consciousness of any duration with death due	ICD-10-CM	Diagnosis
	to brain injury before regaining consciousness, initial encounter		
S06.5X8A	Traumatic subdural hemorrhage with loss of consciousness of any duration with death due	ICD-10-CM	Diagnosis
	to other cause before regaining consciousness, initial encounter		
S06.5X9A	Traumatic subdural hemorrhage with loss of consciousness of unspecified duration, initial	ICD-10-CM	Diagnosis
	encounter		
S06.6X0A	Traumatic subarachnoid hemorrhage without loss of consciousness, initial encounter	ICD-10-CM	Diagnosis
S06.6X1A	Traumatic subarachnoid hemorrhage with loss of consciousness of 30 minutes or less,	ICD-10-CM	Diagnosis
	initial encounter		
S06.6X2A	Traumatic subarachnoid hemorrhage with loss of consciousness of 31 minutes to 59	ICD-10-CM	Diagnosis
	minutes, initial encounter		
S06.6X3A	Traumatic subarachnoid hemorrhage with loss of consciousness of 1 hour to 5 hours 59	ICD-10-CM	Diagnosis
	minutes, initial encounter		
S06.6X4A	Traumatic subarachnoid hemorrhage with loss of consciousness of 6 hours to 24 hours,	ICD-10-CM	Diagnosis
	initial encounter		
S06.6X5A	Traumatic subarachnoid hemorrhage with loss of consciousness greater than 24 hours	ICD-10-CM	Diagnosis
	with return to pre-existing conscious level, initial encounter		
S06.6X6A		ICD-10-CM	Diagnosis
	without return to pre-existing conscious level with patient surviving, initial encounter		
S06.6X7A	Traumatic subarachnoid hemorrhage with loss of consciousness of any duration with	ICD-10-CM	Diagnosis
	death due to brain injury prior to regaining consciousness, initial encounter		
S06.6X8A		ICD-10-CM	Diagnosis
	death due to other cause prior to regaining consciousness, initial encounter		
S06.6X9A	Traumatic subarachnoid hemorrhage with loss of consciousness of unspecified duration,	ICD-10-CM	Diagnosis
	initial encounter		
	Hyperlipidemia		
272.0	Pure hypercholesterolemia	ICD-9-CM	Diagnosis
272.1	Pure hyperglyceridemia	ICD-9-CM	Diagnosis
272.2	Mixed hyperlipidemia	ICD-9-CM	Diagnosis
272.3	Hyperchylomicronemia	ICD-9-CM	Diagnosis
272.4	Other and unspecified hyperlipidemia	ICD-9-CM	Diagnosis
E78.00	Pure hypercholesterolemia, unspecified	ICD-10-CM	Diagnosis
E78.01	Familial hypercholesterolemia	ICD-10-CM	Diagnosis
E78.1	Pure hyperglyceridemia	ICD-10-CM	Diagnosis

Mixed hyperlipidemia

Other hyperlipidemia

Hyperchylomicronemia

Hyperlipidemia, unspecified

E78.2

E78.3

E78.4

E78.5

ICD-10-CM Diagnosis

ICD-10-CM Diagnosis

ICD-10-CM Diagnosis

ICD-10-CM Diagnosis



Code	Description	Code Type	Code Category
	Hypertension		
401	Essential hypertension	ICD-9-CM	Diagnosis
401.0	Essential hypertension, malignant	ICD-9-CM	Diagnosis
401.1	Essential hypertension, benign	ICD-9-CM	Diagnosis
401.9	Unspecified essential hypertension	ICD-9-CM	Diagnosis
402	Hypertensive heart disease	ICD-9-CM	Diagnosis
402.0	Malignant hypertensive heart disease	ICD-9-CM	Diagnosis
402.00	Malignant hypertensive heart disease without heart failure	ICD-9-CM	Diagnosis
402.01	Malignant hypertensive heart disease with heart failure	ICD-9-CM	Diagnosis
402.1	Benign hypertensive heart disease	ICD-9-CM	Diagnosis
402.10	Benign hypertensive heart disease without heart failure	ICD-9-CM	Diagnosis
402.11	Benign hypertensive heart disease with heart failure	ICD-9-CM	Diagnosis
402.9	Unspecified hypertensive heart disease	ICD-9-CM	Diagnosis
402.90	Unspecified hypertensive heart disease without heart failure	ICD-9-CM	Diagnosis
402.91	Hypertensive heart disease, unspecified, with heart failure	ICD-9-CM	Diagnosis
403	Hypertensive chronic kidney disease	ICD-9-CM	Diagnosis
403.0	Hypertensive chronic kidney disease, malignant	ICD-9-CM	Diagnosis
403.00	Hypertensive chronic kidney disease, malignant, with chronic kidney disease stage I	ICD-9-CM	Diagnosis
	through stage IV, or unspecified		
403.01	Hypertensive chronic kidney disease, malignant, with chronic kidney disease stage V or	ICD-9-CM	Diagnosis
	end stage renal disease		
403.1	Hypertensive chronic kidney disease, benign	ICD-9-CM	Diagnosis
403.10	Hypertensive chronic kidney disease, benign, with chronic kidney disease stage I through	ICD-9-CM	Diagnosis
	stage IV, or unspecified		
403.11	Hypertensive chronic kidney disease, benign, with chronic kidney disease stage V or end	ICD-9-CM	Diagnosis
	stage renal disease		-
403.9	Hypertensive chronic kidney disease, unspecified	ICD-9-CM	Diagnosis
403.90	Hypertensive chronic kidney disease, unspecified, with chronic kidney disease stage I	ICD-9-CM	Diagnosis
	through stage IV, or unspecified		
403.91	Hypertensive chronic kidney disease, unspecified, with chronic kidney disease stage V or	ICD-9-CM	Diagnosis
	end stage renal disease		-
404	Hypertensive heart and chronic kidney disease	ICD-9-CM	Diagnosis
404.0	Hypertensive heart and chronic kidney disease, malignant	ICD-9-CM	Diagnosis
404.00	Hypertensive heart and chronic kidney disease, malignant, without heart failure and with	ICD-9-CM	Diagnosis
	chronic kidney disease stage I through stage IV, or unspecified		-
404.01	Hypertensive heart and chronic kidney disease, malignant, with heart failure and with	ICD-9-CM	Diagnosis
	chronic kidney disease stage I through stage IV, or unspecified		0
404.02	Hypertensive heart and chronic kidney disease, malignant, without heart failure and with	ICD-9-CM	Diagnosis
	chronic kidney disease stage V or end stage renal disease		0
404.03	Hypertensive heart and chronic kidney disease, malignant, with heart failure and with	ICD-9-CM	Diagnosis
	chronic kidney disease stage V or end stage renal disease		J
404.1	Hypertensive heart and chronic kidney disease, benign	ICD-9-CM	Diagnosis
404.10	Hypertensive heart and chronic kidney disease, benign, without heart failure and with	ICD-9-CM	Diagnosis
	chronic kidney disease stage I through stage IV, or unspecified		
404.11	Hypertensive heart and chronic kidney disease, benign, with heart failure and with chronic	ICD-9-CM	Diagnosis
			0



404.12 404.13 404.9 404.90 404.91 404.92 404.93 405.0 405.0 405.0 405.0 405.1 405.1	Hypertensive heart and chronic kidney disease, benign, without heart failure and with chronic kidney disease stage V or end stage renal diseaseHypertensive heart and chronic kidney disease, benign, with heart failure and chronic kidney disease stage V or end stage renal diseaseHypertensive heart and chronic kidney disease, unspecifiedHypertensive heart and chronic kidney disease, unspecified, without heart failure and with chronic kidney disease stage V or end stage renal diseaseHypertensive heart and chronic kidney disease, unspecified, without heart failure and chronic kidney disease stage V or end stage renal diseaseHypertensive heart and chronic kidney disease, unspecified, with heart failure and chronic kidney disease stage V or end stage renal diseaseSecondary hypertensionSecondary hypertension, malignantSecondary hypertension, malignantOther secondary hypertension, malignantSecondary hypertension, benignSecondary renovascular hypertension, benign	ICD-9-CM ICD-9-CM	Diagnosis Diagnosis Diagnosis Diagnosis Diagnosis Diagnosis Diagnosis Diagnosis Diagnosis Diagnosis Diagnosis Diagnosis Diagnosis
404.9 404.90 404.91 404.92 404.93 405 405.0 405.0 405.01 405.09 405.1	 Hypertensive heart and chronic kidney disease, benign, with heart failure and chronic kidney disease stage V or end stage renal disease Hypertensive heart and chronic kidney disease, unspecified Hypertensive heart and chronic kidney disease, unspecified, without heart failure and with chronic kidney disease stage I through stage IV, or unspecified Hypertensive heart and chronic kidney disease, unspecified, with heart failure and with chronic kidney disease stage I through stage IV, or unspecified Hypertensive heart and chronic kidney disease, unspecified Hypertensive heart and chronic kidney disease, unspecified Hypertensive heart and chronic kidney disease, unspecified, without heart failure and with chronic kidney disease stage V or end stage renal disease Hypertensive heart and chronic kidney disease, unspecified, with heart failure and chronic kidney disease stage V or end stage renal disease Secondary hypertension Secondary hypertension, malignant Other secondary hypertension, malignant Secondary hypertension, benign Secondary renovascular hypertension, benign 	ICD-9-CM ICD-9-CM ICD-9-CM ICD-9-CM ICD-9-CM ICD-9-CM ICD-9-CM ICD-9-CM ICD-9-CM ICD-9-CM	Diagnosis Diagnosis Diagnosis Diagnosis Diagnosis Diagnosis Diagnosis Diagnosis Diagnosis Diagnosis
404.9 404.90 404.91 404.92 404.93 405 405.0 405.0 405.01 405.09 405.1	kidney disease stage V or end stage renal disease Hypertensive heart and chronic kidney disease, unspecified Hypertensive heart and chronic kidney disease, unspecified, without heart failure and with chronic kidney disease stage I through stage IV, or unspecified Hypertensive heart and chronic kidney disease, unspecified, with heart failure and with chronic kidney disease stage I through stage IV, or unspecified Hypertensive heart and chronic kidney disease, unspecified, without heart failure and with chronic kidney disease stage V or end stage renal disease Hypertensive heart and chronic kidney disease, unspecified, with heart failure and with chronic kidney disease stage V or end stage renal disease Hypertensive heart and chronic kidney disease, unspecified, with heart failure and chronic kidney disease stage V or end stage renal disease Secondary hypertension Secondary hypertension, malignant Other secondary hypertension, malignant Secondary hypertension, benign Secondary renovascular hypertension, benign	ICD-9-CM ICD-9-CM ICD-9-CM ICD-9-CM ICD-9-CM ICD-9-CM ICD-9-CM ICD-9-CM ICD-9-CM ICD-9-CM	Diagnosis Diagnosis Diagnosis Diagnosis Diagnosis Diagnosis Diagnosis Diagnosis Diagnosis Diagnosis
404.90 404.91 404.92 404.93 405 405.0 405.01 405.09 405.1 405.11	Hypertensive heart and chronic kidney disease, unspecified Hypertensive heart and chronic kidney disease, unspecified, without heart failure and with chronic kidney disease stage I through stage IV, or unspecified Hypertensive heart and chronic kidney disease, unspecified, with heart failure and with chronic kidney disease stage I through stage IV, or unspecified Hypertensive heart and chronic kidney disease, unspecified, without heart failure and with chronic kidney disease stage V or end stage renal disease Hypertensive heart and chronic kidney disease, unspecified, with heart failure and chronic kidney disease stage V or end stage renal disease Secondary hypertension Secondary hypertension, malignant Other secondary hypertension, malignant Secondary hypertension, benign Secondary renovascular hypertension, benign	ICD-9-CM ICD-9-CM ICD-9-CM ICD-9-CM ICD-9-CM ICD-9-CM ICD-9-CM ICD-9-CM ICD-9-CM	Diagnosis Diagnosis Diagnosis Diagnosis Diagnosis Diagnosis Diagnosis Diagnosis
404.90 404.91 404.92 404.93 405 405.0 405.01 405.09 405.1 405.11	Hypertensive heart and chronic kidney disease, unspecified, without heart failure and with chronic kidney disease stage I through stage IV, or unspecified Hypertensive heart and chronic kidney disease, unspecified, with heart failure and with chronic kidney disease stage I through stage IV, or unspecified Hypertensive heart and chronic kidney disease, unspecified, without heart failure and with chronic kidney disease stage V or end stage renal disease Hypertensive heart and chronic kidney disease, unspecified, with heart failure and chronic kidney disease stage V or end stage renal disease Secondary hypertension Secondary hypertension, malignant Other secondary hypertension, malignant Secondary hypertension, benign Secondary renovascular hypertension, benign	ICD-9-CM ICD-9-CM ICD-9-CM ICD-9-CM ICD-9-CM ICD-9-CM ICD-9-CM ICD-9-CM ICD-9-CM	Diagnosis Diagnosis Diagnosis Diagnosis Diagnosis Diagnosis Diagnosis Diagnosis
404.91 404.92 404.93 405 405.0 405.0 405.0 405.1 405.1	chronic kidney disease stage I through stage IV, or unspecified Hypertensive heart and chronic kidney disease, unspecified, with heart failure and with chronic kidney disease stage I through stage IV, or unspecified Hypertensive heart and chronic kidney disease, unspecified, without heart failure and with chronic kidney disease stage V or end stage renal disease Hypertensive heart and chronic kidney disease, unspecified, with heart failure and chronic kidney disease stage V or end stage renal disease Secondary hypertension Secondary hypertension, malignant Other secondary hypertension, malignant Secondary hypertension, benign Secondary renovascular hypertension, benign	ICD-9-CM ICD-9-CM ICD-9-CM ICD-9-CM ICD-9-CM ICD-9-CM ICD-9-CM ICD-9-CM	Diagnosis Diagnosis Diagnosis Diagnosis Diagnosis Diagnosis Diagnosis
404.92 404.93 405 405.0 405.01 405.09 405.1 405.11	Hypertensive heart and chronic kidney disease, unspecified, with heart failure and with chronic kidney disease stage I through stage IV, or unspecified Hypertensive heart and chronic kidney disease, unspecified, without heart failure and with chronic kidney disease stage V or end stage renal disease Hypertensive heart and chronic kidney disease, unspecified, with heart failure and chronic kidney disease stage V or end stage renal disease Secondary hypertension Secondary hypertension, malignant Other secondary hypertension, malignant Secondary hypertension, benign Secondary renovascular hypertension, benign	ICD-9-CM ICD-9-CM ICD-9-CM ICD-9-CM ICD-9-CM ICD-9-CM ICD-9-CM	Diagnosis Diagnosis Diagnosis Diagnosis Diagnosis Diagnosis
404.92 404.93 405 405.0 405.01 405.09 405.1 405.11	chronic kidney disease stage I through stage IV, or unspecified Hypertensive heart and chronic kidney disease, unspecified, without heart failure and with chronic kidney disease stage V or end stage renal disease Hypertensive heart and chronic kidney disease, unspecified, with heart failure and chronic kidney disease stage V or end stage renal disease Secondary hypertension Secondary hypertension, malignant Secondary renovascular hypertension, malignant Other secondary hypertension, benign Secondary renovascular hypertension, benign	ICD-9-CM ICD-9-CM ICD-9-CM ICD-9-CM ICD-9-CM ICD-9-CM ICD-9-CM	Diagnosis Diagnosis Diagnosis Diagnosis Diagnosis Diagnosis
404.93 405 405.0 405.01 405.09 405.1 405.11	Hypertensive heart and chronic kidney disease, unspecified, without heart failure and with chronic kidney disease stage V or end stage renal disease Hypertensive heart and chronic kidney disease, unspecified, with heart failure and chronic kidney disease stage V or end stage renal disease Secondary hypertension Secondary hypertension, malignant Secondary renovascular hypertension, malignant Other secondary hypertension, malignant Secondary hypertension, benign Secondary renovascular hypertension, benign	ICD-9-CM ICD-9-CM ICD-9-CM ICD-9-CM ICD-9-CM ICD-9-CM	Diagnosis Diagnosis Diagnosis Diagnosis Diagnosis
404.93 405 405.0 405.01 405.09 405.1 405.11	chronic kidney disease stage V or end stage renal disease Hypertensive heart and chronic kidney disease, unspecified, with heart failure and chronic kidney disease stage V or end stage renal disease Secondary hypertension Secondary hypertension, malignant Secondary renovascular hypertension, malignant Other secondary hypertension, malignant Secondary hypertension, benign Secondary renovascular hypertension, benign	ICD-9-CM ICD-9-CM ICD-9-CM ICD-9-CM ICD-9-CM ICD-9-CM	Diagnosis Diagnosis Diagnosis Diagnosis Diagnosis
405 405.0 405.01 405.09 405.1 405.11	Hypertensive heart and chronic kidney disease, unspecified, with heart failure and chronic kidney disease stage V or end stage renal disease Secondary hypertension Secondary hypertension, malignant Secondary renovascular hypertension, malignant Other secondary hypertension, malignant Secondary hypertension, benign Secondary renovascular hypertension, benign	ICD-9-CM ICD-9-CM ICD-9-CM ICD-9-CM ICD-9-CM	Diagnosis Diagnosis Diagnosis Diagnosis
405 405.0 405.01 405.09 405.1 405.11	kidney disease stage V or end stage renal disease Secondary hypertension Secondary hypertension, malignant Secondary renovascular hypertension, malignant Other secondary hypertension, malignant Secondary hypertension, benign Secondary renovascular hypertension, benign	ICD-9-CM ICD-9-CM ICD-9-CM ICD-9-CM ICD-9-CM	Diagnosis Diagnosis Diagnosis Diagnosis
405.0 405.01 405.09 405.1 405.11	Secondary hypertension Secondary hypertension, malignant Secondary renovascular hypertension, malignant Other secondary hypertension, malignant Secondary hypertension, benign Secondary renovascular hypertension, benign	ICD-9-CM ICD-9-CM ICD-9-CM ICD-9-CM	Diagnosis Diagnosis Diagnosis
405.0 405.01 405.09 405.1 405.11	Secondary hypertension, malignant Secondary renovascular hypertension, malignant Other secondary hypertension, malignant Secondary hypertension, benign Secondary renovascular hypertension, benign	ICD-9-CM ICD-9-CM ICD-9-CM ICD-9-CM	Diagnosis Diagnosis Diagnosis
405.01 405.09 405.1 405.11	Secondary renovascular hypertension, malignant Other secondary hypertension, malignant Secondary hypertension, benign Secondary renovascular hypertension, benign	ICD-9-CM ICD-9-CM ICD-9-CM	Diagnosis Diagnosis
405.09 405.1 405.11	Other secondary hypertension, malignant Secondary hypertension, benign Secondary renovascular hypertension, benign	ICD-9-CM ICD-9-CM	Diagnosis
405.1 405.11	Secondary hypertension, benign Secondary renovascular hypertension, benign	ICD-9-CM	-
405.11	Secondary renovascular hypertension, benign		Diagnosis
			-
10F 10	Other secondary hypertension henign		Diagnosis
405.19 405.9	Other secondary hypertension, benign Unspecified secondary hypertension, unspecified	ICD-9-CM ICD-9-CM	Diagnosis
405.9 405.91	Secondary renovascular hypertension, unspecified	ICD-9-CIVI	Diagnosis Diagnosis
405.91	Other secondary hypertension, unspecified	ICD-9-CIVI	Diagnosis
405.99 997.91	Hypertension	ICD-9-CIVI	Diagnosis
110	Essential (primary) hypertension	ICD-9-CIVI	Diagnosis
111.0	Hypertensive heart disease with heart failure	ICD-10-CM	Diagnosis
111.0	Hypertensive heart disease with heart failure	ICD-10-CM	Diagnosis
112.0	Hypertensive chronic kidney disease with stage 5 chronic kidney disease or end stage renal		Diagnosis
112.0	disease		Diagnosis
112.9	Hypertensive chronic kidney disease with stage 1 through stage 4 chronic kidney disease,	ICD-10-CM	Diagnosis
112.5	or unspecified chronic kidney disease		Diagnosis
113.0	Hypertensive heart and chronic kidney disease with heart failure and stage 1 through	ICD-10-CM	Diagnosis
11510	stage 4 chronic kidney disease, or unspecified chronic kidney disease		Diagnosis
113.10	Hypertensive heart and chronic kidney disease without heart failure, with stage 1 through	ICD-10-CM	Diagnosis
	stage 4 chronic kidney disease, or unspecified chronic kidney disease		2108.10010
113.11	Hypertensive heart and chronic kidney disease without heart failure, with stage 5 chronic	ICD-10-CM	Diagnosis
	kidney disease, or end stage renal disease		
113.2	Hypertensive heart and chronic kidney disease with heart failure and with stage 5 chronic	ICD-10-CM	Diagnosis
	kidney disease, or end stage renal disease		
115.0	Renovascular hypertension	ICD-10-CM	Diagnosis
115.1	Hypertension secondary to other renal disorders	ICD-10-CM	Diagnosis
115.2	Hypertension secondary to endocrine disorders	ICD-10-CM	
115.8	Other secondary hypertension	ICD-10-CM	Diagnosis
115.9	Secondary hypertension, unspecified	ICD-10-CM	-
116.0	Hypertensive urgency	ICD-10-CM	-
I16.1	Hypertensive emergency	ICD-10-CM	Diagnosis
116.9	Hypertensive crisis, unspecified	ICD-10-CM	



Code	Description	Code Type	Code Category
197.3	Postprocedural hypertension	ICD-10-CM	Diagnosis
N26.2	Page kidney	ICD-10-CM	Diagnosis
	Insulin		
A4230	Infusion set for external insulin pump, nonneedle cannula type	HCPCS	Procedure
A4231	Infusion set for external insulin pump, needle type	HCPCS	Procedure
A4232	Syringe with needle for external insulin pump, sterile, 3 cc	HCPCS	Procedure
A9274	External ambulatory insulin delivery system, disposable, each, includes all supplies and accessories	HCPCS	Procedure
E0784	External ambulatory infusion pump, insulin	HCPCS	Procedure
G9147	Outpatient Intravenous Insulin Treatment (OIVIT) either pulsatile or continuous, by any means, guided by the results of measurements for: respiratory quotient; and/or, urine urea nitrogen (UUN); and/or, arterial, venous or capillary glucose; and/or potassium concentration	HCPCS	Procedure
J1815	Injection, insulin, per 5 units	HCPCS	Procedure
J1817	Insulin for administration through DME (i.e., insulin pump) per 50 units	HCPCS	Procedure
J1820	Injection, insulin, up to 100 units	HCPCS	Procedure
S5550	Insulin, rapid onset, 5 units	HCPCS	Procedure
S5551	Insulin, most rapid onset (Lispro or Aspart); 5 units	HCPCS	Procedure
S5552	Insulin, intermediate acting (NPH or LENTE); 5 units	HCPCS	Procedure
S5553	Insulin, long acting; 5 units	HCPCS	Procedure
	Obesity		
278.0	Overweight and obesity	ICD-9-CM	Diagnosis
278.00	Obesity, unspecified	ICD-9-CM	Diagnosis
278.01	Morbid obesity	ICD-9-CM	Diagnosis
278.02	Overweight	ICD-9-CM	Diagnosis
278.1	Localized adiposity	ICD-9-CM	Diagnosis
V45.86	Bariatric surgery status	ICD-9-CM	Diagnosis
V85.3	Body Mass Index between 30-39, adult	ICD-9-CM	Diagnosis
V85.30	Body Mass Index 30.0-30.9, adult	ICD-9-CM	Diagnosis
V85.31	Body Mass Index 31.0-31.9, adult	ICD-9-CM	Diagnosis
V85.32	Body Mass Index 32.0-32.9, adult	ICD-9-CM	Diagnosis
V85.33	Body Mass Index 33.0-33.9, adult	ICD-9-CM	Diagnosis
V85.34	Body Mass Index 34.0-34.9, adult	ICD-9-CM	Diagnosis
V85.35	Body Mass Index 35.0-35.9, adult	ICD-9-CM	Diagnosis
V85.36	Body Mass Index 36.0-36.9, adult	ICD-9-CM	Diagnosis
V85.37	Body Mass Index 37.0-37.9, adult	ICD-9-CM	Diagnosis
V85.38	Body Mass Index 38.0-38.9, adult	ICD-9-CM	Diagnosis
V85.39	Body Mass Index 39.0-39.9, adult	ICD-9-CM	Diagnosis
V85.4	Body Mass Index 40 and over, adult	ICD-9-CM	Diagnosis
E65	Localized adiposity	ICD-10-CM	Diagnosis
E66.01	Morbid (severe) obesity due to excess calories	ICD-10-CM	-
E66.09	Other obesity due to excess calories	ICD-10-CM	-
E66.1	Drug-induced obesity	ICD-10-CM	-
E66.3	Overweight	ICD-10-CM	-
E66.8	Other obesity	ICD-10-CM	Diagnosis
E66.9	Obesity, unspecified	ICD-10-CM	Diagnosis
Z68.30	Body mass index (BMI) 30.0-30.9, adult	ICD-10-CM	Diagnosis



268.31 Body mass index (BMI) 31.0.31.9, adult ICD-10-CM Diagnosis 268.32 Body mass index (BMI) 32.0.32.9, adult ICD-10-CM Diagnosis 268.33 Body mass index (BMI) 32.0.32.9, adult ICD-10-CM Diagnosis 268.34 Body mass index (BMI) 32.0.33.9, adult ICD-10-CM Diagnosis 268.35 Body mass index (BMI) 35.0.35.9, adult ICD-10-CM Diagnosis 268.37 Body mass index (BMI) 35.0.35.9, adult ICD-10-CM Diagnosis 268.38 Body mass index (BMI) 35.0.33.9, adult ICD-10-CM Diagnosis 268.38 Body mass index (BMI) 35.0.33.9, adult ICD-10-CM Diagnosis 268.48 Braintic surgery status ICD-10-CM Diagnosis 268.49 Braintic surgery status ICD-10-CM Procedure 201607A Bypass Stomach to Jejunum with Autologous Tissue Substitute, Open Approach ICD-10-PCS Procedure 201608A <td< th=""><th>Code</th><th>Description</th><th>Code Type</th><th>Code Category</th></td<>	Code	Description	Code Type	Code Category
268.33 Body mass index (BMI) 33.0-33.9, adult ICD-10-CM Diagnosis 268.34 Body mass index (BMI) 35.0-35.9, adult ICD-10-CM Diagnosis 268.35 Body mass index (BMI) 35.0-35.9, adult ICD-10-CM Diagnosis 268.37 Body mass index (BMI) 37.0-37.9, adult ICD-10-CM Diagnosis 268.38 Body mass index (BMI) 38.0-38.9, adult ICD-10-CM Diagnosis 268.38 Body mass index (BMI) 38.0-38.9, adult ICD-10-CM Diagnosis 268.38 Body mass index (BMI) 38.0-38.9, adult ICD-10-CM Diagnosis 268.43 Body mass index (BMI) 39.0-39.9, adult ICD-10-CM Diagnosis 268.43 Body mass index (BMI) 39.0-39.9, adult ICD-10-CM Diagnosis 268.43 Body mass index (BMI) 39.0-39.9, adult ICD-10-CM Diagnosis 268.43 Body mass index (BMI) 39.0-39.9, adult ICD-10-CM Procedure 268.44 Laparoscopic gastric restrictive procedure ICD-9-CM Procedure 269.44 Laparoscopic gastric restrictive procedure ICD-10-PCS Procedure 260.160 Bypass Stomach to Jejunum with Nonautologous Tissue Substitute, Open Approach ICD-10-PCS Procedure 261.64 Bypass Stomach to Jejunum, with Nutaral or Artificial Opening Endoscopic ICD-10-PCS </td <td></td> <td></td> <td> / 1</td> <td></td>			/ 1	
Z68.34Body mass index (BMI) 34.0-34.9, adult(CD-10-CMDiagnosisZ68.35Body mass index (BMI) 35.0-35.9, adult(CD-10-CMDiagnosisZ68.35Body mass index (BMI) 35.0-35.9, adult(CD-10-CMDiagnosisZ68.37Body mass index (BMI) 30.0-37.9, adult(CD-10-CMDiagnosisZ68.38Body mass index (BMI) 30.0-39.9, adult(CD-10-CMDiagnosisZ68.38Body mass index (BMI) 30.0-39.9, adult(CD-10-CMDiagnosisZ68.38Bordy mass index (BMI) 33.0-39.9, adult(CD-10-CMDiagnosisZ68.38Bariatric structure procedure(CD-10-CMProcedureZ78.34Hajparoscopic gastroplasty(CD-9-CMProcedureZ78.34LGD-9-CMProcedureProcedureD01607ABypass Stomach to Jejunum with Autologous Tissue Substitute, Open Approach(CD-10-PCSProcedureD01607ABypass Stomach to Jejunum with Nonautologous Tissue Substitute, Open Approach(CD-10-PCSProcedureD01607ABypass Stomach to Jejunum with Nonautologous Tissue Substitute, Via Natural or Artificial(CD-10-PCSProcedureD01607ABypass Stomach to Jejunum with Nonautologous Tissue Substitute, Via Natural or Artificial Opening Endoscopic(CD-10-PCSProcedureD01607ABypass Stomach to Jejunum with Nonautologous Tissue Substitute, Via Natural or Artificial Opening Endoscopic(CD-10-PCSProcedureD01607ABypass Stomach to Jejunum with Natural or Artificial Opening Endoscopic(CD-10-PCSProcedureD01607ABypass Stomach to Jejunum with	Z68.32	Body mass index (BMI) 32.0-32.9, adult	ICD-10-CM	Diagnosis
258.35 Body mass index (BMI) 35.0-35.9, adult ICD-10-CM Diagnosis 258.36 Body mass index (BMI) 35.0-35.9, adult ICD-10-CM Diagnosis 258.37 Body mass index (BMI) 35.0-35.9, adult ICD-10-CM Diagnosis 258.38 Body mass index (BMI) 38.0-38.9, adult ICD-10-CM Diagnosis 258.38 Body mass index (BMI) 39.0-39.9, adult ICD-91-CM Diagnosis 258.38 Bariatric surgery status ICD-9-CM Procedure 44.31 High gastric bypass ICD-9-CM Procedure 001607A Bypass Stomach to Jejunum with Autologous Tissue Substitute, Open Approach ICD-10-PCS Procedure 001607A Bypass Stomach to Jejunum with Nonautologous Tissue Substitute, Open Approach ICD-10-PCS Procedure 001607A Bypass Stomach to Jejunum, when Autologous Tissue Substitute, Via Natural or Artificial ICD-10-PCS Procedure 001607A Bypass Stomach to Jejunum with Autologous Tissue Substitute, Via Natural or Artificial Opening Endoscopic ICD-10-PCS Procedure 001607A Bypass Stomach to Jejunum with Synthetic Substitute, Via Natural or Artificial Opening Endoscopic ICD-10-PCS Procedure 0016187A Bypass Stomach to Jejunum,	Z68.33	Body mass index (BMI) 33.0-33.9, adult	ICD-10-CM	Diagnosis
258.35Body mass index (BMI) 36.0-36.9, adultICD-10-CMDiagnosis258.37Body mass index (BMI) 37.0-37.9, adultICD-10-CMDiagnosis258.38Body mass index (BMI) 38.0-38.9, adultICD-10-CMDiagnosis258.34Bariatric surgery statusICD-10-CMPiagnosis258.44Bariatric surgery statusICD-9-CMProcedure44.68Laparoscopic gastroplastyICD-9-CMProcedure44.68Laparoscopic gastroplastyICD-9-CMProcedure001607ABypass Stomach to Jejunum with Autologous Tissue Substitute, Open ApproachICD-10-PCSProcedure001607ABypass Stomach to Jejunum with Synthetic Substitute, Open ApproachICD-10-PCSProcedure001607ABypass Stomach to Jejunum with Autologous Tissue Substitute, Open ApproachICD-10-PCSProcedure001607ABypass Stomach to Jejunum with Autologous Tissue Substitute, Via Natural or Artificial Opening EndoscopicICD-10-PCSProcedure001607ABypass Stomach to Jejunum, With Synthetic Substitute, Via Natural or Artificial Opening EndoscopicICD-10-PCSProcedure0016187ABypass Stomach to Jejunum, With Nonautologous Tissue Substitute, Via Natural or Artificial Opening EndoscopicICD-10-PCSProcedure0016187ABypass Stomach to Jejunum, Nia Natural or Artificial Opening EndoscopicICD-10-PCSProcedure0016284Bypass Stomach to Jejunum, Nia Natural or Artificial Opening EndoscopicICD-10-PCSProcedure0016284Bypass Stomach to Jejunum, Nia Natural or Artificial Opening Endos	Z68.34	Body mass index (BMI) 34.0-34.9, adult	ICD-10-CM	Diagnosis
268.37 Body mass index (BMI) 37.0-37.9, adult ICD-10-CM Diagnosis 268.38 Body mass index (BMI) 30.0-38.9, adult ICD-10-CM Diagnosis 268.38 Body mass index (BMI) 30.0-38.9, adult ICD-10-CM Diagnosis 288.48 Bariatric surgery status ICD-10-CM Diagnosis 288.48 Bariatric surgery status ICD-9CM Procedure 44.65 Laparoscopic gastric restrictive procedure ICD-10-PCM Procedure 001607A Bypass Stomach to Jejunum with Autologous Tissue Substitute, Open Approach ICD-10-PCS Procedure 001607A Bypass Stomach to Jejunum with Nonautologous Tissue Substitute, Open Approach ICD-10-PCS Procedure 001607A Bypass Stomach to Jejunum with Autologous Tissue Substitute, Via Natural or Artificial Opening Endoscopic ICD-10-PCS Procedure 001607A Bypass Stomach to Jejunum with Nonautologous Tissue Substitute, Via Natural or Artificial Opening Endoscopic ICD-10-PCS Procedure 001617A Bypass Stomach to Jejunum with Nonautologous Tissue Substitute, Via Natural or Artificial Opening Endoscopic ICD-10-PCS Procedure 001617A Bypass Stomach to Jejunum, Via Natural or Artificial Opening Endoscopic ICD-10-PCS Procedure	Z68.35	Body mass index (BMI) 35.0-35.9, adult	ICD-10-CM	Diagnosis
268.38 Body mass index (BMI) 38.0-38.9, adult ICD-10-CM Diagnosis 268.39 Body mass index (BMI) 39.0-39.9, adult ICD-10-CM Diagnosis 288.48 Bariatric surgery status ICD-10-CM Diagnosis 44.31 High gastric bypass ICD-9-CM Procedure 44.68 Laparoscopic gastric restrictive procedure ICD-9-CM Procedure 0D1607A Bypass Stomach to Jejunum with Synthetic Substitute, Open Approach ICD-10-PCS Procedure 0D1601A Bypass Stomach to Jejunum with Synthetic Substitute, Open Approach ICD-10-PCS Procedure 0D160XA Bypass Stomach to Jejunum with Autologous Tissue Substitute, Via Natural or Artificial Opening ICD-10-PCS Procedure 0D160XA Bypass Stomach to Jejunum with Autologous Tissue Substitute, Via Natural or Artificial Opening ICD-10-PCS Procedure 0D161XA Bypass Stomach to Jejunum with Synthetic Substitute, Via Natural or Artificial Opening ICD-10-PCS Procedure 0D161XA Bypass Stomach to Jejunum with Naturologous Tissue Substitute, Via Natural or Artificial Opening ICD-10-PCS Procedure 0D161XA Bypass Stomach to Jejunum, Via Natural or Artificial Opening ICD-10-PCS Procedure <t< td=""><td>Z68.36</td><td>Body mass index (BMI) 36.0-36.9, adult</td><td>ICD-10-CM</td><td>Diagnosis</td></t<>	Z68.36	Body mass index (BMI) 36.0-36.9, adult	ICD-10-CM	Diagnosis
268.39Body mass index (BMI) 39.0-39.9, adultICD-10-CMDiagnosis298.84Bariatric surgery statusICD-10-CMDiagnosis298.84Bariatric surgery statusICD-9-CMProcedure44.68Laparoscopic gastroplastyICD-9-CMProcedure44.95Laparoscopic gastroplastyICD-9-CMProcedure001607ABypass Stomach to Jejunum with Autologous Tissue Substitute, Open ApproachICD-10-PCSProcedure001607ABypass Stomach to Jejunum with Nonautologous Tissue Substitute, Open ApproachICD-10-PCSProcedure001607ABypass Stomach to Jejunum with Autologous Tissue Substitute, Open ApproachICD-10-PCSProcedure001607ABypass Stomach to Jejunum, Open ApproachICD-10-PCSProcedure001607ABypass Stomach to Jejunum with Autologous Tissue Substitute, Via Natural or Artificial Opening EndoscopicICD-10-PCSProcedure001687ABypass Stomach to Jejunum with Synthetic Substitute, Via Natural or Artificial I CD-10-PCSProcedure001687ABypass Stomach to Jejunum with Nonautologous Tissue Substitute, Via Natural or Artificial I CD-10-PCSProcedure001687ABypass Stomach to Jejunum, Via Natural or Artificial Opening EndoscopicICD-10-PCSProcedure001687ABypass Stomach to Jejunum, Via Natural or Artificial Opening Endoscopic ApproachICD-10-PCSProcedure001687ABypass Stomach to Jejunum, Via Natural or Artificial Opening EndoscopicProcedureICD-10-PCSProcedure001687ABypass Stomach to Jejunum, Via Natural or Artific	Z68.37	Body mass index (BMI) 37.0-37.9, adult	ICD-10-CM	Diagnosis
298.84 Bariatric surgery status ICD-10-CM Diagnosis 44.31 High gastric bypass ICD-9-CM Procedure 44.65 Laparoscopic gastroplasty ICD-9-CM Procedure 44.95 Laparoscopic gastric restrictive procedure ICD-9-CM Procedure 0D1607A Bypass Stomach to Jejunum with Autologous Tissue Substitute, Open Approach ICD-10-PCS Procedure 0D1601A Bypass Stomach to Jejunum with Synthetic Substitute, Open Approach ICD-10-PCS Procedure 0D1607A Bypass Stomach to Jejunum with Autologous Tissue Substitute, Via Natural or Artificial ICD-10-PCS Procedure 0D1607A Bypass Stomach to Jejunum with Autologous Tissue Substitute, Via Natural or Artificial ICD-10-PCS Procedure 0D1607A Bypass Stomach to Jejunum with Nonautologous Tissue Substitute, Via Natural or Artificial ICD-10-PCS Procedure 0D168/JA Bypass Stomach to Jejunum with Nonautologous Tissue Substitute, Via Natural or Artificial Opening Endoscopic ICD-10-PCS Procedure 0D168/JA Bypass Stomach to Jejunum with Nonautologous Tissue Substitute, Via Natural or Artificial Opening Endoscopic ICD-10-PCS Procedure 0D168/JA Bypass Stomach to Jejunum, Via Natural or Artificial Opening Endoscopic ICD-10-PCS Procedure 0D064/ZZ Respri Stomach, Percutaneous Endoscopic Approach	Z68.38	Body mass index (BMI) 38.0-38.9, adult	ICD-10-CM	Diagnosis
44.31 High gastric bypass ICD-9-CM Procedure 44.68 Laparoscopic gastroplasty ICD-9-CM Procedure 0D1607A Bypass Stomach to Jejunum with Autologous Tissue Substitute, Open Approach ICD-10-PCS Procedure 0D1607A Bypass Stomach to Jejunum with Nonautologous Tissue Substitute, Open Approach ICD-10-PCS Procedure 0D1607A Bypass Stomach to Jejunum with Nonautologous Tissue Substitute, Open Approach ICD-10-PCS Procedure 0D1607A Bypass Stomach to Jejunum with Autologous Tissue Substitute, Via Natural or Artificial ICD-10-PCS Procedure 0D16187B Bypass Stomach to Jejunum with Autologous Tissue Substitute, Via Natural or Artificial Opening Endoscopic Procedure Procedure 0D16187B Bypass Stomach to Jejunum with Nonautologous Tissue Substitute, Via Natural or Artificial Opening Endoscopic Procedure Procedure 0D16187A Bypass Stomach to Jejunum, Via Natural or Artificial Opening Endoscopic ICD-10-PCS Procedure 0D16187A Bypass Stomach to Jejunum, Via Natural or Artificial Opening Endoscopic ICD-10-PCS Procedure 0D16187A Bypass Stomach to Jejunum, Via Natural or Artificial Opening Endoscopic ICD-10-PCS Procedure 0D16187A Bypass Stomac	Z68.39	Body mass index (BMI) 39.0-39.9, adult	ICD-10-CM	Diagnosis
44.68Laparoscopic gastroplastyICD-9-CMProcedure44.95Laparoscopic gastric restrictive procedureICD-9-CMProcedure0D1607BBypass Stomach to Jejunum with Autologous Tissue Substitute, Open ApproachICD-10-PCSProcedure0D1607ABypass Stomach to Jejunum with Nonautologous Tissue Substitute, Open ApproachICD-10-PCSProcedure0D1607ABypass Stomach to Jejunum with Nonautologous Tissue Substitute, Open ApproachICD-10-PCSProcedure0D1607ABypass Stomach to Jejunum with Autologous Tissue Substitute, Via Natural or ArtificialICD-10-PCSProcedure0D1607ABypass Stomach to Jejunum with Autologous Tissue Substitute, Via Natural or ArtificialICD-10-PCSProcedure0D1681ABypass Stomach to Jejunum with Autologous Tissue Substitute, Via Natural or Artificial ICD-10-PCSProcedure0D1682ABypass Stomach to Jejunum with Nonautologous Tissue Substitute, Via Natural or Artificial ICD-10-PCSProcedure0D1682ABypass Stomach to Jejunum, Via Natural or Artificial Opening EndoscopicICD-10-PCSProcedure0D1682ABypass Stomach to Jejunum, Via Natural or Artificial Opening EndoscopicICD-10-PCSProcedure0D4642ZRepair Stomach, Percutaneous Endoscopic ApproachICD-10-PCSProcedure0D4642ZRepair Stomach with Extraluminal Device, Percutaneous Endoscopic ApproachICD-9-CMDiagnosis411.0Other acute and subacute forms of ischemic heart diseaseICD-9-CMDiagnosis411.1Intermediate coronary syndromeICD-9-CMDiagnosis411.8 <td>Z98.84</td> <td>Bariatric surgery status</td> <td>ICD-10-CM</td> <td>Diagnosis</td>	Z98.84	Bariatric surgery status	ICD-10-CM	Diagnosis
44.95Laparoscopic gastric restrictive procedureICD -9-CMProcedure0D1607ABypass Stomach to Jejunum with Autologous Tissue Substitute, Open ApproachICD -10-PCSProcedure0D1601ABypass Stomach to Jejunum with Nonautologous Tissue Substitute, Open ApproachICD -10-PCSProcedure0D160XABypass Stomach to Jejunum with Autologous Tissue Substitute, Open ApproachICD -10-PCSProcedure0D160XABypass Stomach to Jejunum with Autologous Tissue Substitute, Via Natural or ArtificialICD -10-PCSProcedure0D1687ABypass Stomach to Jejunum with Synthetic Substitute, Via Natural or Artificial OpeningICD -10-PCSProcedure0D1681ABypass Stomach to Jejunum with Synthetic Substitute, Via Natural or Artificial ICD -10-PCSProcedure0D1682KABypass Stomach to Jejunum with Nonautologous Tissue Substitute, Via Natural or Artificial ICD -10-PCSProcedure0D1682KABypass Stomach to Jejunum, Via Natural or Artificial Opening EndoscopicICD -10-PCSProcedure0D1682KABypass Stomach to Jejunum, Via Natural or Artificial Opening EndoscopicICD -10-PCSProcedure0D1682KABypass Stomach to Jejunum, Via Natural or Artificial Opening EndoscopicICD -10-PCSProcedure0D1682KABypass Stomach via Vith Extraluminal Device, Percutaneous Endoscopic ApproachICD -10-PCSProcedure0D1682KABypass Stomach via Vith Extraluminal Device, Percutaneous Endoscopic ApproachICD -0-PCMDiagnosis111Other acute and subacute forms of ischemic heart diseaseICD -9-CMDiagnosis111.1	44.31	High gastric bypass	ICD-9-CM	Procedure
0D1607ABypass Stomach to Jejunum with Autologous Tissue Substitute, Open ApproachICD-10-PCSProcedure0D160JABypass Stomach to Jejunum with Nonautologous Tissue Substitute, Open ApproachICD-10-PCSProcedure0D160ZABypass Stomach to Jejunum with Nonautologous Tissue Substitute, Open ApproachICD-10-PCSProcedure0D160ZABypass Stomach to Jejunum with Autologous Tissue Substitute, Via Natural or ArtificialICD-10-PCSProcedure0D168ZABypass Stomach to Jejunum with Synthetic Substitute, Via Natural or Artificial OpeningICD-10-PCSProcedure0D168ZABypass Stomach to Jejunum with Nonautologous Tissue Substitute, Via Natural or ArtificialICD-10-PCSProcedure0D168ZABypass Stomach to Jejunum with Nonautologous Tissue Substitute, Via Natural or ArtificialICD-10-PCSProcedure0D168ZABypass Stomach to Jejunum, Via Natural or Artificial Opening EndoscopicICD-10-PCSProcedure0D164ZABypass Stomach to Jejunum, Via Natural or Artificial Opening EndoscopicICD-10-PCSProcedure0D064ZZRestriction of Stomach with Extraluminal Device, Percutaneous Endoscopic ApproachICD-10-PCSProcedure0DV64CZRestriction of Stomach with Extraluminal Device, Percutaneous Endoscopic ApproachICD-9-CMDiagnosis411.0Postmyocardial infarction syndromeICD-9-CMDiagnosis411.1Intermediate coronary syndromeICD-9-CMDiagnosis411.8Other acute and subacute forms of ischemic heart diseaseICD-9-CMDiagnosis413.1Angina dectorisICD-9-CM </td <td>44.68</td> <td>Laparoscopic gastroplasty</td> <td>ICD-9-CM</td> <td>Procedure</td>	44.68	Laparoscopic gastroplasty	ICD-9-CM	Procedure
0D160/ABypass Stomach to Jejunum with Synthetic Substitute, Open ApproachICD-10-PCSProcedure0D160KABypass Stomach to Jejunum with Nonautologous Tissue Substitute, Open ApproachICD-10-PCSProcedure0D160ZABypass Stomach to Jejunum, Open ApproachICD-10-PCSProcedure0D1687ABypass Stomach to Jejunum with Autologous Tissue Substitute, Via Natural or ArtificialICD-10-PCSProcedure0D1681ABypass Stomach to Jejunum with Synthetic Substitute, Via Natural or Artificial Opening EndoscopicICD-10-PCSProcedure0D1682ABypass Stomach to Jejunum with Nonautologous Tissue Substitute, Via Natural or Artificial Opening EndoscopicICD-10-PCSProcedure0D1682ABypass Stomach to Jejunum, Via Natural or Artificial Opening EndoscopicICD-10-PCSProcedure0D1682ABypass Stomach to Jejunum, Via Natural or Artificial Opening EndoscopicICD-10-PCSProcedure0D0642ZRepair Stomach, Percutaneous Endoscopic ApproachICD-10-PCSProcedure0D1682ABypass Stomach to Jejunum, Via Natural or Artificial Opening Endoscopic ApproachICD-10-PCSProcedure0D0642ZRepair Stomach, Percutaneous Endoscopic ApproachICD-10-PCSProcedure0D1682ABypass Stomach and subacute forms of ischemic heart diseaseICD-9-CMDiagnosis411.0Other acute and subacute form of ischemic heart diseaseICD-9-CMDiagnosis411.8Other acute and subacute form of ischemic heart diseaseICD-9-CMDiagnosis411.8Other acute and subacute form of ischemic heart disease <td< td=""><td>44.95</td><td>Laparoscopic gastric restrictive procedure</td><td>ICD-9-CM</td><td>Procedure</td></td<>	44.95	Laparoscopic gastric restrictive procedure	ICD-9-CM	Procedure
0D160KABypass Stomach to Jejunum with Nonautologous Tissue Substitute, Open ApproachICD-10-PCSProcedure0D160ZABypass Stomach to Jejunum, Open ApproachICD-10-PCSProcedureICD-10-PCSProcedure0D1687ABypass Stomach to Jejunum with Autologous Tissue Substitute, Via Natural or Artificial Opening EndoscopicICD-10-PCSProcedure0D1681KABypass Stomach to Jejunum with Synthetic Substitute, Via Natural or Artificial Opening EndoscopicICD-10-PCSProcedure0D1682KABypass Stomach to Jejunum, Via Natural or Artificial Opening EndoscopicICD-10-PCSProcedure0D1682KABypass Stomach to Jejunum, Via Natural or Artificial Opening EndoscopicICD-10-PCSProcedure0D1682KABypass Stomach to Jejunum, Via Natural or Artificial Opening EndoscopicICD-10-PCSProcedure0D1682KABypass Stomach to Jejunum, Via Natural or Artificial Opening EndoscopicICD-10-PCSProcedure0D1682KABypass Stomach to Jejunum, Via Natural or Artificial Opening EndoscopicICD-10-PCSProcedure0D1682KABypass Stomach to Jejunum, Via Natural or Artificial Opening EndoscopicICD-10-PCSProcedure0D1682KABypass Stomach to Jejunum, Via Natural or Artificial Opening EndoscopicICD-10-PCSProcedure0D1682KABypass Stomach to Jejunum, Via Natural or Artificial Opening EndoscopicICD-10-PCSProcedure0D1682KABypass Stomach to Jejunum, Via Natural or Artificial Opening EndoscopicICD-10-PCSProcedure0D1682KABypass Stomach to Jejunum, Via Natural or Artificial Opening Endoscop	0D1607A	Bypass Stomach to Jejunum with Autologous Tissue Substitute, Open Approach	ICD-10-PCS	Procedure
DD160ZA Bypass Stomach to Jejunum, Open Approach ICD-10-PCS Procedure DD168ZA Bypass Stomach to Jejunum with Autologous Tissue Substitute, Via Natural or Artificial ICD-10-PCS Procedure DD168ZA Bypass Stomach to Jejunum with Synthetic Substitute, Via Natural or Artificial Opening ICD-10-PCS Procedure DD168ZA Bypass Stomach to Jejunum with Nonautologous Tissue Substitute, Via Natural or Artificial ICD-10-PCS Procedure OD168ZA Bypass Stomach to Jejunum, Via Natural or Artificial Opening Endoscopic ICD-10-PCS Procedure OD042Z Repair Stomach, Percutaneous Endoscopic Approach ICD-10-PCS Procedure ODV642Z Restriction of Stomach with Extraluminal Device, Percutaneous Endoscopic Approach ICD-10-PCS Procedure ODV642 Restriction of Stomach of ischemic heart disease ICD-9-CM Diagnosis 411.0 Postmyocardial infarction syndrome ICD-9-CM Diagnosis 411.8 Other acute and subacute forms of ischemic heart disease ICD-9-CM Diagnosis 411.8 Other acute and subacute form of ischemic heart disease ICD-9-CM Diagnosis 411.9 Other acute and subacute form of ischemic heart disease ICD-9-CM Diagnosis	0D160JA	Bypass Stomach to Jejunum with Synthetic Substitute, Open Approach	ICD-10-PCS	Procedure
0D1687ABypass Stomach to Jejunum with Autologous Tissue Substitute, Via Natural or Artificial Opening EndoscopicICD-10-PCSProcedure0D1681ABypass Stomach to Jejunum with Synthetic Substitute, Via Natural or Artificial Opening EndoscopicICD-10-PCSProcedure0D168KABypass Stomach to Jejunum with Nonautologous Tissue Substitute, Via Natural or Artificial Opening EndoscopicICD-10-PCSProcedure0D168KABypass Stomach to Jejunum with Nonautologous Tissue Substitute, Via Natural or Artificial Opening EndoscopicICD-10-PCSProcedure0D168ZABypass Stomach to Jejunum, Via Natural or Artificial Opening EndoscopicICD-10-PCSProcedure0D064ZZRespir Stomach, Percutaneous Endoscopic ApproachICD-10-PCSProcedure0DV64CZRestriction of Stomach with Extraluminal Device, Percutaneous Endoscopic ApproachICD-9-CMDiagnosis411Other acute and subacute forms of ischemic heart diseaseICD-9-CMDiagnosis411.1Intermediate coronary syndromeICD-9-CMDiagnosis411.8Other acute and subacute form of ischemic heart diseaseICD-9-CMDiagnosis411.8Other acute and subacute form of ischemic heart diseaseICD-9-CMDiagnosis413.4Angina pectorisICD-9-CMDiagnosis413.5Other acute and subacute form of ischemic heart diseaseICD-9-CMDiagnosis413.4Other acute and subacute form of ischemic heart diseaseICD-9-CMDiagnosis413.5Other and unspecified angina pectorisICD-9-CMDiagnosis413.6 <td>0D160KA</td> <td>Bypass Stomach to Jejunum with Nonautologous Tissue Substitute, Open Approach</td> <td>ICD-10-PCS</td> <td>Procedure</td>	0D160KA	Bypass Stomach to Jejunum with Nonautologous Tissue Substitute, Open Approach	ICD-10-PCS	Procedure
Opening Endoscopic0D168JABypass Stomach to Jejunum with Synthetic Substitute, Via Natural or Artificial Opening EndoscopicICD-10-PCSProcedure0D168KABypass Stomach to Jejunum, Via Natural or Artificial Opening EndoscopicICD-10-PCSProcedure0D168ZABypass Stomach to Jejunum, Via Natural or Artificial Opening EndoscopicICD-10-PCSProcedure0D168ZABypass Stomach to Jejunum, Via Natural or Artificial Opening EndoscopicICD-10-PCSProcedure0D064ZZRepair Stomach, Percutaneous Endoscopic ApproachICD-10-PCSProcedure0DV64CZRestriction of Stomach with Extraluminal Device, Percutaneous Endoscopic ApproachICD-90-CMDiagnosis411Other acute and subacute forms of ischemic heart diseaseICD-9-CMDiagnosis411.1Intermediate coronary syndromeICD-9-CMDiagnosis411.8Other acute and subacute forms of ischemic heart diseaseICD-9-CMDiagnosis411.8Other acute and subacute form of ischemic heart diseaseICD-9-CMDiagnosis411.8Other acute and subacute form of ischemic heart diseaseICD-9-CMDiagnosis413.0Angina decubitusICD-9-CMDiagnosisIII.3413.0Angina decubitusICD-9-CMDiagnosis413.0Angina decubitusICD-9-CMDiagnosis413.0Angina decubitusICD-9-CMDiagnosis413.0Angina decubitusICD-9-CMDiagnosis414.0Coronary atherosclerosis of nuspecified type of vessel, native or graftICD-9-CMD	0D160ZA	Bypass Stomach to Jejunum, Open Approach	ICD-10-PCS	Procedure
0D168JABypass Stomach to Jejunum with Synthetic Substitute, Via Natural or Artificial Opening EndoscopicICD-10-PCSProcedure0D168KABypass Stomach to Jejunum with Nonautologous Tissue Substitute, Via Natural or Artificial Opening EndoscopicICD-10-PCSProcedure0D168ZABypass Stomach to Jejunum, Via Natural or Artificial Opening EndoscopicICD-10-PCSProcedure0D168ZABypass Stomach to Jejunum, Via Natural or Artificial Opening EndoscopicICD-10-PCSProcedure0D064ZZRepair Stomach, Percutaneous Endoscopic ApproachICD-10-PCSProcedure0DV64CZRestriction of Stomach with Extraluminal Device, Percutaneous Endoscopic ApproachICD-10-PCSProcedure0D168ZAOther acute and subacute forms of ischemic heart diseaseICD-9-CMDiagnosis411.0Other acute and subacute forms of ischemic heart diseaseICD-9-CMDiagnosis411.1Intermediate coronary syndromeICD-9-CMDiagnosis411.8Other acute and subacute form of ischemic heart diseaseICD-9-CMDiagnosis411.8Other acute and subacute form of ischemic heart diseaseICD-9-CMDiagnosis413.0Angina pectorisICD-9-CMDiagnosis413.1Prinzmetal anginaICD-9-CMDiagnosis413.1Prinzmetal anginaICD-9-CMDiagnosis414.00Coronary atherosclerosis of native coronary arteryICD-9-CMDiagnosis414.01Coronary atherosclerosis of native coronary arteryICD-9-CMDiagnosis414.02Coronary atherosclerosis of na	0D1687A		ICD-10-PCS	Procedure
0D168KABypass Stomach to Jejunum with Nonautologous Tissue Substitute, Via Natural or ArtificialICD-10-PCSProcedureOpening EndoscopicICD-10-PCSProcedure0D168ZABypass Stomach to Jejunum, Via Natural or Artificial Opening EndoscopicICD-10-PCSProcedure0DQ64ZZRepair Stomach, Percutaneous Endoscopic ApproachICD-10-PCSProcedure0DV64CZRestriction of Stomach with Extraluminal Device, Percutaneous Endoscopic ApproachICD-10-PCSProcedureOther Ischemic Heart Disease411Other acute and subacute forms of ischemic heart diseaseICD-9-CMDiagnosis411.0Postmyocardial infarction syndromeICD-9-CMDiagnosis411.1Intermediate coronary syndromeICD-9-CMDiagnosis411.8Other acute and subacute forms of ischemic heart diseaseICD-9-CMDiagnosis411.8Other acute and subacute form of ischemic heart diseaseICD-9-CMDiagnosis411.8Other acute and subacute form of ischemic heart diseaseICD-9-CMDiagnosis413.4Angina pectorisICD-9-CMDiagnosis413.9Other and unspecified angina pectorisICD-9-CMDiagnosis413.9Other and unspecified angina pectorisICD-9-CMDiagnosis414.00Coronary atherosclerosis of unspecified type of vessel, native or graftICD-9-CMDiagnosis414.01Coronary atherosclerosis of native coronary arteryICD-9-CMDiagnosis414.02Coronary atherosclerosis of native coronary arteryICD-9-CMDi	0D168JA	Bypass Stomach to Jejunum with Synthetic Substitute, Via Natural or Artificial Opening	ICD-10-PCS	Procedure
0D168ZABypass Stomach to Jejunum, Via Natural or Artificial Opening EndoscopicICD-10-PCSProcedure0DQ64ZZRepair Stomach, Percutaneous Endoscopic ApproachICD-10-PCSProcedure0DV64C2Restriction of Stomach with Extraluminal Device, Percutaneous Endoscopic ApproachICD-10-PCSProcedureOther Ischemic Heart DiseaseUther acute and subacute forms of ischemic heart diseaseICD-9-CMDiagnosis411.0Postmyocardial infarction syndromeICD-9-CMDiagnosis411.1Intermediate coronary syndromeICD-9-CMDiagnosis411.8Other acute and subacute forms of ischemic heart diseaseICD-9-CMDiagnosis411.8Other acute and subacute form of ischemic heart diseaseICD-9-CMDiagnosis411.8Other acute and subacute form of ischemic heart diseaseICD-9-CMDiagnosis411.8Acute coronary occlusion without myocardial infarctionICD-9-CMDiagnosis413.0Angina pectorisICD-9-CMDiagnosis413.1Angina decubitusICD-9-CMDiagnosis413.2Other acute and subacute form of ischemic heart diseaseICD-9-CMDiagnosis413.4Angina decubitusICD-9-CMDiagnosisICD-9-CMDiagnosis413.5Other forms of chronic ischemic heart diseaseICD-9-CMDiagnosis414.0Other acute and subacute form of specified type of vessel, native or graftICD-9-CMDiagnosis414.00Coronary atherosclerosis of native coronary arteryICD-9-CMDia	0D168KA	Bypass Stomach to Jejunum with Nonautologous Tissue Substitute, Via Natural or Artificial	ICD-10-PCS	Procedure
ODQ64ZZ ODV64CZRepair Stomach, Percutaneous Endoscopic ApproachICD-10-PCSProcedureOVV64CZRestriction of Stomach with Extraluminal Device, Percutaneous Endoscopic ApproachICD-10-PCSProcedure411Other acute and subacute forms of ischemic heart diseaseICD-9-CMDiagnosis411.0Postmyocardial infarction syndromeICD-9-CMDiagnosis411.1Intermediate coronary syndromeICD-9-CMDiagnosis411.8Other acute and subacute forms of ischemic heart diseaseICD-9-CMDiagnosis411.8Other acute and subacute forms of ischemic heart diseaseICD-9-CMDiagnosis411.8Other acute and subacute form of ischemic heart diseaseICD-9-CMDiagnosis411.8Other acute and subacute form of ischemic heart diseaseICD-9-CMDiagnosis413.9Other acute and subacute form of ischemic heart diseaseICD-9-CMDiagnosis413.0Angina pectorisICD-9-CMDiagnosis413.1Prinzmetal anginaICD-9-CMDiagnosis413.2Other and unspecified angina pectorisICD-9-CMDiagnosis414.0Coronary atherosclerosis of nuspecified type of vessel, native or graftICD-9-CMDiagnosis414.01Coronary atherosclerosis of native coronary arteryICD-9-CMDiagnosis414.02Coronary atherosclerosis of native coronary arteryICD-9-CMDiagnosis414.03Coronary atherosclerosis of autologous vein bypass graftICD-9-CMDiagnosis414.04Coronary atherosclerosis of anter	0D1687A		ICD-10-PCS	Procedure
ODV64CZRestriction of Stomach with Extraluminal Device, Percutaneous Endoscopic ApproachICD-10-PCSProcedure411Other acute and subacute forms of ischemic heart diseaseICD-9-CMDiagnosis411.0Postmyocardial infarction syndromeICD-9-CMDiagnosis411.1Intermediate coronary syndromeICD-9-CMDiagnosis411.8Other acute and subacute forms of ischemic heart diseaseICD-9-CMDiagnosis411.8Other acute and subacute form of ischemic heart diseaseICD-9-CMDiagnosis411.8Acute coronary occlusion without myocardial infarctionICD-9-CMDiagnosis413.0Angina pectorisICD-9-CMDiagnosis413.0Angina decubitusICD-9-CMDiagnosis413.1Prinzmetal anginaICD-9-CMDiagnosis413.9Other and unspecified angina pectorisICD-9-CMDiagnosis414.0Coronary atherosclerosis of unspecified type of vessel, native or graftICD-9-CMDiagnosis414.01Coronary atherosclerosis of native coronary arteryICD-9-CMDiagnosis414.02Coronary atherosclerosis of native coronary arteryICD-9-CMDiagnosis414.04Coronary atherosclerosis of antery bypass graftICD-9-CMDiagnosis414.05Coronary atherosclerosis of antery bypass graftICD-9-CMDiagnosis414.05Coronary atherosclerosis of antery bypass graftICD-9-CMDiagnosis414.05Coronary atherosclerosis of native coronary arteryICD-9-CMDiagnosis414				
Other Ischemic Heart Disease411Other acute and subacute forms of ischemic heart diseaseICD-9-CMDiagnosis411.0Postmyocardial infarction syndromeICD-9-CMDiagnosis411.1Intermediate coronary syndromeICD-9-CMDiagnosis411.8Other acute and subacute forms of ischemic heart diseaseICD-9-CMDiagnosis411.8Other acute and subacute form of ischemic heart diseaseICD-9-CMDiagnosis411.89Other acute and subacute form of ischemic heart diseaseICD-9-CMDiagnosis413.Angina pectorisICD-9-CMDiagnosis413.0Angina decubitusICD-9-CMDiagnosis413.1Prinzmetal anginaICD-9-CMDiagnosis413.9Other and unspecified angina pectorisICD-9-CMDiagnosis414.00Coronary atherosclerosisICD-9-CMDiagnosis414.01Coronary atherosclerosis of unspecified type of vessel, native or graftICD-9-CMDiagnosis414.02Coronary atherosclerosis of antive coronary arteryICD-9-CMDiagnosis414.03Coronary atherosclerosis of nonautologous biological bypass graftICD-9-CMDiagnosis414.04Coronary atherosclerosis of artery bypass graftICD-9-CMDiagnosis414.05Coronary atherosclerosis of unspecified type of bypass graftICD-9-CMDiagnosis414.05Coronary atherosclerosis of antery bypass graftICD-9-CMDiagnosis414.03Coronary atherosclerosis of nonautologous biological bypass graftICD-				
411.0Postmyocardial infarction syndromeICD-9-CMDiagnosis411.1Intermediate coronary syndromeICD-9-CMDiagnosis411.8Other acute and subacute forms of ischemic heart diseaseICD-9-CMDiagnosis411.81Acute coronary occlusion without myocardial infarctionICD-9-CMDiagnosis411.89Other acute and subacute form of ischemic heart diseaseICD-9-CMDiagnosis413.0Angina pectorisICD-9-CMDiagnosis413.1Prinzmetal anginaICD-9-CMDiagnosis413.1Prinzmetal anginaICD-9-CMDiagnosis414.0Other and unspecified angina pectorisICD-9-CMDiagnosis414.0Coronary atherosclerosisICD-9-CMDiagnosis414.01Coronary atherosclerosis of unspecified type of vessel, native or graftICD-9-CMDiagnosis414.02Coronary atherosclerosis of autologous vein bypass graftICD-9-CMDiagnosis414.03Coronary atherosclerosis of nonautologous biological bypass graftICD-9-CMDiagnosis414.05Coronary atherosclerosis of unspecified type of bypass graftICD-9-CMDiagnosis				
411.1Intermediate coronary syndromeICD-9-CMDiagnosis411.8Other acute and subacute forms of ischemic heart diseaseICD-9-CMDiagnosis411.81Acute coronary occlusion without myocardial infarctionICD-9-CMDiagnosis411.89Other acute and subacute form of ischemic heart diseaseICD-9-CMDiagnosis413.Angina pectorisICD-9-CMDiagnosis413.0Angina decubitusICD-9-CMDiagnosis413.1Prinzmetal anginaICD-9-CMDiagnosis413.9Other and unspecified angina pectorisICD-9-CMDiagnosis414.0Coronary atherosclerosisICD-9-CMDiagnosis414.01Coronary atherosclerosis of unspecified type of vessel, native or graftICD-9-CMDiagnosis414.02Coronary atherosclerosis of antive coronary arteryICD-9-CMDiagnosis414.03Coronary atherosclerosis of nonautologous biological bypass graftICD-9-CMDiagnosis414.04Coronary atherosclerosis of unspecified type of bypass graftICD-9-CMDiagnosis414.05Coronary atherosclerosis of nonautologous biological bypass graftICD-9-CMDiagnosis414.05Coronary atherosclerosis of attery bypass graftICD-9-CMDiagnosis414.05Coronary atherosclerosis of unspecified type of bypass graftICD-9-CMDiagnosis414.05Coronary atherosclerosis of attery bypass graftICD-9-CMDiagnosis414.05Coronary atherosclerosis of attery bypass graftICD-9-CMDiagnosis <t< td=""><td>411</td><td>Other acute and subacute forms of ischemic heart disease</td><td>ICD-9-CM</td><td>Diagnosis</td></t<>	411	Other acute and subacute forms of ischemic heart disease	ICD-9-CM	Diagnosis
411.8Other acute and subacute forms of ischemic heart diseaseICD-9-CMDiagnosis411.81Acute coronary occlusion without myocardial infarctionICD-9-CMDiagnosis411.89Other acute and subacute form of ischemic heart diseaseICD-9-CMDiagnosis413Angina pectorisICD-9-CMDiagnosis413.0Angina decubitusICD-9-CMDiagnosis413.1Prinzmetal anginaICD-9-CMDiagnosis413.9Other and unspecified angina pectorisICD-9-CMDiagnosis414Other forms of chronic ischemic heart diseaseICD-9-CMDiagnosis414.0Coronary atherosclerosisICD-9-CMDiagnosis414.01Coronary atherosclerosis of unspecified type of vessel, native or graftICD-9-CMDiagnosis414.02Coronary atherosclerosis of autologous vein bypass graftICD-9-CMDiagnosis414.03Coronary atherosclerosis of nonautologous biological bypass graftICD-9-CMDiagnosis414.04Coronary atherosclerosis of artery bypass graftICD-9-CMDiagnosis414.05Coronary atherosclerosis of antery bypass graftICD-9-CMDiagnosis414.03Coronary atherosclerosis of antery bypass graftICD-9-CMDiagnosis414.03Coronary atherosclerosis of artery bypass graftICD-9-CMDiagnosis414.04Coronary atherosclerosis of artery bypass graftICD-9-CMDiagnosis414.05Coronary atherosclerosis of unspecified type of bypass graftICD-9-CMDiagnosis	411.0	Postmyocardial infarction syndrome	ICD-9-CM	Diagnosis
411.81Acute coronary occlusion without myocardial infarctionICD-9-CMDiagnosis411.89Other acute and subacute form of ischemic heart diseaseICD-9-CMDiagnosis413Angina pectorisICD-9-CMDiagnosis413.0Angina decubitusICD-9-CMDiagnosis413.1Prinzmetal anginaICD-9-CMDiagnosis413.9Other and unspecified angina pectorisICD-9-CMDiagnosis414.0Coronary atherosclerosisICD-9-CMDiagnosis414.0Coronary atherosclerosis of unspecified type of vessel, native or graftICD-9-CMDiagnosis414.02Coronary atherosclerosis of autologous vein bypass graftICD-9-CMDiagnosis414.03Coronary atherosclerosis of nonautologous biological bypass graftICD-9-CMDiagnosis414.04Coronary atherosclerosis of unspecified type of bypass graftICD-9-CMDiagnosis414.03Coronary atherosclerosis of nonautologous biological bypass graftICD-9-CMDiagnosis414.04Coronary atherosclerosis of artery bypass graftICD-9-CMDiagnosis414.05Coronary atherosclerosis of antery bypass graftICD-9-CMDiagnosis	411.1	Intermediate coronary syndrome	ICD-9-CM	Diagnosis
411.89Other acute and subacute form of ischemic heart diseaseICD-9-CMDiagnosis413Angina pectorisICD-9-CMDiagnosis413.0Angina decubitusICD-9-CMDiagnosis413.1Prinzmetal anginaICD-9-CMDiagnosis413.9Other and unspecified angina pectorisICD-9-CMDiagnosis414Other forms of chronic ischemic heart diseaseICD-9-CMDiagnosis414.0Coronary atherosclerosisICD-9-CMDiagnosis414.01Coronary atherosclerosis of unspecified type of vessel, native or graftICD-9-CMDiagnosis414.02Coronary atherosclerosis of native coronary arteryICD-9-CMDiagnosis414.03Coronary atherosclerosis of nonautologous vein bypass graftICD-9-CMDiagnosis414.04Coronary atherosclerosis of artery bypass graftICD-9-CMDiagnosis414.05Coronary atherosclerosis of unspecified type of bypass graftICD-9-CMDiagnosis414.03Coronary atherosclerosis of nonautologous biological bypass graftICD-9-CMDiagnosis414.05Coronary atherosclerosis of artery bypass graftICD-9-CMDiagnosis	411.8	Other acute and subacute forms of ischemic heart disease	ICD-9-CM	Diagnosis
413Angina pectorisICD-9-CMDiagnosis413.0Angina decubitusICD-9-CMDiagnosis413.1Prinzmetal anginaICD-9-CMDiagnosis413.2Other and unspecified angina pectorisICD-9-CMDiagnosis414Other forms of chronic ischemic heart diseaseICD-9-CMDiagnosis414.0Coronary atherosclerosisICD-9-CMDiagnosis414.0Coronary atherosclerosis of unspecified type of vessel, native or graftICD-9-CMDiagnosis414.01Coronary atherosclerosis of native coronary arteryICD-9-CMDiagnosis414.02Coronary atherosclerosis of autologous vein bypass graftICD-9-CMDiagnosis414.03Coronary atherosclerosis of nonautologous biological bypass graftICD-9-CMDiagnosis414.04Coronary atherosclerosis of artery bypass graftICD-9-CMDiagnosis414.05Coronary atherosclerosis of unspecified type of bypass graftICD-9-CMDiagnosis414.03Coronary atherosclerosis of nonautologous biological bypass graftICD-9-CMDiagnosis414.04Coronary atherosclerosis of artery bypass graftICD-9-CMDiagnosis414.05Coronary atherosclerosis of unspecified type of bypass graftICD-9-CMDiagnosis	411.81	Acute coronary occlusion without myocardial infarction	ICD-9-CM	Diagnosis
413.0Angina decubitusICD-9-CMDiagnosis413.1Prinzmetal anginaICD-9-CMDiagnosis413.9Other and unspecified angina pectorisICD-9-CMDiagnosis414Other forms of chronic ischemic heart diseaseICD-9-CMDiagnosis414.0Coronary atherosclerosisICD-9-CMDiagnosis414.0Coronary atherosclerosis of unspecified type of vessel, native or graftICD-9-CMDiagnosis414.01Coronary atherosclerosis of native coronary arteryICD-9-CMDiagnosis414.02Coronary atherosclerosis of autologous vein bypass graftICD-9-CMDiagnosis414.03Coronary atherosclerosis of nonautologous biological bypass graftICD-9-CMDiagnosis414.04Coronary atherosclerosis of artery bypass graftICD-9-CMDiagnosis414.05Coronary atherosclerosis of unspecified type of bypass graftICD-9-CMDiagnosis414.03Coronary atherosclerosis of artery bypass graftICD-9-CMDiagnosis414.04Coronary atherosclerosis of artery bypass graftICD-9-CMDiagnosis414.05Coronary atherosclerosis of unspecified type of bypass graftICD-9-CMDiagnosis	411.89	Other acute and subacute form of ischemic heart disease	ICD-9-CM	Diagnosis
413.1Prinzmetal anginaICD-9-CMDiagnosis413.9Other and unspecified angina pectorisICD-9-CMDiagnosis414Other forms of chronic ischemic heart diseaseICD-9-CMDiagnosis414.0Coronary atherosclerosisICD-9-CMDiagnosis414.00Coronary atherosclerosis of unspecified type of vessel, native or graftICD-9-CMDiagnosis414.01Coronary atherosclerosis of native coronary arteryICD-9-CMDiagnosis414.02Coronary atherosclerosis of autologous vein bypass graftICD-9-CMDiagnosis414.03Coronary atherosclerosis of nonautologous biological bypass graftICD-9-CMDiagnosis414.04Coronary atherosclerosis of artery bypass graftICD-9-CMDiagnosis414.05Coronary atherosclerosis of unspecified type of bypass graftICD-9-CMDiagnosis414.05Coronary atherosclerosis of artery bypass graftICD-9-CMDiagnosis414.05Coronary atherosclerosis of unspecified type of bypass graftICD-9-CMDiagnosis	413	Angina pectoris	ICD-9-CM	Diagnosis
413.9Other and unspecified angina pectorisICD-9-CMDiagnosis414Other forms of chronic ischemic heart diseaseICD-9-CMDiagnosis414.0Coronary atherosclerosisICD-9-CMDiagnosis414.00Coronary atherosclerosis of unspecified type of vessel, native or graftICD-9-CMDiagnosis414.01Coronary atherosclerosis of native coronary arteryICD-9-CMDiagnosis414.02Coronary atherosclerosis of autologous vein bypass graftICD-9-CMDiagnosis414.03Coronary atherosclerosis of nonautologous biological bypass graftICD-9-CMDiagnosis414.04Coronary atherosclerosis of artery bypass graftICD-9-CMDiagnosis414.05Coronary atherosclerosis of unspecified type of bypass graftICD-9-CMDiagnosis414.05Coronary atherosclerosis of unspecified type of bypass graftICD-9-CMDiagnosis	413.0	Angina decubitus	ICD-9-CM	Diagnosis
414Other forms of chronic ischemic heart diseaseICD-9-CMDiagnosis414.0Coronary atherosclerosisICD-9-CMDiagnosis414.0Coronary atherosclerosis of unspecified type of vessel, native or graftICD-9-CMDiagnosis414.01Coronary atherosclerosis of native coronary arteryICD-9-CMDiagnosis414.02Coronary atherosclerosis of autologous vein bypass graftICD-9-CMDiagnosis414.03Coronary atherosclerosis of nonautologous biological bypass graftICD-9-CMDiagnosis414.04Coronary atherosclerosis of artery bypass graftICD-9-CMDiagnosis414.05Coronary atherosclerosis of unspecified type of bypass graftICD-9-CMDiagnosis414.05Coronary atherosclerosis of unspecified type of bypass graftICD-9-CMDiagnosis	413.1	Prinzmetal angina	ICD-9-CM	Diagnosis
414.0Coronary atherosclerosisICD-9-CMDiagnosis414.00Coronary atherosclerosis of unspecified type of vessel, native or graftICD-9-CMDiagnosis414.01Coronary atherosclerosis of native coronary arteryICD-9-CMDiagnosis414.02Coronary atherosclerosis of autologous vein bypass graftICD-9-CMDiagnosis414.03Coronary atherosclerosis of nonautologous biological bypass graftICD-9-CMDiagnosis414.04Coronary atherosclerosis of artery bypass graftICD-9-CMDiagnosis414.05Coronary atherosclerosis of unspecified type of bypass graftICD-9-CMDiagnosis414.05Coronary atherosclerosis of unspecified type of bypass graftICD-9-CMDiagnosis	413.9	Other and unspecified angina pectoris	ICD-9-CM	Diagnosis
414.00Coronary atherosclerosis of unspecified type of vessel, native or graftICD-9-CMDiagnosis414.01Coronary atherosclerosis of native coronary arteryICD-9-CMDiagnosis414.02Coronary atherosclerosis of autologous vein bypass graftICD-9-CMDiagnosis414.03Coronary atherosclerosis of nonautologous biological bypass graftICD-9-CMDiagnosis414.04Coronary atherosclerosis of artery bypass graftICD-9-CMDiagnosis414.05Coronary atherosclerosis of unspecified type of bypass graftICD-9-CMDiagnosis	414	Other forms of chronic ischemic heart disease	ICD-9-CM	Diagnosis
414.01Coronary atherosclerosis of native coronary arteryICD-9-CMDiagnosis414.02Coronary atherosclerosis of autologous vein bypass graftICD-9-CMDiagnosis414.03Coronary atherosclerosis of nonautologous biological bypass graftICD-9-CMDiagnosis414.04Coronary atherosclerosis of artery bypass graftICD-9-CMDiagnosis414.05Coronary atherosclerosis of unspecified type of bypass graftICD-9-CMDiagnosis414.05Coronary atherosclerosis of unspecified type of bypass graftICD-9-CMDiagnosis	414.0	Coronary atherosclerosis	ICD-9-CM	Diagnosis
414.01Coronary atherosclerosis of native coronary arteryICD-9-CMDiagnosis414.02Coronary atherosclerosis of autologous vein bypass graftICD-9-CMDiagnosis414.03Coronary atherosclerosis of nonautologous biological bypass graftICD-9-CMDiagnosis414.04Coronary atherosclerosis of artery bypass graftICD-9-CMDiagnosis414.05Coronary atherosclerosis of unspecified type of bypass graftICD-9-CMDiagnosis	414.00	Coronary atherosclerosis of unspecified type of vessel, native or graft	ICD-9-CM	
414.03Coronary atherosclerosis of nonautologous biological bypass graftICD-9-CMDiagnosis414.04Coronary atherosclerosis of artery bypass graftICD-9-CMDiagnosis414.05Coronary atherosclerosis of unspecified type of bypass graftICD-9-CMDiagnosis	414.01	Coronary atherosclerosis of native coronary artery	ICD-9-CM	Diagnosis
414.04Coronary atherosclerosis of artery bypass graftICD-9-CMDiagnosis414.05Coronary atherosclerosis of unspecified type of bypass graftICD-9-CMDiagnosis	414.02	Coronary atherosclerosis of autologous vein bypass graft	ICD-9-CM	Diagnosis
414.05Coronary atherosclerosis of unspecified type of bypass graftICD-9-CMDiagnosis	414.03	Coronary atherosclerosis of nonautologous biological bypass graft	ICD-9-CM	Diagnosis
	414.04	Coronary atherosclerosis of artery bypass graft	ICD-9-CM	Diagnosis
414.06 Coronary atherosclerosis, of native coronary artery of transplanted heart ICD-9-CM Diagnosis	414.05	Coronary atherosclerosis of unspecified type of bypass graft	ICD-9-CM	Diagnosis
	414.06	Coronary atherosclerosis, of native coronary artery of transplanted heart	ICD-9-CM	Diagnosis



Code	Description	Code Type	Code Category
414.07	Coronary atherosclerosis, of bypass graft (artery) (vein) of transplanted heart	ICD-9-CM	Diagnosis
414.1	Aneurysm and dissection of heart	ICD-9-CM	Diagnosis
414.10	Aneurysm of heart	ICD-9-CM	Diagnosis
414.11	Aneurysm of coronary vessels	ICD-9-CM	Diagnosis
414.12	Dissection of coronary artery	ICD-9-CM	Diagnosis
414.19	Other aneurysm of heart	ICD-9-CM	Diagnosis
414.2	Chronic total occlusion of coronary artery	ICD-9-CM	Diagnosis
414.3	Coronary atherosclerosis due to lipid rich plaque	ICD-9-CM	Diagnosis
414.4	Coronary atherosclerosis due to calcified coronary lesion	ICD-9-CM	Diagnosis
414.8	Other specified forms of chronic ischemic heart disease	ICD-9-CM	Diagnosis
414.9	Unspecified chronic ischemic heart disease	ICD-9-CM	Diagnosis
429.2	Unspecified cardiovascular disease	ICD-9-CM	Diagnosis
429.5	Rupture of chordae tendineae	ICD-9-CM	Diagnosis
429.6	Rupture of papillary muscle	ICD-9-CM	Diagnosis
429.7	Certain sequelae of myocardial infarction, not elsewhere classified	ICD-9-CM	Diagnosis
429.71	Acquired cardiac septal defect	ICD-9-CM	Diagnosis
429.79	Other certain sequelae of myocardial infarction, not elsewhere classified	ICD-9-CM	Diagnosis
429.9	Unspecified heart disease	ICD-9-CM	Diagnosis
120.0	Unstable angina	ICD-10-CM	Diagnosis
120.1	Angina pectoris with documented spasm	ICD-10-CM	Diagnosis
120.8	Other forms of angina pectoris	ICD-10-CM	Diagnosis
120.9	Angina pectoris, unspecified	ICD-10-CM	Diagnosis
123.0	Hemopericardium as current complication following acute myocardial infarction	ICD-10-CM	Diagnosis
123.1	Atrial septal defect as current complication following acute myocardial infarction	ICD-10-CM	Diagnosis
123.2	Ventricular septal defect as current complication following acute myocardial infarction	ICD-10-CM	Diagnosis
123.3	Rupture of cardiac wall without hemopericardium as current complication following acute myocardial infarction	ICD-10-CM	Diagnosis
123.4	Rupture of chordae tendineae as current complication following acute myocardial infarction	ICD-10-CM	Diagnosis
123.5	Rupture of papillary muscle as current complication following acute myocardial infarction	ICD-10-CM	Diagnosis
123.6	Thrombosis of atrium, auricular appendage, and ventricle as current complications following acute myocardial infarction	ICD-10-CM	Diagnosis
123.7	Postinfarction angina	ICD-10-CM	Diagnosis
123.8	Other current complications following acute myocardial infarction	ICD-10-CM	Diagnosis
124.0	Acute coronary thrombosis not resulting in myocardial infarction	ICD-10-CM	Diagnosis
124.1	Dressler's syndrome	ICD-10-CM	Diagnosis
124.8	Other forms of acute ischemic heart disease	ICD-10-CM	Diagnosis
124.9	Acute ischemic heart disease, unspecified	ICD-10-CM	Diagnosis
125.10	Atherosclerotic heart disease of native coronary artery without angina pectoris	ICD-10-CM	Diagnosis
125.110	Atherosclerotic heart disease of native coronary artery with unstable angina pectoris	ICD-10-CM	Diagnosis
125.111	Atherosclerotic heart disease of native coronary artery with angina pectoris with documented spasm	ICD-10-CM	Diagnosis
125.118	Atherosclerotic heart disease of native coronary artery with other forms of angina pectoris	ICD-10-CM	Diagnosis



Code	Description	Code Type	Code Category
125.119	Atherosclerotic heart disease of native coronary artery with unspecified angina pectoris	ICD-10-CM	Diagnosis
125.2	Anounces of boost		Diagnosia
125.3	Aneurysm of heart	ICD-10-CM	Diagnosis
125.41	Coronary artery aneurysm	ICD-10-CM	Diagnosis
125.42	Coronary artery dissection	ICD-10-CM	Diagnosis
125.5	Ischemic cardiomyopathy	ICD-10-CM	Diagnosis
125.6	Silent myocardial ischemia	ICD-10-CM	Diagnosis
125.700	Atherosclerosis of coronary artery bypass graft(s), unspecified, with unstable angina pectoris	ICD-10-CM	Diagnosis
125.701	Atherosclerosis of coronary artery bypass graft(s), unspecified, with angina pectoris with documented spasm	ICD-10-CM	Diagnosis
125.708	Atherosclerosis of coronary artery bypass graft(s), unspecified, with other forms of angina	ICD-10-CM	Diagnosis
125.709	pectoris Atherosclerosis of coronary artery bypass graft(s), unspecified, with unspecified angina	ICD-10-CM	Diagnosis
125.710	pectoris Atherosclerosis of autologous vein coronary artery bypass graft(s) with unstable angina	ICD-10-CM	Diagnosis
	pectoris		-
I25.711	Atherosclerosis of autologous vein coronary artery bypass graft(s) with angina pectoris with documented spasm	ICD-10-CM	Diagnosis
I25.718	Atherosclerosis of autologous vein coronary artery bypass graft(s) with other forms of	ICD-10-CM	Diagnosis
125.719	angina pectoris Atherosclerosis of autologous vein coronary artery bypass graft(s) with unspecified angina	ICD-10-CM	Diagnosis
125 720	pectoris		Diagnasia
125.720	Atherosclerosis of autologous artery coronary artery bypass graft(s) with unstable angina pectoris	ICD-10-CM	Diagnosis
125.721	Atherosclerosis of autologous artery coronary artery bypass graft(s) with angina pectoris with documented spasm	ICD-10-CM	Diagnosis
125.728	Atherosclerosis of autologous artery coronary artery bypass graft(s) with other forms of	ICD-10-CM	Diagnosis
125.729	angina pectoris Atherosclerosis of autologous artery coronary artery bypass graft(s) with unspecified	ICD-10-CM	Diagnosis
	angina pectoris		
125.730	Atherosclerosis of nonautologous biological coronary artery bypass graft(s) with unstable angina pectoris	ICD-10-CM	Diagnosis
125.731	Atherosclerosis of nonautologous biological coronary artery bypass graft(s) with angina	ICD-10-CM	Diagnosis
125.738	pectoris with documented spasm Atherosclerosis of nonautologous biological coronary artery bypass graft(s) with other	ICD-10-CM	Diagnosis
	forms of angina pectoris		
125.739	Atherosclerosis of nonautologous biological coronary artery bypass graft(s) with unspecified angina pectoris	ICD-10-CM	Diagnosis
125.750	Atherosclerosis of native coronary artery of transplanted heart with unstable angina	ICD-10-CM	Diagnosis
I25.751	Atherosclerosis of native coronary artery of transplanted heart with angina pectoris with	ICD-10-CM	Diagnosis
125.758	documented spasm Atherosclerosis of native coronary artery of transplanted heart with other forms of angina	ICD-10-CM	Diagnosis
	pectoris		-
125.759	Atherosclerosis of native coronary artery of transplanted heart with unspecified angina pectoris	ICD-10-CM	Diagnosis



Code	Description	Code Type	Code Category
125.760	Atherosclerosis of bypass graft of coronary artery of transplanted heart with unstable	ICD-10-CM	Diagnosis
	angina		
125.761	Atherosclerosis of bypass graft of coronary artery of transplanted heart with angina	ICD-10-CM	Diagnosis
	pectoris with documented spasm		
125.768	Atherosclerosis of bypass graft of coronary artery of transplanted heart with other forms	ICD-10-CM	Diagnosis
	of angina pectoris		
125.769	Atherosclerosis of bypass graft of coronary artery of transplanted heart with unspecified	ICD-10-CM	Diagnosis
	angina pectoris		
125.790	Atherosclerosis of other coronary artery bypass graft(s) with unstable angina pectoris	ICD-10-CM	Diagnosis
125.791	Atherosclerosis of other coronary artery bypass graft(s) with angina pectoris with	ICD-10-CM	Diagnosis
	documented spasm		
125.798	Atherosclerosis of other coronary artery bypass graft(s) with other forms of angina	ICD-10-CM	Diagnosis
	pectoris		
125.799	Atherosclerosis of other coronary artery bypass graft(s) with unspecified angina pectoris	ICD-10-CM	Diagnosis
125.810	Atherosclerosis of coronary artery bypass graft(s) without angina pectoris	ICD-10-CM	Diagnosis
125.811	Atherosclerosis of native coronary artery of transplanted heart without angina pectoris	ICD-10-CM	Diagnosis
125.812	Atherosclerosis of bypass graft of coronary artery of transplanted heart without angina	ICD-10-CM	Diagnosis
	pectoris		
125.82	Chronic total occlusion of coronary artery	ICD-10-CM	-
125.83	Coronary atherosclerosis due to lipid rich plaque	ICD-10-CM	Diagnosis
125.84	Coronary atherosclerosis due to calcified coronary lesion	ICD-10-CM	Diagnosis
125.89	Other forms of chronic ischemic heart disease	ICD-10-CM	Diagnosis
125.9	Chronic ischemic heart disease, unspecified	ICD-10-CM	Diagnosis
151.0	Cardiac septal defect, acquired	ICD-10-CM	Diagnosis
151.1	Rupture of chordae tendineae, not elsewhere classified	ICD-10-CM	Diagnosis
151.2	Rupture of papillary muscle, not elsewhere classified	ICD-10-CM	Diagnosis
151.9	Heart disease, unspecified Other heart disorders in diseases classified elsewhere	ICD-10-CM	Diagnosis
I52 G8033		ICD-10-CM HCPCS	Diagnosis Procedure
G8033	Prior myocardial infarction, coronary artery disease patient documented to be on beta-	псрсз	Procedure
G8034	blocker therapy Prior myocardial infarction, coronary artery disease patient not documented to be on beta-		Procedure
00054	blocker therapy	· HCFC3	FIOLEGUIE
G8035	Clinician documented that prior myocardial infarction, coronary artery disease patient was	нгрся	Procedure
00000	not eligible candidate for beta-blocker therapy measure		riocedure
G8036	Coronary artery disease patient documented to be on antiplatelet therapy	HCPCS	Procedure
G8037	Coronary artery disease patient not documented to be on antiplatelet therapy	HCPCS	Procedure
G8038	Clinician documented that coronary artery disease patient was not eligible candidate for	HCPCS	Procedure
20000	antiplatelet therapy measure		
G8039	Coronary artery disease patient with low-density lipoprotein documented to be greater	HCPCS	Procedure
	than 100 mg/dl		
G8040	Coronary artery disease patient with low-density lipoprotein documented to be less than	HCPCS	Procedure
	or equal to 100 mg/dl		
G8041	Clinician documented that coronary artery disease patient was not eligible candidate for	HCPCS	Procedure
	low-density lipoprotein measure	-	
	Pentic Ulcer Disease		



Code	Description	Code Type	Code Category
531.0	Acute gastric ulcer with hemorrhage	ICD-9-CM	Diagnosis
531.00	Acute gastric ulcer with hemorrhage, without mention of obstruction	ICD-9-CM	Diagnosis
531.01	Acute gastric ulcer with hemorrhage and obstruction	ICD-9-CM	Diagnosis
531.1	Acute gastric ulcer with perforation	ICD-9-CM	Diagnosis
531.10	Acute gastric ulcer with perforation, without mention of obstruction	ICD-9-CM	Diagnosis
531.11	Acute gastric ulcer with perforation and obstruction	ICD-9-CM	Diagnosis
531.2	Acute gastric ulcer with hemorrhage and perforation	ICD-9-CM	Diagnosis
531.20	Acute gastric ulcer with hemorrhage and perforation, without mention of obstruction	ICD-9-CM	Diagnosis
531.21	Acute gastric ulcer with hemorrhage, perforation, and obstruction	ICD-9-CM	Diagnosis
531.3	Acute gastric ulcer without mention of hemorrhage or perforation	ICD-9-CM	Diagnosis
531.30	Acute gastric ulcer without mention of hemorrhage, perforation, or obstruction	ICD-9-CM	Diagnosis
531.31	Acute gastric ulcer without mention of hemorrhage or perforation, with obstruction	ICD-9-CM	Diagnosis
531.4	Chronic or unspecified gastric ulcer with hemorrhage	ICD-9-CM	Diagnosis
531.40	Chronic or unspecified gastric ulcer with hemorrhage, without mention of obstruction	ICD-9-CM	Diagnosis
531.41	Chronic or unspecified gastric ulcer with hemorrhage and obstruction	ICD-9-CM	Diagnosis
531.5	Chronic or unspecified gastric ulcer with perforation	ICD-9-CM	Diagnosis
531.50	Chronic or unspecified gastric ulcer with perforation, without mention of obstruction	ICD-9-CM	Diagnosis
531.51	Chronic or unspecified gastric ulcer with perforation and obstruction	ICD-9-CM	Diagnosis
531.6	Chronic or unspecified gastric ulcer with hemorrhage and perforation	ICD-9-CM	Diagnosis
531.60	Chronic or unspecified gastric ulcer with hemorrhage and perforation, without mention of obstruction	ICD-9-CM	Diagnosis
531.61	Chronic or unspecified gastric ulcer with hemorrhage, perforation, and obstruction	ICD-9-CM	Diagnosis
531.7	Chronic gastric ulcer without mention of hemorrhage or perforation	ICD-9-CM	Diagnosis
531.70	Chronic gastric ulcer without mention of hemorrhage, perforation, without mention of obstruction	ICD-9-CM	Diagnosis
531.71	Chronic gastric ulcer without mention of hemorrhage or perforation, with obstruction	ICD-9-CM	Diagnosis
532.0	Acute duodenal ulcer with hemorrhage	ICD-9-CM	Diagnosis
532.00	Acute duodenal ulcer with hemorrhage, without mention of obstruction	ICD-9-CM	Diagnosis
532.01	Acute duodenal ulcer with hemorrhage and obstruction	ICD-9-CM	Diagnosis
532.1	Acute duodenal ulcer with perforation	ICD-9-CM	Diagnosis
532.10	Acute duodenal ulcer with perforation, without mention of obstruction	ICD-9-CM	Diagnosis
532.11	Acute duodenal ulcer with perforation and obstruction	ICD-9-CM	Diagnosis
532.2	Acute duodenal ulcer with hemorrhage and perforation	ICD-9-CM	Diagnosis
532.20	Acute duodenal ulcer with hemorrhage and perforation, without mention of obstruction	ICD-9-CM	Diagnosis
532.21	Acute duodenal ulcer with hemorrhage, perforation, and obstruction	ICD-9-CM	Diagnosis
532.3	Acute duodenal ulcer without mention of hemorrhage or perforation	ICD-9-CM	Diagnosis
532.30	Acute duodenal ulcer without mention of hemorrhage, perforation, or obstruction	ICD-9-CM	Diagnosis
532.31	Acute duodenal ulcer without mention of hemorrhage or perforation, with obstruction	ICD-9-CM	Diagnosis
532.4	Chronic or unspecified duodenal ulcer with hemorrhage	ICD-9-CM	Diagnosis



		_	_
Code	Description	Code Type	Code Category
532.40	Duodenal ulcer, chronic or unspecified, with hemorrhage, without mention of obstruction	ICD-9-CM	Diagnosis
532.41	Chronic or unspecified duodenal ulcer with hemorrhage and obstruction	ICD-9-CM	Diagnosis
532.41	Chronic or unspecified duodenal ulcer with perforation	ICD-9-CM	Diagnosis
532.50	Chronic or unspecified duodenal ulcer with perforation, without mention of obstruction	ICD-9-CM	Diagnosis
552.50	chronic of unspecified duodenal dicer with perforation, without mention of obstruction		Diagnosis
532.51	Chronic or unspecified duodenal ulcer with perforation and obstruction	ICD-9-CM	Diagnosis
532.6	Chronic or unspecified duodenal ulcer with hemorrhage and perforation	ICD-9-CM	Diagnosis
532.60	Chronic or unspecified duodenal ulcer with hemorrhage and perforation, without mention	ICD-9-CM	Diagnosis
	of obstruction		
532.61	Chronic or unspecified duodenal ulcer with hemorrhage, perforation, and obstruction	ICD-9-CM	Diagnosis
532.7	Chronic duodenal ulcer without mention of hemorrhage or perforation	ICD-9-CM	Diagnosis
532.70	Chronic duodenal ulcer without mention of hemorrhage, perforation, or obstruction	ICD-9-CM	Diagnosis
532.71	Chronic duodenal ulcer without mention of hemorrhage or perforation, with obstruction	ICD-9-CM	Diagnosis
552.71	chronie dubuenar dieer without mention of nemornage of perioration, with obstruction		Diagnosis
533.0	Acute peptic ulcer, unspecified site, with hemorrhage	ICD-9-CM	Diagnosis
533.00	Acute peptic ulcer, unspecified site, with hemorrhage, without mention of obstruction	ICD-9-CM	Diagnosis
			U
533.01	Acute peptic ulcer, unspecified site, with hemorrhage and obstruction	ICD-9-CM	Diagnosis
533.1	Acute peptic ulcer, unspecified site, with perforation	ICD-9-CM	Diagnosis
533.10	Acute peptic ulcer, unspecified site, with perforation, without mention of obstruction	ICD-9-CM	Diagnosis
533.11	Acute peptic ulcer, unspecified site, with perforation and obstruction	ICD-9-CM	Diagnosis
533.2	Acute peptic ulcer, unspecified site, with hemorrhage and perforation	ICD-9-CM	Diagnosis
533.20	Acute peptic ulcer, unspecified site, with hemorrhage and perforation, without mention of	ICD-9-CM	Diagnosis
522.24	obstruction		Dia ana sia
533.21	Acute peptic ulcer, unspecified site, with hemorrhage, perforation, and obstruction	ICD-9-CM	Diagnosis
533.3	Acute peptic ulcer, unspecified site, without mention of hemorrhage and perforation	ICD-9-CM	Diagnosis
555.5	Acute peptic dicer, dispecticed site, without mention of hemorrhage and perforation		Diagnosis
533.30	Acute peptic ulcer, unspecified site, without mention of hemorrhage, perforation, or	ICD-9-CM	Diagnosis
	obstruction		
533.31	Acute peptic ulcer, unspecified site, without mention of hemorrhage and perforation, with	ICD-9-CM	Diagnosis
	obstruction		-
533.4	Chronic or unspecified peptic ulcer, unspecified site, with hemorrhage	ICD-9-CM	Diagnosis
533.40	Chronic or unspecified peptic ulcer, unspecified site, with hemorrhage, without mention of	ICD-9-CM	Diagnosis
	obstruction		
533.41	Chronic or unspecified peptic ulcer, unspecified site, with hemorrhage and obstruction	ICD-9-CM	Diagnosis
F22 F			D
533.5	Chronic or unspecified peptic ulcer, unspecified site, with perforation	ICD-9-CM	Diagnosis
533.50	Chronic or unspecified peptic ulcer, unspecified site, with perforation, without mention of	ICD-9-CM	Diagnosis
E22 E1	obstruction		Diagnosic
533.51	Chronic or unspecified peptic ulcer, unspecified site, with perforation and obstruction	ICD-9-CM	Diagnosis
533.6	Chronic or unspecified peptic ulcer, unspecified site, with hemorrhage and perforation	ICD-9-CM	Diagnosis



Code	Description	Code Type	Code Category
533.60	Chronic or unspecified peptic ulcer, unspecified site, with hemorrhage and perforation,	ICD-9-CM	Diagnosis
	without mention of obstruction		
533.61	Chronic or unspecified peptic ulcer, unspecified site, with hemorrhage, perforation, and	ICD-9-CM	Diagnosis
	obstruction		
533.7	Chronic peptic ulcer, unspecified site, without mention of hemorrhage or perforation	ICD-9-CM	Diagnosis
533.70	Chronic peptic ulcer, unspecified site, without mention of hemorrhage, perforation, or	ICD-9-CM	Diagnosis
	obstruction		
533.71	Chronic peptic ulcer of unspecified site without mention of hemorrhage or perforation,	ICD-9-CM	Diagnosis
	with obstruction		
534.0	Acute gastrojejunal ulcer with hemorrhage	ICD-9-CM	Diagnosis
534.00	Acute gastrojejunal ulcer with hemorrhage, without mention of obstruction	ICD-9-CM	Diagnosis
534.01	Acute gastrojejunal ulcer, with hemorrhage and obstruction	ICD-9-CM	Diagnosis
534.1	Acute gastrojejunal ulcer with perforation	ICD-9-CM	Diagnosis
534.10	Acute gastrojejunal ulcer with perforation, without mention of obstruction	ICD-9-CM	Diagnosis
534.11	Acute gastrojejunal ulcer with perforation and obstruction	ICD-9-CM	Diagnosis
534.2	Acute gastrojejunal ulcer with hemorrhage and perforation	ICD-9-CM	Diagnosis
534.20	Acute gastrojejunal ulcer with hemorrhage and perforation, without mention of	ICD-9-CM	Diagnosis
	obstruction		
534.21	Acute gastrojejunal ulcer with hemorrhage, perforation, and obstruction	ICD-9-CM	Diagnosis
534.3	Acute gastrojejunal ulcer without mention of hemorrhage or perforation	ICD-9-CM	Diagnosis
534.30	Acute gastrojejunal ulcer without mention of hemorrhage, perforation, or obstruction	ICD-9-CM	Diagnosis
534.31	Acute gastrojejunal ulcer without mention of hemorrhage or perforation, with obstruction	ICD-9-CM	Diagnosis
534.4	Chronic or unspecified gastrojejunal ulcer with hemorrhage	ICD-9-CM	Diagnosis
534.40	Chronic or unspecified gastrojejunal ulcer with hemorrhage, without mention of	ICD-9-CM	Diagnosis
	obstruction		
534.41	Chronic or unspecified gastrojejunal ulcer, with hemorrhage and obstruction	ICD-9-CM	Diagnosis
534.5	Chronic or unspecified gastrojejunal ulcer with perforation	ICD-9-CM	Diagnosis
534.50	Chronic or unspecified gastrojejunal ulcer with perforation, without mention of obstruction	ICD-9-CM	Diagnosis
534.51	Chronic or unspecified gastrojejunal ulcer with perforation and obstruction	ICD-9-CM	Diagnosis
534.6	Chronic or unspecified gastrojejunal ulcer with hemorrhage and perforation	ICD-9-CM	Diagnosis
534.60	Chronic or unspecified gastrojejunal ulcer with hemorrhage and perforation, without	ICD-9-CM	Diagnosis
	mention of obstruction		-
534.61	Chronic or unspecified gastrojejunal ulcer with hemorrhage, perforation, and obstruction	ICD-9-CM	Diagnosis
534.7	Chronic gastrojejunal ulcer without mention of hemorrhage or perforation	ICD-9-CM	Diagnosis
534.70	Chronic gastrojejunal ulcer without mention of hemorrhage, perforation, or obstruction	ICD-9-CM	Diagnosis
534.71	Chronic gastrojejunal ulcer without mention of hemorrhage or perforation, with	ICD-9-CM	Diagnosis
	obstruction		
K25.0	Acute gastric ulcer with hemorrhage	ICD-10-CM	Diagnosis
K25.1	Acute gastric ulcer with perforation	ICD-10-CM	Diagnosis
K25.2	Acute gastric ulcer with both hemorrhage and perforation	ICD-10-CM	Diagnosis
K25.3	Acute gastric ulcer without hemorrhage or perforation	ICD-10-CM	Diagnosis
K25.4	Chronic or unspecified gastric ulcer with hemorrhage	ICD-10-CM	Diagnosis



Code	Description	Code Type	Code Category
K25.5	Chronic or unspecified gastric ulcer with perforation	ICD-10-CM	Diagnosis
K25.6	Chronic or unspecified gastric ulcer with both hemorrhage and perforation	ICD-10-CM	Diagnosis
K25.7	Chronic gastric ulcer without hemorrhage or perforation	ICD-10-CM	Diagnosis
K26.0	Acute duodenal ulcer with hemorrhage	ICD-10-CM	Diagnosis
K26.1	Acute duodenal ulcer with perforation	ICD-10-CM	Diagnosis
K26.2	Acute duodenal ulcer with both hemorrhage and perforation	ICD-10-CM	Diagnosis
K26.3	Acute duodenal ulcer without hemorrhage or perforation	ICD-10-CM	Diagnosis
K26.4	Chronic or unspecified duodenal ulcer with hemorrhage	ICD-10-CM	Diagnosis
K26.5	Chronic or unspecified duodenal ulcer with perforation	ICD-10-CM	Diagnosis
K26.6	Chronic or unspecified duodenal ulcer with both hemorrhage and perforation	ICD-10-CM	Diagnosis
K26.7	Chronic duodenal ulcer without hemorrhage or perforation	ICD-10-CM	Diagnosis
K27.0	Acute peptic ulcer, site unspecified, with hemorrhage	ICD-10-CM	Diagnosis
K27.1	Acute peptic ulcer, site unspecified, with perforation	ICD-10-CM	Diagnosis
K27.2	Acute peptic ulcer, site unspecified, with both hemorrhage and perforation	ICD-10-CM	Diagnosis
K27.3	Acute peptic ulcer, site unspecified, without hemorrhage or perforation	ICD-10-CM	Diagnosis
K27.4	Chronic or unspecified peptic ulcer, site unspecified, with hemorrhage	ICD-10-CM	Diagnosis
K27.5	Chronic or unspecified peptic ulcer, site unspecified, with perforation	ICD-10-CM	Diagnosis
K27.6	Chronic or unspecified peptic ulcer, site unspecified, with both hemorrhage and	ICD-10-CM	Diagnosis
	perforation		
K27.7	Chronic peptic ulcer, site unspecified, without hemorrhage or perforation	ICD-10-CM	Diagnosis
K28.0	Acute gastrojejunal ulcer with hemorrhage	ICD-10-CM	Diagnosis
K28.1	Acute gastrojejunal ulcer with perforation	ICD-10-CM	Diagnosis
K28.2	Acute gastrojejunal ulcer with both hemorrhage and perforation	ICD-10-CM	Diagnosis
K28.3	Acute gastrojejunal ulcer without hemorrhage or perforation	ICD-10-CM	Diagnosis
K28.4	Chronic or unspecified gastrojejunal ulcer with hemorrhage	ICD-10-CM	Diagnosis
K28.5	Chronic or unspecified gastrojejunal ulcer with perforation	ICD-10-CM	Diagnosis
K28.6	Chronic or unspecified gastrojejunal ulcer with both hemorrhage and perforation	ICD-10-CM	Diagnosis
K28.7	Chronic gastrojejunal ulcer without hemorrhage or perforation	ICD-10-CM	Diagnosis
K56.699	Other intestinal obstruction unspecified as to partial versus complete obstruction	ICD-10-CM	Diagnosis
44.4	Control of hemorrhage and suture of ulcer of stomach or duodenum	ICD-9-CM	Procedure
44.40	Suture of peptic ulcer, not otherwise specified	ICD-9-CM	Procedure
44.41	Suture of gastric ulcer site	ICD-9-CM	Procedure
44.42	Suture of duodenal ulcer site	ICD-9-CM	Procedure
	Repair Stomach, Open Approach	ICD-10-PCS	Procedure
0DQ63ZZ	Repair Stomach, Percutaneous Approach	ICD-10-PCS	Procedure
0DQ64ZZ	Repair Stomach, Percutaneous Endoscopic Approach	ICD-10-PCS	Procedure
0DQ67ZZ	Repair Stomach, Via Natural or Artificial Opening	ICD-10-PCS	Procedure
0DQ68ZZ	Repair Stomach, Via Natural or Artificial Opening Endoscopic	ICD-10-PCS	Procedure
0DQ90ZZ	Repair Duodenum, Open Approach	ICD-10-PCS	Procedure
0DQ93ZZ	Repair Duodenum, Percutaneous Approach	ICD-10-PCS	Procedure
0DQ94ZZ	Repair Duodenum, Percutaneous Endoscopic Approach	ICD-10-PCS	Procedure
0DQ97ZZ		ICD-10-PCS	
0DQ98ZZ	Repair Duodenum, Via Natural or Artificial Opening Endoscopic	ICD-10-PCS	Procedure
	Smoking		2
305.1	Nondependent tobacco use disorder	ICD-9-CM	Diagnosis
989.84	Toxic effect of tobacco	ICD-9-CM	Diagnosis
V15.82	Personal history of tobacco use, presenting hazards to health	ICD-9-CM	Diagnosis

V15.82	Personal history of tobacco use, presenting hazards to health
--------	---



F17.200 Nicotine dependence, unspecified, uncomplicated ICD-10-CM Diagnosis F17.201 Nicotine dependence, cigarettes, uncomplicated ICD-10-CM Diagnosis F17.211 Nicotine dependence, cigarettes, in remission ICD-10-CM Diagnosis F17.212 Nicotine dependence, chewing tobacco, uncomplicated ICD-10-CM Diagnosis F17.212 Nicotine dependence, chewing tobacco, uncomplicated ICD-10-CM Diagnosis F17.212 Nicotine dependence, other tobacco product, uncomplicated ICD-10-CM Diagnosis F17.291 Nicotine dependence, other tobacco product, uncomplicated ICD-10-CM Diagnosis F15.212.17 Toxic effect of chewing tobacco, accidental (unintentional), initial encounter ICD-10-CM Diagnosis F15.212.17 Toxic effect of tobacco cigarettes, accidental (unintentional), initial encounter ICD-10-CM Diagnosis F15.22.21 Toxic effect of tobacco cigarettes, ascultermined, initial encounter ICD-10-CM Diagnosis F15.22.21 Toxic effect of tobacco cigarettes, asculter, initial encounter ICD-10-CM Diagnosis F15.22.24 Toxic effect of other tobacco and nicotine, accidental (unintentional), initial encounter ICD-10-CM Diagnosis	Code	Description	Code Type	Code Category
F17.201Nicotine dependence, unspecified, in remissionICD-10-CMDiagnosisF17.211Nicotine dependence, cigarettes, in remissionICD-10-CMDiagnosisF17.220Nicotine dependence, cigarettes, in remissionICD-10-CMDiagnosisF17.221Nicotine dependence, chewing tobacco, un complicatedICD-10-CMDiagnosisF17.220Nicotine dependence, chewing tobacco, un complicatedICD-10-CMDiagnosisF17.290Nicotine dependence, other tobacco product, uncomplicatedICD-10-CMDiagnosisF17.291Nicotine dependence, other tobacco product, uncomplicatedICD-10-CMDiagnosisF52.21AToxic effect of chewing tobacco, accidental (unintentional), initial encounterICD-10-CMDiagnosisF52.21AToxic effect of tobacco cigarettes, accidental (unintentional), initial encounterICD-10-CMDiagnosisF52.22AToxic effect of tobacco cigarettes, accidental (unintentional), initial encounterICD-10-CMDiagnosisF52.22AToxic effect of tobacco cigarettes, undetermined, initial encounterICD-10-CMDiagnosisF52.22AToxic effect of tobacco cigarettes, undetermined, initial encounterICD-10-CMDiagnosisF52.23AToxic effect of tobacco cigarettes, assault, initial encounterICD-10-CMDiagnosisF52.24AToxic effect of other tobacco and nicotine, accidental (unintentional), initial encounterICD-10-CMDiagnosisF52.24AToxic effect of other tobacco and nicotine, assault, initial encounterICD-10-CMDiagnosisF52.24AToxic effect of				
F17.210Nicotine dependence, cigarettes, un complicatedICD-10-CMDiagnosisF17.221Nicotine dependence, chewing tobacco, un complicatedICD-10-CMDiagnosisF17.221Nicotine dependence, chewing tobacco, in remissionICD-10-CMDiagnosisF17.221Nicotine dependence, chewing tobacco, in remissionICD-10-CMDiagnosisF17.221Nicotine dependence, other tobacco product, in remissionICD-10-CMDiagnosisF17.221Nicotine dependence, other tobacco product, un complicatedICD-10-CMDiagnosisF52.212Toxic effect of chewing tobacco, intentional self-harm, initial encounterICD-10-CMDiagnosisF52.213Toxic effect of tobacco cigarettes, accidental (unintentional), initial encounterICD-10-CMDiagnosisF52.224Toxic effect of tobacco cigarettes, intentional self-harm, initial encounterICD-10-CMDiagnosisF52.224Toxic effect of tobacco cigarettes, intentional self-harm, initial encounterICD-10-CMDiagnosisF52.224Toxic effect of tobacco cigarettes, undetermined, initial encounterICD-10-CMDiagnosisF52.224Toxic effect of other tobacco and nicotine, assautt, initial encounterICD-10-CMDiagnosisF52.234Toxic effect of other tobacco and nicotine, assautt, initial encounterICD-10-CMDiagnosisF52.234Toxic effect of other tobacco and nicotine, assautt, initial encounterICD-10-CMDiagnosisF52.234Toxic effect of other tobacco and nicotine, assautt, initial encounterICD-10-CMDiagnosisF52.234 <t< td=""><td>F17.201</td><td></td><td></td><td>-</td></t<>	F17.201			-
F17.220Nicotine dependence, chewing tobacco, uncomplicatedICD-10-CMDiagnosisF17.221Nicotine dependence, other tobacco product, uncomplicatedICD-10-CMDiagnosisF17.230Nicotine dependence, other tobacco product, in remissionICD-10-CMDiagnosisF17.241Nicotine dependence, other tobacco product, in remissionICD-10-CMDiagnosisF17.252Nicotine dependence, other tobacco product, in remissionICD-10-CMDiagnosisF15.211AToxic effect of chewing tobacco, accidental (unintentional), initial encounterICD-10-CMDiagnosisF15.212AToxic effect of tobacco cigarettes, accidental (unintentional), initial encounterICD-10-CMDiagnosisF15.221AToxic effect of tobacco cigarettes, assault, initial encounterICD-10-CMDiagnosisF15.222AToxic effect of tobacco cigarettes, assault, initial encounterICD-10-CMDiagnosisF15.221AToxic effect of tobacco cigarettes, assault, initial encounterICD-10-CMDiagnosisF15.222AToxic effect of tobacco and nicotine, accidental (unintentional), initial encounterICD-10-CMDiagnosisF15.223AToxic effect of other tobacco and nicotine, undetermined, initial encounterICD-10-CMDiagnosisF15.224AToxic effect of other tobacco and nicotine, sassault, initial encounterICD-10-CMDiagnosisF15.224AToxic effect of other tobacco and nicotine, sassault, initial encounterICD-10-CMDiagnosisF15.224AToxic effect of other tobacco and nicotine, sassault, initial encounterICD-10-CMDiagn	F17.210		ICD-10-CM	-
F17.221Nicotine dependence, chewing tobacco, in remissionICD-10-CMDiagnosisF17.290Nicotine dependence, other tobacco product, un remissionICD-10-CMDiagnosisF17.291Nicotine dependence, other tobacco, accidental (unintentional), initial encounterICD-10-CMDiagnosisF65.212AToxic effect of chewing tobacco, accidental (unintentional), initial encounterICD-10-CMDiagnosisF65.213AToxic effect of chewing tobacco, accidental (unintentional), initial encounterICD-10-CMDiagnosisF65.214AToxic effect of chewing tobacco, undetermined, initial encounterICD-10-CMDiagnosisF65.224AToxic effect of tobacco cigarettes, acidental (unintentional), initial encounterICD-10-CMDiagnosisF65.224AToxic effect of tobacco cigarettes, acidental (unintentional), initial encounterICD-10-CMDiagnosisF65.224AToxic effect of obacco cigarettes, undetermined, initial encounterICD-10-CMDiagnosisF65.224AToxic effect of other tobacco and nicotine, intentional self-harm, initial encounterICD-10-CMDiagnosisF65.294AToxic effect of other tobacco and nicotine, assault, initial encounterICD-10-CMDiagnosisF65.294AToxic effect of other tobacco and nicotine, undetermined, initial encounterICD-10-CMDiagnosisF65.294AToxic effect of other tobacco and nicotine, undetermined, initial encounterICD-10-CMDiagnosisF65.294AToxic effect of other tobacco and nicotine, undetermined, initial encounterICD-10-CMDiagnosisF65.294AToxic effe	F17.211	Nicotine dependence, cigarettes, in remission	ICD-10-CM	-
F17.290Nicotine dependence, other tobacco product, uncomplicatedICD-10-CMDiagnosisF17.291Nicotine dependence, other tobacco, accidental (unintentional), initial encounterICD-10-CMDiagnosisF65.212AToxic effect of chewing tobacco, accidental (unintentional), initial encounterICD-10-CMDiagnosisF65.212AToxic effect of chewing tobacco, assult, initial encounterICD-10-CMDiagnosisF65.212AToxic effect of tobacco cigarettes, accidental (unintentional), initial encounterICD-10-CMDiagnosisF65.221AToxic effect of tobacco cigarettes, inentional self-harm, initial encounterICD-10-CMDiagnosisF65.222AToxic effect of tobacco cigarettes, undetermined, initial encounterICD-10-CMDiagnosisF65.224AToxic effect of tobacco cigarettes, undetermined, initial encounterICD-10-CMDiagnosisF65.224AToxic effect of other tobacco and nicotine, intentional self-harm, initial encounterICD-10-CMDiagnosisF65.224AToxic effect of other tobacco and nicotine, accidental (unintentional), initial encounterICD-10-CMDiagnosisF65.294AToxic effect of other tobacco and nicotine, undetermined, initial encounterICD-10-CMDiagnosisF65.294AToxic effect of other tobacco and nicotine, undetermined, initial encounterICD-10-CMDiagnosisF65.294AToxic effect of other tobacco and nicotine, undetermined, initial encounterICD-10-CMDiagnosisF65.294AToxic effect of other tobacco and nicotine, undetermined, initial encounterICD-10-CMDiagnosisF	F17.220	Nicotine dependence, chewing tobacco, uncomplicated	ICD-10-CM	Diagnosis
F17.291Nicotine dependence, other tobacco product, in remissionICD-10-CMDiagnosisT65.212AToxic effect of chewing tobacco, accidental (unintentional), initial encounterICD-10-CMDiagnosisT65.212AToxic effect of chewing tobacco, undetermined, initial encounterICD-10-CMDiagnosisT65.212AToxic effect of chewing tobacco, undetermined, initial encounterICD-10-CMDiagnosisT65.212AToxic effect of tobacco cigarettes, accidental (unintentional), initial encounterICD-10-CMDiagnosisT65.222AToxic effect of tobacco cigarettes, accidental (unintentional), initial encounterICD-10-CMDiagnosisT65.222AToxic effect of tobacco cigarettes, undetermined, initial encounterICD-10-CMDiagnosisT65.223AToxic effect of other tobacco and nicotine, accidental (unintentional), initial encounterICD-10-CMDiagnosisT65.293AToxic effect of other tobacco and nicotine, undetermined, initial encounterICD-10-CMDiagnosisT65.293AToxic effect of other tobacco and nicotine, undetermined, initial encounterICD-10-CMDiagnosisT65.293AToxic effect of other tobacco and nicotine, undetermined, initial encounterICD-10-CMDiagnosisT65.293AToxic effect of other tobacco and nicotine, undetermined, initial encounterICD-10-CMDiagnosisT65.294AToxic effect of other tobacco and nicotine, undetermined, initial encounterICD-10-CMDiagnosisT65.294AToxic effect of other tobacco and nicotine, undetermined, initial encounterICD-10-CMDiagnosisT65.294	F17.221	Nicotine dependence, chewing tobacco, in remission	ICD-10-CM	Diagnosis
T65.211AToxic effect of chewing tobacco, accidental (unintentional), initial encounterICD-10-CMDiagnosisT65.212AToxic effect of chewing tobacco, assuit, initial encounterICD-10-CMDiagnosisT65.212AToxic effect of chewing tobacco, assuit, initial encounterICD-10-CMDiagnosisT65.212AToxic effect of tobacco cigarettes, accidental (unintentional), initial encounterICD-10-CMDiagnosisT65.221AToxic effect of tobacco cigarettes, accidental (unintentional), initial encounterICD-10-CMDiagnosisT65.222AToxic effect of tobacco cigarettes, intentional self-harm, initial encounterICD-10-CMDiagnosisT65.224AToxic effect of tobacco cigarettes, undetermined, initial encounterICD-10-CMDiagnosisT65.224AToxic effect of other tobacco and nicotine, accidental (unintentional), initial encounterICD-10-CMDiagnosisT65.293AToxic effect of other tobacco and nicotine, assault, initial encounterICD-10-CMDiagnosisT65.293AToxic effect of other tobacco and nicotine, assault, initial encounterICD-10-CMDiagnosisT65.293AToxic effect of other tobacco and nicotine, undetermined, initial encounterICD-10-CMDiagnosisT65.293AToxic effect of other tobacco and nicotine, assault, initial encounterICD-10-CMDiagnosisT65.293AToxic effect of other tobacco and nicotine, assault, initial encounterICD-10-CMDiagnosisT65.293AToxic effect of other tobacco and nicotine, undetermined, initial encounterICD-10-CMDiagnosisT65.293AT	F17.290	Nicotine dependence, other tobacco product, uncomplicated	ICD-10-CM	Diagnosis
165.212AToxic effect of chewing tobacco, assault, initial encounterICD-10-CMDiagnosis165.213AToxic effect of chewing tobacco, assault, initial encounterICD-10-CMDiagnosis165.214AToxic effect of tobacco cigarettes, accidental (unintentional), initial encounterICD-10-CMDiagnosis165.222AToxic effect of tobacco cigarettes, accidental (unintentional), initial encounterICD-10-CMDiagnosis165.223AToxic effect of tobacco cigarettes, assault, initial encounterICD-10-CMDiagnosis165.224AToxic effect of tobacco cigarettes, undetermined, initial encounterICD-10-CMDiagnosis165.231AToxic effect of other tobacco and nicotine, accidental (unintentional), initial encounterICD-10-CMDiagnosis165.292AToxic effect of other tobacco and nicotine, undetermined, initial encounterICD-10-CMDiagnosis165.293AToxic effect of other tobacco and nicotine, undetermined, initial encounterICD-10-CMDiagnosis165.294AToxic effect of other tobacco and nicotine, undetermined, initial encounterICD-10-CMDiagnosis165.294AToxic effect of other tobacco and nicotine, undetermined, initial encounterICD-10-CMDiagnosis165.294AToxic effect of other cobacco and nicotine, undetermined, initial encounterICD-10-CMDiagnosis165.294AToxic effect of other tobacco use consaling visit; intermediate, greater than 3 minutesICD-10-CMDiagnosis165.294AToxic effect of other cobacco use consaling visit; intermediate, greater than 3 minutesICD-10-CMDiagnosis </td <td>F17.291</td> <td>Nicotine dependence, other tobacco product, in remission</td> <td>ICD-10-CM</td> <td>Diagnosis</td>	F17.291	Nicotine dependence, other tobacco product, in remission	ICD-10-CM	Diagnosis
T65.213AToxic effect of chewing tobacco, assault, initial encounterICD-10-CMDiagnosisT65.214AToxic effect of tobacco cigarettes, acidental (unintentional), initial encounterICD-10-CMDiagnosisT65.222AToxic effect of tobacco cigarettes, acidental (unintentional), initial encounterICD-10-CMDiagnosisT65.222AToxic effect of tobacco cigarettes, intentional self-harm, initial encounterICD-10-CMDiagnosisT65.223AToxic effect of tobacco cigarettes, undetermined, initial encounterICD-10-CMDiagnosisT65.291AToxic effect of other tobacco and nicotine, accidental (unintentional), initial encounterICD-10-CMDiagnosisT65.292AToxic effect of other tobacco and nicotine, assault, initial encounterICD-10-CMDiagnosisT65.293AToxic effect of other tobacco and nicotine, undetermined, initial encounterICD-10-CMDiagnosisT65.294AToxic effect of other tobacco and nicotine, undetermined, initial encounterICD-10-CMDiagnosisT65.294AToxic effect of other tobacco and nicotine, undetermined, initial encounterICD-10-CMDiagnosisT65.294AToxic effect of other tobacco use cessation counseling visit; intensive, greater than 3 minutesCPT-4Procedure99406Smoking and tobacco use cessation counseling visit for the asymptomatic patient;HCPCSProcedure1020Smoking and tobacco use cessation counseling visit for the asymptomatic patient;HCPCSProcedure10310Smoking and tobacco use cessation counseling visit intensive, greater than 3 minutes, uo to 10 minutes	T65.211A	Toxic effect of chewing tobacco, accidental (unintentional), initial encounter	ICD-10-CM	Diagnosis
T65.214AToxic effect of chewing tobacco, undetermined, initial encounterICD-10-CMDiagnosisT65.221AToxic effect of tobacco cigarettes, accidental (unintentional), initial encounterICD-10-CMDiagnosisT65.222AToxic effect of tobacco cigarettes, intentionals elf-harm, initial encounterICD-10-CMDiagnosisT65.224AToxic effect of tobacco cigarettes, undetermined, initial encounterICD-10-CMDiagnosisT65.224AToxic effect of other tobacco and nicotine, intentional self-harm, initial encounterICD-10-CMDiagnosisT65.292AToxic effect of other tobacco and nicotine, intentional self-harm, initial encounterICD-10-CMDiagnosisT65.292AToxic effect of other tobacco and nicotine, undetermined, initial encounterICD-10-CMDiagnosisT65.293AToxic effect of other tobacco and nicotine, undetermined, initial encounterICD-10-CMDiagnosisT65.293AToxic effect of other tobacco and nicotine, undetermined, initial encounterICD-10-CMDiagnosisT65.293AToxic effect of other tobacco and nicotine, undetermined, initial encounterICD-10-CMDiagnosis99406Smoking and tobacco use cessation counseling visit, intermediate, greater than 3 minutesICD-10-CMDiagnosis99407Smoking and tobacco cessation counseling visit for the asymptomatic patient; intensive, greater than 10 minutesCPT-4Procedure99407Smoking and tobacco cessation counseling visit, intermediate, greater than 3 minutes, up to 10 minutesHCPCSProcedure99407Smoking and tobacco cessation counseling visit, inten	T65.212A	Toxic effect of chewing tobacco, intentional self-harm, initial encounter	ICD-10-CM	Diagnosis
T65.221AToxic effect of tobacco cigarettes, accidental (unintentional), initial encounterICD-10-CMDiagnosisT65.222AToxic effect of tobacco cigarettes, intentional self-harm, initial encounterICD-10-CMDiagnosisT65.224AToxic effect of tobacco cigarettes, sundetermined, initial encounterICD-10-CMDiagnosisT65.223AToxic effect of tobacco cigarettes, undetermined, initial encounterICD-10-CMDiagnosisT65.291AToxic effect of other tobacco and nicotine, accidental (unintentional), initial encounterICD-10-CMDiagnosisT65.292AToxic effect of other tobacco and nicotine, undetermined, initial encounterICD-10-CMDiagnosisT65.293AToxic effect of other tobacco and nicotine, undetermined, initial encounterICD-10-CMDiagnosisT65.293PPersonal history of nicotine dependenceICD-10-CMDiagnosisICD-10-CM99407Smoking and tobacco use cessation counseling visit; intensive, greater than 3 minutesCPT-4Procedure99407Smoking and tobacco cessation counseling visit for the asymptomatic patient; intensive, greater than 3 minutes, up to 10 minutesCPT-4Procedure1230tobacco conseling risit for the asymptomatic patient; intensive, greater than 3 minutes, up to 10 minutesHCPCSProcedure1320tobacco conseling risit for the asymptomatic patient; intensive, greater than 3 minutes, up to 10 minutesHCPCSProcedure1320tobacco conseling risit for the asymptomatic patient; intensive, greater than 3 minutes, up to 10 minutesHCPCSProcedure1320tobacco conselin	T65.213A	Toxic effect of chewing tobacco, assault, initial encounter	ICD-10-CM	Diagnosis
T65.222AToxic effect of tobacco cigarettes, intentional self-harm, initial encounterICD-10-CMDiagnosisT65.222AToxic effect of tobacco cigarettes, assault, initial encounterICD-10-CMDiagnosisT65.223AToxic effect of tobacco cigarettes, undetermined, initial encounterICD-10-CMDiagnosisT65.291AToxic effect of other tobacco and nicotine, accidental (unitentional), initial encounterICD-10-CMDiagnosisT65.292AToxic effect of other tobacco and nicotine, intentional self-harm, initial encounterICD-10-CMDiagnosisT65.293AToxic effect of other tobacco and nicotine, undetermined, initial encounterICD-10-CMDiagnosisT65.293AToxic effect of other tobacco and nicotine, undetermined, initial encounterICD-10-CMDiagnosisT65.293AToxic effect of other tobacco and nicotine, undetermined, initial encounterICD-10-CMDiagnosisT65.293AToxic effect of other tobacco and nicotine, undetermined, initial encounterICD-10-CMDiagnosisT65.293AToxic effect of other tobacco and nicotine, undetermined, initial encounterICD-10-CMDiagnosis287.891Personal history of nicotine dependenceICD-10-CMDiagnosisDiagnosis99406Smoking and tobacco cessation counseling visit; internediate, greater than 3 minutesCPT-4Procedure99407Smoking and tobacco cessation counseling visit for the asymptomatic patient; intensive, greater than 10 minutesProcedureC9801Smoking and tobacco use cessation counseling visit; intermediate, greater than 3 minutes, up to 10 minutesHCP		-	ICD-10-CM	
T65.223AToxic effect of tobacco cigarettes, assault, initial encounterICD-10-CMDiagnosisT65.224AToxic effect of tobacco cigarettes, undetermined, initial encounterICD-10-CMDiagnosisT65.221AToxic effect of other tobacco and nicotine, accidental (unintentional), initial encounterICD-10-CMDiagnosisT65.292AToxic effect of other tobacco and nicotine, intentional self-harm, initial encounterICD-10-CMDiagnosisT65.293AToxic effect of other tobacco and nicotine, undetermined, initial encounterICD-10-CMDiagnosisT65.294AToxic effect of other tobacco and nicotine, undetermined, initial encounterICD-10-CMDiagnosisT65.294AToxic effect of other tobacco and nicotine, undetermined, initial encounterICD-10-CMDiagnosisT65.294AToxic effect of other tobacco and nicotine, undetermined, initial encounterICD-10-CMDiagnosisT65.294AToxic effect of other tobacco and nicotine, undetermined, initial encounterICD-10-CMDiagnosis765.294AToxic effect of other tobacco and nicotine, undetermined, initial encounterICD-10-CMDiagnosis765.294AToxic effect of other tobacco and nicotine, undetermined, initial encounterICD-10-CMDiagnosis765.294AToxic effect of and tobacco use cessation counseling visit; intermediate, greater than 3 minutesProcedure99407Smoking and tobacco cessation counseling visit for the asymptomatic patient; intensive, greater than 10 minutesProcedure79802Smoking and tobacco use cessation counseling visit; intermediate, greater than 3 minutes, up to 10				
T65.224AToxic effect of tobacco digarettes, undetermined, initial encounterICD-10-CMDiagnosisT65.291AToxic effect of other tobacco and nicotine, accidental (unintentional), initial encounterICD-10-CMDiagnosisT65.292AToxic effect of other tobacco and nicotine, intentional self-harm, initial encounterICD-10-CMDiagnosisT65.292AToxic effect of other tobacco and nicotine, undetermined, initial encounterICD-10-CMDiagnosisT65.292AToxic effect of other tobacco and nicotine, undetermined, initial encounterICD-10-CMDiagnosisT65.292AToxic effect of other tobacco and nicotine, undetermined, initial encounterICD-10-CMDiagnosisT65.292AToxic effect of other tobacco and nicotine, undetermined, initial encounterICD-10-CMDiagnosisT65.293AToxic effect of other tobacco and nicotine, undetermined, initial encounterICD-10-CMDiagnosisT65.294AToxic effect of other tobacco and nicotine, undetermined, initial encounterICD-10-CMDiagnosisT65.294AToxic effect of other tobacco and nicotine, undetermined, initial encounterICD-10-CMDiagnosis287.891Personal history of nicotine dependenceICD-10-CMDiagnosisICD-10-CM99406Smoking and tobacco use cessation counseling visit; intermediate, greater than 3 minutesCPT-4Procedure99407Smoking and tobacco cessation counseling visit for the asymptomatic patient; intensive, greater than 10 minutesHCPCSProcedure12320tobacco counseling for the courtol and prevention of oral diseaseHCPCS <td< td=""><td></td><td>-</td><td></td><td>-</td></td<>		-		-
T65.291AToxic effect of other tobacco and nicotine, accidental (unintentional), initial encounterICD-10-CMDiagnosisT65.292AToxic effect of other tobacco and nicotine, intentional self-harm, initial encounterICD-10-CMDiagnosisT65.293AToxic effect of other tobacco and nicotine, assault, initial encounterICD-10-CMDiagnosisT65.294AToxic effect of other tobacco and nicotine, undetermined, initial encounterICD-10-CMDiagnosisT65.294AToxic effect of other tobacco and nicotine, undetermined, initial encounterICD-10-CMDiagnosisT65.294AToxic effect of other tobacco and nicotine, undetermined, initial encounterICD-10-CMDiagnosisT65.294AToxic effect of other tobacco and nicotine, undetermined, initial encounterICD-10-CMDiagnosisT65.294AToxic effect of other tobacco and nicotine, undetermined, initial encounterICD-10-CMDiagnosisT65.294AToxic effect of other tobacco and nicotine, undetermined, initial encounterICD-10-CMDiagnosisPersonal history of nicotine dependenceICD-10-CMDiagnosisICD-10-CM99405Smoking and tobacco use cessation counseling visit; intensive, greater than 10 minutesProcedure99407Smoking and tobacco cessation counseling visit for the asymptomatic patient; intensive, greater than 10 minutesICPCSProcedure12320tobacco counseling for the control and prevention of oral diseaseHCPCSProcedureICPCSProcedure60376Smoking and tobacco use cessation counseling visit; intensive, greater than 10 minutesHCPCS<				-
T65.292AToxic effect of other tobacco and nicotine, intentional self-harm, initial encounterICD-10-CMDiagnosisT65.293AToxic effect of other tobacco and nicotine, undetermined, initial encounterICD-10-CMDiagnosisT65.294AToxic effect of other tobacco and nicotine, undetermined, initial encounterICD-10-CMDiagnosisT65.294AToxic effect of other tobacco and nicotine, undetermined, initial encounterICD-10-CMDiagnosisT65.294AToxic effect of other tobacco and nicotine, undetermined, initial encounterICD-10-CMDiagnosisT65.294AToxic effect of other tobacco and nicotine, undetermined, initial encounterICD-10-CMDiagnosis287.891Personal history of nicotine dependenceICD-10-CMDiagnosisICD-10-CMDiagnosis99406Smoking and tobacco use cessation counseling visit; intensive, greater than 3 minutesCPT-4Procedure99407Smoking and tobacco use cessation counseling visit; intensive, greater than 10 minutesCPT-4Procedure99408Smoking and tobacco cessation counseling visit for the asymptomatic patient; intensive, greater than 10 minutesHCPCSProcedure91320tobacco and nicotino and prevention of oral diseaseHCPCSProcedure90375Smoking and tobacco use cessation counseling visit; intensive, greater than 3 minutesHCPCSProcedure90376Smoking and tobacco use cessation counseling visit; intensive, greater than 10 minutesHCPCSProcedure90376Smoking and tobacco use cessation counseling visit for the asymptomatic patient; intensive, greate		-		
T65.293AToxic effect of other tobacco and nicotine, assault, initial encounterICD-10-CMDiagnosisT65.294AToxic effect of other tobacco and nicotine, undetermined, initial encounterICD-10-CMDiagnosis287.891Personal history of nicotine dependenceICD-10-CMDiagnosis99406Smoking and tobacco use cessation counseling visit; intermediate, greater than 3 minutesCPT-4Procedure99407Smoking and tobacco use cessation counseling visit; intensive, greater than 10 minutesCPT-4Procedure99407Smoking and tobacco cessation counseling visit for the asymptomatic patient; intermediate, greater than 3 minutes, up to 10 minutesCPT-4ProcedureC9802Smoking and tobacco cessation counseling visit for the asymptomatic patient; intensive, greater than 10 minutesHCPCSProcedure03705Smoking and tobacco use cessation counseling visit; intermediate, greater than 3 minutes up to 10 minutesHCPCSProcedure0373Smoking and tobacco use cessation counseling visit; intermediate, greater than 3 minutes up to 10 minutesHCPCSProcedure0374Smoking and tobacco use cessation counseling visit; intermediate, greater than 3 minutes up to 10 minutesHCPCSProcedure0375Smoking and tobacco cessation counseling visit for the asymptomatic patient; intermediate, greater than 3 minutes, up to 10 minutesHCPCSProcedure0376Smoking and tobacco cessation counseling visit for the asymptomatic patient; intermediate, greater than 3 minutes, up to 10 minutesHCPCSProcedure0376Smoking and tobacco cessatio	T65.291A	Toxic effect of other tobacco and nicotine, accidental (unintentional), initial encounter	ICD-10-CM	Diagnosis
T65.294AToxic effect of other tobacco and nicotine, undetermined, initial encounterICD-10-CMDiagnosis287.891Personal history of nicotine dependenceICD-10-CMDiagnosis99406Smoking and tobacco use cessation counseling visit; intermediate, greater than 3 minutesCPT-4Procedure99407Smoking and tobacco use cessation counseling visit; intensive, greater than 10 minutesCPT-4Procedure99407Smoking and tobacco use cessation counseling visit for the asymptomatic patient; intermediate, greater than 3 minutes, up to 10 minutesHCPCSProcedure09802Smoking and tobacco cessation counseling visit for the asymptomatic patient; intensive, greater than 10 minutesHCPCSProcedure09802Smoking and tobacco use cessation counseling visit for the asymptomatic patient; intensive, greater than 10 minutesHCPCSProcedure03705Smoking and tobacco use cessation counseling visit; intermediate, greater than 3 minutes up to 10 minutesHCPCSProcedure60376Smoking and tobacco use cessation counseling visit; intensive, greater than 10 minutesHCPCSProcedure60436Smoking and tobacco cessation counseling visit for the asymptomatic patient; intermediate, greater than 3 minutes, up to 10 minutesHCPCSProcedure60437Smoking and tobacco cessation counseling visit for the asymptomatic patient; intermediate, greater than 3 minutes, up to 10 minutesHCPCSProcedure60436Smoking and tobacco cessation counseling visit for the asymptomatic patient; intermediate, greater than 3 minutes, up to 10 minutesHCPCSProcedure<	T65.292A	Toxic effect of other tobacco and nicotine, intentional self-harm, initial encounter	ICD-10-CM	Diagnosis
287.891Personal history of nicotine dependenceICD-10-CMDiagnosis99406Smoking and tobacco use cessation counseling visit; intermediate, greater than 3 minutesCPT-4Procedure99407Smoking and tobacco use cessation counseling visit; intensive, greater than 10 minutesCPT-4Procedure09407Smoking and tobacco cessation counseling visit for the asymptomatic patient; intermediate, greater than 3 minutes, up to 10 minutesHCPCSProcedure09802Smoking and tobacco cessation counseling visit for the asymptomatic patient; intensive, greater than 10 minutesHCPCSProcedure01320tobacco counseling for the control and prevention of oral disease up to 10 minutesHCPCSProcedure0375Smoking and tobacco use cessation counseling visit; intensive, greater than 3 minutes up to 10 minutesHCPCSProcedure0376Smoking and tobacco use cessation counseling visit; intensive, greater than 10 minutesHCPCSProcedure04376Smoking and tobacco cessation counseling visit for the asymptomatic patient; intermediate, greater than 3 minutes, up to 10 minutesHCPCSProcedure04376Smoking and tobacco cessation counseling visit for the asymptomatic patient; intermediate, greater than 3 minutes, up to 10 minutesHCPCSProcedure04376Smoking and tobacco cessation counseling visit for the asymptomatic patient; intermediate, greater than 3 minutes, up to 10 minutesHCPCSProcedure04376Smoking and tobacco cessation counseling visit for the asymptomatic patient; intermediate, greater than 3 minutes, up to 10 minutesHCPCSProc			ICD-10-CM	-
99406Smoking and tobacco use cessation counseling visit; intermediate, greater than 3 minutesCPT-4Procedure99407Smoking and tobacco use cessation counseling visit; intensive, greater than 10 minutesCPT-4ProcedureC9801Smoking and tobacco cessation counseling visit for the asymptomatic patient; intermediate, greater than 3 minutes, up to 10 minutesHCPCSProcedureC9802Smoking and tobacco cessation counseling visit for the asymptomatic patient; intensive, greater than 10 minutesHCPCSProcedureD1320tobacco counseling for the control and prevention of oral disease up to 10 minutesHCPCSProcedureG0376Smoking and tobacco use cessation counseling visit; intermediate, greater than 3 minutes up to 10 minutesHCPCSProcedureG0376Smoking and tobacco use cessation counseling visit; intensive, greater than 10 minutesHCPCSProcedureG0376Smoking and tobacco use cessation counseling visit; intensive, greater than 10 minutesHCPCSProcedureG0436Smoking and tobacco cessation counseling visit for the asymptomatic patient; intermediate, greater than 3 minutes, up to 10 minutesHCPCSProcedureG0437Smoking and tobacco cessation counseling visit for the asymptomatic patient; intensive, greater than 10 minutesHCPCSProcedureG0436Smoking and tobacco cessation counseling visit for the asymptomatic patient; intermediate, greater than 3 minutes, up to 10 minutesHCPCSProcedureG0437Smoking and tobacco cessation counseling visit for the asymptomatic patient; intensive, intermediate, greater than 3 minutes, up to				-
up to 10 minutes99407Smoking and tobacco use cessation counseling visit; intensive, greater than 10 minutesCPT-4ProcedureC9801Smoking and tobacco cessation counseling visit for the asymptomatic patient; intermediate, greater than 3 minutes, up to 10 minutesHCPCSProcedureC9802Smoking and tobacco cessation counseling visit for the asymptomatic patient; intensive, greater than 10 minutesHCPCSProcedureC9803Smoking and tobacco cessation counseling visit for the asymptomatic patient; intensive, greater than 10 minutesHCPCSProcedureD1320tobacco counseling for the control and prevention of oral disease up to 10 minutesHCPCSProcedureG0375Smoking and tobacco use cessation counseling visit; intermediate, greater than 3 minutes up to 10 minutesHCPCSProcedureG0376Smoking and tobacco use cessation counseling visit; intensive, greater than 10 minutesHCPCSProcedureG0436Smoking and tobacco cessation counseling visit for the asymptomatic patient; intermediate, greater than 3 minutes, up to 10 minutesHCPCSProcedureG0437Smoking and tobacco cessation counseling visit for the asymptomatic patient; intermediate, greater than 10 minutesHCPCSProcedureG0436Smoking and tobacco cessation counseling visit for the asymptomatic patient; intermediate, greater than 3 minutes, up to 10 minutesHCPCSProcedureG0437Smoking and tobacco cessation counseling visit for the asymptomatic patient; intermediate, greater than 10 minutesHCPCSProcedureG8093Newly diagnosed chronic obstructive pulm				-
99407Smoking and tobacco use cessation counseling visit; intensive, greater than 10 minutesCPT-4ProcedureC9801Smoking and tobacco cessation counseling visit for the asymptomatic patient; intermediate, greater than 3 minutes, up to 10 minutesHCPCSProcedureC9802Smoking and tobacco cessation counseling visit for the asymptomatic patient; intensive, greater than 10 minutesHCPCSProcedureD1320tobacco counseling for the control and prevention of oral disease up to 10 minutesHCPCSProcedureG0375Smoking and tobacco use cessation counseling visit; intermediate, greater than 3 minutes up to 10 minutesHCPCSProcedureG0376Smoking and tobacco cessation counseling visit; intensive, greater than 10 minutesHCPCSProcedureG0436Smoking and tobacco cessation counseling visit for the asymptomatic patient; intermediate, greater than 3 minutes, up to 10 minutesHCPCSProcedureG0437Smoking and tobacco cessation counseling visit for the asymptomatic patient; intermediate, greater than 3 minutes, up to 10 minutesHCPCSProcedureG0437Smoking and tobacco cessation counseling visit for the asymptomatic patient; intensive, greater than 10 minutesHCPCSProcedureG0437Smoking and tobacco cessation counseling visit for the asymptomatic patient; intensive, greater than 10 minutesHCPCSProcedureG0437Smoking and tobacco cessation counseling visit for the asymptomatic patient; intensive, greater than 10 minutesHCPCSProcedureG8093Newly diagnosed chronic obstructive pulmonary disease (COPD) patient documented to <b< td=""><td>99406</td><td></td><td>CPT-4</td><td>Procedure</td></b<>	99406		CPT-4	Procedure
intermediate, greater than 3 minutes, up to 10 minutes C9802 Smoking and tobacco cessation counseling visit for the asymptomatic patient; intensive, greater than 10 minutes D1320 tobacco counseling for the control and prevention of oral disease G0375 Smoking and tobacco use cessation counseling visit; intermediate, greater than 3 minutes HCPCS Procedure G0376 Smoking and tobacco use cessation counseling visit; intensive, greater than 10 minutes G0376 Smoking and tobacco cessation counseling visit; intensive, greater than 10 minutes G0436 Smoking and tobacco cessation counseling visit for the asymptomatic patient; intermediate, greater than 3 minutes, up to 10 minutes G0437 Smoking and tobacco cessation counseling visit for the asymptomatic patient; intermediate, greater than 3 minutes, up to 10 minutes G0437 Smoking and tobacco cessation counseling visit for the asymptomatic patient; intensive, greater than 10 minutes G8093 Newly diagnosed chronic obstructive pulmonary disease (COPD) patient documented to have received smoking cessation intervention, within 3 months of diagnosis G8402 Tobacco (smoke) use cessation intervention, counseling HCPCS Procedure	99407	•	CPT-4	Procedure
C9802Smoking and tobacco cessation counseling visit for the asymptomatic patient; intensive, greater than 10 minutesHCPCSProcedureD1320tobacco counseling for the control and prevention of oral diseaseHCPCSProcedureG0375Smoking and tobacco use cessation counseling visit; intermediate, greater than 3 minutesHCPCSProcedureG0376Smoking and tobacco use cessation counseling visit; intensive, greater than 10 minutesHCPCSProcedureG0376Smoking and tobacco use cessation counseling visit; intensive, greater than 10 minutesHCPCSProcedureG0436Smoking and tobacco cessation counseling visit for the asymptomatic patient; intermediate, greater than 3 minutes, up to 10 minutesHCPCSProcedureG0437Smoking and tobacco cessation counseling visit for the asymptomatic patient; intensive, greater than 10 minutesHCPCSProcedureG8093Newly diagnosed chronic obstructive pulmonary disease (COPD) patient documented to have received smoking cessation intervention, within 3 months of diagnosisHCPCSProcedureG8094Newly diagnosed chronic obstructive pulmonary disease (COPD) patient not documented to have received smoking cessation intervention, within 3 months of diagnosisHCPCSProcedureG8402Tobacco (smoke) use cessation intervention, counselingHCPCSProcedureProcedure	C9801	Smoking and tobacco cessation counseling visit for the asymptomatic patient;	HCPCS	Procedure
greater than 10 minutesD1320tobacco counseling for the control and prevention of oral diseaseHCPCSProcedureG0375Smoking and tobacco use cessation counseling visit; intermediate, greater than 3 minutesHCPCSProcedureG0376Smoking and tobacco use cessation counseling visit; intensive, greater than 10 minutesHCPCSProcedureG0436Smoking and tobacco cessation counseling visit for the asymptomatic patient; intermediate, greater than 3 minutes, up to 10 minutesHCPCSProcedureG0437Smoking and tobacco cessation counseling visit for the asymptomatic patient; intermediate, greater than 3 minutes, up to 10 minutesHCPCSProcedureG0437Smoking and tobacco cessation counseling visit for the asymptomatic patient; intensive, greater than 10 minutesHCPCSProcedureG0437Smoking and tobacco cessation counseling visit for the asymptomatic patient; intensive, greater than 10 minutesHCPCSProcedureG8093Newly diagnosed chronic obstructive pulmonary disease (COPD) patient documented to have received smoking cessation intervention, within 3 months of diagnosisHCPCSProcedureG8094Newly diagnosed chronic obstructive pulmonary disease (COPD) patient not documented to have received smoking cessation intervention, within 3 months of diagnosisHCPCSProcedureG8402Tobacco (smoke) use cessation intervention, counselingHCPCSProcedureProcedure				
D1320tobacco counseling for the control and prevention of oral diseaseHCPCSProcedureG0375Smoking and tobacco use cessation counseling visit; intermediate, greater than 3 minutesHCPCSProcedureG0376Smoking and tobacco use cessation counseling visit; intensive, greater than 10 minutesHCPCSProcedureG0436Smoking and tobacco cessation counseling visit for the asymptomatic patient; intermediate, greater than 3 minutes, up to 10 minutesHCPCSProcedureG0437Smoking and tobacco cessation counseling visit for the asymptomatic patient; intermediate, greater than 3 minutes, up to 10 minutesHCPCSProcedureG0437Smoking and tobacco cessation counseling visit for the asymptomatic patient; intensive, greater than 10 minutesHCPCSProcedureG0437Smoking and tobacco cessation counseling visit for the asymptomatic patient; intensive, greater than 10 minutesHCPCSProcedureG8093Newly diagnosed chronic obstructive pulmonary disease (COPD) patient documented to have received smoking cessation intervention, within 3 months of diagnosisHCPCSProcedureG8094Newly diagnosed chronic obstructive pulmonary disease (COPD) patient not documented to have received smoking cessation intervention, within 3 months of diagnosisHCPCSProcedureG8402Tobacco (smoke) use cessation intervention, counselingHCPCSProcedure	C9802		HCPCS	Procedure
G0375Smoking and tobacco use cessation counseling visit; intermediate, greater than 3 minutesHCPCSProcedureG0376Smoking and tobacco use cessation counseling visit; intensive, greater than 10 minutesHCPCSProcedureG0436Smoking and tobacco cessation counseling visit for the asymptomatic patient; intermediate, greater than 3 minutes, up to 10 minutesHCPCSProcedureG0437Smoking and tobacco cessation counseling visit for the asymptomatic patient; intermediate, greater than 3 minutes, up to 10 minutesHCPCSProcedureG0437Smoking and tobacco cessation counseling visit for the asymptomatic patient; intensive, greater than 10 minutesHCPCSProcedureG8093Newly diagnosed chronic obstructive pulmonary disease (COPD) patient documented to have received smoking cessation intervention, within 3 months of diagnosisHCPCSProcedureG8094Newly diagnosed chronic obstructive pulmonary disease (COPD) patient not documented to have received smoking cessation intervention, within 3 months of diagnosisHCPCSProcedureG8402Tobacco (smoke) use cessation intervention, counselingHCPCSProcedure	01220			Due ee duure
up to 10 minutesG0376Smoking and tobacco use cessation counseling visit; intensive, greater than 10 minutesHCPCSProcedureG0436Smoking and tobacco cessation counseling visit for the asymptomatic patient; intermediate, greater than 3 minutes, up to 10 minutesHCPCSProcedureG0437Smoking and tobacco cessation counseling visit for the asymptomatic patient; intensive, greater than 10 minutesHCPCSProcedureG0437Smoking and tobacco cessation counseling visit for the asymptomatic patient; intensive, greater than 10 minutesHCPCSProcedureG8093Newly diagnosed chronic obstructive pulmonary disease (COPD) patient documented to have received smoking cessation intervention, within 3 months of diagnosisHCPCSProcedureG8094Newly diagnosed chronic obstructive pulmonary disease (COPD) patient not documented to have received smoking cessation intervention, within 3 months of diagnosisHCPCSProcedureG8402Tobacco (smoke) use cessation intervention, counselingHCPCSProcedure				
G0376Smoking and tobacco use cessation counseling visit; intensive, greater than 10 minutesHCPCSProcedureG0436Smoking and tobacco cessation counseling visit for the asymptomatic patient; intermediate, greater than 3 minutes, up to 10 minutesHCPCSProcedureG0437Smoking and tobacco cessation counseling visit for the asymptomatic patient; intermediate, greater than 10 minutesHCPCSProcedureG0437Smoking and tobacco cessation counseling visit for the asymptomatic patient; intensive, greater than 10 minutesHCPCSProcedureG8093Newly diagnosed chronic obstructive pulmonary disease (COPD) patient documented to have received smoking cessation intervention, within 3 months of diagnosisHCPCSProcedureG8094Newly diagnosed chronic obstructive pulmonary disease (COPD) patient not documented to have received smoking cessation intervention, within 3 months of diagnosisHCPCSProcedureG8402Tobacco (smoke) use cessation intervention, counselingHCPCSProcedure	G0375		псрсз	Procedure
G0437Intermediate, greater than 3 minutes, up to 10 minutes Smoking and tobacco cessation counseling visit for the asymptomatic patient; intensive, greater than 10 minutesHCPCSProcedureG8093Newly diagnosed chronic obstructive pulmonary disease (COPD) patient documented to have received smoking cessation intervention, within 3 months of diagnosisHCPCSProcedureG8094Newly diagnosed chronic obstructive pulmonary disease (COPD) patient not documented to have received smoking cessation intervention, within 3 months of diagnosisHCPCSProcedureG8094Newly diagnosed chronic obstructive pulmonary disease (COPD) patient not documented to have received smoking cessation intervention, within 3 months of diagnosisHCPCSProcedureG8402Tobacco (smoke) use cessation intervention, counselingHCPCSProcedure	G0376	•	HCPCS	Procedure
G0437Smoking and tobacco cessation counseling visit for the asymptomatic patient; intensive, greater than 10 minutesHCPCSProcedureG8093Newly diagnosed chronic obstructive pulmonary disease (COPD) patient documented to have received smoking cessation intervention, within 3 months of diagnosisHCPCSProcedureG8094Newly diagnosed chronic obstructive pulmonary disease (COPD) patient not documented to have received smoking cessation intervention, within 3 months of diagnosisHCPCSProcedureG8094Newly diagnosed chronic obstructive pulmonary disease (COPD) patient not documented to have received smoking cessation intervention, within 3 months of diagnosisHCPCSProcedureG8402Tobacco (smoke) use cessation intervention, counselingHCPCSProcedure	G0436	Smoking and tobacco cessation counseling visit for the asymptomatic patient;	HCPCS	Procedure
greater than 10 minutes Newly diagnosed chronic obstructive pulmonary disease (COPD) patient documented to have received smoking cessation intervention, within 3 months of diagnosisHCPCSProcedureG8094Newly diagnosed chronic obstructive pulmonary disease (COPD) patient not documented to have received smoking cessation intervention, within 3 months of diagnosisHCPCSProcedureG8094Newly diagnosed chronic obstructive pulmonary disease (COPD) patient not documented to have received smoking cessation intervention, within 3 months of diagnosisHCPCSProcedureG8402Tobacco (smoke) use cessation intervention, counselingHCPCSProcedure				
G8093Newly diagnosed chronic obstructive pulmonary disease (COPD) patient documented to have received smoking cessation intervention, within 3 months of diagnosisHCPCSProcedureG8094Newly diagnosed chronic obstructive pulmonary disease (COPD) patient not documented to have received smoking cessation intervention, within 3 months of diagnosisHCPCSProcedureG8094Tobacco (smoke) use cessation intervention, counselingHCPCSProcedure	G0437		HCPCS	Procedure
 have received smoking cessation intervention, within 3 months of diagnosis G8094 Newly diagnosed chronic obstructive pulmonary disease (COPD) patient not documented HCPCS Procedure to have received smoking cessation intervention, within 3 months of diagnosis G8402 Tobacco (smoke) use cessation intervention, counseling HCPCS Procedure 	68093		нсрся	Procedure
to have received smoking cessation intervention, within 3 months of diagnosisG8402Tobacco (smoke) use cessation intervention, counselingHCPCSProcedure	00033			Troccure
to have received smoking cessation intervention, within 3 months of diagnosisG8402Tobacco (smoke) use cessation intervention, counselingHCPCSProcedure	G8094	Newly diagnosed chronic obstructive pulmonary disease (COPD) patient not documented	HCPCS	Procedure
		to have received smoking cessation intervention, within 3 months of diagnosis		
G8403Tobacco (smoke) use cessation intervention not counseledHCPCSProcedure	G8402	Tobacco (smoke) use cessation intervention, counseling	HCPCS	Procedure
	G8403	Tobacco (smoke) use cessation intervention not counseled	HCPCS	Procedure



Code	Description	Code Type	Code Category
G8453	Tobacco use cessation intervention, counseling	HCPCS	Procedure
G8454	Tobacco use cessation intervention not counseled, reason not specified	HCPCS	Procedure
G8455	Current tobacco smoker	HCPCS	Procedure
G8456	Current smokeless tobacco user	HCPCS	Procedure
G8688	Currently a smokeless tobacco user (e.g., chew, snuff) and no exposure to secondhand smoke	HCPCS	Procedure
G8690	Current tobacco smoker or current exposure to secondhand smoke	HCPCS	Procedure
G8692	Current smokeless tobacco user (e.g., chew, snuff) and no exposure to secondhand smoke	HCPCS	Procedure
G9016	Smoking cessation counseling, individual, in the absence of or in addition to any other evaluation and management service, per session (6-10 minutes) [demo project code only]	HCPCS	Procedure
G9276	Documentation that patient is a current tobacco user	HCPCS	Procedure
G9458	Patient documented as tobacco user and received tobacco cessation intervention (must include at least one of the following: advice given to quit smoking or tobacco use, counseling on the benefits of quitting smoking or tobacco use, assistance with or referral to external smoking or tobacco cessation support programs, or current enrollment in	HCPCS	Procedure
	smoking or tobacco use cessation program) if identified as a tobacco user		

	Stroke		
430	Subarachnoid hemorrhage	ICD-9-CM	Diagnosis
431	Intracerebral hemorrhage	ICD-9-CM	Diagnosis
433.01	Occlusion and stenosis of basilar artery with cerebral infarction	ICD-9-CM	Diagnosis
433.11	Occlusion and stenosis of carotid artery with cerebral infarction	ICD-9-CM	Diagnosis
433.21	Occlusion and stenosis of vertebral artery with cerebral infarction	ICD-9-CM	Diagnosis
433.31	Occlusion and stenosis of multiple and bilateral precerebral arteries with cerebral infarction	ICD-9-CM	Diagnosis
433.81	Occlusion and stenosis of other specified precerebral artery with cerebral infarction	ICD-9-CM	Diagnosis
433.91	Occlusion and stenosis of unspecified precerebral artery with cerebral infarction	ICD-9-CM	Diagnosis
434.01	Cerebral thrombosis with cerebral infarction	ICD-9-CM	Diagnosis
434.11	Cerebral embolism with cerebral infarction	ICD-9-CM	Diagnosis
434.91	Unspecified cerebral artery occlusion with cerebral infarction	ICD-9-CM	Diagnosis
436	Acute, but ill-defined, cerebrovascular disease	ICD-9-CM	Diagnosis
160.00	Nontraumatic subarachnoid hemorrhage from unspecified carotid siphon and bifurcation	ICD-10-CM	Diagnosis
160.01	Nontraumatic subarachnoid hemorrhage from right carotid siphon and bifurcation	ICD-10-CM	Diagnosis
160.02	Nontraumatic subarachnoid hemorrhage from left carotid siphon and bifurcation	ICD-10-CM	Diagnosis
160.10	Nontraumatic subarachnoid hemorrhage from unspecified middle cerebral artery	ICD-10-CM	Diagnosis
160.11	Nontraumatic subarachnoid hemorrhage from right middle cerebral artery	ICD-10-CM	Diagnosis
160.12	Nontraumatic subarachnoid hemorrhage from left middle cerebral artery	ICD-10-CM	Diagnosis
160.2	Nontraumatic subarachnoid hemorrhage from anterior communicating artery	ICD-10-CM	Diagnosis
160.30	Nontraumatic subarachnoid hemorrhage from unspecified posterior communicating artery	ICD-10-CM	Diagnosis
160.31	Nontraumatic subarachnoid hemorrhage from right posterior communicating artery	ICD-10-CM	Diagnosis



Code	Description	Code Type	Code Category
160.32	Nontraumatic subarachnoid hemorrhage from left posterior communicating artery	ICD-10-CM	Diagnosis
160.4	Nontraumatic subarachnoid hemorrhage from basilar artery	ICD-10-CM	Diagnosis
160.50	Nontraumatic subarachnoid hemorrhage from unspecified vertebral artery	ICD-10-CM	Diagnosis
160.51	Nontraumatic subarachnoid hemorrhage from right vertebral artery	ICD-10-CM	Diagnosis
160.52	Nontraumatic subarachnoid hemorrhage from left vertebral artery	ICD-10-CM	Diagnosis
160.6	Nontraumatic subarachnoid hemorrhage from other intracranial arteries	ICD-10-CM	Diagnosis
160.7	Nontraumatic subarachnoid hemorrhage from unspecified intracranial artery	ICD-10-CM	Diagnosis
160.8	Other nontraumatic subarachnoid hemorrhage	ICD-10-CM	Diagnosis
160.9	Nontraumatic subarachnoid hemorrhage, unspecified	ICD-10-CM	Diagnosis
161.0	Nontraumatic intracerebral hemorrhage in hemisphere, subcortical	ICD-10-CM	Diagnosis
161.1	Nontraumatic intracerebral hemorrhage in hemisphere, cortical	ICD-10-CM	Diagnosis
161.2	Nontraumatic intracerebral hemorrhage in hemisphere, unspecified	ICD-10-CM	Diagnosis
161.3	Nontraumatic intracerebral hemorrhage in brain stem	ICD-10-CM	Diagnosis
161.4	Nontraumatic intracerebral hemorrhage in cerebellum	ICD-10-CM	Diagnosis
161.5	Nontraumatic intracerebral hemorrhage, intraventricular	ICD-10-CM	Diagnosis
161.6	Nontraumatic intracerebral hemorrhage, multiple localized	ICD-10-CM	Diagnosis
161.8	Other nontraumatic intracerebral hemorrhage	ICD-10-CM	Diagnosis
161.9	Nontraumatic intracerebral hemorrhage, unspecified	ICD-10-CM	Diagnosis
163.00	Cerebral infarction due to thrombosis of unspecified precerebral artery	ICD-10-CM	Diagnosis
163.011	Cerebral infarction due to thrombosis of right vertebral artery	ICD-10-CM	Diagnosis
163.012	Cerebral infarction due to thrombosis of left vertebral artery	ICD-10-CM	Diagnosis
163.013	Cerebral infarction due to thrombosis of bilateral vertebral arteries	ICD-10-CM	Diagnosis
163.019	Cerebral infarction due to thrombosis of unspecified vertebral artery	ICD-10-CM	Diagnosis
163.02	Cerebral infarction due to thrombosis of basilar artery	ICD-10-CM	Diagnosis
163.031	Cerebral infarction due to thrombosis of right carotid artery	ICD-10-CM	Diagnosis
163.032	Cerebral infarction due to thrombosis of left carotid artery	ICD-10-CM	Diagnosis
163.033	Cerebral infarction due to thrombosis of bilateral carotid arteries	ICD-10-CM	Diagnosis
163.039	Cerebral infarction due to thrombosis of unspecified carotid artery	ICD-10-CM	Diagnosis
163.09	Cerebral infarction due to thrombosis of other precerebral artery	ICD-10-CM	Diagnosis
163.10	Cerebral infarction due to embolism of unspecified precerebral artery	ICD-10-CM	Diagnosis
163.111	Cerebral infarction due to embolism of right vertebral artery	ICD-10-CM	Diagnosis
163.112	Cerebral infarction due to embolism of left vertebral artery	ICD-10-CM	Diagnosis
163.113	Cerebral infarction due to embolism of bilateral vertebral arteries	ICD-10-CM	Diagnosis
163.119	Cerebral infarction due to embolism of unspecified vertebral artery	ICD-10-CM	Diagnosis
163.12	Cerebral infarction due to embolism of basilar artery	ICD-10-CM	Diagnosis
163.131	Cerebral infarction due to embolism of right carotid artery	ICD-10-CM	Diagnosis
163.132	Cerebral infarction due to embolism of left carotid artery	ICD-10-CM	Diagnosis
163.133	Cerebral infarction due to embolism of bilateral carotid arteries	ICD-10-CM	Diagnosis
163.139	Cerebral infarction due to embolism of unspecified carotid artery	ICD-10-CM	Diagnosis
163.19	Cerebral infarction due to embolism of other precerebral artery	ICD-10-CM	Diagnosis
163.20	Cerebral infarction due to unspecified occlusion or stenosis of unspecified precerebral arteries	ICD-10-CM	Diagnosis
163.211	Cerebral infarction due to unspecified occlusion or stenosis of right vertebral artery	ICD-10-CM	Diagnosis
163.212	Cerebral infarction due to unspecified occlusion or stenosis of left vertebral artery	ICD-10-CM	Diagnosis



Code	Description	Code Type	Code Category
163.213	Cerebral infarction due to unspecified occlusion or stenosis of bilateral vertebral arteries	ICD-10-CM	Diagnosis
163.219	Cerebral infarction due to unspecified occlusion or stenosis of unspecified vertebral artery	ICD-10-CM	Diagnosis
			0
163.22	Cerebral infarction due to unspecified occlusion or stenosis of basilar artery	ICD-10-CM	Diagnosis
163.231	Cerebral infarction due to unspecified occlusion or stenosis of right carotid arteries	ICD-10-CM	Diagnosis
163.232	Cerebral infarction due to unspecified occlusion or stenosis of left carotid arteries	ICD-10-CM	Diagnosis
163.233	Cerebral infarction due to unspecified occlusion or stenosis of bilateral carotid arteries	ICD-10-CM	Diagnosis
163.239	Cerebral infarction due to unspecified occlusion or stenosis of unspecified carotid artery	ICD-10-CM	Diagnosis
163.29	Cerebral infarction due to unspecified occlusion or stenosis of other precerebral arteries	ICD-10-CM	Diagnosis
163.30	Cerebral infarction due to thrombosis of unspecified cerebral artery	ICD-10-CM	Diagnosis
163.311	Cerebral infarction due to thrombosis of right middle cerebral artery	ICD-10-CM	Diagnosis
163.312	Cerebral infarction due to thrombosis of left middle cerebral artery	ICD-10-CM	Diagnosis
163.313	Cerebral infarction due to thrombosis of bilateral middle cerebral arteries	ICD-10-CM	Diagnosis
163.319	Cerebral infarction due to thrombosis of unspecified middle cerebral artery	ICD-10-CM	Diagnosis
163.321	Cerebral infarction due to thrombosis of right anterior cerebral artery	ICD-10-CM	Diagnosis
163.322	Cerebral infarction due to thrombosis of left anterior cerebral artery	ICD-10-CM	Diagnosis
163.323	Cerebral infarction due to thrombosis of bilateral anterior cerebral arteries	ICD-10-CM	Diagnosis
163.329	Cerebral infarction due to thrombosis of unspecified anterior cerebral artery	ICD-10-CM	Diagnosis
163.331	Cerebral infarction due to thrombosis of right posterior cerebral artery	ICD-10-CM	Diagnosis
163.332	Cerebral infarction due to thrombosis of left posterior cerebral artery	ICD-10-CM	Diagnosis
163.333	Cerebral infarction due to thrombosis of bilateral posterior cerebral arteries	ICD-10-CM	Diagnosis
163.339	Cerebral infarction due to thrombosis of unspecified posterior cerebral artery	ICD-10-CM	Diagnosis
163.341	Cerebral infarction due to thrombosis of right cerebellar artery	ICD-10-CM	Diagnosis
163.342	Cerebral infarction due to thrombosis of left cerebellar artery	ICD-10-CM	Diagnosis
163.343	Cerebral infarction due to thrombosis of bilateral cerebellar arteries	ICD-10-CM	Diagnosis
163.349	Cerebral infarction due to thrombosis of unspecified cerebellar artery	ICD-10-CM	Diagnosis
163.39	Cerebral infarction due to thrombosis of other cerebral artery	ICD-10-CM	Diagnosis
163.40	Cerebral infarction due to embolism of unspecified cerebral artery	ICD-10-CM	Diagnosis
163.411	Cerebral infarction due to embolism of right middle cerebral artery	ICD-10-CM	Diagnosis
163.412	Cerebral infarction due to embolism of left middle cerebral artery	ICD-10-CM	Diagnosis
163.413	Cerebral infarction due to embolism of bilateral middle cerebral arteries	ICD-10-CM	Diagnosis
163.419	Cerebral infarction due to embolism of unspecified middle cerebral artery	ICD-10-CM	Diagnosis
163.421	Cerebral infarction due to embolism of right anterior cerebral artery	ICD-10-CM	Diagnosis
163.422	Cerebral infarction due to embolism of left anterior cerebral artery	ICD-10-CM	Diagnosis
163.423	Cerebral infarction due to embolism of bilateral anterior cerebral arteries	ICD-10-CM	Diagnosis
163.429	Cerebral infarction due to embolism of unspecified anterior cerebral artery	ICD-10-CM	Diagnosis
163.431	Cerebral infarction due to embolism of right posterior cerebral artery	ICD-10-CM	Diagnosis
163.432	Cerebral infarction due to embolism of left posterior cerebral artery	ICD-10-CM	Diagnosis
163.433	Cerebral infarction due to embolism of bilateral posterior cerebral arteries	ICD-10-CM	Diagnosis
163.439	Cerebral infarction due to embolism of unspecified posterior cerebral artery	ICD-10-CM	Diagnosis
163.441	Cerebral infarction due to embolism of right cerebellar artery	ICD-10-CM	Diagnosis
163.442	Cerebral infarction due to embolism of left cerebellar artery	ICD-10-CM	Diagnosis



I63.449CerebrI63.49CerebrI63.50CerebrI63.511CerebrI63.512CerebrI63.513CerebrI63.519Cerebrarterieartery	ral infarction due to embolism of bilateral cerebellar arteries ral infarction due to embolism of unspecified cerebellar artery ral infarction due to embolism of other cerebral artery ral infarction due to unspecified occlusion or stenosis of unspecified cerebral artery ral infarction due to unspecified occlusion or stenosis of right middle cerebral artery ral infarction due to unspecified occlusion or stenosis of left middle cerebral artery ral infarction due to unspecified occlusion or stenosis of left middle cerebral artery ral infarction due to unspecified occlusion or stenosis of left middle cerebral artery ral infarction due to unspecified occlusion or stenosis of bilateral middle cerebral rs	Code Type ICD-10-CM ICD-10-CM ICD-10-CM ICD-10-CM ICD-10-CM ICD-10-CM ICD-10-CM	Code Category Diagnosis Diagnosis Diagnosis Diagnosis Diagnosis
163.449Cerebr163.49Cerebr163.50Cerebr163.511Cerebr163.512Cerebr163.513Cerebr163.519Cerebrarterie163.519Cerebr	ral infarction due to embolism of unspecified cerebellar artery ral infarction due to embolism of other cerebral artery ral infarction due to unspecified occlusion or stenosis of unspecified cerebral artery ral infarction due to unspecified occlusion or stenosis of right middle cerebral artery ral infarction due to unspecified occlusion or stenosis of left middle cerebral artery ral infarction due to unspecified occlusion or stenosis of left middle cerebral artery ral infarction due to unspecified occlusion or stenosis of left middle cerebral artery ral infarction due to unspecified occlusion or stenosis of bilateral middle cerebral rs	ICD-10-CM ICD-10-CM ICD-10-CM ICD-10-CM	Diagnosis Diagnosis Diagnosis Diagnosis Diagnosis
163.49Cerebr163.50Cerebr163.511Cerebr163.512Cerebr163.513Cerebr163.519Cerebrarterieartery	ral infarction due to embolism of other cerebral artery ral infarction due to unspecified occlusion or stenosis of unspecified cerebral artery ral infarction due to unspecified occlusion or stenosis of right middle cerebral artery ral infarction due to unspecified occlusion or stenosis of left middle cerebral artery ral infarction due to unspecified occlusion or stenosis of bilateral middle cerebral ratery	ICD-10-CM ICD-10-CM ICD-10-CM	Diagnosis Diagnosis Diagnosis Diagnosis
163.50Cerebr163.511Cerebr163.512Cerebr163.513Cerebr163.519Cerebrarterieartery	ral infarction due to unspecified occlusion or stenosis of unspecified cerebral artery ral infarction due to unspecified occlusion or stenosis of right middle cerebral artery ral infarction due to unspecified occlusion or stenosis of left middle cerebral artery ral infarction due to unspecified occlusion or stenosis of bilateral middle cerebral rs	ICD-10-CM ICD-10-CM ICD-10-CM	Diagnosis Diagnosis Diagnosis
 I63.511 Cerebr I63.512 Cerebr I63.513 Cerebr arterie I63.519 Cerebr artery 	ral infarction due to unspecified occlusion or stenosis of right middle cerebral artery ral infarction due to unspecified occlusion or stenosis of left middle cerebral artery ral infarction due to unspecified occlusion or stenosis of bilateral middle cerebral rs	ICD-10-CM ICD-10-CM	Diagnosis Diagnosis
I63.513 Cerebr arterie I63.519 Cerebr artery	al infarction due to unspecified occlusion or stenosis of bilateral middle cerebral		-
arterie 163.519 Cerebr artery	S	ICD-10-CM	
l63.519 Cerebr artery			Diagnosis
	al infarction due to unspecified occlusion or stenosis of unspecified middle cerebral	ICD-10-CM	Diagnosis
arterv	al infarction due to unspecified occlusion or stenosis of right anterior cerebral	ICD-10-CM	Diagnosis
,	al infarction due to unspecified occlusion or stenosis of left anterior cerebral artery	ICD-10-CM	Diagnosis
	al infarction due to unspecified occlusion or stenosis of bilateral anterior cerebral	ICD-10-CM	Diagnosis
	al infarction due to unspecified occlusion or stenosis of unspecified anterior	ICD-10-CM	Diagnosis
l63.531 Cerebr	al artery al infarction due to unspecified occlusion or stenosis of right posterior cerebral	ICD-10-CM	Diagnosis
artery 163.532 Cerebr	al infarction due to unspecified occlusion or stenosis of left posterior cerebral artery	ICD-10-CM	Diagnosis
	al infarction due to unspecified occlusion or stenosis of bilateral posterior cerebral	ICD-10-CM	Diagnosis
	al infarction due to unspecified occlusion or stenosis of unspecified posterior	ICD-10-CM	Diagnosis
	al artery al infarction due to unspecified occlusion or stenosis of right cerebellar artery	ICD-10-CM	Diagnosis
l63.542 Cerebr	al infarction due to unspecified occlusion or stenosis of left cerebellar artery	ICD-10-CM	Diagnosis
l63.543 Cerebr	al infarction due to unspecified occlusion or stenosis of bilateral cerebellar arteries	ICD-10-CM	Diagnosis
l63.549 Cerebr	al infarction due to unspecified occlusion or stenosis of unspecified cerebellar artery	ICD-10-CM	Diagnosis
l63.59 Cerebr	al infarction due to unspecified occlusion or stenosis of other cerebral artery	ICD-10-CM	Diagnosis
	al infarction due to cerebral venous thrombosis, nonpyogenic	ICD-10-CM	Diagnosis
	cerebral infarction	ICD-10-CM	Diagnosis
	al infarction, unspecified	ICD-10-CM	Diagnosis
167.89 Other	cerebrovascular disease	ICD-10-CM	Diagnosis
780.2 Syncor	Syncope Syncope	ICD-9-CM	Diagnosis
	be and collapse	ICD-10-CM	Diagnosis
	Transient Ischemic Attack		- 10510



Code	Description	Code Type	Code Category	
435	Transient cerebral ischemia	ICD-9-CM	Diagnosis	
435.0	Basilar artery syndrome	ICD-9-CM	Diagnosis	
435.1	Vertebral artery syndrome	ICD-9-CM	Diagnosis	
435.2	Subclavian steal syndrome	ICD-9-CM	Diagnosis	
435.3	Vertebrobasilar artery syndrome	ICD-9-CM	Diagnosis	
435.8	Other specified transient cerebral ischemias	ICD-9-CM	Diagnosis	
435.9	Unspecified transient cerebral ischemia	ICD-9-CM	Diagnosis	
G45.0	Vertebro-basilar artery syndrome	ICD-10-CM	Diagnosis	
G45.1	Carotid artery syndrome (hemispheric)	ICD-10-CM	Diagnosis	
G45.2	Multiple and bilateral precerebral artery syndromes	ICD-10-CM	Diagnosis	
G45.8	Other transient cerebral ischemic attacks and related syndromes	ICD-10-CM	Diagnosis	
G45.9	Transient cerebral ischemic attack, unspecified	ICD-10-CM	Diagnosis	
G46.0	Middle cerebral artery syndrome	ICD-10-CM	Diagnosis	
G46.1	Anterior cerebral artery syndrome	ICD-10-CM	Diagnosis	
G46.2	Posterior cerebral artery syndrome	ICD-10-CM	Diagnosis	
167.841	Reversible cerebrovascular vasoconstriction syndrome	ICD-10-CM	Diagnosis	
167.848	Other cerebrovascular vasospasm and vasoconstriction	ICD-10-CM	Diagnosis	
	Walker Use			
E0130	Walker, rigid (pickup), adjustable or fixed height	HCPCS	Procedure	
E0135	Walker, folding (pickup), adjustable or fixed height	HCPCS	Procedure	
E0140	Walker, with trunk support, adjustable or fixed height, any type	HCPCS	Procedure	
E0141	Walker, rigid, wheeled, adjustable or fixed height	HCPCS	Procedure	
E0142	Rigid walker, wheeled, with seat	HCPCS	Procedure	
E0143	Walker, folding, wheeled, adjustable or fixed height	HCPCS	Procedure	
E0144	Walker, enclosed, 4 sided framed, rigid or folding, wheeled with posterior seat	HCPCS	Procedure	
E0145	Walker, wheeled, with seat and crutch attachments	HCPCS	Procedure	
E0146	Folding walker, wheeled, with seat	HCPCS	Procedure	
E0147	Walker, heavy-duty, multiple braking system, variable wheel resistance	HCPCS	Procedure	
E0148	Walker, heavy-duty, without wheels, rigid or folding, any type, each	HCPCS	Procedure	
E0149	Walker, heavy-duty, wheeled, rigid or folding, any type	HCPCS	Procedure	
E0154	Platform attachment, walker, each	HCPCS	Procedure	
E0155	Wheel attachment, rigid pick-up walker, per pair	HCPCS	Procedure	
E0156	Seat attachment, walker	HCPCS	Procedure	
E0157	Crutch attachment, walker, each	HCPCS	Procedure	
E0158	Leg extensions for walker, per set of 4	HCPCS	Procedure	
E0159	Brake attachment for wheeled walker, replacement, each	HCPCS	Procedure	
K0458	Heavy duty walker, without wheels, each	HCPCS	Procedure	
K0459	Heavy duty wheeled walker, each	HCPCS	Procedure	
L1520	Thoracic-hip-knee-ankle orthotic (THKAO), swivel walker	HCPCS	Procedure	



Generic Name

Angiotensin-Converting Enzyme Inhibitors and Angiotensin Receptor Blockers	
Captopril hydrochlorothiazide	
Captopril	
Captopril tab 12.5 mg	
Captopril tab 25 mg	
Captopril tab 50 mg	
Enalapril maleate tab 2.5 mg	
Lisinopril	
Lisinopril tab 5 mg	
Lisinopril hydrochlorothiazide	
Lisinopril/hydrochlorothiazide	
Enalapril maleate hydrochlorothiazide tab 5 12.5 mg	
Enalapril maleate tab 5 mg	
Enalapril maleate tab 10 mg	
Enalapril maleate tab 20 mg	
Losartan potassium hydrochlorothiazide	
Losartan potassium/hydrochlorothiazide	
Enalapril maleate hydrochlorothiazide tab 10 25 mg	
Losartan potassium	
Nebivolol hcl/valsartan	
Irbesartan	
Irbesartan/hydrochlorothiazide	
Perindopril erbumine	
Trandolapril tab 1 mg	
Trandolapril tab 2 mg	
Trandolapril tab 4 mg	
Trandolapril verapamil hcl tab cr 2 180 mg	
Trandolapril verapamil hcl tab cr 2 240 mg	
Eprosartan mesylate tab 400 mg	
Eprosartan mesylate tab 600 mg	
Ramipril	
Telmisartan	
Telmisartan/hydrochlorothiazide	
Quinapril hydrochlorothiazide tab 20 12.5 mg	
Quinapril hcl/hydrochlorothiazide	
Quinapril hydrochlorothiazide tab 10 12.5 mg	
Quinapril hydrochlorothiazide tab 20 25 mg Quinapril hcl	
Trandolapril	
Eprosartan mesylate/hydrochlorothiazide	
Eprosartan mesylate	
Trandolapril/verapamil hcl	
Valsartan hydrochlorothiazide	
Valsartan/hydrochlorothiazide	
Valsartan	
Amlodipine besylate/benazepril hcl	
Benazepril hcl	
Benazepril hcl hydrochlorothiazide	
Benazepril hcl/hydrochlorothiazide	
Amlodipine besylate/valsartan	
Amlodipine besylate/valsartan/hydrochlorothiazide	



Generic Name

Aliskiren valsartan Sacubitril/valsartan Amlodipine besylate benazepril hcl Fosinopril sodium Fosinopril sodium hydrochlorothiazide Irbesartan hydrochlorothiazide Moexipril hcl Moexipril hcl/hydrochlorothiazide Enalapril maleate Captopril/hydrochlorothiazide Enalapril maleate/hydrochlorothiazide Enalapril maleate hydrochlorothiazide Olmesartan medoxomil/amlodipine besylate/hydrochlorothiazid Amlodipine besylate/olmesartan medoxomil Olmesartan medoxomil Olmesartan medoxomil/hydrochlorothiazide Captopril hydrochlorothiazide tab 25 15 mg Lisinopril tab 10 mg Lisinopril tab 20 mg Captopril hydrochlorothiazide tab 50 25 mg Lisinopril hydrochlorothiazide tab 20 25 mg Lisinopril hydrochlorothiazide tab 10 12.5 mg Lisinopril hydrochlorothiazide tab 20 12.5 mg Fosinopril sodium/hydrochlorothiazide Enalapril maleate felodipine Candesartan cilexetil Candesartan cilexetil/hydrochlorothiazide Telmisartan/amlodipine besylate Amlodipine besylate benazepril hcl cap 2.5 10 mg Amlodipine besylate benazepril hcl cap 5 10 mg Amlodipine besylate benazepril hcl cap 5 20 mg Amlodipine besylate benazepril hcl cap 10 20 mg Losartan potassium tab 50 mg Lisinopril tab 40 mg Quinapril hcl tab 40 mg Telmisartan hydrochlorothiazide Benazepril hcl tab 10 mg Benazepril hcl tab 40 mg Lisinopril tab 30 mg Telmisartan hydrochlorothiazide tab 80 12.5 mg Irbesartan tab 150 mg Irbesartan tab 300 mg Valsartan tab 80 mg Valsartan tab 160 mg Valsartan hydrochlorothiazide tab 80 12.5 mg Valsartan hydrochlorothiazide tab 160 12.5 mg Valsartan hydrochlorothiazide tab 160 25 mg Telmisartan hydrochlorothiazide tab 40 12.5 mg Telmisartan hydrochlorothiazide tab 80 25 mg Benazepril hcl tab 20 mg Lisinopril tab 2.5 mg



Generic Name

Irbesartan tab 75 mg Olmesartan medoxomil tab 20 mg Olmesartan medoxomil tab 40 mg Valsartan tab 40 mg Losartan potassium tab 25 mg Losartan potassium tab 100 mg Losartan potassium hydrochlorothiazide tab 100 12.5 mg Losartan potassium hydrochlorothiazide tab 100 25 mg Ramipril cap 2.5 mg Ramipril cap 5 mg Ramipril cap 10 mg Benazepril hydrochlorothiazide tab 10 12.5 mg Captopril tab 100 mg Losartan potassium hydrochlorothiazide tab 50 12.5 mg Irbesartan hydrochlorothiazide tab 150 12.5 mg Amlodipine besylate valsartan tab 10 320 mg Amlodipine besylate valsartan tab 5 160 mg Valsartan tab 320 mg Valsartan hydrochlorothiazide tab 320 25 mg Telmisartan tab 20 mg Telmisartan tab 40 mg Telmisartan tab 80 mg Quinapril hcl tab 5 mg Quinapril hcl tab 10 mg Quinapril hcl tab 20 mg Trandolapril verapamil hcl Quinapril hcl hydrochlorothiazide Benazepril hcl tab 5 mg Candesartan cilexetil tab 8 mg Moexipril hcl tab 7.5 mg Benazepril hydrochlorothiazide tab 5 6.25 mg Benazepril hydrochlorothiazide tab 20 12.5 mg Benazepril hydrochlorothiazide tab 20 25 mg Candesartan cilexetil hydrochlorothiazide Amlodipine besylate benazepril hcl cap 5 40 mg Amlodipine besylate benazepril hcl cap 10 40 mg Eprosartan mesylate hydrochlorothiazide Moexipril hcl hydrochlorothiazide Olmesartan medoxomil hydrochlorothiazide Fosinopril sodium hydrochlorothiazide tab 20 12.5 mg Ramipril cap 1.25 mg Fosinopril sodium tab 40 mg Fosinopril sodium tab 20 mg Azilsartan medoxomil Azilsartan medoxomil/chlorthalidone Perindopril arginine/amlodipine besylate Amlodipine besylate olmesartan medoxomil Fosinopril sodium tab 10 mg Candesartan cilexetil hydrochlorothiazide tab 32 12.5 mg Valsartan hydrochlorothiazide tab 320 12.5 mg Amlodipine besylate olmesartan medoxomil tab 10 20 mg



Generic Name

Olmesartan medoxomil hydrochlorothiazide tab 40 12.5 mg Olmesartan medoxomil hydrochlorothiazide tab 20 12.5 mg Lisinopril tab 20 mg dietary management cap pack Lisinopril dietary supplement comb.10

Amiodarone

Amiodarone hcl Amiodarone hcl tab 200 mg Amiodarone hcl tab 400 mg

Antianginal Vasodilators

Nitroglycerin Isosorbide mononitrate Isosorbide dinitrate Nitroglycerin in 5 % dextrose in water Amyl nitrite Ranolazine Isosorbide dinitrate tab 10 mg Isosorbide dinitrate tab 20 mg Isosorbide dinitrate tab 30 mg Isosorbide dinitrate sl tab 10 mg Nitroglycerin td patch 24hr 0.8 mg hr Nitroglycerin td patch 24hr 0.1 mg hr Nitroglycerin td patch 24hr 0.2 mg hr Nitroglycerin td patch 24hr 0.3 mg hr Nitroglycerin td patch 24hr 0.4 mg hr Nitroglycerin td patch 24hr 0.6 mg hr Nitroglycerin cap cr 2.5 mg Isosorbide mononitrate tab sr 24hr 60 mg Nitroglycerin oint 2% Isosorbide dinitrate sl tab 2.5 mg Isosorbide dinitrate hydralazine hcl Isosorbide mononitrate tab sr 24hr 120 mg Isosorbide mononitrate tab 20 mg Nitroglycerin tl soln 0.4 mg spray (400 mcg spray) Nitroglycerin sl tab 0.4 mg Isosorbide mononitrate tab sr 24hr 30 mg Isosorbide dinitrate tab 5 mg Isosorbide dinitrate tab cr 40 mg Nitroglycerin cap cr 6.5 mg Nitroglycerin sl tab 0.3 mg Nitroglycerin sl tab 0.6 mg

Anticoagulants

Heparin sodium porcine Fondaparinux sodium Argatroban Heparin sodium (bovine) inj 1000 unit ml Heparin sodium (bovine) inj 5000 unit ml Heparin sodium (bovine) inj 10000 unit ml Dalteparin sodium porcine Heparin sodium,porcine/PF Heparin sodium,porcine



Generic Name Dalteparin sodium, porcine Heparin sodium (porcine) inj 10000 unit ml Heparin sodium (porcine) inj 2500 unit ml Heparin sodium (porcine) inj 7500 unit ml Heparin sodium porcine pf Heparin sodium (porcine) inj 5000 unit ml Heparin sodium porcine normal saline pf Heparin sodium porcine 0.5 normal saline Heparin sodium porcine dextrose 5% water Enoxaparin sodium Enoxaparin sodium inj 10 mg 0.1ml (100 mg ml) Argatroban in 0.9 % sodium chloride Desirudin Heparin sodium porcine normal saline Heparin sodium, porcine/dextrose 5 % in water Heparin sodium, porcine IN 0.9 % sodium chloride/PF Bivalirudin in 0.9 % sodium chloride Heparin sodium, porcine in 0.45 % sodium chloride Heparin sodium (porcine) 100 unit ml in d5w Bivalirudin Dabigatran etexilate mesylate Heparin sodium (porcine) inj 1000 unit ml Enoxaparin sodium inj 30 mg 0.3ml Enoxaparin sodium inj 40 mg 0.4ml Enoxaparin sodium inj 60 mg 0.6ml Enoxaparin sodium inj 80 mg 0.8ml Enoxaparin sodium inj 100 mg ml Enoxaparin sodium inj 120 mg 0.8ml Enoxaparin sodium inj 150 mg ml Argatroban in sodium chloride, iso-osmotic Heparin sodium, porcine in 0.9 % sodium chloride Heparin sodium, porcine/dextrose 5 % in water/PF Rivaroxaban Heparin sodium, porcine in 0.45 % sodium chloride/PF

Tinzaparin sodium porcine Lepirudin,recombinant Tinzaparin sodium inj 20000 anti xa unit ml Edoxaban tosylate Betrixaban maleate

Antiplatelet Agents (non-aspirin)

Prasugrel hcl Abciximab Ticlopidine hcl Vorapaxar sulfate Cilostazol Dipyridamole Eptifibatide Clopidogrel bisulfate Anagrelide hcl Ticagrelor Clopidogrel bisulfate tab 75 mg (base equiv)



Generic Name

Dipyridamole iv soln 5 mg ml Dipyridamole tab 50 mg Dipyridamole tab 75 mg Cangrelor tetrasodium Cilostazol tab 100 mg Clopidogrel bisulfate tab 300 mg (base equiv) Tirofiban hcl monohydrate Tirofiban hcl monohydrate in 0.9 % sodium chl Dipyridamole (bulk) powder Ticlopidine hcl tab 250 mg Cilostazol tab 50 mg Dipyridamole tab 25 mg

Aspirin

Butalbital/aspirin/caffeine Aspirin/sodium bicarbonate/citric acid Aspirin Aspirin/acetaminophen/caffeine Codeine phosphate/butalbital/aspirin/caffeine Aspirin/caffeine Aspirin/calcium carbonate/magnesium Acetaminophen Oxycodone hcl/aspirin Aspirin/acetaminophen/calcium carbonate Aspirin/acetaminophen/caffeine/potassium Aspirin/salicylamide/acetaminophen/caffeine Aspirin/caffeine/dihydrocodeine bitartrate Aspirin/salicylamide/caffeine Aspirin/acetaminophen/magnesium/aluminum hydroxide/caffeine Aspirin/calcium carbonate/magnesium/aluminum hydroxide Aspirin/acetaminophen Aspirin/calcium carbonate Aspirin/dipyridamole Aspirin/omeprazole Carisoprodol/aspirin Orphenadrine citrate/aspirin/caffeine Carisoprodol/aspirin/codeine phosphate Chlorpheniramine maleate/phenylephrine bitartrate/aspirin Chlorpheniramine mal/phenylephrine/d-methorphan hb/aspirin Aspirin/diphenhydramine citrate Dextromethorphan hbr/pseudoephedrine hcl/acetaminophen Diflunisal Magnesium salicylate/caffeine Salsalate Choline salicylate/magnesium salicylate Magnesium salicylate Magnesium salicylate/acetaminophen/caffeine Salicylamide/acetaminophen/phenyltoloxamine Aspirin dipyridamole Aspirin dipyridamole cap sr 12hr 25 200 mg

Nadolol tab 40 mg

Beta Blockers



Generic Name

Nadolol Nadolol tab 120 mg Nadolol tab 20 mg Nadolol tab 80 mg Bisoprolol hydrochlorothiazide tab 5 6.25 mg Bisoprolol hydrochlorothiazide tab 10 6.25 mg Bisoprolol hydrochlorothiazide tab 2.5 6.25 mg Bisoprolol fumarate tab 5 mg Bisoprolol fumarate tab 10 mg **Timolol** maleate Timolol maleate hydrochlorothiazide Carvedilol phosphate Carvedilol Acebutolol hcl cap 200 mg Acebutolol hcl Betaxolol hcl Betaxolol hcl tab 10 mg Metoprolol tartrate hydrochlorothiazide Metoprolol tartrate Propranolol hcl Propranolol hcl hydrochlorothiazide Carteolol hcl Metoprolol tartrate/hydrochlorothiazide Penbutolol sulfate Atenolol Sotalol hcl **Bisoprolol fumarate** Nadolol/bendroflumethiazide Pindolol Labetalol hcl Labetalol hcl tab 100 mg Labetalol hcl tab 200 mg Labetalol hcl tab 300 mg Metoprolol succinate Bisoprolol fumarate/hydrochlorothiazide Bisoprolol fumarate hydrochlorothiazide Propranolol hydrochlorothiazide tab 40 25 mg Atenolol tab 50 mg Atenolol/chlorthalidone Metoprolol succinate/hydrochlorothiazide Nadolol bendroflumethiazide Propranolol hcl/hydrochlorothiazide Nebivolol hcl Atenolol chlorthalidone tab 50 25 mg Atenolol chlorthalidone tab 100 25 mg Pindolol tab 10 mg Atenolol chlorthalidone Propranolol hcl tab 10 mg Propranolol hcl tab 20 mg Propranolol hcl tab 40 mg Propranolol hcl tab 80 mg



Generic Name

Metoprolol tartrate tab 50 mg Atenolol tab 100 mg Atenolol tab 25 mg Propranolol hcl cap sr 24hr 120 mg Metoprolol succinate tab sr 24hr 50 mg Propranolol hcl cap sr 24hr 60 mg Metoprolol tartrate tab 25 mg Metoprolol succinate tab sr 24hr 100 mg Metoprolol succinate tab sr 24hr 25 mg Metoprolol tartrate tab 100 mg Propranolol hcl cap sr 24hr 160 mg Carvedilol tab 25 mg Carvedilol tab 6.25 mg Carvedilol tab 12.5 mg Carvedilol tab 3.125 mg Sotalol hcl tab 80 mg Sotalol hcl (afib afl) tab 120 mg Sotalol hcl (afib afl) tab 80 mg Acebutolol hcl powder Sotalol hcl tab 160 mg Sotalol hcl tab 240 mg Sotalol hcl tab 120 mg Pindolol tab 5 mg Propranolol hcl tab 60 mg Metoprolol succinate tab sr 24hr 200 mg Carvedilol phosphate cap sr 24hr 20 mg Levetiracetam Timolol maleate tab 10 mg Propranolol hcl cap sr 24hr 80 mg Sotalol hcl (afib afl) tab 160 mg Metoprolol hydrochlorothiazide tab 50 25 mg Nebivolol hcl tab 2.5 mg (base equivalent) Nebivolol hcl tab 20 mg (base equivalent) Nebivolol hcl tab 10 mg (base equivalent) Nebivolol hcl tab 5 mg (base equivalent) Metoprolol tab 50 mg dietary management cap pack Carvedilol tab 12.5 mg dietary management cap pack Metoprolol tartrate dietary supplement comb.10

Calcium Channel Blockers

Nicardipine hcl Verapamil hcl Nimodipine Nifedipine Nifedipine tab sr 24hr 30 mg Nifedipine tab sr 24hr 60 mg Verapamil hcl tab cr 180 mg Verapamil hcl tab cr 240 mg Verapamil hcl tab cr 220 mg Bepridil hcl Trandolapril verapamil hcl tab cr 2 180 mg Trandolapril verapamil hcl tab cr 2 240 mg



Generic Name

Amlodipine besylate Amlodipine besylate/atorvastatin calcium Nifedipine cap 10 mg Diltiazem hcl Trandolapril/verapamil hcl Amlodipine besylate/benazepril hcl Amlodipine besylate/valsartan Amlodipine besylate/valsartan/hydrochlorothiazide Aliskiren hemifumarate/amlodipine besylate Aliskiren hemifumarate/amlodipine/hydrochlorothiazide Amlodipine besylate benazepril hcl Diltiazem hcl cap sr 12hr 90 mg Diltiazem hcl cap sr 12hr 120 mg Nicardipine hcl cap 20 mg Olmesartan medoxomil/amlodipine besylate/hydrochlorothiazid Verapamil hcl cap sr 24hr 180 mg Amlodipine besylate/olmesartan medoxomil Diltiazem hcl tab 30 mg Diltiazem hcl tab 60 mg Diltiazem hcl tab 90 mg Isradipine Diltiazem hcl coated beads cap sr 24hr 120 mg Diltiazem hcl coated beads cap sr 24hr 180 mg Diltiazem hcl coated beads cap sr 24hr 240 mg Enalapril maleate felodipine Felodipine Felodipine tab sr 24hr 2.5 mg Felodipine tab sr 24hr 5 mg Felodipine tab sr 24hr 10 mg Nisoldipine Verapamil hcl cap sr 24hr 120 mg Verapamil hcl cap sr 24hr 240 mg Verapamil hcl cap sr 24hr 360 mg Telmisartan/amlodipine besylate Amlodipine besylate tab 2.5 mg Amlodipine besylate tab 5 mg Amlodipine besylate tab 10 mg Amlodipine besylate benazepril hcl cap 2.5 10 mg Amlodipine besylate benazepril hcl cap 5 10 mg Amlodipine besylate benazepril hcl cap 5 20 mg Amlodipine besylate benazepril hcl cap 10 20 mg Nifedipine tab sr 24hr 90 mg Nifedipine tab sr 24hr osmotic 90 mg Verapamil hcl tab 80 mg Verapamil hcl tab 120 mg Amlodipine besylate atorvastatin calcium Nifedipine tab sr 24hr osmotic 60 mg Nifedipine tab sr 24hr osmotic 30 mg Diltiazem hcl extended release beads cap sr 24hr 180 mg Diltiazem hcl tab 120 mg Amlodipine besylate valsartan tab 10 320 mg



Gene	ric N	ame
------	-------	-----

Amlodipine besylate valsartan tab 5 160 mg Diltiazem hcl coated beads cap sr 24hr 300 mg Nimodipine cap 30 mg Trandolapril verapamil hcl Nifedipine cap 20 mg Diltiazem hcl cap sr 12hr 60 mg Verapamil hcl tab sr 24hr (controlled onset) 180 mg Verapamil hcl tab sr 24hr (controlled onset) 240 mg Nisoldipine tab sr 24hr 30 mg Diltiazem hcl extended release beads cap sr 24hr 120 mg Diltiazem hcl extended release beads cap sr 24hr 240 mg Amlodipine besylate benazepril hcl cap 5 40 mg Amlodipine besylate benazepril hcl cap 10 40 mg Verapamil hcl cap sr 24hr 100 mg Diltiazem hcl cap sr 24hr 180 mg Isradipine cap 2.5 mg Diltiazem hcl cap sr 24hr 240 mg Verapamil hcl cap sr 24hr 300 mg Nifedipine tab sr 24hr osmotic release 60 mg Nifedipine tab sr 24hr osmotic release 30 mg Fosinopril sodium Diltiazem hcl cap sr 24hr 120 mg Perindopril arginine/amlodipine besylate Amlodipine besylate olmesartan medoxomil Amlodipine besylate olmesartan medoxomil tab 10 20 mg Amlodipine tab 2.5 mg dietary management cap pack

Cyclooxygenase-2 Inhibitors
Celecoxib
Digoxin
Digoxin tab 0.125 mg
Digoxin
Digoxin oral soln 0.05 mg ml
Digoxin tab 0.25 mg
Digoxin tab 125 mcg (0.125 mg)
Digoxin tab 250 mcg (0.25 mg)
Disopyramide
Disopyramide phosphate
Dronedarone
Dronedarone HCl
Estrogen Replacement
Estradiol gel 0.06% (0.52 mg 0.87 gm metered dose pump)
Estradiol gel 0.06% (0.52 mg 0.87 gm metered dose pump) Desogestrel ethinyl estradiol tab 0.15 mg 30 mcg
Estradiol gel 0.06% (0.52 mg 0.87 gm metered dose pump)
Estradiol gel 0.06% (0.52 mg 0.87 gm metered dose pump) Desogestrel ethinyl estradiol tab 0.15 mg 30 mcg Desogest ethin est tab 0.1 0.025 0.125 0.025 0.15 0.025mg mg Estradiol td patch twice weekly 0.025 mg 24hr
Estradiol gel 0.06% (0.52 mg 0.87 gm metered dose pump) Desogestrel ethinyl estradiol tab 0.15 mg 30 mcg Desogest ethin est tab 0.1 0.025 0.125 0.025 0.15 0.025mg mg
Estradiol gel 0.06% (0.52 mg 0.87 gm metered dose pump) Desogestrel ethinyl estradiol tab 0.15 mg 30 mcg Desogest ethin est tab 0.1 0.025 0.125 0.025 0.15 0.025mg mg Estradiol td patch twice weekly 0.025 mg 24hr
Estradiol gel 0.06% (0.52 mg 0.87 gm metered dose pump) Desogestrel ethinyl estradiol tab 0.15 mg 30 mcg Desogest ethin est tab 0.1 0.025 0.125 0.025 0.15 0.025mg mg Estradiol td patch twice weekly 0.025 mg 24hr Norgestimate eth estrad tab 0.18 25 0.215 25 0.25 25 mg mcg
Estradiol gel 0.06% (0.52 mg 0.87 gm metered dose pump) Desogestrel ethinyl estradiol tab 0.15 mg 30 mcg Desogest ethin est tab 0.1 0.025 0.125 0.025 0.15 0.025mg mg Estradiol td patch twice weekly 0.025 mg 24hr Norgestimate eth estrad tab 0.18 25 0.215 25 0.25 25 mg mcg Norethindrone acetate ethinyl estradiol
Estradiol gel 0.06% (0.52 mg 0.87 gm metered dose pump) Desogestrel ethinyl estradiol tab 0.15 mg 30 mcg Desogest ethin est tab 0.1 0.025 0.125 0.025 0.15 0.025mg mg Estradiol td patch twice weekly 0.025 mg 24hr Norgestimate eth estrad tab 0.18 25 0.215 25 0.25 25 mg mcg Norethindrone acetate ethinyl estradiol Norethindrone ace ethinyl estradiol fe tab 1 mg 20 mcg (24)
Estradiol gel 0.06% (0.52 mg 0.87 gm metered dose pump) Desogestrel ethinyl estradiol tab 0.15 mg 30 mcg Desogest ethin est tab 0.1 0.025 0.125 0.025 0.15 0.025mg mg Estradiol td patch twice weekly 0.025 mg 24hr Norgestimate eth estrad tab 0.18 25 0.215 25 0.25 25 mg mcg Norethindrone acetate ethinyl estradiol Norethindrone ace ethinyl estradiol fe tab 1 mg 20 mcg (24) Norelgestromin ethinyl estradiol
Estradiol gel 0.06% (0.52 mg 0.87 gm metered dose pump) Desogestrel ethinyl estradiol tab 0.15 mg 30 mcg Desogest ethin est tab 0.1 0.025 0.125 0.025 0.15 0.025mg mg Estradiol td patch twice weekly 0.025 mg 24hr Norgestimate eth estrad tab 0.18 25 0.215 25 0.25 25 mg mcg Norethindrone acetate ethinyl estradiol Norethindrone ace ethinyl estradiol fe tab 1 mg 20 mcg (24) Norelgestromin ethinyl estradiol Estradiol



Generic Name

Norethindrone ace ethinyl estradiol fe tab 1 mg 20 mcg Levonorg eth est tab 0.15 0.03mg(84) eth est tab 0.01mg(7) Levonorgestrel ethinyl estradiol tab 0.1 mg 20 mcg Desogest eth estrad eth estrad tab 0.15 0.02 0.01 mg(21 5) Drospirenone ethinyl estradiol tab 3 0.03 mg Norethindrone acetate ethinyl estradiol ferrous fumarate Norethindrone ethinvl estradiol fe chew tab 0.8 mg 25 mcg Norethindrone ethinyl estradiol ferrous fumarate Norethindrone ac ethinyl estrad fe tab 1 20 1 30 1 35 mg mcg Norethindrone ethinyl estradiol fe chew tab 0.4 mg 35 mcg Norethindrone ace eth estradiol fe chew tab 1 mg 20 mcg (24) Desogestrel ethinyl estradiol ethinyl estradiol Norgestimate ethinyl estradiol Levonorgestrel ethinyl estradiol Norethindrone ace ethinyl estradiol tab 1.5 mg 30 mcg Estradiol tab 1 mg Estradiol tab 2 mg Estradiol td patch weekly 0.025 mg 24hr Estradiol tab 0.5 mg Drospirenone ethinyl estradiol levomefolate calcium Norethindrone ethinyl estradiol Estradiol estriol progesterone micronized cream (cmpd kit) Norethindrone ace ethinyl estradiol fe tab 1.5 mg 30 mcg Norethindrone eth estradiol tab 0.5 35 0.75 35 1 35 mg mcg Norgestimate ethinyl estradiol tab 0.25 mg 35 mcg Norelgestromin ethinyl estradiol td ptwk 150 35 mcg 24hr Norethindrone ethinyl estradiol tab 1 mg 35 mcg Drospirenone ethinyl estradiol tab 3 0.02 mg Norgestrel ethinyl estradiol tab 0.3 mg 30 mcg Ethynodiol diacetate ethinyl estradiol tab 1 mg 35 mcg Estradiol norethindrone acetate tab 0.5 0.1 mg Estradiol norethindrone acetate tab 1 0.5 mg Estradiol implant pellet 6 mg Estradiol implant pellet 10 mg Estradiol implant pellet 12.5 mg Estradiol implant pellet 18 mg Estradiol implant pellet 20 mg Estradiol implant pellet 25 mg Estradiol implant pellet 31 mg Estradiol implant pellet 37.5 mg Estradiol implant pellet 50 mg Levonorgestrel eth estra tab 0.05 30 0.075 40 0.125 30mg mcg Ethinyl estradiol drospirenone Levonorgestrel eth estra ethinyl estradiol Estradiol norethindrone acetate Desogestrel ethinyl estradiol Estradiol valerate im in oil 40 mg ml Estradiol valerate im in oil 10 mg ml Estradiol valerate im in oil 20 mg ml Norgestrel ethinyl estradiol tab 0.5 mg 50 mcg Levonorgestrel ethinyl estradiol tab 0.15 mg 30 mcg



Generic Name

Levonorgestrel ethinyl estradiol tab 0.10 mg 20 mcg Levonorgestrel ethinyl estradiol (continuous) tab 90 20 mcg Conjugated estrogens bazedoxifene tab 0.45 20 mg Estradiol testosterone cypionates im in oil 2 50 mg ml Estradiol cypionate im in oil 5 mg ml Medroxyprogesterone ace estradiol cyp im susp 25 5 mg 0.5ml Estropipate tab 0.75 mg Estropipate tab 1.5 mg Estropipate tab 3 mg Estradiol vaginal ring 2 mg (7.5 mcg 24hrs) Ethynodiol diacetate ethinyl estradiol tab 1 mg 50 mcg Esterified estrogens methyltestosterone tab 0.625 1.25 mg Esterified estrogens methyltestosterone tab 1.25 2.5 mg Estrogens conjugated for inj 25 mg Estrogens conjugated tab 0.9 mg Estrogens conjugated tab 2.5 mg Estrogens conjugated tab 1.25 mg Estrogens conjugated tab 0.625 mg Estrogens conjugated tab 0.3 mg Conjugated estrogen medroxyprogest acetate tab 0.625 2.5 mg Estrogens conjugated tab 0.45 mg Conjugated estrogen medroxyprogest acetate tab 0.45 1.5 mg Conjugated estrogen medroxyprogest acetate tab 0.3 1.5 mg Conjugated estrogen medroxyprogest acetate tab 0.625 5 mg Conj est 0.625(14) conj est medroxypro ac tab 0.625 5mg(14) Estradiol gel 0.06% (0.75 mg 1.25gm metered dose pump) Etonogestrel ethinyl estradiol va ring 0.120 0.015 mg 24hr Norethindrone ethinyl estradiol tab 0.5 mg 35 mcg Norethindrone eth estradiol tab 0.5 35 1 35 mg mcg (10 11) Estradiol tab 1 mg(15) estrad norgestimate tab 1 0.09mg(15) Norgestimate eth estrad tab 0.18 35 0.215 35 0.25 35 mg mcg Norelgestromin ethinyl estradiol td ptwk 150 20 mcg 24hr Norethindrone acetate ethinyl estradiol tab 1 mg 5 mcg Estradiol td patch biweekly 0.0375 mg 24hr Estradiol td patch biweekly 0.05 mg 24hr Estradiol td patch biweekly 0.075 mg 24hr Estradiol td patch biweekly 0.1 mg 24hr Estradiol td patch biweekly 0.025 mg 24hr Estradiol norethindrone ace td pttw 0.05 0.14 mg day Estradiol norethindrone ace td pttw 0.05 0.25 mg day Levonorg eth est tab 0.1 0.02mg(84) eth est tab 0.01mg(7) Estradiol td gel 0.1% Estrone im susp 5 mg ml Estradiol valerate Testosterone enanthate estradiol valerate Estropipate Estradiol tab 1.5 mg Norethindrone acetate ethinyl estradiol tab 0.5 mg 2.5 mcg Estradiol acetate tab 0.45 mg Estradiol acetate tab 0.9 mg Estradiol acetate tab 1.8 mg



Generic Name Norethin eth estradiol fe tab 1 mg 10 mcg (24) 10 mcg (2) Norethindrone ethinyl estradiol fe tab 1 mg 20 mcg (24) Norethin eth estrad fe chew tab 1 mg 10 mcg 10 mcg ther pack Norethindrone ethinyl estradiol tab 0.4 mg 35 mcg Norethindrone ethinyl estradiol tab 1 mg 50 mcg Estradiol acetate vaginal ring 0.05 mg 24hr Estradiol acetate vaginal ring 0.1 mg 24hr Norethindrone eth estradiol tab 0.5 35 1 35 0.5 35 mg mcg Norethindrone a e estradiol Norethindrone a e estradiol ferrous fumarate Levonorgestrel eth estra Estradiol transdermal emulsion 4.35 mg 1.74gm Estradiol td patch weekly 0.05 mg 24hr Estradiol td patch weekly 0.1 mg 24hr Estradiol td patch weekly 0.0375 mg 24hr (37.5 mcg 24hr) Estradiol td patch weekly 0.06 mg 24hr Estradiol td patch weekly 0.075 mg 24hr Drospirenone ethinyl estrad levomefolate tab 3 0.03 0.451 mg Drospirenone ethinyl estrad levomefolate tab 3 0.02 0.451 mg Estradiol valerate dienogest tab 3 mg 2 2 mg 2 3 mg 1 mg Estradiol td patch weekly 14 mcg 24hr Drospirenone estradiol tab 0.25 0.5 mg Drospirenone estradiol tab 0.5 1 mg Estradiol levonorgestrel td patch weekly 0.045 0.015 mg day Estrogens conjugated synthetic b tab 0.3 mg Estrogens conjugated synthetic b tab 0.45 mg Estrogens conjugated synthetic b tab 0.625 mg Estrogens conjugated synthetic b tab 0.9 mg Estrogens conjugated synthetic b tab 1.25 mg Levonor eth est tab 0.15 0.02 0.025 0.03 mg eth est 0.01 mg Estrogens conjugated synthetic a tab 0.3 mg Estrogens conjugated synthetic a tab 0.625 mg Estrogens conjugated synthetic a tab 0.9 mg Estrogens conjugated synthetic a tab 1.25 mg Estrogens conjugated synthetic a tab 0.45 mg Ethinyl estradiol tab 0.02 mg Esterified estrogens tab 0.625 mg Esterified estrogens tab 0.3 mg Norethindrone ethinyl estrad Estradiol transdermal spray 1.53 mg spray Esterified estrogens tab 1.25 mg Esterified estrogens tab 2.5 mg Estrogens conjugated

Flecainide acetate

Flecainide

H₂ Antagonists

Nizatidine Famotidine Famotidine tab 40 mg Cimetidine hcl Cimetidine



Generic Name

Ranitidine hcl Cimetidine tab 300 mg Famotidine/calcium carbonate/magnesium hydroxide Famotidine ca carbonate mag hydroxide chew tab 10 800 165 mg Ranitidine hcl tab 150 mg Cimetidine tab 800 mg Cimetidine tab 200 mg Cimetidine tab 400 mg Cimetidine hcl soln 300 mg 5ml Famotidine tab 20 mg Ranitidine hcl tab 75 mg Ranitidine hcl tab 300 mg Famotidine calcium carbonate magnesium Famotidine tab 10 mg Nizatidine cap 150 mg Famotidine calcium carbonate magnesium hydroxide Famotidine chew tab 20 mg Famotidine ca carbonate mag hydroxide chew tab 10 800 185 mg Ranitidine hcl syrup 15 mg ml (75 mg 5ml) Ranitidine hcl for oral susp 22.4 mg ml (compound kit) Nizatidine cap 300 mg Diclofen dr tab 75mg ranitidine tab 150mg capsaicin cr thpk Ranitidine hcl tab 150 mg dietary management cap pack Ranitidine hcl dietary supplement misc comb17 Ranitidine hcl dietary supplement misc.combo8 Diclofen dr tab 75mg ranitidine tab 150mg lido cr 3.75% thpk Ibuprofen/famotidine

Insulin

Insulin lispro protamine and insulin lispro Insulin lispro human rec.anlog Insulin glargine, human recombinant analog Insulin (regular) inj 100 unit ml Insulin pork purified Insulin regular, human Insulin isophane inj 100 unit ml Insulin isophane pork pure Insulin nph human isophane Insulin zinc inj 100 unit ml Insulin zinc pork purified Insulin zinc human rec Insulin zinc extend human rec Insulin nph human isophane/insulin regular, human Insulin lispro protamine insulin lispro Insulin lispro (npl) insulin lispro human rec.anlog Insulin nph human recom insulin regular human rec Insulin regular human rec insulin release unit Insulin regular human rec insulin release unit chbr ihlr Insulin glargine hum.rec.anlog Insulin glulisine Insulin regular human rec

Insulin lispro



Generic Name

Insulin nph human recom Insulin reg hum rec buff Insulin degludec Insulin aspart (niacinamide) Insulin aspart Insulin aspart protamine human insulin aspart Insulin aspart protamine human/insulin aspart Insulin detemir Diluent insulin aspart combination #1 Insulin lispro (human) inj 100 unit ml Insulin isophane (human) inj 100 unit ml Insulin regular (human) inj 100 unit ml Insulin detemir inj 100 unit ml Insulin aspart prot aspart (human) inj 100 unit ml (70 30) Insulin glargine inj 100 unit ml Insulin aspart inj 100 unit ml Insulin isophane regular (human) inj 100 unit ml (70 30) Insulin zinc (human) inj 100 unit ml Insulin detemir soln pen injector 100 unit ml Insulin glargine soln pen injector 100 unit ml Insulin lispro (human) soln pen injector 100 unit ml Insulin aspart soln cartridge 100 unit ml Insulin aspart soln pen injector 100 unit ml Insulin aspart prot aspart sus pen inj 100 unit ml (70 30) Nph human insulin isophane Nph human insulin isophane insulin regular human Insulin lispro prot lispro (human) inj 100 unit ml (75 25)

Loop Diuretics
Bumetanide
Torsemide
Ethacrynic acid
Furosemide
Furosemide oral soln 10 mg ml
Furosemide tab 20 mg
Furosemide tab 80 mg
Bumetanide tab 0.5 mg
Bumetanide tab 1 mg
Bumetanide tab 2 mg
Furosemide tab 40 mg
Furosemide in 0.9 % sodium ch
Ethacrynate sodium
Torsemide tab 10 mg
Torsemide tab 5 mg
Torsemide tab 20 mg
Furosemide/dextrose 5 % in wa
Metformin
Saxagliptin hcl/metformin hcl

Saxagliptin hcl/metformin hcl Sitagliptin phosphate/metformin hcl Sitagliptin phosphate metformin hcl Ertugliflozin pidolate/metformin hcl Rosiglitazone maleate metformin hcl



Generic Name

Metformin hcl Glyburide metformin hcl Glyburide/metformin hcl Glipizide metformin hcl Pioglitazone hcl/metformin hcl Glyburide micronized metformin hcl Glipizide/metformin hcl Repaglinide/metformin hcl Metformin hcl tab 1000 mg Rosiglitazone maleate/metformin hcl Dapagliflozin propanediol/metformin hcl Glyburide metformin tab 5 500 mg Linagliptin/metformin hcl Empagliflozin/metformin hcl Metformin hcl tab 500 mg Metformin hcl tab 850 mg Glyburide metformin tab 2.5 500 mg Metformin hcl tab sr 24hr 500 mg Alogliptin benzoate/metformin hcl Glipizide metformin hcl tab 2.5 500 mg Glipizide metformin hcl tab 5 500 mg Sitagliptin metformin hcl tab 50 1000 mg Sitagliptin metformin hcl tab 50 500 mg Butalbital aspirin caffeine Canagliflozin/metformin hcl Metformin hcl tab sr 24hr 750 mg Rosiglitazone maleate metformin hcl tab 4 500 mg Pioglitazone hcl metformin hcl tab 15 850 mg Sitagliptin metformin hcl tab sr 24hr 50 1000 mg Metformin hcl tab 500 mg dietary management cap pack Metformin caffeine amino acids#7 herbal comb#125 choli Metformin amino acids comb. #7 herbal comb.#125 cholin

Non-Statin Lipid Lowering Agents

Fish oil/borage oil/flaxseed oil/omega 3,6,9 combination no1 Vitamin e Fenofibrate nanocrystallized Fenofibrate, micronized Ezetimibe Gemfibrozil Choline bitartrate Omega-3 fatty acids/fish oil Omega-3/dha/epa/other omega-3s/fish oil/vitamin d3 Vitamin e acetate Colesevelam hcl Omega-3 fatty acids/docosahexanoic acid/epa/fish oil Omega-3 acid ethyl esters Omega-3 fatty acids Cholestyramine/aspartame Fenofibrate Niacin Docosahexanoic acid/eicosapentaenoic acid



Generic Name

Docosahexanoic acid Cholestyramine (with sugar) Krill oil/omega-3 fatty acids/dha/epa/phospholipids Racemethionine/inositol/choline/lysine/cyanocobalamin Colestipol hcl Omega-3 fatty acids/dha/epa/other omega-3s/fish oil Fenofibric acid (choline) Lecithin Krill oil/omega-3 fatty acids/dha/epa/phospholipids/astaxan Omega 3,6,9 combination no.7 Lecithin, soy Icosapent ethyl Fenofibric acid Mipomersen sodium Evolocumab Omega-3 fatty acids/dha/epa/fish oil/vitamin d3 Omega-3 fatty acids/docosahexanoic acid/epa Inositol Krill oil/omega-3 fatty acids/docosahexanoic acid/epa Omega-3 fatty acids/dha/epa/dpa/fish oil Salmon oil/omega-3 fatty acids Alirocumab Inositol/choline/vitamin b complex Omega-3 fatty acids/dha/epa/cod liver oil/vit a palm/vit d3 Fish, flaxseed, eve primrose, blk currant, bor oils/om3, 6, 9 no.5 Phytosterol/omega-3 fatty acids/dha/epa/fish oil Lomitapide mesylate Krill oil/omega-3/dha/epa/omega-6/phospholipids/astaxanthin Fish oil/omega-3 fatty acids/ascorbic acid/vitamin e Fish oil/omega-3 fatty acids/vit e/folic acid/b6-b12 Omega-3 fatty acids/vitamin e Omega-3 fatty acids/dha/epa/other omega-3s/vitamin d3 Fish oil/docosahexanoic acid/eicosapentaenoic acid Chia seed oil/alpha-linoleic acid/linoleic acid/oleic acid Fish oil/safflower, flaxseed, borage oils/omega 3,6,9 no.2 Fish oil/flax oil/e.primrose/b.currant/bor oil/om 3,6,9 no.6 Krill oil Methionine/inositol/choline/folic acid Phytosterol combination no.1 Omega 3,5,6,7,9 combination no.1/salmon oil Omega-3 fatty acids/dha/epa/ala/vitamin d3 Policosanol/inositol niacinate/garlic Policosanol combination no.3 Omega-3s/e/linoleic acid/alph-linoleic/oleic acid/gla/lipase Omega-3 fatty acids/dha/epa/fish oil/lactobacillus casei Omega-3/dha/epa/marine phospholipids/astaxanthin/krill oil Phytosterol/cholecalciferol (vit d3)/fish oil

Other Antidiabetic Drugs

Dulaglutide Dapagliflozin propanediol Saxagliptin hcl



Generic Name Saxagliptin hcl/metformin hcl Sitagliptin phosphate/metformin hcl Sitagliptin phosphate Sitagliptin phosphate/simvastatin Sitagliptin phosphate metformin hcl Ertugliflozin pidolate Ertugliflozin pidolate/sitagliptin phosphate Ertugliflozin pidolate/metformin hcl Rosiglitazone maleate glimepiride Rosiglitazone maleate metformin hcl Miglitol Lixisenatide Acarbose Rosiglitazone maleate glimepiride tab 4 1 mg Rosiglitazone maleate glimepiride tab 4 2 mg Rosiglitazone maleate glimepiride tab 4 4 mg Rosiglitazone maleate Nateglinide Pioglitazone hcl Pioglitazone hcl/metformin hcl Repaglinide Repaglinide/metformin hcl Liraglutide Insulin degludec/liraglutide Semaglutide Rosiglitazone maleate/metformin hcl Rosiglitazone maleate/glimepiride Albiglutide Dapagliflozin propanediol/metformin hcl Exenatide Exenatide microspheres Pramlintide acetate Dapagliflozin propanediol/saxagliptin hcl Linagliptin Linagliptin/metformin hcl Empagliflozin Empagliflozin/metformin hcl Empagliflozin/linagliptin Pioglitazone hcl/glimepiride Miglitol tab 25 mg Pioglitazone hcl tab 15 mg (base equiv) Pioglitazone hcl tab 30 mg (base equiv) Pioglitazone hcl tab 45 mg (base equiv) Sitagliptin phosphate tab 100 mg (base equiv) Alogliptin benzoate Alogliptin benzoate/metformin hcl Alogliptin benzoate/pioglitazone hcl Sitagliptin metformin hcl tab 50 1000 mg Sitagliptin metformin hcl tab 50 500 mg Rosiglitazone maleate tab 2 mg (base equiv) Rosiglitazone maleate tab 4 mg (base equiv)



Generic Name

Rosiglitazone maleate tab 8 mg (base equiv) Canagliflozin Canagliflozin/metformin hcl Acarbose tab 50 mg Acarbose tab 25 mg Nateglinide tab 120 mg Repaglinide tab 2 mg Liraglutide soln pen injector 18 mg 3ml (6 mg ml) Rosiglitazone maleate metformin hcl tab 4 500 mg Pioglitazone hcl metformin hcl tab 15 850 mg Sitagliptin metformin hcl tab sr 24hr 50 1000 mg Nateglinide tab 60 mg Exenatide inj 5 mcg 0.02ml Exenatide inj 10 mcg 0.04ml Mifepristone

Potassium Sparing Diuretics

Spironolactone Eplerenone Spironolactone/hydrochlorothiazide Amiloride hcl Amiloride hcl hydrochlorothiazide Triamterene hydrochlorothiazide Triamterene/hydrochlorothiazide Spironolactone hydrochlorothiazide Amiloride hcl/hydrochlorothiazide Triamterene hydrochlorothiazide tab 75 50 mg Triamterene hydrochlorothiazide cap 50 25 mg Spironolactone hydrochlorothiazide tab 25 25 mg Amiloride hydrochlorothiazide tab 5 50 mg Triamterene hydrochlorothiazide tab 37.5 25 mg Spironolactone tab 100 mg Spironolactone tab 50 mg Spironolactone tab 25 mg Triamterene hydrochlorothiazide cap 37.5 25 mg Triamterene Amiloride hcl tab 5 mg

Prescription Nonsteroidal Anti-Inflammatory Drugs

Naproxen Ketorolac tromethamine Naproxen sodium tab 550 mg Naproxen sodium Naproxen tab 375 mg Naproxen tab 250 mg Indomethacin Rofecoxib Sulindac Ketoprofen Flurbiprofen Ibuprofen Ibuprofen tab 800 mg Oxaprozin



Generic Name

Diclofenac sodium/misoprostol

Celecoxib Valdecoxib Diclofenac potassium Diclofenac sodium Nabumetone Tolmetin sodium Ibuprofen susp 100 mg 5ml Ibuprofen tab 200 mg Etodolac Etodolac tab sr 24hr 600 mg Meloxicam Diclofenac sodium tab delayed release 75 mg Piroxicam Piroxicam cap 20 mg Hydrocodone/ibuprofen Ibuprofen/diphenhydramine citrate Naproxen tab 500 mg Naproxen sodium tab 275 mg Fenoprofen calcium Etodolac tab 500 mg Etodolac tab 400 mg Flurbiprofen tab 100 mg Sumatriptan succinate/naproxen sodium Naproxen/esomeprazole magnesium Fenoprofen calcium tab 600 mg Tolmetin sodium tab 600 mg Tolmetin sodium cap 400 mg Ibuprofen/oxycodone hcl Mefenamic acid Indomethacin cap cr 75 mg Naproxen sodium tab 220 mg Naproxen sodium/pseudoephedrine hcl Naproxen sodium cap 220 mg Lansoprazole naproxen Ibuprofen cap 200 mg Ibuprofen/pseudoephedrine hcl Ibuprofen/diphenhydramine hcl Meclofenamate sodium cap 50 mg Meclofenamate sodium Celecoxib cap 200 mg Diclofenac sodium tab delayed release 50 mg Diclofenac sodium tab sr 24hr 100 mg Indomethacin cap 25 mg Naproxen tab ec 500 mg Ibuprofen/phenylephrine hcl Chlorpheniramine maleate/pseudoephedrine hcl/ibuprofen Chlorpheniramine maleate/phenylephrine hcl/ibuprofen Meclofenamate sodium cap 100 mg Sulindac tab 150 mg Sulindac tab 200 mg



Generic Name

Ibuprofen tab 600 mg Ibuprofen tab 400 mg Nabumetone tab 500 mg Meloxicam tab 15 mg Meloxicam tab 7.5 mg Indomethacin cap 50 mg Ketorolac tromethamine tab 10 mg Oxaprozin tab 600 mg Diclofenac sodium gel 1% Diclofenac w misoprostol tab 75 0.2 mg Diclofenac sodium misoprostol Nabumetone tab 750 mg Diclofenac sodium tab delayed release 25 mg Naproxen cream 10% (compound kit) Diclofenac gabapentin lidocaine hcl cream 5 5 2% (cmpd kit Celecoxib cap 100 mg Diclofenac potassium tab 50 mg Etodolac tab sr 24hr 500 mg Ketoprofen cap 75 mg Piroxicam cap 10 mg Etodolac cap 300 mg Diclofenac w misoprostol tab 50 0.2 mg Naproxen esomeprazole magnesium tab dr 375 20 mg Naproxen sodium tab sr 24hr 375 mg (base equiv) Naproxen susp 125 mg 5ml Naproxen sodium/diphenhydramine hcl Naproxen tab 500 mg liniment topical gel kit Isometheptene mucate caffeine acetaminophen Indomethacin, submicronized Diclofenac submicronized Meloxicam, submicronized Ibuprofen irritants counter irritants combination #2 Meloxicam irritants counter irritants combination no.2 Ketoprofen cream 5% (compound kit) Flurbiprofen cyclobenzaprine cream (cmpd kit) Ketoprofen baclofen gabapentin cream (cmpd kit) Ketoprofen lidocaine gabapentin cream (cmpd kit) Diclofenac potassium cap 25 mg Flurbiprofen baclofen lidocaine cream 15 4 5% (cmpd kit) Ketoprofen baclofen gabapent lido crm 15 4 10 2% (cmp kit) Metaxalone tab 800 mg diclofenac sodium soln 1.5% kit Ketoprofen lidocaine hcl cream 10 2% (compound kit) Ketoprofen lidocaine gabapentin cream 5 2 5% (cmpd kit) Ketoprofen ketamine lidocaine cream 5 5 2% (compounding kit) Ketoprofen ketamine lidocaine cream 5 5 2% (compound kit) Rofecoxib tab 50 mg Valdecoxib tab 10 mg Valdecoxib tab 20 mg Etodolac tab sr 24hr 400 mg Ibuprofen cream 10% (compounding kit) Fenoprofen calcium cap 400 mg



Generic Name Ketorolac tromethamine gel 2% (cmpd kit) (base equiv) Ketoprofen (bulk) cream 10% Ketoprofen cap sr 24hr 200 mg Ketoprofen tab 12.5 mg Phenylbutazone tab 100 mg Rofecoxib tab 25 mg Fenoprofen calcium cap 200 mg Indomethacin suppos 50 mg Naproxen irritants counter irritants combination #2 Prasterone cap 200 mg ibuprofen tab 400 mg kit Naproxen sodium tab sr 24hr 500 mg (base equiv) Rofecoxib tab 12.5 mg Etodolac cap 200 mg Ibuprofen caffeine vitamins b1 b2 b6 b12 Diclofenac sodium capsicum oleoresin Diclofenac sod tab dr 75 mg lido men methyl sal ptch kit Flurbiprofen tab 50 mg Mefenamic acid cap 250 mg Ketoprofen cap 50 mg Phenylephrine hcl ketorolac tromethamine Naproxen sodium tab 550 mg menthol gel 2% therapy pack Naproxen sodium menthol Flurbiprofen gabapent cycloben lido dexameth cr (cmp kit) Flurbiprofen baclofen cycloben lido cream (cmp kit) Naproxen tab 250 mg dietary management cap pack Meloxicam tab 7.5 mg dietary management cap pack Piroxicam cap 20 mg dietary management cap pack Ibuprofen tab 600 mg dietary management cap pack Naproxen tab 500 mg dietary management cap pack Ibuprofen tab 800 mg dietary management cap pack Naproxen dietary supplement misc. Cb.11 Diclofenac tab dr 25 mg dietary management cap pack Piroxicam dietary supplement misc. Cb.11 Ibuprofen dietary supplement misc. Cb.11 Naproxen capsaicin menthol methyl salicylate Fluorouracil diclofenac sodium cream 5 1% Tamoxifen adapalene diclofenac cream 0.2 0.3 2% (cmpd kit) Amantadine gabapent diclofenac baclofen lido cr (cmpd kit) Diclofenac amitriptyline prilo lido cream (cmpd kit) Diclofenac tab 75mg ranitid tab 150mg lido prilo cr thpk Ketorolac tromethamine nasal spray 15.75 mg spray Naproxen capsaicin menthol Celecoxib capsaicin menthol Celecoxib lidocaine menthol Ibuprofen tab 800 mg multiple minerals cap therapy pack Ropivacaine hcl/epinephrine/clonidine hcl/ketorolac trometh Diclofenac td soln 1.5% camph men methyl sal patch kit Ibuprofen/famotidine Ibuprofen diphenhydramine citrate

Propafenone HCl

Propafenone



Generic Name

Proton Pump Inhibitors

Pantoprazole sodium	
Lansoprazole	
Rabeprazole sodium	
Omeprazole	
Esomeprazole magnesium	
Lansoprazole tab delayed release orally disin	tegrating 15 mg
Lansoprazole tab delayed release orally disin	tegrating 30 mg
Lansoprazole/amoxicillin trihydrate/clarithro	mycin
Omeprazole magnesium	
Naproxen/esomeprazole magnesium	
Lansoprazole naproxen	
Lansoprazole amoxicillin trihydrate clarithror	nycin
Omeprazole sodium bicarbonate cap 20 1100) mg
Esomeprazole magnesium cap delayed releas	se 40 mg
Esomeprazole magnesium cap delayed release	
Omeprazole cap delayed release 20 mg	
Pantoprazole sodium ec tab 40 mg (base equ	iv)
Esomeprazole magnesium cap delayed release	se 20 mg (base eq)
Omeprazole cap delayed release 40 mg	
Omeprazole/sodium bicarbonate	
Omeprazole delayed release tab 20 mg	
Esomeprazole mag trihydrate	
Lansoprazole cap delayed release 15 mg	
Lansoprazole cap delayed release 30 mg	
Pantoprazole sodium ec tab 20 mg (base equ	iv)
Omeprazole sodium bicarbonate cap 40 1100) mg
Omeprazole cap delayed release 10 mg	
Naproxen esomeprazole magnesium tab dr 3	75 20 mg
Rabeprazole sodium ec tab 20 mg	
Dexlansoprazole cap delayed release 60 mg	
Dexlansoprazole cap delayed release 30 mg	
Esomeprazole magnesium cap delayed release	se 40 mg (base eq)
Omeprazole susp 2 mg ml (compound kit)	
Esomeprazole strontium	
Dexlansoprazole	
Colchicine	
Omeprazole/clarithromycin/amoxicillin trihy	drate
Omeprazole magnesium delayed release tab	
Aspirin/omeprazole	
	Statins

Pitavastatin calcium Pravastatin sodium Aspirin calcium carbonate magnesium pravastatin Sitagliptin phosphate/simvastatin Simvastatin Simvastatin tab 80 mg Lovastatin Lovastatin tab 20 mg Amlodipine besylate/atorvastatin calcium Atorvastatin calcium



Generic Name

Niacin/lovastatin Niacin/simvastatin Niacin simvastatin Fluvastatin sodium Rosuvastatin calcium Ezetimibe/simvastatin Atorvastatin calcium tab 10 mg (base equivalent) Atorvastatin calcium tab 20 mg (base equivalent) Atorvastatin calcium tab 40 mg (base equivalent) Atorvastatin calcium tab 80 mg (base equivalent) Pravastatin sodium tab 10 mg Pravastatin sodium tab 20 mg Pravastatin sodium tab 40 mg Simvastatin tab 40 mg Ezetimibe simvastatin Amlodipine besylate atorvastatin calcium Fluvastatin sodium cap 20 mg Simvastatin tab 20 mg Simvastatin tab 5 mg Simvastatin tab 10 mg Rosuvastatin calcium tab 10 mg Lovastatin tab 40 mg Ezetimibe simvastatin tab 10 20 mg Pravastatin sodium tab 80 mg Rosuvastatin calcium tab 20 mg Lovastatin tab 10 mg Rosuvastatin calcium tab 5 mg Ezetimibe simvastatin tab 10 40 mg Ezetimibe simvastatin tab 10 80 mg Fluvastatin sodium cap 40 mg Niacin lovastatin Ezetimibe/atorvastatin calcium Rosuvastatin calcium tab 40 mg Lutetium lu 177 dotatate Atorvastatin tab 20 mg coenzyme q10 cap 100 mg ther pack **Sulfonyureas**

Rosiglitazone maleate glimepiride Tolazamide Glyburide Glyburide,micronized Glyburide,micronized Rosiglitazone maleate glimepiride tab 4 1 mg Rosiglitazone maleate glimepiride tab 4 2 mg Rosiglitazone maleate glimepiride tab 4 4 mg Glimepiride Glipizide Chlorpropamide Glyburide metformin hcl Glyburide/metformin hcl Glipizide metformin hcl Glipizide metformin hcl



Generic Name

Glipizide/metformin hcl Rosiglitazone maleate/glimepiride Chlorpropamide tab 100 mg Tolbutamide Glyburide metformin tab 5 500 mg Acetohexamide Chlorpropamide tab 250 mg Pioglitazone hcl/glimepiride Glipizide tab 10 mg Triamterene hydrochlorothiazide Glyburide micronized tab 1.5 mg Glipizide tab 5 mg Glyburide tab 5 mg Glipizide tab sr 24hr 2.5 mg Glyburide tab 2.5 mg Glimepiride tab 4 mg Glimepiride tab 2 mg Glyburide metformin tab 2.5 500 mg Glipizide tab sr 24hr 5 mg Glipizide tab sr 24hr 10 mg Glimepiride tab 1 mg Glipizide metformin hcl tab 2.5 500 mg Glipizide metformin hcl tab 5 500 mg Tolazamide tab 250 mg Tolazamide tab 500 mg Glyburide micronized tab 3 mg Glyburide tab 1.25 mg Glyburide micronized tab 6 mg Tolazamide tab 100 mg **Buspirone hcl**

Thiazide Diuretics

Captopril hydrochlorothiazide Bendroflumethiazide Bisoprolol hydrochlorothiazide tab 5 6.25 mg Bisoprolol hydrochlorothiazide tab 10 6.25 mg Bisoprolol hydrochlorothiazide tab 2.5 6.25 mg Hydrochlorothiazide tab 25 mg Timolol maleate hydrochlorothiazide Lisinopril hydrochlorothiazide Enalapril maleate hydrochlorothiazide tab 5 12.5 mg Chlorothiazide Methyldopa hydrochlorothiazide Methyldopa chlorothiazide Losartan potassium hydrochlorothiazide Enalapril maleate hydrochlorothiazide tab 10 25 mg Amiloride hcl hydrochlorothiazide Triamterene hydrochlorothiazide Irbesartan hydrochlorothiazide Spironolactone hydrochlorothiazide Metoprolol tartrate hydrochlorothiazide Methyclothiazide



Generic Name

Propranolol hcl hydrochlorothiazide Telmisartan hydrochlorothiazide Hvdrochlorothiazide Polythiazide tab 1 mg Polythiazide tab 2 mg Prazosin hcl polythiazide Quinapril hydrochlorothiazide tab 20 12.5 mg Quinapril hcl hydrochlorothiazide Quinapril hydrochlorothiazide tab 10 12.5 mg Quinapril hydrochlorothiazide tab 20 25 mg Eprosartan mesylate hydrochlorothiazide Methyclothiazide tab 5 mg Deserpidine methyclothiazide Indapamide tab 2.5 mg Indapamide Valsartan hydrochlorothiazide Benazepril hcl hydrochlorothiazide Aliskiren hemifumarate hydrochlorothiazide Amlodipine besylate valsartan hydrochlorothiazide Aliskiren hemifumarate amlodipine hydrochlorothiazide Fosinopril sodium hydrochlorothiazide Moexipril hcl hydrochlorothiazide Indapamide tab 1.25 mg Enalapril maleate hydrochlorothiazide Hydrochlorothiazide cap 12.5 mg Metolazone Nadolol bendroflumethiazide Hydrochlorothiazide tab 100 mg Captopril hydrochlorothiazide tab 25 15 mg Captopril hydrochlorothiazide tab 50 25 mg Lisinopril hydrochlorothiazide tab 20 25 mg Lisinopril hydrochlorothiazide tab 10 12.5 mg Lisinopril hydrochlorothiazide tab 20 12.5 mg Bisoprolol fumarate hydrochlorothiazide Candesartan cilexetil hydrochlorothiazide Propranolol hydrochlorothiazide tab 40 25 mg Atenolol chlorthalidone Metoprolol succinate hydrochlorothiazide Clonidine hcl chlorthalidone Chlorthalidone Chlorothiazide sodium Triamterene hydrochlorothiazide tab 75 50 mg Atenolol chlorthalidone tab 50 25 mg Atenolol chlorthalidone tab 100 25 mg Chlorothiazide tab 500 mg Hydralazine reserpine hydrochlorothiazide tab 25 0.1 15 mg Triamterene hydrochlorothiazide cap 50 25 mg Spironolactone hydrochlorothiazide tab 25 25 mg Amiloride hydrochlorothiazide tab 5 50 mg Triamterene hydrochlorothiazide tab 37.5 25 mg Telmisartan hydrochlorothiazide tab 80 12.5 mg



Generic Name

Valsartan hydrochlorothiazide tab 80 12.5 mg Valsartan hydrochlorothiazide tab 160 12.5 mg Valsartan hydrochlorothiazide tab 160 25 mg Telmisartan hydrochlorothiazide tab 40 12.5 mg Telmisartan hydrochlorothiazide tab 80 25 mg Hydrochlorothiazide tab 50 mg Losartan potassium hydrochlorothiazide tab 100 12.5 mg Losartan potassium hydrochlorothiazide tab 100 25 mg Benazepril hydrochlorothiazide tab 10 12.5 mg Losartan potassium hydrochlorothiazide tab 50 12.5 mg Irbesartan hydrochlorothiazide tab 150 12.5 mg Triamterene hydrochlorothiazide cap 37.5 25 mg Valsartan hydrochlorothiazide tab 320 25 mg Hydrochlorothiazide tab 12.5 mg Metolazone tab 2.5 mg Metolazone tab 5 mg Hydralazine hcl hydrochlorothiazide Reserpine hydrochlorothiazide tab 0.125 25 mg Chlorthalidone tab 25 mg Hydroflumethiazide Methyldopa hydrochlorothiazide tab 250 25 mg Benazepril hydrochlorothiazide tab 5 6.25 mg Benazepril hydrochlorothiazide tab 20 12.5 mg Benazepril hydrochlorothiazide tab 20 25 mg Reserpine hydrochlorothiazide tab 0.125 50 mg Fosinopril sodium hydrochlorothiazide tab 20 12.5 mg Hydralazine hcl reserpine hydrochlorothiazide Bendroflumethiazide rauwolfia tab 4 50 mg Spironolactone Methyldopa hydrochlorothiazide tab 250 15 mg Trichlormethiazide tab 4 mg Azilsartan medoxomil chlorthalidone Candesartan cilexetil hydrochlorothiazide tab 32 12.5 mg Valsartan hydrochlorothiazide tab 320 12.5 mg Metoprolol hydrochlorothiazide tab 50 25 mg



Appendix H. Specifications Defining Parameters for this Request This request utilized the Cohort Identification and Descriptive Analysis and Propensity Score Analysis (CIDA) tools to estimate the risk of stroke and hemorrhage in non-valvular atrial fibrillation patients treated with apixaban compared to warfarin.

			Medical and Drug Coverage 45 days		2015 and December 28, 202	12 - January 22, 2019	
		Age Groups:	21-64, 65-74, 75+ years				
	Compa	irison 1	Compa	arison 2	Compa	arison 3	
Drug/Exposure	Compo				compo		
Incident Exposure/Comparator	Apixaban	Warfarin	Apixaban	Warfarin	Apixaban	Warfarin	
Incidence Criteria	Apixaban, dabigatran,	Apixaban, dabigatran,	Apixaban, dabigatran,	Apixaban, dabigatran,	Apixaban, dabigatran,	Apixaban, dabigatran,	
	rivaroxaban, edoxaban,	rivaroxaban, edoxaban,	rivaroxaban, edoxaban,	rivaroxaban, edoxaban,	rivaroxaban, edoxaban,	rivaroxaban, edoxaban,	
	warfarin	warfarin	warfarin	warfarin	warfarin	warfarin	
Washout (days)	183	183	183	183	183	183	
Cohort Definition	Retain first valid incident	Retain first valid incident	Retain first valid incident	Retain first valid incident	Retain first valid incident	Retain first valid incident	
	exposure episode only	exposure episode only	exposure episode only	exposure episode only	exposure episode only	exposure episode only	
Episode Gap (days)	3	3	3	3	3	3	
Episode Extension Period (days)	3	3	3	3	3	3	
Episode Truncation at Death	Yes	Yes	Yes	Yes	Yes	Yes	
Episode Truncation Criteria	Dabigatran, rivaroxaban,	Apixaban, dabigatran,	Dabigatran, rivaroxaban,	Apixaban, dabigatran,	Dabigatran, rivaroxaban,	Apixaban, dabigatran,	
	edoxaban, warfarin	rivaroxaban, edoxaban	edoxaban, warfarin	rivaroxaban, edoxaban	edoxaban, warfarin	rivaroxaban, edoxaban	
Inclusion/Exclusion							
Pre-Existing Condition	Non-valvular a	trial fibrillation	Non-valvular a	trial fibrillation	Non-valvular a	trial fibrillation	
Include/Exclude	Incl	ude	Include		Include		
Care Setting/Primary Diagnosis	A	ny	A	ny	A	ny	
Lookback Period	-18	3, 0	-183, 0		-183, 0		
Pre-Existing Condition	Dialysis, kidney replaceme	ent, deep vein thrombosis,		ent, deep vein thrombosis,	Dialysis, kidney replacement, deep vein thrombosis		
		pint replacement, mitral		oint replacement, mitral		pint replacement, mitral	
	stenosis, valve replac	ement or valve repair	stenosis, valve replac	ement or valve repair	stenosis, valve replac	ement or valve repair	
Include/Exclude	Exc	ude	Exc	lude	Exc	Exclude	
Care Setting/Primary Diagnosis		isit (AV)/Other Ambulatory for dialysis	Any, except AV	/OA for dialysis	Any, except AV	/OA for dialysis	
Lookback Period	-18	3, 0	-18	3, 0	-18	3, 0	



Pre-Existing Condition	Gastrointestinal hemorrhage,* intracranial	Gastrointestinal hemorrhage,* intracranial	Gastrointestinal hemorrhage,* intracranial
	hemorrhage, ischemic stroke	hemorrhage, ischemic stroke	hemorrhage, ischemic stroke
Include/Exclude	Exclude	Exclude	Exclude
Care Setting/Primary Diagnosis	Inpatient Hospital Stay, Primary Diagnosis (IPP)	IPP	IPP
Lookback Period	-183, 0	-183, 0	-183, 0
	Comparison 1	Comparison 2	Comparison 3
vent/Outcome			
Event/Outcome	Gastrointestinal hemorrhage*	Intracranial hemorrhage	Ischemic stroke
Care Setting/Primary Diagnosis	See footnote	IPP	IPP
Washout (days)	183	183	183
Blackout Period	1	1	1
ropensity Score Matching			
Covariates	See Appendix I	See Appendix I	See Appendix I
Covariate Evaluation Window	See Appendix I	See Appendix I	See Appendix I
Matching Ratio	1:1	1:1	1:1
Matching Caliper Settings	0.050	0.050	0.050
Analysis Type	Unconditional and Conditional	Unconditional and Conditional	Unconditional and Conditional
Effect Estimation	Risk set level	Risk set level	Risk set level
ubgroup Analysis			
Stratifying variable	Age Group	Age Group	Age Group
Re-matching	Re-matching should be restricted to the matched	Re-matching should be restricted to the matched	Re-matching should be restricted to the matched
	population	population	population
eporting	1) DPs 1-7	1) DPs 1-7	1) DPs 1-7
	2) DP 8 only	2) DP 8 only	2) DP 8 only
	e is defined as one code from "Gastrointestinal Bleeding - List 1		from "Gastrointestinal Bleeding - List 2" as primary diagno
•	om "Gastrointestinal Bleeding - List 1" as secondary or unspecifi		
iternational Classification of Diseases, Nin	th and Tenth Revisions, Clinical Modification (ICD-9-CM and ICD	D-10-CMJ, International Classification of Diseases, Tenth Revision	on, Procedural Coding System (ICD-10-PCS), Current



Appendix H. Specifications Defining Parameters for this Request

This request utilized the Cohort Identification and Descriptive Analysis (CIDA) and Propensity Score Analysis tools to estimate the risk of stroke and hemorrhage in non-valvular atrial fibrillation patients treated with apixaban compared to warfarin.

		Coverage Requirement: Enrollment Gap: Enrollment Requirement:	•	•	2015 and December 28, 201	12 - January 22, 2019
	Compa	rison 4	Compa	rison 5	Compa	rison 6
Drug/Exposure						
Incident Exposure/Comparator	Apixaban	Warfarin	Apixaban	Warfarin	Apixaban	Warfarin
Incidence Criteria	Apixaban, dabigatran,	Apixaban, dabigatran,	Apixaban, dabigatran,	Apixaban, dabigatran,	Apixaban, dabigatran,	Apixaban, dabigatran,
	rivaroxaban, edoxaban,	rivaroxaban, edoxaban,	rivaroxaban, edoxaban,	rivaroxaban, edoxaban,	rivaroxaban, edoxaban,	rivaroxaban, edoxaban,
	warfarin	warfarin	warfarin	warfarin	warfarin	warfarin
Washout (days)	183	183	183	183	183	183
Cohort Definition	Retain first valid incident	Retain first valid incident	Retain first valid incident	Retain first valid incident	Retain first valid incident	Retain first valid incident
	exposure episode only	exposure episode only	exposure episode only	exposure episode only	exposure episode only	exposure episode only
Episode Gap (days)	14	14	14	14	14	14
Episode Extension Period (days)	14	14	14	14	14	14
Episode Truncation at Death	Yes	Yes	Yes	Yes	Yes	Yes
Episode Truncation Criteria	Dabigatran, rivaroxaban,	Apixaban, dabigatran,	Dabigatran, rivaroxaban,	Apixaban, dabigatran,	Dabigatran, rivaroxaban,	Apixaban, dabigatran,
	edoxaban, warfarin	rivaroxaban, edoxaban	edoxaban, warfarin	rivaroxaban, edoxaban	edoxaban, warfarin	rivaroxaban, edoxaban
Inclusion/Exclusion						
Pre-Existing Condition		trial fibrillation	Non-valvular atrial fibrillation		Non-valvular atrial fibrillation	
Include/Exclude		ude	Include		Include	
Care Setting/Primary Diagnosis		ny	Any		Any	
Lookback Period	-	3, 0	-183, 0		-183, 0	
Pre-Existing Condition	Dialysis, kidney replaceme	· · ·	Dialysis, kidney replaceme		pulmonary embolism, joint replacement, mitral	
	pulmonary embolism, jo		pulmonary embolism, jo			
	stenosis, valve replac		-	ement or valve repair	stenosis, valve replacement or valve repair	
Include/Exclude		ude	-	ude	Exclude	
Care Setting/Primary Diagnosis		isit (AV)/Other Ambulatory	Any, except AV	/OA for dialysis	Any, except AV	/OA for dialysis
		for dialysis				
Lookback Period		3, 0	-18	,	-18	1
Pre-Existing Condition		orrhage,* intracranial		orrhage,* intracranial		orrhage,* intracranial
	hemorrhage, is	schemic stroke	hemorrhage, is	schemic stroke	hemorrhage, is	schemic stroke



Include/Exclude	Exclude	Exclude	Exclude
Care Setting/Primary Diagnosis	Inpatient Hospital Stay, Primary Diagnosis (IPP)	IPP	IPP
Lookback Period	-183, 0	-183, 0	-183, 0
	Comparison 4	Comparison 5	Comparison 6
Event/Outcome			
Event/Outcome	Gastrointestinal hemorrhage*	Intracranial hemorrhage	Ischemic stroke
Care Setting/Primary Diagnosis	See footnote	IPP	IPP
Washout (days)	183	183	183
Blackout Period	1	1	1
Propensity Score Matching			
Covariates	See Appendix I	See Appendix I	See Appendix I
Covariate Evaluation Window	See Appendix I	See Appendix I	See Appendix I
Matching Ratio	1:1	1:1	1:1
Matching Caliper Settings	0.050	0.050	0.050
Analysis Type	Unconditional and Conditional	Unconditional and Conditional	Unconditional and Conditional
Effect Estimation	Risk set level	Risk set level	Risk set level
Subgroup Analysis			
Stratifying variable	Age Group	Age Group	Age Group
Re-matching	Re-matching should be restricted to the matched population	Re-matching should be restricted to the matched population	Re-matching should be restricted to the matched population
Reporting	1) DPs 1-7	1) DPs 1-7	1) DPs 1-7
	2) DP 8 only	2) DP 8 only	2) DP 8 only
	I e is defined as one code from "Gastrointestinal Bleeding - List 1 om "Gastrointestinal Bleeding - List 1" as secondary or unspecif		from "Gastrointestinal Bleeding - List 2" as primary diagno
nternational Classification of Diseases, Nin	th and Tenth Revisions, Clinical Modification (ICD-9-CM and ICI	D-10-CM), International Classification of Diseases, Tenth Revision	on, Procedural Coding System (ICD-10-PCS), Current
Procedural Terminology Fourth Edition (CE	PT-4), and Healthcare Common Procedure Coding System (HCP	CS) codes are provided by Optum260, ICD, 10, CM codes were r	manned from ICD 9 CM codes using the Centers for Medic



Appendix I. Baseline Covariate Groups Evaluated in this Request

Appendix I. Baseline Covariate Groups Evaluated in this Request	
Group	Evaluation Window
Characteristic	
Age (continuous)	Index date
Sex	Index date
Age (years) *	
21-64	Index date
65-74	Index date
75+	Index date
Year*	
2012	Index date
2013	Index date
2014	Index date
2015	Index date
2016	Index date
2017	Index date
2018	Index date
Race*	
American Indian or Alaska Native	Index date
Asian	Index date
Black or African American	Index date
Native Hawaiian or Other Pacific Islander	Index date
White	Index date
Unknown	Index date
Recorded History of:	
Statins	-183 to 0
Non-statin lipid lowering agents	-183 to 0
Angiotensin-converting enzyme inhibitors and angiotensin receptor	-183 to 0
blockers	
Beta blockers	-183 to 0
Calcium channel blockers	-183 to 0
Loop diuretics	-183 to 0
Potassium sparing diuretics	-183 to 0
Thiazide diuretics	-183 to 0
Anti-anginal vasodilators	-183 to 0
Dronedarone	-183 to 0
Amiodarone	-183 to 0
Disopyramide	-183 to 0
Flecainide	-183 to 0
Propafenone	-183 to 0
Digoxin	-183 to 0
Metformin	-183 to 0
Sulfonyureas	-183 to 0
Insulin	-183 to 0
Other anti-diabetic drugs	-183 to 0
Aspirin	-183 to 0
Antiplatelet agents (non-aspirin)	-183 to 0
Prescription nonsteroidal anti-inflammatory drugs	-183 to 0
COX-2 inhibitors	-183 to 0
Anticoagulants	-183 to 0
H2 antagonists	-183 to 0
Proton pump inhibitors	-183 to 0
Estrogen replacement	-183 to 0
Hypertension	-183 to 0
cder mpl2p wp009	Page 291 of 293



Appendix I. Baseline Covariate Groups Evaluated in this Request

Group	Evaluation Window	
Diabetes	-183 to 0	
Hyperlipidemia	-183 to 0	
Obesity	-183 to 0	
Renal disease - acute	-183 to 0	
Renal disease - chronic	-183 to 0	
Transient ischemic attack	-183 to 0	
Stroke - prior 1-30 days	-30 to -1	
Stroke - prior 31-183 days	-183 to -31	
Acute myocardial infarction - prior 1-30 days	-30 to -1	
Acute myocardial infarction - prior 31-183 days	-183 to -31	
Heart failure - hospitalized	-183 to 0	
Heart failure - outpatient	-183 to 0	
Other ischemic heart disease	-183 to 0	
Cardiac ablation	-183 to 0	
Coronary revascularization	-183 to 0	
Cardioversion	-183 to 0	
Hospitalized bleeding	-183 to 0	
Peptic ulcer disease	-183 to 0	
Smoking	-183 to 0	
Falls	-183 to 0	
Fractures	-183 to 0	
Syncope	-183 to 0	
Walker use	-183 to 0	
CHA ₂ DS ₂ -VASc score (Continuous) ¹ *	-183 to 0	
CHA ₂ DS ₂ -VASc score (Categorical) ¹	-183 to 0	
0-1	-183 to 0	
2	-183 to 0	
3	-183 to 0	
4	-183 to 0	
5	-183 to 0	
≥6	-183 to 0	
HAS-BLED score (Continuous) ² *	-183 to 0	
HAS-BLED score (Categorical) ²	-183 to 0	
0-1	-183 to 0	
2	-183 to 0	
3	-183 to 0	
≥4	-183 to 0	



Appendix I. Baseline Covariate Groups Evaluated in this Request

Group	Evaluation Window	
Health care utilization:	-183 to 0	
Number of inpatient hospital stays	-183 to 0	
Number of emergency department visits	-183 to 0	
Number of ambulatory visits	-183 to 0	
Drug utilization:	-183 to 0	
Number of unique generics dispensed	-183 to 0	

* Covariates followed by an asterisk * were not included in the propensity score model.

¹CHA2DS2-VaSc: Lip, G.Y., Nieuwlaat, R., Pisters, R., Lane, D.A. and Crijns, H.J., 2010. Refining clinical risk stratification for predicting stroke and thromboembolism in atrial fibrillation using a novel risk factor-based approach: the euro heart survey on atrial fibrillation. Chest, 137(2), pp.263-272. ²HAS-BLED: Pisters, R., Lane, D.A., Nieuwlaat, R., De Vos, C.B., Crijns, H.J. and Lip, G.Y., 2010. A novel user-friendly score (HAS-BLED) to assess 1-year risk of major bleeding in patients with atrial fibrillation: the Euro Heart Survey. Chest, 138(5), pp.1093-1100.